PUBLIC HEALTH RESEARCH

VOLUME 4 ISSUE 2 MARCH 2016 ISSN 2050-4381

Community pharmacy interventions for public health priorities: a systematic review of community pharmacy-delivered smoking, alcohol and weight management interventions

Tamara J Brown, Adam Todd, Claire L O'Malley, Helen J Moore, Andrew K Husband, Clare Bambra, Adetayo Kasim, Falko F Sniehotta, Liz Steed and Carolyn D Summerbell



Community pharmacy interventions for public health priorities: a systematic review of community pharmacy-delivered smoking, alcohol and weight management interventions

Tamara J Brown, 1,2,3 Adam Todd, 1,2,3,4 Claire L O'Malley, 1,2,3 Helen J Moore, 1,2,3 Andrew K Husband, 1,2,3 Clare Bambra, 2,3,4 Adetayo Kasim, Falko F Sniehotta, 2,5 Liz Steed⁶ and Carolyn D Summerbell 1,2,3*

¹School of Medicine, Pharmacy and Health, Wolfson Research Institute for Health and Wellbeing, Durham University Queen's Campus, Durham, Stockton-on-Tees, UK

²Fuse, UK Clinical Research Collaboration Centre for Translational Research in Public Health, Newcastle upon Tyne, UK

³Wolfson Research Institute for Health and Wellbeing, Durham University Queen's Campus, Durham, Stockton-on-Tees, UK

⁴Centre for Health and Inequalities Research, Department of Geography, Durham University, Durham, UK

⁵Institute of Health and Society, Newcastle University, Newcastle upon Tyne, UK

⁶Blizard Institute, Barts and The London School of Medicine and Dentistry, Queen Mary University of London, London, UK

Declared competing interests of authors: none

Published March 2016 DOI: 10.3310/phr04020

This report should be referenced as follows:

Brown TJ, Todd A, O'Malley CL, Moore HJ, Husband AK, Bambra C, et al. Community pharmacy interventions for public health priorities: a systematic review of community pharmacy-delivered smoking, alcohol and weight management interventions. *Public Health Res* 2016;**4**(2).

^{*}Corresponding author

Public Health Research

ISSN 2050-4381 (Print)

ISSN 2050-439X (Online)

This journal is a member of and subscribes to the principles of the Committee on Publication Ethics (COPE) (www.publicationethics.org/).

Editorial contact: nihredit@southampton.ac.uk

The full PHR archive is freely available to view online at www.journalslibrary.nihr.ac.uk/phr. Print-on-demand copies can be purchased from the report pages of the NIHR Journals Library website: www.journalslibrary.nihr.ac.uk

Criteria for inclusion in the Public Health Research journal

Reports are published in *Public Health Research* (PHR) if (1) they have resulted from work for the PHR programme, and (2) they are of a sufficiently high scientific quality as assessed by the reviewers and editors.

Reviews in *Public Health Research* are termed 'systematic' when the account of the search, appraisal and synthesis methods (to minimise biases and random errors) would, in theory, permit the replication of the review by others.

PHR programme

The Public Health Research (PHR) programme, part of the National Institute for Health Research (NIHR), evaluates public health interventions, providing new knowledge on the benefits, costs, acceptability and wider impacts of non-NHS interventions intended to improve the health of the public and reduce inequalities in health. The scope of the programme is multi-disciplinary and broad, covering a range of interventions that improve public health. The Public Health Research programme also complements the NIHR Health Technology Assessment programme which has a growing portfolio evaluating NHS public health interventions.

For more information about the PHR programme please visit the website: http://www.nets.nihr.ac.uk/programmes/phr

This report

The research reported in this issue of the journal was funded by the PHR programme as project number 12/153/52. The contractual start date was in March 2014. The final report began editorial review in March 2015 and was accepted for publication in July 2015. The authors have been wholly responsible for all data collection, analysis and interpretation, and for writing up their work. The PHR editors and production house have tried to ensure the accuracy of the authors' report and would like to thank the reviewers for their constructive comments on the final report document. However, they do not accept liability for damages or losses arising from material published in this report.

This report presents independent research funded by the National Institute for Health Research (NIHR). The views and opinions expressed by authors in this publication are those of the authors and do not necessarily reflect those of the NHS, the NIHR, NETSCC, the PHR programme or the Department of Health. If there are verbatim quotations included in this publication the views and opinions expressed by the interviewees are those of the interviewees and do not necessarily reflect those of the authors, those of the NHS, the NIHR, NETSCC, the PHR programme or the Department of Health.

© Queen's Printer and Controller of HMSO 2016. This work was produced by Brown et al. under the terms of a commissioning contract issued by the Secretary of State for Health. This issue may be freely reproduced for the purposes of private research and study and extracts (or indeed, the full report) may be included in professional journals provided that suitable acknowledgement is made and the reproduction is not associated with any form of advertising. Applications for commercial reproduction should be addressed to: NIHR Journals Library, National Institute for Health Research, Evaluation, Trials and Studies Coordinating Centre, Alpha House, University of Southampton Science Park, Southampton SO16 7NS, UK.

Published by the NIHR Journals Library (www.journalslibrary.nihr.ac.uk), produced by Prepress Projects Ltd, Perth, Scotland (www.prepress-projects.co.uk).

Public Health Research Editor-in-Chief

Professor Martin White Director of Research and Programme Leader, UKCRC Centre for Diet and Activity Research (CEDAR), MRC Epidemiology Unit, Institute of Metabolic Science, School of Clinical Medicine, University of Cambridge; Visiting Professor, Newcastle University; and Director, NIHR Public Health Research Programme

NIHR Journals Library Editor-in-Chief

Professor Tom Walley Director, NIHR Evaluation, Trials and Studies and Director of the HTA Programme, UK

NIHR Journals Library Editors

Professor Ken Stein Chair of HTA Editorial Board and Professor of Public Health, University of Exeter Medical School, UK

Professor Andree Le May Chair of NIHR Journals Library Editorial Group (EME, HS&DR, PGfAR, PHR journals)

Dr Martin Ashton-Key Consultant in Public Health Medicine/Consultant Advisor, NETSCC, UK

Professor Matthias Beck Chair in Public Sector Management and Subject Leader (Management Group), Queen's University Management School, Queen's University Belfast, UK

Professor Aileen Clarke Professor of Public Health and Health Services Research, Warwick Medical School, University of Warwick, UK

Dr Tessa Crilly Director, Crystal Blue Consulting Ltd, UK

Dr Peter Davidson Director of NETSCC, HTA, UK

Ms Tara Lamont Scientific Advisor, NETSCC, UK

Professor Elaine McColl Director, Newcastle Clinical Trials Unit, Institute of Health and Society, Newcastle University, UK

Professor William McGuire Professor of Child Health, Hull York Medical School, University of York, UK

Professor Geoffrey Meads Professor of Health Sciences Research, Health and Wellbeing Research and Development Group, University of Winchester, UK

Professor John Norrie Health Services Research Unit, University of Aberdeen, UK

Professor John Powell Consultant Clinical Adviser, National Institute for Health and Care Excellence (NICE), UK

Professor James Raftery Professor of Health Technology Assessment, Wessex Institute, Faculty of Medicine, University of Southampton, UK

Dr Rob Riemsma Reviews Manager, Kleijnen Systematic Reviews Ltd, UK

Professor Helen Roberts Professor of Child Health Research, UCL Institute of Child Health, UK

Professor Jonathan Ross Professor of Sexual Health and HIV, University Hospital Birmingham, UK

Professor Helen Snooks Professor of Health Services Research, Institute of Life Science, College of Medicine, Swansea University, UK

Professor Jim Thornton Professor of Obstetrics and Gynaecology, Faculty of Medicine and Health Sciences, University of Nottingham, UK

Please visit the website for a list of members of the NIHR Journals Library Board: www.journalslibrary.nihr.ac.uk/about/editors

Editorial contact: nihredit@southampton.ac.uk

Abstract

Community pharmacy interventions for public health priorities: a systematic review of community pharmacy-delivered smoking, alcohol and weight management interventions

Tamara J Brown, 1,2,3 Adam Todd, 1,2,3,4 Claire L O'Malley, 1,2,3 Helen J Moore, 1,2,3 Andrew K Husband, 1,2,3 Clare Bambra, 2,3,4 Adetayo Kasim, Falko F Sniehotta, 2,5 Liz Steed and Carolyn D Summerbell 1,2,3*

- ¹School of Medicine, Pharmacy and Health, Wolfson Research Institute for Health and Wellbeing, Durham University Queen's Campus, Durham, Stockton-on-Tees, UK
- ²Fuse, UK Clinical Research Collaboration Centre for Translational Research in Public Health, Newcastle upon Tyne, UK
- ³Wolfson Research Institute for Health and Wellbeing, Durham University Queen's Campus, Durham, Stockton-on-Tees, UK
- ⁴Centre for Health and Inequalities Research, Department of Geography, Durham University, Durham, UK
- ⁵Institute of Health and Society, Newcastle University, Newcastle upon Tyne, UK
- ⁶Blizard Institute, Barts and The London School of Medicine and Dentistry, Queen Mary University of London, London, UK

Background: The Department of Health has identified interventions to manage alcohol misuse, smoking and overweight, delivered by community pharmacists, as public health priorities.

Objectives: To systematically review the effectiveness of community pharmacy interventions to manage alcohol misuse, smoking cessation and weight loss; to explore if and how age, sex, ethnicity and socioeconomic status moderate effectiveness; and to describe how the interventions have been organised, implemented and delivered.

Data sources: Ten electronic databases were searched: Applied Social Sciences Index and Abstracts; Cumulative Index to Nursing and Allied Health Literature; EMBASE; International Bibliography of the Social Sciences; MEDLINE; NHS Economic Evaluation Database; PsycINFO; Social Science Citation Index; Scopus; and the Sociological Abstracts from inception to May 2014. There was no restriction on language or country. Supplementary searches included website, grey literature, study registers, bibliographies and contacting experts.

^{*}Corresponding author carolyn.summerbell@durham.ac.uk

Review methods: The Preferred Reporting Items for Systematic Reviews and Meta-Analyses guidelines were followed. Any type of intervention of any duration based in any country and in people of any age was included. The review included interventions set in a community pharmacy and delivered by the pharmacist or the wider pharmacy team. Randomised controlled trials, non-randomised controlled trials, controlled before-and-after studies and interrupted time series studies were included. Data extraction and quality assessment were conducted independently for each study by two reviewers. Meta-analysis and narrative synthesis were also conducted.

Results: The searches identified over 14,000 records, of which 24 studies were included. There were two alcohol, 12 smoking cessation, five weight loss and five multicomponent interventions that included pharmacotherapy and lifestyle changes in participants with diabetes mellitus, dyslipidaemia or hypertension. Nine of the studies were UK based; seven of the studies were rated 'strong' for quality. All studies were of adults. Pharmacy-based smoking cessation interventions including behavioural support and/or nicotine replacement therapy are effective and cost-effective in helping adults to stop smoking, particularly when compared with usual care. The pooled odds ratio of the intervention effects for smoking cessation was 1.85 (95% confidence interval 1.25 to 2.75). It is currently unknown which specific types of smoking cessation interventions are the most effective. There was insufficient evidence for the effectiveness of community pharmacy-based brief alcohol interventions. Evidence suggests that pharmacy-based weight-loss interventions are as effective as similar interventions in other primary care settings, but not as effective or cost-effective as commercially provided weight management services based in community settings. None of the five multicomponent studies demonstrated an improvement compared with control for anthropometric outcomes in participants with comorbidities, but they did show improvement in measures associated with the comorbidities. Very few studies explored if and how sociodemographic or socioeconomic variables moderated the effect of interventions. In two studies based in areas of high deprivation, where participants chose the intervention, the sociodemographic characteristics of participants differed between intervention settings. There were also differences in recruitment, attendance and retention of participants by type of setting. The evidence suggests that a distinct group of people might access pharmacies compared with other settings for alcohol management, smoking cessation and weight loss. There is insufficient evidence to examine the relationship between behaviour change strategies and effectiveness; or evidence of consistent implementation factors or training components that underpin effective interventions.

Limitations: The information reported in the publications of included studies did not allow us to assess in detail if and how age, sex, ethnicity and socioeconomic status moderate effectiveness, or to describe how the interventions had been organised, implemented and delivered.

Conclusions: Community pharmacy interventions are effective for smoking cessation. Evaluations of interventions to manage alcohol misuse and obesity, set within the community pharmacy, are needed. The effect of community pharmacy interventions on health inequalities is unclear. Future research in this area is warranted, and trials should include the assessment of age, sex, ethnicity, socioeconomic status and contextual factors, and present analysis of how these factors moderate effectiveness.

Study registration: This study is registered as PROSPERO CRD42013005943.

Funding: The National Institute for Health Research Public Health Research programme.

Contents

List of tables

List of tables	IX
List of figures	xi
List of boxes	xiii
List of abbreviations	xv
Plain English summary	xvii
Scientific summary	xix
Chapter 1 Background Policy context Community pharmacies Summary Objectives	1 1 2 2 3
Chapter 2 Methods Interventions Study design Search strategy Outcomes Data extraction and quality appraisal Analysis and synthesis Studies eligibility UK alcohol service evaluations	5 5 6 7 7 8 8 8
Chapter 3 Results Study characteristics Study quality Selection bias Study design Confounders Blinding Data collection methods and tools Withdrawals and dropouts Global rating Intervention integrity Appropriate analysis Implementation Organisation and delivery Behaviour change	11 11 37 38 38 38 39 39 39 39 39 42 42 42 43 44

Effects of interventions	45
Alcohol interventions	45
Smoking cessation interventions	64
Weight loss interventions	71
Multicomponent interventions (pharmacotherapy and lifestyle changes)	75
Chapter 4 Discussion and conclusions	77
Objective 1: to assess the effectiveness of community pharmacy interventions on health	
and health behaviours in relation to alcohol misuse, smoking cessation and	77
weight management Objective 2: to explore if and how socioeconomic status, sex, ethnicity and age	//
moderate the effect of these interventions	78
Objective 3: to describe how the interventions included in this review have been	70
organised, implemented and delivered	78
Strengths and limitations	78
Conclusions	80
Implications for public health	80
Research recommendations	83
Acknowledgements	85
References	87
Appendix 1 Search strategy	93
Appendix 2 Data extraction form	95
Appendix 3 Quality assessment tool	101
Appendix 4 List of included studies	107
Appendix 5 List of ongoing studies	109
Appendix 6 List of excluded studies	111
Appendix 7 List of uncontrolled before-and-after studies	113
Appendix 8 Behaviour change	117
Appendix 9 Implementation	127
Appendix 10 Organisation and delivery of interventions	131
Appendix 11 Outcomes	139
Appendix 12 UK alcohol service evaluations that were excluded from the systematic review	155

List of tables

TABLE 1 Study eligibility criteria	6
TABLE 2 Study characteristics of alcohol interventions	12
TABLE 3 Study characteristics of smoking cessation interventions	14
TABLE 4 Study characteristics of weight loss interventions	26
TABLE 5 Study characteristics of multicomponent interventions (pharmacotherapy and lifestyle changes)	31
TABLE 6 Quality assessment	37
TABLE 7 Intervention integrity and analysis	40
TABLE 8 Summary outcomes of alcohol management interventions	46
TABLE 9 Summary outcomes of smoking cessation	47
TABLE 10 Summary outcomes of weight loss interventions	49
TABLE 11 Summary outcomes of multicomponent interventions (pharmacotherapy plus lifestyle changes)	50
TABLE 12 Summary cost	51
TABLE 13 Summary demographic and socioeconomic variables	57
TABLE 14 Metaregression	67

List of figures

FIGURE 1 The PRISMA flow diagram for studies	9
FIGURE 2 Meta-analysis of smoking data accounting for whether active control or usual care	68
FIGURE 3 Meta-analysis of smoking data accounting for global quality assessment ratings	69
FIGURE 4 Funnel plot	70
FIGURE 5 Bar chart of weight change from baseline to follow-up by treatment group	72

List of boxes

BOX 1	Summary of evidence for alcohol interventions	64
BOX 2	Summary of evidence for smoking cessation interventions	72
BOX 3	Summary of evidence for weight loss interventions	75
BOX 4	Summary of evidence for multicomponent interventions	76

List of abbreviations

AUDIT	Alcohol Use Disorders Identification Test	nRCT NRT	non-randomised controlled trial nicotine replacement therapy
BMI	body mass index	OR	odds ratio
СВА	controlled before-and-after study	PAS	Pharmacist Action on Smoking
CI	confidence interval	PRISMA	Preferred Reporting Items for
CO	carbon monoxide		Systematic Reviews and
DH	Department of Health		Meta-Analyses
FAST	Fast Alcohol Screening Tool	PSNC	Pharmaceutical Services Negotiating Committee
GP	general practitioner	RCT	randomised controlled trial
HbA_{1c}	glycated haemoglobin	SD	standard deviation
ICER	incremental cost-effectiveness ratio	SES	socioeconomic status
IMD	Index of Multiple Deprivation	WC	waist circumference
ITT	intention to treat	WHO	World Health Organization
LPC	local pharmaceutical committee	******	vvona ricaiar organization

Plain English summary

A lcohol misuse, smoking and obesity are public health priorities; poorer and more vulnerable people are more likely to have a problem with alcohol, smoking and being overweight. Most people live near a pharmacy, and pharmacies are often found in poor areas and open long hours. Pharmacies may therefore be a useful place to help those people most in need and people who may not visit other health-care settings, such as doctors' surgeries or primary care centres.

We found 24 studies that compared a pharmacy-based intervention with doing nothing or another type of intervention that could have also been set in a pharmacy or elsewhere. We found that smoking cessation studies set in pharmacies help adults to stop smoking, especially when compared with doing nothing. Not enough studies of interventions for alcohol misuse have been conducted to draw conclusions. Pharmacy-based weight loss interventions helped adults to lose about the same amount of weight as similar interventions led by nurses in doctors' surgeries, but not as much as commercial weight management services. Studies that aimed to help people control their diabetes mellitus, and reduce their cholesterol or blood pressure by better management of their medicines and by making changes to their lifestyle, were effective but did not help these people to lose weight at the same time.

Hardly any of the studies looked at whether or not the different characteristics of people, such as their income, made a difference to how well the interventions worked or how fair these interventions are across the whole population.

Scientific summary

Background

Excessive alcohol intake, smoking and obesity are three of the most significant modifiable risk factors for morbidity and mortality in the UK. The rates of excessive alcohol intake, smoking and obesity are all greater in lower socioeconomic groups, significantly contributing to overall inequalities in health. Within the UK, community pharmacies may be an ideal setting in which to deliver health-care interventions to reduce risk factors for disease. Community pharmacies are easily accessible and widely distributed, often in areas of highest deprivation, and many are open long hours. Community pharmacists and the wider pharmacy team have the potential to deliver health-care interventions to those hardest to reach and arguably those most in need. In so doing, these interventions may reduce the socioeconomic inequalities in the prevalence and treatment of modifiable risk factors for relevant diseases. The Department of Health has identified interventions to manage alcohol misuse, smoking and overweight, delivered by community pharmacists, as public health priorities. We currently do not know the overall effectiveness of these community pharmacy-delivered interventions. This systematic review examines the effectiveness of such interventions and the findings are of relevance to those responsible for policy and practice in England and the UK, and many countries that are trying to tackle alcohol misuse, smoking and obesity, where one option is to deliver interventions through community pharmacies.

Objectives

- 1. To assess the effectiveness of community pharmacy interventions on health and health behaviours in relation to alcohol misuse, smoking cessation and weight management.
- 2. To explore if, and how, socioeconomic status (SES), sex, ethnicity and age moderate the effect of these interventions.
- 3. To describe how the interventions included in this review have been organised, implemented and delivered.

Review methods

A systematic review was conducted on the effectiveness of community pharmacy interventions for alcohol misuse, smoking cessation and weight management using the principles outlined in the Cochrane Handbook for Systematic Reviews of Interventions (Higgins JPT, Green S. Cochrane Handbook for Systematic Reviews of Interventions Version 5.1.0. The Cochrane Collaboration; 2011).

Interventions

The examined interventions were set in a community pharmacy and delivered by the pharmacist or the wider pharmacy team. Any type of intervention of any duration based in any country and in people of any age was included. Interventions led by the pharmacist or the wider pharmacy team that took place outside the community pharmacy setting were excluded.

Study designs

All types of controlled trials were included, such as randomised controlled trials (RCTs) and non-randomised controlled trials (nRCTs), controlled before-and-after studies, interrupted time series and repeated measures studies.

Search strategy

Ten electronic databases were searched from inception to May 2014: Applied Social Sciences Index and Abstracts, Cumulative Index to Nursing and Allied Health Literature, EMBASE, International Bibliography of the Social Sciences, MEDLINE, NHS Economic Evaluation Database, PsycINFO, Social Science Citation Index, Scopus and the Sociological Abstracts. We did not exclude papers on the basis of country, language or publication date. The electronic database searches (written by HM with advice from LS) were supplemented with searches of websites, grey literature, research registries and bibliographies, and by contacting experts.

Outcomes

Interventions for alcohol consumption and smoking cessation had to report a behavioural outcome to be included (e.g. quit rates or change in alcohol intake, respectively). Weight loss interventions had to report an anthropometric outcome to be included [e.g. change in weight or body mass index (BMI)]. Secondary outcomes included any differential effects of the interventions by sociodemographic status (age, ethnicity, sex) or SES (as measured by education, income, occupation, social class, deprivation or poverty). Data on the organisation, implementation and delivery of interventions were also extracted.

Data extraction and quality appraisal

The initial screening of titles and abstracts was conducted by three reviewers (CLO, HM and SS); the screening of full papers was conducted by two reviewers (CLO and TB). Data extraction was conducted independently by two reviewers using a piloted electronic data extraction form (combination of AT, CLO, CS, HM, LN, LS, SS and TB). The methodological quality of the included studies was appraised independently by two reviewers using the Effective Public Health Practice Project Quality Assessment Tool for Quantitative Studies (CLO and TB). Any discrepancies were resolved through discussion between the authors and, if consensus was not reached, with the project lead (CS). Behaviour change, organisation and service delivery, and implementation, was appraised by one reviewer (CS) and checked by another (FS or LS for behaviour change, TB for organisation and service delivery and CB for implementation).

Analysis and synthesis

Narrative synthesis was conducted for all the included interventions. Owing to limited data and the heterogeneity of the studies it was possible to conduct meta-analyses (AK, checked by Julian Higgins) only for the smoking cessation studies.

Results

The searches identified over 19,000 records, of which 24 studies were included. There were two alcohol misuse interventions, 12 smoking cessation interventions, five weight loss interventions and five multicomponent interventions that included pharmacotherapy and lifestyle changes in participants with comorbidities including dyslipidaemia, hypertension and diabetes mellitus.

Nineteen were RCTs, three were nRCTs and two were controlled before-and-after studies. Nine studies were conducted in the UK, four in the USA, two each in Australia, South America and Spain, and one each in Canada, Denmark, Japan, Thailand and the Netherlands. All studies were of adults. Three studies adopted a targeted approach to addressing inequality, recruiting a majority of participants from areas of high deprivation. Three smoking cessation interventions were targeted at the pharmacy staff as well as customers; the remaining 21 studies were targeted at pharmacy customers alone. Intervention components varied considerably across the 24 studies; length of study ranged from 5 to 56 weeks. In terms of global quality assessment, seven studies were rated 'strong', six studies were rated 'moderate' and 11 studies were rated 'weak'.

There was insufficient evidence for the effectiveness of community pharmacy-based brief alcohol interventions; evidence from the two trials included in this review suggests a lack of effectiveness.

Twelve studies evaluated the effectiveness of community pharmacy-based smoking cessation interventions. Ten RCTs were included in a meta-analysis, grouped by whether the pharmacy-based intervention was compared with an active control or usual-care group. The effect was significant for pharmacy-based interventions compared with usual care, with significant heterogeneity. The pooled odds ratios were 1.21 [95% confidence interval (CI) 0.86 to 1.71] and 2.56 (95% CI 1.45 to 4.53) for the active control and usual care, respectively. Pharmacy-based smoking cessation interventions including behavioural support and/or nicotine replacement therapy (NRT) are effective and cost-effective in stopping adults smoking, particularly compared with usual care. There is insufficient evidence to say which specific type of smoking cessation intervention is most effective.

Five studies evaluated the effectiveness of community pharmacy-based weight loss interventions. None of the weight loss studies demonstrated a statistically significant improvement in the pharmacy-based intervention groups compared with the control for any anthropometric outcome. However, the types of interventions were heterogeneous and all of the comparison groups were other active interventions that took place in or out of the pharmacy setting. Pharmacy-based weight loss interventions appear to be as effective as similar interventions in other primary care settings but not as effective or cost-effective as commercially provided weight management services in community settings.

Five studies evaluated multicomponent interventions (pharmacotherapy and lifestyle changes) compared with usual care in participants with comorbidities, including diabetes mellitus, dyslipidaemia and hypertension. None of the studies demonstrated a significant improvement compared with the control for BMI or weight, but all studies did show a significant improvement in the relevant primary outcomes of glycaemic control, lipids and blood pressure.

No study assessed the differential effects of any measure of SES; therefore, the impact of any of the interventions on health inequalities is unknown. The most common behaviour change strategy used in the included interventions was the transtheoretical model (stages of change). The majority of included interventions were implemented within the political context of extending the pharmacists' public health role. In terms of sustainability, a number of studies highlight that reimbursement is needed to the pharmacist for providing the intervention in order for it to be sustainable.

Limitations

Despite the attention that was paid to extracting and summarising contextual factors including the organisation, implementation and delivery of interventions, the intervention content, mechanisms and procedures in most of the included papers were described in little detail. The reporting of implementation factors was poorly reported, particularly stakeholder involvement (consultation and collaboration) in the planning or during the delivery of the intervention, which was reported in only a few studies. The lack of contextual information limits the potential for knowledge implementation and replication of the interventions under review.

Conclusion

Summary of results

Twenty-four relevant studies of pharmacy-delivered interventions were identified; most of the evidence was focused on smoking cessation interventions. There was insufficient evidence to assess the effectiveness of pharmacy-based interventions for alcohol management. Pharmacy-based smoking cessation interventions, including behavioural support and/or NRT, are effective and cost-effective in helping adults to stop smoking, particularly compared with usual care. Pharmacy-based weight loss interventions appear to be as effective as similar interventions in other primary care settings, but not as effective or cost-effective as commercially provided weight management services in community settings. No study assessed the differential effects of any measure of SES; therefore, the impact of any of the interventions on health inequalities is unknown.

Implications for public health

Evidence from this review suggests that pharmacies are feasible settings in which to deliver health promotion-type interventions. Our review has demonstrated that pharmacy-based interventions are effective and cost-effective in helping adults to stop smoking compared with usual care. The evidence demonstrates a range of types of smoking cessation interventions that are feasible within community pharmacies, including behavioural support and/or NRT, but not which specific types of interventions and components are the most effective. More evidence is needed to assess the effectiveness of pharmacy-based interventions for alcohol and weight management.

Nine of the 24 studies were conducted in the UK and are generalisable to the UK pharmacy context. We do not know if, and how, these interventions impact on health inequalities. There is also insufficient evidence to examine the relationship between behaviour change strategies and effectiveness, or evidence of consistent implementation factors or training components that underpin successful interventions. In terms of sustainability, a number of studies highlighted that reimbursement is needed to the pharmacist for providing the intervention in order for it to be sustainable.

Recommendations for research

This review shows that there is a dearth of evaluations that assess the effectiveness of pharmacy-based interventions for alcohol management. The overall quality of the included studies suggests that more research is required to improve recruitment and retention of participants to pharmacy-based interventions. More information is also required about pharmacist training and the experience of those delivering the training, the behaviour change strategies employed, resources required and the sustainability of pharmacy-based interventions. Future pharmacy-based interventions, and evaluations of them, should be robustly designed, particularly with regard to contextual factors, including the organisation, implementation and delivery of interventions. They should also be sufficiently powered to detect small changes in behavioural outcomes and any associated equity effects.

Study registration

This study is registered as PROSPERO CRD42013005943.

Funding

Funding for this study was provided by the Public Health Research programme of the National Institute for Health Research.

Chapter 1 Background

Policy context

A number of agencies and countries, including the World Health Organization (WHO) and the Department of Health (DH) for England, have set a clear agenda for the future of public health. This agenda is focused on improving the healthy life expectancy of the population and, where possible, reducing or removing threats to this aim. ^{1,2} One strand within this agenda is to create accessible, multidisciplinary networks of public health professionals who work within communities and provide services to address key public health issues, health inequalities, and ultimately improve health and well-being. Worldwide, community pharmacies may be an important component of this agenda; WHO acknowledges that community pharmacies and their staff are easily accessible and, as such, could play a key role in public health initiatives. Interventions that aim to reduce obesity, smoking rates and alcohol misuse, led by community pharmacists and other service providers, have been identified by the DH as public health priorities. ^{3,4} Indeed, it is thought that the key characteristic through which community pharmacy-based public health interventions may have a positive impact on health equity relates to their access and acceptability.

Excessive alcohol intake, smoking and obesity are three of the most significant modifiable risk factors for morbidity and mortality in middle- and high-income countries.^{5,6} Conditions that are caused or exacerbated by these risk factors include cardiovascular disease, type 2 diabetes mellitus, liver disease and lung cancer. Socioeconomic inequalities in the prevalence and treatment of these conditions are major contributors to overall inequalities in health and well-being.

The number of alcohol-related deaths in the UK is increasing and has almost doubled since 1991; higher rates of excessive alcohol intake and alcohol-related deaths are reported in those living in areas of social deprivation. In addition, for men in unskilled low-paid occupations, the rate of alcohol-related mortality is around 3.5 times greater than in those in managerial and professional occupations. For women, this figure is even higher, with those in unskilled low-paid occupations at around 5.7 times greater risk of alcohol-related mortality than those in managerial and professional occupations. In the UK, the highest number of preventable deaths are attributable to smoking, with approximately half of all life-long smokers dying prematurely, losing on average about 10 years of life. It is estimated that up to 86,500 preventable deaths each year can be attributed to smoking in the UK. In the UK, smoking rates declined to around 21% in 2007 and have since plateaued; smoking rates are greatest in low socioeconomic groups. The prevalence of obesity in both children and adults remains relatively high in the UK compared with most other European countries, highest among those living in areas of social deprivation, but the association in men is less clear.

Existing relevant reviews were unable to assess the effectiveness of community pharmacy-delivered alcohol, smoking and weight management interventions because of a limited evidence base.^{17–19} However, more interventions have been carried out since these reviews were conducted and the evidence base requires updating. In 2008, the DH² stated it was crucial to develop 'a sound evidence base that demonstrates how pharmacy delivers effective, high quality and value for money services', and this systematic review aims to respond to this requirement.

Community pharmacies

Community pharmacies in the UK are often the most accessible and available health-care provider to the community, and higher numbers of community pharmacies are found in areas of high social deprivation. In England, there are over 10,500 community pharmacies, distributed across urban and rural areas, ¹¹ allowing the public to access health care without an appointment. These community pharmacies are open at convenient times, including evenings and weekends, allowing access for people who work a wide range of hours. This situation has consistently improved in recent years in England, with policy drives to improve access to medicines, including the promotion of '100-hour pharmacies', which must open 100 hours per week for every week of the year.² Eighty-nine per cent of the population in England can access a pharmacy from home within a 20-minute walk. Importantly, in areas of highest deprivation, this value increases to almost 100%.²⁰ Estimates vary with regard to the reach of the community pharmacy network, but it is thought to be relatively high: a survey published in 2008 found that 95% of the population of Scotland make at least one visit during any 1 year.²¹

Many community pharmacies now offer smoking cessation services and a few offer alcohol reduction and weight management services.²² Currently, six local pharmaceutical committees (LPCs) have weight management services, 14 LPCs have alcohol services and there are 81 stop smoking services (some LPCs have more than one service covering different areas). These services are delivered by pharmacists, pharmacy technicians and counter assistants. The specific types of interventions are wide-ranging and include two main approaches: pharmaceutical related [e.g. supplying nicotine replacement therapy (NRT) for smoking cessation] and non-pharmaceutical related (e.g. providing advice on behaviour change strategies), or a combination of both approaches. At present, many of these services are commissioned by the local authority according to local need: all services are delivered to an agreed framework specification that allows for variations in the delivery of the service at a local level.

Summary

Excessive alcohol intake, smoking and obesity are three of the most significant modifiable risk factors for morbidity and mortality in the UK. The rates of excessive alcohol intake, smoking and obesity are all greater in lower socioeconomic groups, significantly contributing to overall inequalities in health. Within the UK, community pharmacies are potentially the ideal setting in which to deliver health-care interventions to reduce risk factors for disease. Community pharmacies are easily accessible; they are widely distributed, often in areas of highest deprivation, and many are open long hours. The unique access characteristics of community pharmacies may be more attractive to individuals who cannot, or choose not to, access conventional health-care providers. In addition to conventional health-care provision, community pharmacists can provide opportunistic health care. Community pharmacists can play a significant role in improving risk factors for disease through modifying health behaviours, such as through the management of alcohol consumption, smoking cessation and weight loss. All these factors taken together indicate that community pharmacists and the wider pharmacy team have the potential to deliver health-care interventions to those hardest to reach and arguably those most in need, and in so doing may reduce the socioeconomic inequalities in the prevalence and treatment of modifiable risk factors for disease.

The DH has identified interventions aimed at managing alcohol, smoking and weight, delivered by community pharmacists as public health priorities. We currently do not know how effective such community pharmacy-delivered interventions are. This systematic review assesses the effectiveness of such interventions and is of relevance to those responsible for policy and practice in many countries that are trying to tackle obesity, smoking and alcohol misuse, where one option is to deliver interventions through community pharmacies. Specifically, this review aims to help those commissioning public health services in the UK to determine which pharmacy-delivered interventions are effective, good quality and value for money.

Objectives

- 1. To assess the effects of community pharmacy interventions on health and health behaviours in relation to alcohol misuse, smoking cessation and weight management.
- 2. To explore if and how socioeconomic status (SES), sex, ethnicity and age moderate the effect of the interventions.
- 3. To describe how the interventions included in the review have been organised, implemented and delivered.

Chapter 2 Methods

The review was carried out using the principles outlined in the *Cochrane Handbook for Systematic Reviews of Interventions Version 5.1.0.*²³ The review protocol is published in BioMed Central's *Systematic Reviews*²⁴ and is registered with the International Prospective Register of Systematic Reviews (PROSPERO; registration number: CRD42013005943). A study advisory group that comprised patients, pharmacists and researchers with expertise in alcohol, smoking and obesity guided the research. The review is reported according to the Preferred Reporting Items for Systematic Reviews and Meta-Analyses (PRISMA)^{25,26} and Template for Intervention Description and Replication recommendations.²⁷

Interventions

The review included any type of intervention based in any country and in people of any age. The review included interventions that focused on alcohol misuse, smoking cessation and weight management. As there was no restriction on the type of intervention, interventions could include multiple lifestyle interventions that encompassed more than one component (e.g. smoking cessation and weight management). There was no restriction on the type of participant and so interventions could include participants with comorbidities such as cardiovascular disease or type 2 diabetes mellitus. There was no restriction on the type of comparator and could include a non-active control/usual care, or another type of active intervention set inside or outside the community pharmacy; the comparator could be an identical intervention carried out in a setting other than the community pharmacy. There was no restriction on study duration.

The setting of interest was the community pharmacy, which was defined as a pharmacy set in the community that is accessible to all and not based in a hospital, clinic or online. The participants could be recruited from outside the community pharmacy setting as long as the intervention was carried out from the community pharmacy. The intervention had to be led by the community pharmacist or the wider pharmacy team comprising the pharmacist, pharmacy assistant and/or pharmacy technician; however, the intervention could also include other deliverers as part of a multidisciplinary team. Interventions led by the pharmacist or the wider pharmacy team that took place outside the community pharmacy were excluded. *Table 1* details the study eligibility criteria.

TABLE 1 Study eligibility criteria

Aspect of study design	Eligibility criteria	Examples and additional clarification
Population	People of all ages and in any country	Could include participants with comorbidities such as cardiovascular disease or type 2 diabetes mellitus
Intervention	Community pharmacy-delivered interventions for alcohol reduction, smoking cessation or weight loss	Could include multiple lifestyle interventions that encompassed more than one component
Comparator	Non-active control/usual care, or another type of active intervention	Could be carried out in a community pharmacy or in another setting
Outcome	Behavioural outcome (e.g. quit rates, change in alcohol intake). For weight loss interventions, studies had to report an anthropometric outcome (e.g. weight, BMI, waist-to-hip ratio)	No other limits (could be self-reported, observed, measured)
Setting	A community pharmacy was defined as a pharmacy set in the community which is accessible to all and not based in a hospital, clinic or online	Participants could be recruited from outside of the community pharmacy setting as long as the intervention was carried out from the community pharmacy
Provider	Had to be led by the community pharmacist or the wider pharmacy team comprising the pharmacist, pharmacy assistant and/or pharmacy technician	Could also include other deliverers as part of a multidisciplinary team
Study design	All studies with a control group (RCTs, nRCTs, CBAs, ITS and repeated measures studies)	No limit on study duration

controlled trial; RCT, randomised controlled trial.

Study design

From the results of our initial scoping search it was anticipated that there would be insufficient evidence from randomised controlled trials (RCTs) alone and so all studies with a control group were included. Using the Cochrane Effective Practice and Organisation of Care study design criteria,²⁸ the types of study design included in the review were as follows: RCTs, non-randomised controlled trials (nRCTs), controlled before-and-after studies (CBAs), interrupted time series and repeated measures studies. Before-and-after studies without a control group and all cross-sectional studies were excluded because it is impossible to attribute causation from such study designs.

Evidence from uncontrolled studies was excluded from this review, but has been identified for possible future research. Throughout the screening process, any reference that appeared to be an uncontrolled before-and-after study that otherwise seemed to fit the inclusion criteria were identified. It was considered important to identify these types of studies, which cannot inform issues of effectiveness but may inform future areas of research around issues such as the recruitment and retention of participants and the demographic and SES of participants accessing community pharmacy-based settings.

Search strategy

Ten electronic databases were searched (host sites given in parenthesis): MEDLINE (via Ovid), EMBASE (via Ovid), Cumulative Index to Nursing and Allied Health Literature (NHS Evidence Health Information Resources), PsycINFO (NHS Evidence Health Information Resources), Social Science Citation Index (Thomas Reuters' Web of Science), Applied Social Sciences Index and Abstracts (via Cambridge Scientific Abstracts), International Bibliography of the Social Sciences (via EBSCOhost), Sociological Abstracts (via Cambridge Scientific Abstracts), Scopus (Elsevier) and the NHS Economic Evaluation Database (via the NHS Centre for Reviews and Dissemination).

Two reviewers developed the electronic searches (HJM and LS) using medical subject headings and text words using terms for pharmacy, alcohol, smoking cessation and weight. During development of the search we used the studies that were identified as relevant in our previous scoping search as a cross-check to see if the search strategy identified the same studies, this acted as a method of checking the sensitivity of the search strategy. All databases were searched from inception (e.g. MEDLINE starts in 1946) to May 2014. The MEDLINE search is detailed in *Appendix 1*. There was no restriction on publication date or language.

In order to capture all relevant evidence, various supplementary approaches were used to identify additional published, unpublished and ongoing studies. The electronic database searches were supplemented with website (Google) and grey literature searches (OpenGrey, Social Care Online, Prevention Information & Evidence eLibrary and Nexus UK). The International Standard Registered Clinical/Social Study Number registry and the National Research Register were also searched. The bibliographies of all included studies were hand searched; experts in the field were contacted as well as authors of ongoing studies.

Outcomes

The primary outcomes of this review were behavioural outcomes; a causal modelling framework²⁹ was used to conceptualise behavioural outcomes. The framework contains four categories: (1) determinants of behaviour; (2) behavioural outcomes; (3) physiological and biochemical outcomes; and (4) health outcomes. Interventions for smoking cessation and alcohol consumption had to report a relevant behavioural outcome in order to be included (e.g. quit rates and change in alcohol intake, respectively). For weight loss interventions, studies had to report an anthropometric outcome (physiological) to be included [e.g. weight, body mass index (BMI), waist-to-hip ratio]. There were no other restrictions on study inclusion by type of outcome. Outcomes that were measured, observed or self-reported were included.

The secondary outcomes of this review were any differential effects of the interventions by sociodemographic status (age, ethnicity, sex) or SES (as measured by education, income, occupation, social class, deprivation or poverty), or interventions that were targeted at disadvantaged groups.

Contextual data on the organisation, implementation and delivery of interventions were extracted using the methodological tool for the assessment of the implementation of complex public health interventions in systematic reviews developed by Egan *et al.*³⁰ for the workplace and adapted by Bambra *et al.*³¹ for obesity interventions. Examples of components of the organisation, implementation and delivery of interventions include theoretical underpinning and strategies used to change behaviour; implementation context; consultation and/or collaboration process; sustainability; stakeholder support; staff training and quality assurance; experience of the intervention team; and resources and other intervention-related costs. The Behaviour Change Wheel³² and the Nuffield Intervention Ladder³³ were chosen to broadly describe the interventions by grouping and classifying the policy categories and intervention functions. We also provide a brief description of the theoretical models which underpinned the interventions and the behaviour change strategies used within each intervention, mostly paraphrasing the original papers.

Data extraction and quality appraisal

The initial screening of titles and abstracts was conducted by three reviewers (CM, HM and SS). The screening of full-text papers was conducted by two reviewers (CM and TB) with any disagreement or uncertainty about inclusion resolved through discussion with two other reviewers (AT and CS). Data extraction and quality assessment was conducted independently for each study by two reviewers (from AT, CM, CS, HM, LN, LS, SS and TB). The data extraction form is detailed in *Appendix 2*. Data were extracted on the study characteristics, service provider characteristics, outcomes, demographic and socioeconomic variables, and costs.

The quality of the included studies was appraised using the *Effective Public Health Practice Project Quality Assessment Tool for Quantitative Studies*³⁴ (see *Appendix 3*), which is recommended by the Cochrane Public Health Review Group.³⁵ Any discrepancies in the data extraction or quality assessment were either resolved through discussion or ultimately referred to a third reviewer for final assessment (TB). The quality assessment was used within the narrative synthesis to highlight variations between studies.

Analysis and synthesis

Owing to the heterogeneity of the studies, it was possible to conduct meta-analyses for the smoking cessation studies only. The analyses were performed using the R package meta (The R Foundation for Statistical Computing, Vienna, Austria). The smoking data were analysed using a binomial-normal random-effects model. In order to explain the observed heterogeneity between studies, four different meta-regression models were fitted, accounting for whether an active control group or usual care was used, duration of the intervention and the global quality assessment ratings. Q-statistics and the percentage of heterogeneity between studies were reported for each metaregression model. The optimum metaregression model was chosen using a minimum Akaike information criterion. Where meta-analysis could not be performed, as was the case with the weight data, the change data were described using a bar chart. Owing to the limited available data and lack of informative priors, the planned analysis as described in the protocol²⁴ was not performed in R instead of Stata (StataCorp LP, College Station, TX, USA) or WinBUGS (MRC Biostatistics Unit, Cambridge, UK) for the same reason. A funnel plot for the smoking cessation RCTs was carried out to indicate (but not diagnose) the possible presence of publication bias: intervention effect estimates from individual studies were plotted on the horizontal axis and the standard error of the intervention effect estimate was plotted on the vertical axis. A triangular region was plotted, within which 95% of studies would be expected to lie in the absence of both biases and heterogeneity.²³ Narrative synthesis was conducted for all the included interventions.

Studies eligibility

The titles and abstracts of 14,011 records were screened for inclusion; 13,939 were excluded because inclusion criteria were not met. Inclusion criteria were all types of controlled trials set in a community pharmacy and delivered by the pharmacist or the wider pharmacy team with a focus on alcohol misuse, smoking cessation and weight management. Any type of intervention of any duration based in any country and in people of any age was included. Seventy-two records were obtained as full-text articles because on initial screening it appeared these records might fit the inclusion criteria. Twenty-four studies were finally included and full references are listed in *Appendix 4*. An additional three studies are ongoing and are listed in *Appendix 5*.

The process of inclusion and exclusion of studies is detailed in *Figure 1*. Of the 72 full-text articles that were screened, eligibility was unclear in 10 articles, ^{36–45} and this was resolved through discussion among reviewers (AT, CO, CS, TB). Uncertainty mainly arose regarding whether the intervention was set in a community pharmacy or led by pharmacy staff, or the outcomes (e.g. where studies reported composite

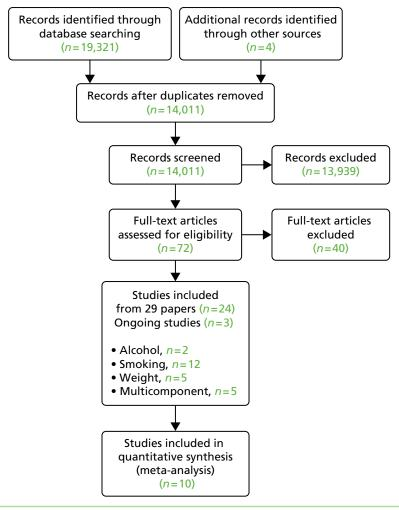


FIGURE 1 The PRISMA flow diagram for studies.

measures or where outcomes specific to the pharmacy-based element could not be picked out). The reasons for the exclusion of papers at the full-text stage (n = 40) are detailed in *Appendix 6*. Fifty-four studies that otherwise appear to fit the inclusion criteria were identified as uncontrolled before-and-after studies; these references are listed in *Appendix 7*.

UK alcohol service evaluations

Our initial scoping search of the literature revealed a dearth of information from controlled studies of community pharmacy alcohol screening and brief intervention services. Therefore, a search was undertaken to identify any uncontrolled evaluations undertaken in the UK of community pharmacy alcohol screening and brief advice interventions.

Additional searches for these types of evaluations were carried out between March 2014 and July 2014 and included contacting (1) commissioners of such services; (2) providers of such services; and (3) experts in the academic community who have published in this field. Commissioners included all local authorities in England and all health boards in Scotland and Wales were contacted. The head of the Pharmaceutical Services Negotiating Committee (PSNC) was contacted. Key individuals responsible for commissioning alcohol services were contacted in NHS Scotland and NHS Wales. Providers including LPCs in England were contacted through the PSNC. An advert was taken out in the PSNC newsletter, which was then e-mailed to all LPCs. Similarly, Community Pharmacy Wales and Community Pharmacy Scotland were also contacted

by e-mail. An advert was also taken out in *The Pharmaceutical Journal* asking for any evaluations in relation to community pharmacy and alcohol interventions to be sent to the research team. *The Pharmaceutical Journal* is sent to all pharmacists who are affiliated with the Royal Pharmaceutical Society (≈30,000 pharmacists) in the UK. Experts in the field including academics who have previously published in this area were contacted; information was also requested through Twitter (Twitter, Inc., San Francisco, CA, USA) and LinkedIn (LinkedIn, Mountain View, CA, USA). Authors were contacted of relevant conference abstracts from the Royal Pharmaceutical Society Conference (2010−14 inclusive), the Academic Health Services Research and Pharmacy Practice Conference (2010−14 inclusive) and the International Network on Brief Interventions for Alcohol and Other Drugs (2010−13 inclusive).

The results from these types of evaluations are reported separately and alongside the synthesis of effectiveness results from the included controlled interventions. Because these reports are not published in peer-reviewed journals and are uncontrolled service evaluations, they were not formally quality assessed (unlike the effectiveness interventions).

Chapter 3 Results

Study characteristics

Tables 2–5 provide study characteristics for each type of intervention focus (alcohol, smoking, weight and multicomponent, respectively). Twenty-four studies were included in this review (29 papers). There were two alcohol interventions, 46,48 12 smoking cessation interventions, 44,45,49-53,55-60,63 five weight-loss interventions^{39,64–67} and five multicomponent interventions that included pharmacotherapy and lifestyle changes in participants with comorbidities including dyslipidaemia (n = 1 study),⁷¹ hypertension⁷² and type 2 diabetes mellitus (n = 3 studies). Four studies had multiple publications, one smoking cessation study had an English⁶³ and a Danish⁷³ publication; another smoking cessation study⁴⁹ had two additional publications including a paper on cost-effectiveness⁵¹ and a paper on shorter-term follow-up.⁵⁰ Another smoking cessation study⁶⁰ had an additional publication on cost-effectiveness.⁶¹ One multicomponent intervention had an English⁷² and a Spanish publication.⁷⁴ We extracted data from all these additional publications with the exception of the Danish⁷³ and the Spanish publication.⁷⁴ Three smoking cessation interventions^{52,55,60} appeared to be targeted at pharmacy staff as well as clients; the remaining 21 studies were targeted at pharmacy clients alone. There were 19 RCTs, 44-46,48,52,53,55,57-60,63,64,66-68,70-72 three nRCTs^{39,56,69} and two CBAs. 49-51,65 There were 22 published journal articles 39,44-46,49-53,55-60,63,64 and two reports. 48,65 Nine studies were conducted in the UK, 46,48-51,56,65,66,68 four in the USA, 39,44,52,64 two each in Australia, 45,53 South America 69,71 and Spain, ^{69,70} and one each in Canada, ⁵⁵ Denmark, ⁶³ Japan, ⁵⁹ Thailand ⁶⁷ and the Netherlands. ⁵⁷

Seventeen studies recruited participants within the community pharmacy; other recruitment settings included hospital/primary care units, via telephone and a community health centre. The intervention setting was always a community pharmacy (for at least one intervention group); the types of pharmacies included single outlets, small chains and large chains. Pharmacies were set in rural, urban and a combination of both geographical settings. The number of pharmacies included within each study ranged from 1 to over 200. Participant sample size ranged from 28 to around 7000, resulting in approximately 14,000 service users in total.

All studies reported participant demographic characteristics and some reported socioeconomic details at baseline. Twenty-three studies reported age and sex, 13 studies reported education levels; seven studies reported ethnicity, two studies reported income, four studies reported employment/occupation and three studies reported marital status. Five studies (one alcohol management, two smoking cessation and two weight loss) reported the SES of participants using versions of deprivation scores. One smoking cessation study reported a 'socioeconomic group score' which was a composite measure of education levels, single parent status, housing status, employment status, sickness, free prescription eligibility and deprivation.

All studies were of adults and the mean age ranged from 24.2 to 67.4 years. Participants in a study of a photoageing intervention were much younger (mean age 24.2 years) than the majority of the participants because this intervention was specifically targeted at smokers aged between 18 and 30 years. In terms of sex, across all the studies there was a majority of female participants. Across all the studies the percentage of females ranged from 36% to 93%; however, when the weight loss trials were excluded, the percentage of females ranged from 36% to 69%. In the weight loss studies the majority of participants (> 70%) were female. There were two exceptions, both smoking cessation studies: one Japanese study⁵⁹ reported 18.5% females (5/27) and in one US study⁴⁴ 99% were male; this reflected the target population, which comprised tobacco-chewing participants, who tend to be predominantly male.

The majority of participants in five^{44,48,52,66,68} out of the seven studies^{44,46,48,52,65-67} that reported ethnicity were white. In one weight loss intervention, four-fifths of participants were from black and ethnic minority groups. In one alcohol intervention⁴⁶ based in the inner London Borough of Hammersmith and Fulham, 20% of participants were Asian, black, mixed, Chinese or other.

TABLE 2 Study characteristics of alcohol interventions

Study and funding source	Methods	Participants	Intervention ^a	Outcome measures
Dhital <i>et al.</i> , 2015 ⁴⁶	Design: RCT	Age (years), mean: I, 39.6; C, 40.5	Who delivered: pharmacists $(n = 17)$	AUDIT scoresProportions remaining
Funding source: Hugh Linstead Fellowship Award; Royal	Aim: to evaluate the effectiveness of a brief alcohol intervention by	Sex (percentage female): I, 47.8; C, 43.6	Intervention: structured	hazardous or harmful drinkers (score of ≥ 8)
Pharmaceutical Society of Great Britain and the Harold and Marionie Moss Charitable Trust	community pharmacists to reduce hazardous or harmful drinking	Ethnicity: 53.8% white British	Intervention aimed at promoting behaviour change. Ten-minute brief motivational discussion	 I hree subscale scores of the AUDIT (for consumption, problems and dependence)
PhD award; Wellcome Trust	Power: yes	SES indicator: age, education,	with pharmacist to encourage	• EQ-5D
Research Career Development fellowship (WT086516MA);	ITT: no	ethnicity, sex, age and sex of pharmacists	contemplation/change of drinking habits. Materials provided	
Service Support Payment by North West London CLRN (UK		Baseline AUDIT scores, mean (SD):	included <i>Units</i> & <i>You</i> booklet and 'Unit/Calorie Calculator Wheel'	
Clinical Research Collaboration		I, 11.93 (3.24); C, 11.53 (3.19)	and an alcohol services leaflet	
ומווספן ו ואכט)		Population: AUDIT score 8–19	Control/other: leaflet given, Alrohol: The Basics ⁴⁷ – not	
		Number: 407	expected to change behaviour	
		Intervention setting: 16 community pharmacies in the London Borough of Hammersmith and Fulham	Duration: 3 months	
		Recruitment setting: community pharmacy		
		Location: London, UK		

Study and funding source	Methods	Participants	Intervention ^a	Outcome measures
Watson and Stewart, 2011 ⁴⁸	Design: RCT (pilot cluster)	Age: adult clients (≥ 18 years)	Who delivered: pharmacists $(n=10)$ and pharmacy staff	FAST scoresSelf-reported alcohol
Funding source: Chief Scientist Office, Scotland	Aim: to examine the provision of a brief alcohol intervention in	Sex (percentage female): I, 48.1; C, 57.1	$(n \le 10)$	consumption Number of alcohol-free days
	community pridiffiacies, in terms of practical considerations, recruitment of pharmacists and client, uptake, potential	Ethnidity (percentage white): I, 96.6; C, 100	intervention, cilents were provided with a brief alcohol intervention delivered by pharmacists specifically trained in brief alcohol	 during ari average week Barriers/facilitators to delivering intervention (by pharmacists)
	effectiveness and acceptability to pharmacists and clients	SES indicator: age, education, employment status, ethnicity, sex,	intervention techniques	Pharmacy users' opinionsStaff and training costs
	Power: no	IMP, Ilialital status	provided with standard healthy	
	OU :LUI	Baseline FAST score of \geq 3 (%): I, 29.2; C, 24.6	living leaflets Duration: 6 months	
		Population: adult pharmacy clients with FAST scores of ≥ 3		
		Number: 69		
		Intervention setting: community pharmacies in Grampian $(n = 20)$		
		Recruitment setting: community pharmacies		
		Country: Scotland, UK		
ALIDIT Alcohol I se Disorders Iden	Hification Test: C. control: CLBN Comp.	AIDIT Alcohol Isa Disordara Idantification Tact: C. control: CLRN. Comprehensiva Local Research Natwork: EO-5D. Euronean Ouality of Life-5 Dimensions: EAST. East. Alcohol Screening	Furonean Ouality of Life-5 Dimensions	: FAST East Alcohol Screening

AUDIT, Alcohol Use Disorders Identification Test; C, control; CLRN, Comprehensive Local Research Network; EQ-5D, European Quality of Life-5 Dimensions; FAST, Fast Alcohol Screening Tool; I, intervention; IMD, Index of Multiple Deprivation; ITT, intention to treat; PhD, doctor of philosophy.

a Theoretical framework and behaviour change strategies are described in Appendix 8.

TABLE 3 Study characteristics of smoking cessation interventions

Study and funding source	Methods	Participants	Intervention ^a	Outcome measures
Bauld e <i>t al.</i> , 2011 ⁴⁹ Bauld e <i>t al.</i> , 2009 ⁵⁰	Design: CBA	Age (years), mean: SF, 44, SC, 49.8	Who delivered: pharmacists and pharmacist assistants $(n - NR)$	CO-validated quit rates CO-validated quit rates by
Boyd <i>et al.</i> , 2009^{51}	Aim: to assess 1-year outcomes and a cost-effectiveness analysis	Sex (percentage female): SF, 56.5;	Intervention: pharmacy-based	socioeconomic group score and also by Scottish deprivation
Funding sources: Glasgow Centre for Population Health,	of two NHS smoking cessation services: Smoking Concerns (SC)	Ethnicity: NR	smoking cessation intervention SF involving 12 weeks of	quintile Cost-effectiveness analysis
NHS Greater Glasgow and	and Starting Fresh (SF)		one-to-one counselling with a	Self-reported quits
Ciyde, and inno nealth ocouand	Power: unclear	SES Indicator: age, sex, area, housing status, eligibility for free	pnarmacist combined with the direct supply of NRT (in most	Use of cessation alds
	ITT: no	prescriptions, employment status, education, SES group score and marital status	cases the 16-hour Nicorette patch)	
		Baseline number of participants	Control/other: group-based support smoking ressation	
		smoking 21+ cigarettes daily: SF, n = 396 (40.1%); SC, n = 169	service, SC involved 7 weeks of group community-based	
		(41.5%)	benavioural counselling	
		Population: Smokers aged ≥ 16 years accessing stop smoking services	Duration: 12 months	
		Number: 1979 (SF, 1508; SC, 471)		
		Intervention setting: over 200 community pharmacies (90% in Glasgow Health Board area)		
		Recruitment setting: community pharmacies		
		Country: Glasgow, UK		

Study and funding source	Methods	Participants	Intervention ^a	Outcome measures
Bock <i>et al.</i> , 2010 ⁵² Funding sources: Grants from the National Institutes of Health, National Cancer Institute (CA099881) and National Institute on Drug Abuse (DA022167)	Design: RCT plus non-random control Aim: to test the effectiveness of a computer-tailored smoking cessation intervention Exper_Quit (EQ; version 1.0, BTF Inc., AHleboro, MA, USA). EQ-assisted pharmacist counselling group EQ with or without nicotine transdermal patch Power: unclear ITT: no	Age (years), mean: EQ group 1, 46.5; EQ+ group 2, 45.5; control group, 42.3 Sex (percentage female): 59 Ethnicity (percentage white): 91 SES indicator: age, education, ethnicity, sex and income Baseline number of cigarettes smoked/day: EQ, 17.9; EQ+, 18.2; control, 13.8 Population: pharmacy client over 18 years, current daily cigarette smoker (at least 5 cigarettes/day for ≥ 3 months), and no contraindications for nicotine patch use Number: 299 Intervention setting: pharmacies located within two large urban community health centres Recruitment setting: pharmacies Country: USA	Who delivered: trained pharmacists (n = 6) Intervention: two intervention groups (1) EQ-assisted pharmacist counselling; and (2) EQ plus 8 weeks of nicotine transdermal patch. EQ is a computer-driven software system that provided individually tailored interventions to patients who smoke and matching tailored reports for pharmacists to help guide cessation counselling Control: observation only control Duration: 6 months	7-day point prevalence abstinence (verified by saliva cotinine) Quit attempts Predictors of cessation
				continued

TABLE 3 Study characteristics of smoking cessation interventions (continued)

Study and funding source	Methods	Participants	Intervention ^a	Outcome measures
Burford <i>et al.</i> , 2013 ⁵³	Design: RCT	Age (years, mean): I, 24.2; C, 25.1	Who delivered: pharmacists $(n = NR)$	CO-validated quit ratesCost-effectiveness
Funding sources: NR	Aim: to test an intervention based on personalised vivid	Sex (percentage female): I, 68.7;	() - i.i.()	Nicotine dependence (Fanerström scale)
	illustrations [using APRIL® Face	150	or not the use of APRIL	 Progression along the
	Aging software (version 2.5; AprilAge Inc., Toronto, ON,	Ethnicity: NR	(face-ageing software) plus standard care (2-minute smoking	transtheoretical stages-of-change model⁵⁴
	Canada)] of smokers face	SES indicator: age, education and	cessation advice from pharmacist	 Quit attempts
	among young smokers (aged 18–30 years) and to	sex	had an impact on self-reported quit rates of young smokers	 Self-reported quit
	explore the value of an	Baseline Fagerström score: I, 2.96;	(aged 18–30 years) confirmed by	
	pharmacies			
		Population: smokers aged	Control: standard care	
	Power: yes	18–30 years accessing eight	(standardised 2-minute smoking	
	ITT: VPS	metropolitan community pharmacies	cessation advice)	
		Number: 160 participants	Duration: 6 months	
		Intervention setting: community pharmacies in Western Australia		
		Recruitment setting: community pharmacies		
		Country: Perth, Australia		

	y point nence	continued
Outcome measures	Self-reported 7-day point prevalence Predictors of abstinence	
Intervention ^a	Who delivered: pharmacists (n = 113) Intervention: group A received three behavioural counselling sessions with a pharmacist and 5 weeks of free NRT. Group B received one individual counselling session plus 5 weeks of free NRT. Group B received all 5 weeks of free NRT at their one session and group A received theirs over three sessions Duration: 5–12 weeks, mean 6.4 weeks	
Participants	Age (years): ≥ 18 years Sex (percentage female): group A, 54.4; group B, 54.9 Ethnicity: NR SES indicator: age, education, employment and sex Baseline Heaviness of Smoking Index, score of ≥ 3 (%): group A, 91.8; group B, 91.4 Population: Ontario residents, ≥ 18 years, self-report current daily smokers of 10+ cigarettes/day and willing to make a quit attempt within the next 30 days Number: 15,898 (6987 unique participants) Intervention setting: community pharmacies (n = 98) Recruitment setting: online Country: Ontario, Canada	
Methods	Design: RCT plus non-random control Aim: to evaluate the effectiveness of two models of pharmacist-led behavioural counselling for smoking cessation support provided by community pharmacists that included NRT Power: yes ITT: no	
Study and funding source	Costello et al., 2011 ⁵⁵ Funding source: Ontario Ministry of Health Promotion	

TABLE 3 Study characteristics of smoking cessation interventions (continued)

	n			
Study and funding source	Methods	Participants	Intervention ^a	Outcome measures
Crealey <i>et al.</i> , 1998 ⁵⁶	Design: CBA	Age (years): NR	Who delivered: pharmacists $(n = NR)$	CO-validated quit ratesCost (ner life-year saved)
Funding source: NR	Aim: to determine the costs and	Sex (percentage female): NR		
1	effects associated with a		Intervention: smoking cessation	
	community pharmacy-based	Ethnicity: NR	advice from community	
	smoking cessation programme in		pharmacist, the PAS model.	
	Northern Ireland, using the	SES indicator: NR	Developed by the PAS group in	
	perspective of the payer in the		association with the National	
	main analysis	Baseline measures: NR	Pharmaceutical Association in	
			the UK, a written 'contract'	
	Power: unclear	Population: 52 people entered the	between the patient and	
		smoking-cessation programme	pharmacist (including a 'stop	
	ITT: unclear	(group 1), 48 bought nicotine gum	date'), and a series of brief	
		and gave their address so that	counselling meetings over	
		additional information could be sent	approximately 6 months	
		and they could be followed up		
		(group 2), and 60 people who	Control: participants received	
		expressed a wish to stop smoking	normal type of ad hoc,	
		were chosen on the basis that they	non-formalised advice that is	
		matched, by age, sex, social status	currently given in community	
		and disease status, those in group 1	pharmacies	
		Number: 160	Duration: 6 months	
		Intervention setting: two community		
		טומווומרשא		
		Recruitment setting: NR		
		Country: Belfast, Northern Ireland, UK		

TABLE 3 Study characteristics of smoking cessation interventions (continued)

Study and funding source	Methods	Participants	Intervention ^a	Outcome measures
Howard-Pitney <i>et al.</i> , 1999 ⁴⁴	Design: RCT	Age (years), mean: I, 36.3; C, 34.7	Who delivered: pharmacists $(n = NR)$	 7-day point prevalence (verified by cotinine)
Funding source: National	Aim: to examine the efficacy	Sex (percentage female) I, 1; C, 1	(7 = 1414) Intervention: 15-ma nicotine	 Self-reported 7-day point prevalence
Health Service, Grant from National Cancer Institute	or a teament programme combining nicotine patch with a minimal contact for chewing toharco users. Behavioural	Ethnicity (percentage white): 1, 96; C, 93	inconstruction. To high inconnections patch plus behavioural treatment including two pharmacy visits, two support calls, and calf-help	 Self-reported relapse (first day chewed tobacco for 7 days in a row)
	intervention	SES indicator: age, education, ethnicity and sex	materials	 Predictors of relapse Side effects
	Power: unclear		Control: placebo nicotine patch	
	ITT: yes	Baseline number of cans chewed per week: 1, 3.9; C, 4.1	plus behavioural treatment plus behavioural treatment including	
		Population: adult, non-smoking,	two pharmacy visits, two support calls and self-help materials	
		cnewing tobacco users of at least one can or pouch of chewing	Duration: 6 months	
		tobacco each week and scored 6 or higher on a 10-point scale rating		
		their motivation to quit		
		Number: 410 participants		
		Intervention setting: community pharmacy $(n = NR)$		
		Recruitment setting: telephone		
		Country: USA		

Study and funding source	Methods	Participants	Intervention	Outcome measures
Maguire <i>et al.</i> , 2001 ⁵⁸	Design: RCT	Age (years), mean: I, 42; C, 38	Who delivered: pharmacists $(n = 124)$	 Abstinence (verified by urinary cotinine)
Funding sources: Medical	Aim: to evaluate whether or not	Sex (percentage female): I, 40; C, 44		Self-reported abstinence
Research Council and the	a structured community		Intervention: the PAS intervention	 Pharmacist opinion on service
Northern Ireland Department of	pharmacy-based smoking	Ethniaity: NR	involved a structured counselling	-
Health and Social Services	cessation programme (the PAS		programme, an information	
	model) would give rise to a	SES indicator: age, sex	leaflet and a follow-up, weekly for	
	higher smoking cessation rate		the first 4 weeks then monthly as	
	compared with ad hoc advice	Baseline number of participants	needed. Smokers allocated to the	
	from pharmacists	smoking \geq 20 cigarettes per day:	PAS group received a leaflet and	
		l, 42; C, 53	a one-to-one interview using the	
	Power: unclear		PAS flip chart. Follow-up advice	
		Population: smokers attending	given at weekly intervals for	
	ITT: yes	community pharmacies	4 weeks, then monthly for	
			3 months	
		Number: 484		
			Control: participants accessed	
		Intervention setting: community	normal pharmaceutical service	
		pharmacies	(including the provision of NRT)	
			provided by the pharmacist.	
		Recruitment setting: community	Smokers were not counselled	
		pharmacies	using the PAS flip chart, not	
			given a PAS leaflet and not	
		Country: Northern Ireland and	asked to attend for follow-up	
		London, UK	interviews	
			Duration: 12 months	
				continued

TABLE 3 Study characteristics of smoking cessation interventions (continued)

Outcome measures	Ergogram score Ergogram score
Intervention ^a	Who delivered: pharmacists (n = NR) Intervention: smokers received both regular instructions on Nicorette use and smoking cessation advice at first sale then follow-up advice prior to starting cessation and 1 week, 3 weeks, 8 weeks and 3 months thereafter Control: smokers received regular pharmacist instruction only Duration: 3 months
Participants	Age (years), mean: I, 44.1; C, 49.1 Sex (percentage female): I, 18.2; C, 18.8 Ethnicity: NR SES indicator: age and sex Baseline number of cigarettes smoked per day (mean): I, 23; C, 25.7 Population: smokers visiting pharmacies from 1 March 2002 through to 31 August 2002, aged ≥ 20 years, desire to quit smoking and smoke at least 11 cigarettes a day for last year Number: 28 participants Intervention setting: community pharmacies (n = 14) Recruitment setting: community pharmacies Country: Tokyo, Japan
Methods	Design: RCT Aim: to evaluate whether or not pharmacists advice on smoking cessation would result in a higher smoking cessation rate using Nicorette Power: no ITT: no
Study and funding source	Mochizuki et al., 2004 ⁵⁹ Note that the full paper is in Japanese with an English abstract: not all information available for extraction Funding source: unclear

ods Participants Intervention ^a Outcome measures	1. RCT Age (years), mean: 1, 41.7; C, 41.5 (n = 40) and pharmacists of evaluate a training of evaluate a sistants (n = 54) and pharmacy customers were offered the pharmacist support of sizes of change model (to incorporate the parmacist support of improve counselling). As part of improve counselling and record keeping of professional support of pharmacy customers who smoked were asked to receive standard professional support of community pharmacy community pharmacy. Country, Abardeen Scotland 11K
Methods	Design: RCT Aim: to evaluate a training workshop for community pharmacy personnel to improve their counselling in smoking cessation based on stages-of- change model ⁶² Power: no ITT: no
Study and funding source	Sinclair <i>et al.</i> , 1998 ⁶⁰ Sinclair <i>et al.</i> , 1999 ⁶¹ Funding: Department of Health Scottish Office

TABLE 3 Study characteristics of smoking cessation interventions (continued)

I ABLE 3 Study characteristics of	Mare 3 Study characteristics of smoking cessation interventions (continued)	(continued)		
Study and funding source	Methods	Participants	Intervention ^a	Outcome measures
Sonderskov <i>et al.</i> , 1997 ⁶³	Design: RCT	Age (years), mean: I, 38.2/38.9; C, 39.1/39.9	Who delivered: pharmacists $(n = NR)$ and pharmacy staff	 Self-reported point prevalence (no smoking during a 4-week
Funding: partly funded by	Aim: to estimate short-term	Sav (narcantana famala).	(n = NR)	treatment period or one episode
supplier) no further information	selected customers of nicotine	1, 51.7/48.3; C, 47.5/52.5	Intervention (nicotine patches):	smoking within a 4-week period)
given	patches at a number of		customers who smoked	 Self-reported point prevalence
	pharmacies in Denmark and to	Ethnicity: NR	≥20 cigarettes per day were	
	evaluate smoking cessation on a		randomised to use one 21 mg/day	
	iong-term basis	SES III dicator, age, education and	Jacobs parity long the first	
	Power: unclear	\)	treatment period (active patches	
		Baseline Fagerström score: 1. 6.1/6.1:	release 21 mg of nicotine in	
	ITT: no	C, 7.0/8.1	24 hours), 14 mg/day patches	
			(14 mg of nicotine/24 hours)	
		Population: pharmacy customers	during the second 4-week	
		who smoked ≥ 20 cigarettes/day	treatment period and 7 mg/day	
			patches (7 mg of nicotine/	
		Number: 522 participants	24 hours) during the final 4 weeks.	
			Smokers of < 20 cigarettes per	
		Intervention setting: community	day used 14 mg/day patches	
		pharmacies $(n = 42)$	during the first two treatment	
			periods (8 weeks), and 7 mg/day	
		Recruitment setting: community	patches during the final	
		pharmacies in Aarhus and	treatment period	
		Copenhagen, Denmark		
			Control: placebo patches	
		Country: Denmark		
			Duration: 6 months	

Study and funding source	Methods	Participants	Intervention ^a	Outcome measures
Vial e <i>t al.</i> , 2002 ⁴⁵	Design: RCT	Age (years), mean (range): 51 (23–81)	Who delivered: pharmacists	Self-reported continuous
Funding source: Anti-Cancer Foundation of South Australia, The Queen Elizabeth Hospital Recearch Foundation and the	Aim: to compare quit rates, initiated in hospital (as inpatient, on discharge) using nicotine patches and support either in a	Sex (percentage female): community pharmacy, 41; hospital, 54; and minimal intervention, 36	Intervention: initial consultation with research pharmacist and begin nicotine patch treatment than followed with weekly	 Self-reported 7-day and 30-day point prevalence
University of South Australia	hospital outpatients department, or a community pharmacy	Ethnicity: NR	counselling visits with either researcher in outpatient clinic or	
	Power: no	SES indicator: income/education/ occupation/area	a community-based pharmacist	
	G.	Racalina Fanarctröm crora.	Control: minimal intervention	
	2	pharmacy, 5.79; hospital, 5.94; minimal intervention, 6.33	advice on smoking cessation	
			Duration: 12 months	
		Population: inpatients aged over 18 years who smoked 10 or more		
		cigarettes per day		
		Number: 102 (hospital, $n=35$; community pharmacy, $n=34$; and minimal intervention, $n=33$)		
		Intervention setting: community pharmacy		
		Recruitment setting: Queen Elizabeth Hospital		
		Country: Adelaide, Australia		

general practitioner; I, intervention; IMD, Index of Multiple Deprivation; C, control; CO, carbon monoxide; EQ, Exper_Quit; EQ+, EQ plus 8 weeks of nicotine transdermal patch; GP, general pra ITT, intention to treat; NR, not reported; PAS, Pharmacist Action on Smoking; SC, Smoking Concerns; SF, Starting Fresh. a Theoretical framework and behaviour change strategies are described in *Appendix* 8.

TABLE 4 Study characteristics of weight loss interventions

Study and funding source	Methods	Participants	Intervention ^a	Outcome measures
Ahrens <i>et al.</i> , 2003 ⁶⁴	Design: RCT	Age (years), mean: I, 47.8; C, 47.6	Who delivered: community pharmacists $(n=2)$	 loss of > 7% initial body weight
Funding: grant from the	Aim: to compare a MR program	Sex (percentage female): 87		Blood pressure
Slim-Fast nutrition institute,	with a conventional reduced-		Intervention: phase 1, MR diet	 Cholesterol
West Palm Beach	calorie diet for weight	Ethnicity: NR	[SlimFast (SlimFast, Palm Beach	 Triglycerides
	management using the		Gardens, FL, USA)] (intervention	 Waist circumference
	pharmacy as the setting and the	SES indicator: age and sex	group) patients drank one shake	 Weight
	pharmacist as the point of		per day and ate two sensible meals	
	contact for dietary advice	Baseline BMI (kg/m²), mean: 1, 29.5;	of their choice; phase 2, patients	
		C, 29.0	told to self-regulate their caloric	
	Power: unclear		intake with the goal of maintaining	
		Population: patients with BMI	their weight loss	
	ITT: no	between 25 kg/m² and 32 kg/m²,		
		aged 35–65 years	Control: phase 1, self-selected diet	
			based on diabetic exchange; phase 2,	
		Number: 95 participants	conventional reduced-calorie diet	
			whereby patients were instructed to	
		Intervention setting: community	return to a healthy diet of their	
		pharmacies $(n=2)$	choice and to control caloric intake	
			as desired. Both programmes	
		Recruitment setting: unclear	recommended increased physical	
			activity	
		Country: USA		
			Duration: 22 weeks	

Outcome measures	Percentage weight loss by sex,	age, IND and eunicity BMI Cost-effectiveness analysis Health-related quality of life (Short Form-12) Weight Weight	continued
no	•		
Intervention ^a	Who delivered: pharmacists $(n = NR)$	Intervention: pharmacy-delivered My Choice Weight management programme including: weekly weight and waist circumference measurements; lifestyle, behaviour, diet and activity assessment, completion of a food and exercise; diary; realistic weight loss targets, usually a maximum weekly weight loss of 0.5–1 kg, with the aim of a 5–10% reduction in initial weight; realistic targets for lifestyle, healthy eating and physical activity; and patients are empowered to develop skills for both losing weight and maintaining lost weight Control/other: GP-delivered My Choice Weight management programme (including same components as above) Duration: 9 months	
Participants	Age (years), mean: I, 32.9; C, 42.6	Sex (percentage female): 1, 87; C, 85 C, 85 Ethnicity: 80% black and minority ethnic groups SES indicator: age, sex, ethnicity, IMD and area (kg/m²) Baseline BMI (kg/m²), mean: 1, 33.0; C, 35.6 Population: obese patients over 18 years old who have a BMI > 30 kg/m² in Asian patients) or > 28 kg/m² in Asian patients) or > 28 kg/m² in patients with comorbidities (diabetes mellitus, high blood pressure, cardiovascular disease) Number: 451 participants Intervention setting: community pharmacies within the Heart of Birmingham Teaching PCT (<i>n</i> = 12) Recruitment setting: 1, community pharmacies; C, GP surgeries	
Methods	Design: CBA	Aim: to reduce adult obesity levels; improve access to overweight and obesity management services in primary care; improve diet and nutrition; promote healthy weight and increased levels of physical activity in overweight or obese patients; and support patients to make lifestyle changes to enable them to lose weight through pharmacy or GP delivery Power: no ITT: no	
Study and funding source	Bush <i>et al.</i> , 2011 ⁶⁵	Funding: NHS Birmingham	

TABLE 4 Study characteristics of weight loss interventions (continued)

Study and funding source	Methods	Participants	Intervention ^a	Outcome measures
Jolly <i>et al.</i> , 2011 ⁶⁶	Design: RCT (8 arm)	Age (years), mean: I, 48.94; C. 49.69	Who delivered: pharmacist ($n = NR$) and various others depending on	> 5% body weight lossBMI
Funding: NHS South Birmingham	Aim: to determine the effectiveness of a range of NHS and commercial weight loss programmes in an unselected	Sex (percentage female): 1, 73; C, 75	assigned arm Intervention: pharmacy arm: 12 one-to-one weight management sessions	CostsPhysical activityWeight
	primary care population	Ethnicity (percentage white British/Irish): I, 87; C, 84	in the pharmacy. Included key messages on diet and physical	
	Power: yes	SES indicator: age, sex, ethnicity,	activity, doing a behavioural assessment, goal-setting, plans for	
		Baseline BMI (kg/m²), mean:	enhancing motivation and weight maintenance. It included both	
		l, 33.44; C,	practical tasks and informational components. Other arms:	
		Population: obese or overweight	intervention varies depending on arm	
		age with a comorbid disorder	(WeightWatchers.co.uk Ltd,	
		identified from GP records	Maidenhead, UK), Slimming World™ (Miles-Bramwell Executive Services	
		Number: 740 participants	Ltd, Alfreton, UK), Rosemary	
		11 1 1 1 1 1 1 1 1 1 1 1 1 1 1 1 1 1 1	Conley ''' (Rosernary Conley Online	
		intervention setting: community pharmacies in Birmingham	Ltd, steyning, OK), group-based dietetics-led programme, general	
			practice one-to-one counselling;	
		Recruitment setting: call centre (telephone)-based nurse-led	all 12 weeks in duration	
		recruitment	Control: participants allocated to the	
		Oismin about 117	comparator group were sent	
			local authority-run leisure centre	
			(a council-run facility open to all	
			members of the public and usually	
			constant of a swirnfing pool, fitness suite, and other sports halls or	
			courts). Participants were not given	
			an appointment to attend and were	
			given no individual advice or support on diet or physical activity	
			Duration: 12 months	

udy and funding source	Methods	Participants	Intervention ^a	Outcome measures
alone and Alger-Mayer, 200339	Design: nRCT	Age (years), mean: I, 44.9; C, 42.8	Who delivered: pharmacist $(n=8)$	• Weight
inding: NR	Aim: to evaluate the impact of pharmacist support + usual care for patients who were prescribed orlistat and attending an outpatient nutrition programme, compared with just usual-care (outpatient appointments every 4–6 weeks) terms of patient compliance with orlistat Power: no ITT: yes	Sex (percentage female): 1, 93; C, 80 Ethnicity: NR SES indicator: age and sex Baseline BMI (kg/m²), mean: 1, 48.3; C, 42.8 Population: patients from a hospital outpatient clinic who were waiting to be initiated on to orlistat therapy Number: 30 participants Intervention setting: community pharmacies in patients area of residence (eight pre-selected pharmacists trained) Recruitment setting: university teaching hospital-based outpatient nutrition clinic	Intervention: intervention group were familiarised with their local pharmacist to make contact when collecting their prescription for orlistat. At first visit, they had a consultation with the pharmacists; (involving support on weight loss/pharmacotherapy) they were encouraged by the pharmacist to sign up to the XeniCare support line (Roche, Nutley, NJ, USA). These patients returned to see the pharmacists after 2 weeks for a follow-up consultation. Unclear what the protocol was for number and frequency of consultations after this time. This intervention was in addition to usual-care 4- to 6-week appointments at outpatient clinic. Control: usual care provided by the outpatient clinic.	
				continued

TABLE 4 Study characteristics of weight loss interventions (continued)

Study and funding source	Methods	Participants	Intervention ^a	Outcome measures
Phimarn e <i>t al.</i> , 2013 ⁶⁷	Design: RCT	Age (years), mean: 1, 59.12;	Who delivered: pharmacists ($n = NR$)	1. BMI 2. Theory of planned behaviour
Funding: National Health	Aim: to examine clinical		Intervention: 16-week intervention,	scores
Security Office Thailand Fund	outcomes, eating behaviours,	Sex (percentage female): I, 75.8;	sessions (lasting about 1 hour,	3. Waist circumference
supported grant through Primary	and knowledge about being	C, 84.8	one-to-one sessions provided by	4. Weight
Care Practice Research Unit,	overweight and obesity;		a pharmacist along with the	
Mahasarakham University	comparing the community	Ethnicity: NR	weight-loss handbook for self-study.	
	pharmacy intervention with		Sessions provided at 0 weeks,	
	routine group weight	SES indicator: age, education,	4 weeks, 8 weeks and 16 weeks	
	management	sex, income, marital status and		
		occupation	Control: group counselling with a	
	Power: yes		focus on weight loss, which was	
		Baseline BMI (kg/m²), mean:	routinely provided by the PCU staff.	
	ITT: no	l, 27.74; C, 27.49	Typically, all overweight and obese	
			patients. Group sessions lasted	
		Population: overweight and obese	approximately 1 hour, covered	
		patients from one PCU diagnosed	information about healthy diet,	
		as overweight or obese by a doctor	principles of energy intake, food	
			groups, portion size and exercise.	
		Number: 75 participants	The group counselling sessions were	
			provided at weeks 0, 4, 8 and 16	
		Intervention setting: single		
		community pharmacy where there	Duration: 4 months	
		was an established network with		
		one PCU in Mahasarakham		
		province		
		Recruitment setting: one selected		
		PCO, Manasalakhani		

Country: Thailand

C, control; GP, general practitioner; I, intervention; IMD, Index of Multiple Deprivation; ITT, intention to treat; MR, meal replacement; NR, not reported; PCT, primary care trust; PCU, primary care unit.

a Theoretical framework and behaviour change strategies are described in Appendix 8.

TABLE 5 Study characteristics of multicomponent interventions (pharmacotherapy and lifestyle changes)

•				
Study and funding source	Methods	Participants	Intervention ^a	Outcome measures
Diabetes mellitus (type 2)				
Ali <i>et al.</i> , 2012 ⁶⁸	Design: RCT	Age (years), mean: I, 66.4; C, 66.8	Who delivered: pharmacist $(n = NR)$	Blood pressureBMI
Funding: grants provided by the	Aim: to evaluate the impact of a	Sex (percentage female): I, 56.5;		• Cholesterol
Department of Health, UK and Merck Sharp & Dohme Corp.	pharmacist-led patient education and diabetes mellitus monitoring	C, 43.5	Intervention: patients in the intervention group received a	 Inglycerides Diabetes knowledge test
	programme on HbA _{1c} and other cardiovascular risk factors in the	Ethnicity: 95.4% Caucasian	pharmaceutical care package designed for patients with type 2	 Diabetes Quality of Life Brief Clinical Inventory (DQOL)
	community	SES indicator: age, ethnicity and sex	diabetes mellitus, with regular monitoring and consultations with	 Blood glucose level HbA₁
	Power: yes	Baseline BMI (kg/m²), mean: 1, 30.84;	the community pharmacist for	 Health status (Short Form-36)
	ITT: no	(, 29.82	12 months. Patients were seen by the pharmacist every month for	 Patients' concerns and necessities about their
		Population: patients with type 2	the first 2 months, and then every	medicines (BMQ)
		diabetes mellitus	3 months for the remainder of the 12 months, a total of six	 Satisfaction with Information received about medicines
		Number: 46 participants	appointments	(SIMS)
		Intervention setting: community pharmacies in Hertfordshire $(n=2)$	Control: usual care as provided by the GP, practice nurse and	
		Recruitment setting: pharmacies or by GP referral	Duration: 12 months	
		Country: Hertfordshire, UK		
				continued

TABLE 5 Study characteristics of multicomponent interventions (pharmacotherapy and lifestyle changes) (continued)

Study and funding source	Methods	Participants	Intervention ^a	Outcome measures
Correr <i>et al.</i> , 2011 ⁶⁹	Design: nRCT	Age (years), mean: I, 58.1; C, 59.5	Who delivered: pharmacists	BMI Blood prescure
Funding source: NR	Aim: to evaluate the effects of PF on metabolic control and clinical outcomes in type 2 diahetic	Sex (percentage female): I, 56; C, 50	() = 10.0) Intervention: standard pharmacy care followed by PF (described as	Fasting capillary HbA Channes in medication
	patients. The aim of identifying negative clinical outcomes and	Ethnicity: NR	cognitive pharmacy service, where the pharmacist takes responsibility	 Cost per patient to reduce HhA. values by 1%
	producing interventions to solve them	SES indicator: age, education and sex	for a patient's drug-related needs, and intervenes to improve quality of life)	• Waist circumference
	Power: unclear	Baseline BMI (kg/m²), mean: I, 29.2; C, 27.6	Control: standard pharmacy care	
		Population: type 2 diabetic patients aged \geq 30 years, using either oral hypoglyceamiants or insulin	Duration: 12 months	
		Number: 161 participants		
		Intervention setting: community pharmacies in Curitiba, metropolitan region of Brazil $(n=4)$		
		Recruitment setting: community pharmacies		
		Country: Brazil		

Study and funding source	Methods	Participants	Intervention ^a	Outcome measures
Fornos <i>et al.</i> , 2006 ⁷⁰	Design: RCT	Age (years), mean: I, 62.4; C, 64.9	Who delivered: pharmacists $(n - NR)$	Albumin-to-creatinine ratio Rlond pressure
Funding source: Bayer Spain, The	Aim: to evaluate the improvement	Sex (percentage female): I, 57;	(VN 1/)	BMI
Official College of Pharmacist of Pontevedra and the Pharmaceutical	in metabolic control, the resolution of drug-related problems and the	C, 57	Intervention: patients receive pharmacotherapy follow-up in	CholesterolDrug-related problems
Northwest Wholesaler Cooperative	increase in patient awareness of	Ethnicity: NR	addition to usual community	Fasting blood glucose
	ordines memos as outcomes of a PF programme in type 2 diabetic	SES indicator: age and sex	pridiffiacy care. It is a type of care that requires the involvement of	FIDA1c • Knowledge about diabetes
	patients		the pharmacist in the outcomes of	 Triglycerides
	Power: vec	Baseline BMI (kg/m²), mean:	pharmacotherapy, in co-operation with the health-care team and the	
			patient	
	ITI: no	Population: type 2 diabetic pharmacy	· · · · · · · · · · · · · · · · · · ·	
		patients receiving treatment with	Control: usual community	
		oral antidiabetics for more than	pharmacy care	
		Z HOHILIS	Duration: 13 months	
		Number: 112 participants		
		Intervention setting: community pharmacies in the province of		
		Pontevedra $(n=14)$		
		Recruitment setting: community pharmacies		
		Country: Spain		
				continued

TABLE 5 Study characteristics of multicomponent interventions (pharmacotherapy and lifestyle changes) (continued)

Study and funding source	Methods	Participants	Intervention ^a	Outcome measures
Dyslipidaemia				
Paulos <i>et al.</i> , 2005 ⁷¹	Design: RCT	Age (years), mean: I, 64; C, 66	Who delivered: pharmacists $(n=1)$	Alcohol statusBMI
Funding: NR	Aim: to design a pharmaceutical care program for dyslipidaemia patients within a community pharmacy setting providing education in medication compliance and lifestyle modification while emphasising importance of achieving cholesterol goals to improve quality of life Power: unclear	Sex (percentage female): 81 Ethnicity: NR SES indicator: age, education and sex No baseline BMI results reported Population: aged ≥ 18 years with a clinical diagnosis of dyslipidaemia and currently being treated for the disorder Number: 42 participants Intervention setting: a community pharmacy, Santiago (with an established counselling area) Recruitment setting: community pharmacy	Intervention: the intervention comprised a comprehensive pharmaceutical plan and scheduled follow-up. Patients were surveyed for 16 weeks and interviewed on five occasions. Each interview lasted 20–25 minutes. The pharmacist intervention included obtaining total blood cholesterol and triglyceride levels as well as teaching patients about the role of cholesterol in illness and health, explaining risk factors associated with cardiovascular disease, and providing education/counselling regarding medication Control: patients were surveyed for 16 weeks and interviewed on two occasions only	Cholesterol Cholesterol Drug-related problems Patient satisfaction Physical activity Quality of life Smoking status Triglycerides Weight
		Country: Chile	Duration: 4 months	

Study and funding source	Methods	Participants	Intervention ^a	Outcome measures
Hypertension				
Zaragoza-Fernandez et al., 2012 ⁷²	Design: RCT	Age (years), mean: I, 67.4; C, 69.3	Who delivered: pharmacists	Blood pressure RMI
Funding source: NR	Aim: assess the impact of an intervention to modify patients' diet lifestyle by pharmacists on blood pressure levels in hypertensive, treatment-compliant patients (not controlled with antihypertensive agents) Power: yes ITT: no	Sex (percentage female): 1, 57.9; C, 67.6 Ethnicity: NR SES indicator: age and sex Baseline BMI (kg/m²), mean: 1, 30.8; C, 30.0 Population: patients collecting antihypertensive drugs from one of three pharmacies Number: 150 participants Intervention setting: community pharmacies (n = 3), Murcia, Spain Recruitment setting: community pharmacies Country: Spain	Intervention: participants had their blood pressure taken and patients were given a sheet with list of changes to be made in their diet and lifestyle in order to control their blood pressure. Participants were called on the same day for 3 consecutive weeks and on week 4 they were given an appointment for a personal interview. In the interview, participants were asked about the changes they had encountered. Their blood pressure was taken and another form completed. Participants were telephoned for the next 3 weeks and had an interview and their blood pressure measured in week 8 Control: differences between control and intervention groups are not clearly described	Lifestyle behaviours (modification of diet, salt restriction, alcohol intake reduction, improving regular physical exercise) Weight
				-

BMQ, Beliefs about Medicines Questionnaire; C, control; GP, general practitioner; HbA₁c glycated haemoglobin; I, intervention; ITT, intention to treat; NR, not reported; PF, pharmacotherapy follow-up.

a Theoretical framework and behaviour change strategies are described in Appendix 8.

Three studies^{49–51,65,66} appeared to adopt a targeted approach to addressing inequality, recruiting a majority of participants from areas of high deprivation. All three studies compared a pharmacy-based setting with other settings. Bauld *et al.*^{49–51} compared smoking cessation services that were group-based in the community with one-to-one pharmacy-based services; both services were attended by a larger proportion of women than men. The smaller number of clients who attended the group service were older, slightly more affluent (although still a relatively deprived group) and more likely to be women. Bush *et al.*⁶⁵ compared a weight management programme set in pharmacies versus the same programme set in general practitioner (GP) surgeries. GP surgery participants tended to be older than pharmacy participants and ethnic composition of the two groups differed significantly. The mean Index of Multiple Deprivation (IMD) score of participants at GP surgeries and pharmacies was 43.8 and 43.3, respectively. Jolly *et al.*⁶⁶ compared a range of NHS and commercial weight loss programmes including a pharmacy-based intervention; 73.4% of participants were from the two most socioeconomically disadvantaged quintiles of the population. The mean IMD score of participants in the GP surgery and pharmacy arms were 32.2 and 35.1, respectively; higher IMD scores indicate greater deprivation.

Eligibility criteria for participants in the two alcohol interventions^{46,48} included a minimum score that indicated possible harmful or hazardous alcohol consumption but not alcohol dependence. Eligibility criteria for participants in the smoking cessation interventions consisted of measures of nicotine dependence, which varied across the interventions. Four studies^{52,57–59} reported the baseline number of cigarettes smoked per day, and this ranged between 20 and 23 cigarettes per day for three studies;^{52,58,59} and one study reported a baseline of 42 cigarettes per day.⁵⁸ Another four studies reported only Fagerström scores (scored 0–10, with higher scores reflecting a greater dependence on nicotine), which ranged from 3 in a group of young adults with a mean age of 24 years⁵³ to around 6 for three studies.^{45,60,63}

The degree of overweight or obesity varied across the five weight loss interventions; all interventions specified a minimum BMI at baseline and the mean BMI ranged from 27.7 kg/m² to 44.9 kg/m².^{39,67}

Intervention components varied considerably across all 24 studies and specific study intervention details are reported alongside the individual study results. Duration of follow-up (from baseline to end) ranged from 5 to 56 weeks. Where the duration of a study is referred to, this is defined as from baseline to final follow-up.

In terms of outcomes, both the alcohol interventions used self-reported questionnaires to evaluate change in alcohol behaviours. Half (6/12) of the smoking cessation interventions relied on self-reported change in smoking behaviours^{45,55,57,59,60,63} and half used biochemical measures^{44,49–53,56,58} [carbon monoxide (CO) or cotinine levels] to validate change in smoking behaviours. All five of the weight loss interventions^{39,64–67} and all five multicomponent interventions^{67–72} (pharmacotherapy plus lifestyle changes) measured weight. Five studies assessed health status or quality of life.^{39,46,65,68,70} Eight studies reported cost outcomes.^{48,49–51,56,60,65,66,69}

Only four studies assessed whether or not certain demographic variables moderated the effect of interventions; all four studies^{48,60,65,66} assessed the differential effects of sex and one of these studies also assessed age.⁶⁵ No study assessed the differential effects of any measure of SES. Few studies used regression analysis to assess the influence of demographic or socioeconomic variables on change from baseline, in other words as potential predictors of outcomes within intervention groups or to explain retention.

Funding sources were stated in 16 studies;^{44–46,48–52,55,58,60,63–68,70} the types of funding sources included academic research bodies, health-related institutions, commercial organisations and pharmaceutical companies, with some studies receiving funding from a combination of different types of sources.

Study quality

Twenty-four studies^{39,44–46,48–53,55–60,63–72} were assessed for quality [three ongoing studies (see *Appendix 5*) were not quality assessed] using six criteria: (1) selection bias; (2) study design; (3) confounders; (4) blinding; (5) data collection methods; and (6) withdrawals/dropouts. Each study was given an overall (global) rating based on the ratings for the six criteria (*Table 6*).

TABLE 6 Quality assessment^a

	Quality crit	teria					
Study	Selection bias	Study design	Confounders	Blinding	Data collection methods	Withdrawals and dropouts	Global rating
Alcohol							
Dhital <i>et al.</i> , 2015 ⁴⁶	Moderate	Strong	Strong	Moderate	Moderate	Moderate	Strong
Watson and Stewart, 2011 ⁴⁸	Weak	Strong	Weak	Moderate	Moderate	Weak	Weak
Smoking cessation							
Bauld <i>et al.</i> , 2011 ⁴⁹ Bauld <i>et al.</i> , 2009 ⁵⁰ Bauld <i>et al.</i> , 2009 ⁵¹	Weak	Moderate	Strong	Moderate	Strong	Weak	Weak
Bock <i>et al.</i> , 2010 ⁵²	Weak	Strong	Moderate	Moderate	Strong	Strong	Moderat
Burford <i>et al</i> ., 2013 ⁵³	Moderate	Strong	Strong	Weak	Strong	Moderate	Moderat
Costello <i>et al.</i> , 2011 ⁵⁵	Weak	Strong	Strong	Weak	Moderate	Weak	Weak
Crealey <i>et al</i> ., 1998 ⁵⁶	Weak	Strong	Weak	Moderate	Moderate	Weak	Weak
Hoving <i>et al.</i> , 2010 ⁵⁷	Moderate	Strong	Strong	Moderate	Strong	Moderate	Strong
Howard-Pitney et al., 1999 ⁴⁴	Moderate	Strong	Weak	Strong	Strong	Strong	Moderat
Maguire <i>et al.</i> , 2001 ⁵⁸	Moderate	Strong	Weak	Weak	Strong	Strong	Weak
Mochizuki <i>et al</i> ., 2004 ⁵⁹	Moderate	Strong	Strong	Moderate	Moderate	Moderate	Strong
Sinclair <i>et al</i> ., 1998 ⁶⁰	Moderate	Strong	Strong	Moderate	Strong	Moderate	Strong
Sonderskov <i>et al.,</i> 1997 ⁶³	Moderate	Strong	Strong	Moderate	Moderate	Strong	Strong
Vial <i>et al.</i> , 2002 ⁴⁵	Weak	Strong	Strong	Weak	Moderate	Moderate	Weak
Weight loss							
Ahrens <i>et al.</i> , 2003 ⁶⁴	Moderate	Strong	Strong	Weak	Strong	Weak	Weak
Bush <i>et al.</i> , 2011 ⁶⁵	Moderate	Moderate	Weak	Moderate	Strong	Weak	Weak
Jolly <i>et al.</i> , 2011 ⁶⁶	Weak	Strong	Strong	Moderate	Strong	Moderate	Modera
Malone and Alger-Mayer 2003 ³⁹	Moderate	Strong	Weak	Moderate	Strong	Weak	Weak
Phimarn <i>et al</i> ., 2013 ⁶⁷	Moderate	Strong	Strong	Moderate	Strong	Strong	Strong

© Queen's Printer and Controller of HMSO 2016. This work was produced by Brown et al. under the terms of a commissioning contract issued by the Secretary of State for Health. This issue may be freely reproduced for the purposes of private research and study and extracts (or indeed, the full report) may be included in professional journals provided that suitable acknowledgement is made and the reproduction is not associated with any form of advertising. Applications for commercial reproduction should be addressed to: NIHR Journals Library, National Institute for Health Research, Evaluation, Trials and Studies Coordinating Centre, Alpha House, University of Southampton Science Park, Southampton SO16 7NS, UK.

TABLE 6 Quality assessment^a (continued)

	Quality crit	teria					
Study	Selection bias	Study design	Confounders	Blinding	Data collection methods	Withdrawals and dropouts	Global rating
Multicomponent in Diabetes mellitus – ty		pharmacoth	erapy and lifest	yle changes)	1		
Ali <i>et al.</i> , 2012 ⁶⁸	Weak	Strong	Strong	Moderate	Strong	Strong	Moderate
Correr <i>et al.</i> , 2011 ⁶⁹	Moderate	Strong	Strong	Weak	Moderate	Weak	Weak
Fornos <i>et al.</i> , 2006 ⁷⁰	Moderate	Strong	Strong	Moderate	Strong	Strong	Strong
Dyslipidaemia							
Paulos <i>et al.</i> , 2005 ⁷¹	Moderate	Strong	Weak	Weak	Strong	Weak	Weak
Hypertension							
Zaragoza-Fernandez et al., 2012 ⁷²	Moderate	Strong	Weak	Moderate	Moderate	Strong	Moderate

a 'Weak' is weak quality, 'moderate' is moderate quality and 'strong' is strong quality, with weak being the least desirable and strong being the most desirable.

Selection bias

None of the studies was assessed as 'very likely' to have a representative study sample because participants were not obtained from randomly selected samples. Therefore, none of the studies was assessed as 'strong' for selection bias. In 13 studies^{39,52,56–59,64,65,67–69,71,72} the reviewers could not tell what percentage of selected individuals agreed to participate. Ten studies^{44–46,53,55,60,63,66,70} reported sufficient information, in two of which^{55,63} 80–100% agreed to participate; in three studies^{44,53,60} 60–79% agreed to participate and in five studies^{45–46,48,66,70} < 60% agreed to participate. In one study of the NHS Stop Smoking Service^{49–51} it was not applicable to assess the percentage of selected participants agreeing to participate, because smokers self-referred and did not require an invitation to access the services. Overall, in terms of selection bias, 16 studies^{39,44,46,53,57–60,63–65,67,69–72} were 'somewhat likely' (scoring moderate) and eight studies^{45,48–52,55,56,66,68} were 'not likely' (scoring weak) to have representative study samples.

Study design

Nineteen studies were RCTs, ^{44–46,48,52,53,55,57–60,63,64,66–68,70–72} three studies^{39,56,69} were nRCTs and two studies^{49–51,65} were CBAs. All 21 RCT/nRCT designs were classed as 'strong' for quality and the two CBAs were classed as 'moderate'. In two studies^{48,60} the pharmacies were 'randomised' rather than individual participants.

Confounders

Fifteen studies^{45,46,49–51,53,55,57,59,60,63,64,66–70} were classed as 'strong' for confounding, either because it was reported that there were no statistically significant baseline differences between the groups or because most differences were controlled for in the analyses. In some studies, even when groups were reported as comparable at baseline, potential confounders were adjusted for in subsequent analyses. One study⁵² scored 'moderate' for confounding, as it controlled for some baseline differences in the analyses. Eight studies^{39,44,48,56,58,65,71,72} were classed as 'weak' for confounding, either because it was not clear if there were baseline differences, or because there were baseline differences and it was not clear if confounders had been controlled for in the analyses, or < 60% of baseline differences were controlled for in subsequent analyses.

Blinding

One study⁴⁴ reported that both the outcome assessors and the participants were blinded to the study intervention and was classed as 'strong' for blinding. Sixteen studies^{39,46,48–52,56,57,59,60,63,65–68,70,72} were classed as 'moderate' for blinding. In most of these cases, either the assessors were not aware of the intervention and it was not clear if the participant was aware or vice versa. One study⁴⁶ clearly stated that outcome assessors were blinded and participants were not. Another study⁶⁰ reported that pharmacists were aware of the intervention status but participants were not. Another study⁶³ reported that blinding of participants had failed. Seven studies^{45,53,55,58,64,69,71} were classed as 'weak' for blinding because both the outcome assessor and the participants were aware of the intervention.

Data collection methods and tools

Fifteen studies^{39,44,49–53,57,58,60,64–68,70,71} report using valid and reliable data collection tools and were classed as 'strong' and nine studies^{45,46,48,55,56,59,63,69,72} reported using valid data collection tools; however, reliability was not explicitly reported and these studies were classed as 'moderate'. It should be noted that as well as the robustness of the data collection tools, the outcome data varied in terms of the type of outcome (e.g. behavioural or clinical) and how it was measured (e.g. self-reported, observed or biochemically confirmed).

Withdrawals and dropouts

Eight studies^{44,52,58,63,67,68,70,72} reported a follow-up rate of 80% or more participants and were classed as 'strong', and seven studies^{45,46,53,57,59,60,66} reported a follow-up of 60–79% participants and were classed as 'moderate'. Eight studies followed up < 60% of participants, and in one study⁷¹ dropouts were not reported; these nine studies were classed as 'weak'.

Global rating

In terms of overall quality assessment, seven studies^{46,57,59,60,63,67,70} were rated 'strong', six studies^{44,52,53,66,68,72} as 'moderate' and 11 studies^{39,45,48–51,55,56,58,64,65,69,71} as 'weak'. These quality ratings and the individual quality criteria of which they are composed should be borne in mind when evaluating the effectiveness data.

Intervention integrity

Thirteen studies^{44–46,52,55,57,58,60,63,65,66,69,72} reported measuring consistency of the intervention; however, sometimes this included only compliance rather than whether or not the intervention was carried out in a consistent manner (*Table 7*). One smoking cessation study⁶⁰ used both quantitative and qualitative methods to evaluate the training of the pharmacists and the process of the intervention from the perspectives of both pharmacy personnel and participants; another smoking cessation study⁵⁸ interviewed pharmacists to gain insight into the process of the intervention. An alcohol intervention study⁴⁸ used follow-up focus groups to explore the actual experience of the service. Very few studies incorporated a process evaluation. In the majority of studies it was unclear whether or not the intervention was carried out as intended.

Three studies^{53,57,70} reported on the issue of contamination; one study⁵⁷ reported that contamination of the control group was possible (may have received a similar intervention from external sources). Another study⁷⁰ reported the possibility of cross-contamination between study groups because participants were randomised within pharmacies. The final study⁵³ reported on measures used to avoid contamination of groups: participants were randomised according to treatment being used that week at the pharmacy by week of attendance.

Appropriate analysis

Eight studies $^{46,53,55,66-68,70,72}$ reported the power of the study samples, at either 80% or 90%, one 68 of which was powered for the studies primary outcome of glycated haemoglobin (HbA_{1c}) percentage rather than the outcomes of this review (alcohol behaviour, smoking cessation or weight reduction). It was unclear if 10 studies $^{44,49-52,56-58,63,64,69,71}$ were sufficiently powered as power was not reported. Six studies 39,45,48,59,60,65 were not sufficiently powered to detect significant differences in treatment effect between groups. One study 55 comprised > 7000 participants and was assumed to be sufficiently powered.

TABLE 7 Intervention integrity and analysis

	Study in	Study information		Intervention integrity	ntegrity	Appropri	Appropriate analysis		
Author, year	Design	Country	Number of pharmacies	Consistency	Contamination	E	Power	Impute/assume	Cluster
Alcohol									
Dhital <i>et al.</i> , 2015 ⁴⁶	RCT	UK	16	Yes	No	o N	Yes	Yes	Yes
Watson and Stewart, 2011 ⁴⁸	RCT	UK	20	No	No	o N	_S	No	Yes
Smoking cessation									
Bauld <i>et al.</i> , 2011 ⁴⁹ Bauld <i>et al.</i> , 2009 ⁵⁰ Boyd <i>et al.</i> , 2009 ⁵¹	CBA	¥	> 200	No	ON N	o N	Unclear	Yes	O N
^a Bock <i>et al.</i> , 2010 ⁵²	RCT	USA	2	Yes	No	No	Unclear	Yes	No
Burford <i>et al.</i> , 2013 ⁵³	RCT	Australia	∞	No	Yes	Yes	Yes	Yes	No
^a Costello <i>et al.</i> , 2011 ⁵⁵	RCT	Canada	86	Yes	No	No	Yes	Yes	Yes
Crealey <i>et al.</i> , 1998 ⁵⁶	nRCT	UK	2	No	No	Unclear	Unclear	Unclear	No
Hoving <i>et al.</i> , 2010 ⁵⁷	RCT	The Netherlands	65	Yes	Yes	Yes	Unclear	Yes	Yes
Howard-Pitney et al., 1999 ⁴⁴	RCT	USA	2	Yes	No	Yes	Unclear	Yes	No
Maguire <i>et al.</i> , 2001 ⁵⁸	RCT	UK	51	Yes	No	Yes	Unclear	Yes	No
Mochizuki <i>et al.</i> , 2004 ⁵⁹	RCT	Japan	14	No	No	No	No	Yes	No
Sinclair e <i>t al.</i> , 1998 ⁶⁰	RCT	UK	62	Yes	No	No	No	Yes	Yes
Sonderskov <i>et al.</i> , 1997 ⁶³	RCT	Denmark	42	Yes	No	No	Unclear	Yes	No
Vial <i>et al.</i> , 2002 ⁴⁵	RCT	Australia	6	Yes	No	No	No	Yes	No

	Study in	Study information		Intervention integrity	ntegrity	Appropr	Appropriate analysis	S	
Author, year	Design	Country	Number of pharmacies	Consistency	Contamination	Ē	Power	Impute/assume	Cluster
Weight loss									
Ahrens <i>et al.</i> , 2003 ⁶⁴	RCT	NSA	_	No	No	No	Unclear	Yes	No
Bush <i>et al.</i> , 2011 ⁶⁵	CBA	NK	12	Yes	No	No	N _o	No	No
Jolly <i>et al.</i> , 2011 ⁶⁶	RCT	UK	NR	Yes	No	Yes	Yes	Yes	Yes
Malone and Alger-Mayer, 2003 ³⁹	nRCT	NSA	NR	No	No	Yes	N _o	Yes	No
Phimarn e <i>t al.</i> , 2013 ⁶⁷	RCT	Thailand	1	No	No	No	Yes	No	No
Multicomponent interventions (pharmacotherapy + lifestyle changes) Diabetes mellitus – type 2	harmacotf	nerapy + lifestyle	changes)						
Ali e <i>t al.</i> , 2012 ⁶⁸	RCT	NK	2	No	No	No	Yes	No	No
Correr <i>et al.</i> , 2011 ⁶⁹	nRCT	Brazil	9	Yes	No	No	Unclear	No	No
Fornos <i>et al.</i> , 2006 ⁷⁰	RCT	Spain	14	No	Yes	No	Yes	No	No
Dyslipidaemia									
Paulos <i>et al.</i> , 2005 ⁷¹	RCT	Chile	_	No	No	No	Unclear	No	No
Hypertension									
Zaragoza-Fernandez et al., 2012 ⁷²	RCT	Spain	3	Yes	No	No	Yes	No	No
ITT, intention to treat; NR, not reported. a RCT also included a non-randomised control group.	ted. ised control	group.							

© Queen's Printer and Controller of HMSO 2016. This work was produced by Brown et al. under the terms of a commissioning contract issued by the Secretary of State for Health. This issue may be freely reproduced for the purposes of private research and study and extracts (or indeed, the full report) may be included in professional journals provided that suitable acknowledgement is made and the reproduction is not associated with any form of advertising. Applications for commercial reproduction should be addressed to: NIHR Journals Library, National Institute for Health Research, Evaluation, Trials and Studies Coordinating Centre, Alpha House, University of Southampton Science Park, Southampton SO16 7NS, UK.

Six studies^{39,44,53,57,58,66} conducted intention-to-treat (ITT) analyses (all randomised participants were assessed at final follow-up). Eleven smoking cessation studies^{44,45,49–53,55,57–60,63} carried out analyses with the assumption that those lost to follow-up had not stopped smoking. Another four studies^{39,46,64,66} imputed data for those lost to follow-up; Jolly *et al.*⁶⁶ used three types of analyses: (1) completers only; (2) 'baseline observation carried forward'; and (3) 'last observation carried forward'. One alcohol study⁴⁶ performed sensitivity analysis, carrying baseline values forward for people with missing follow-up scores. Eight studies^{48,65,67–72} performed completer analyses only; however, the size of these studies varied, as did the percentage dropout. Three studies^{52,68,72} had a very low dropout rate, at less than 12%, and in two studies,^{65,69} using completer analysis only, dropout was very high (40% in one case⁶⁹ and 93% in the other⁶⁵), increasing the potential for attrition bias. In one study⁴⁸ there was substantially higher attrition of intervention participants (78%) than of control subjects (67%).

Given that participants were nested within pharmacies, few studies used hierarchical modelling techniques to adequately adjust for potential pharmacy- or pharmacist-level effects on individual participant outcomes. Twenty studies^{39,44–46,52,53,55–59,63,64,66–72} randomised individual participants to groups; one study⁷⁰ randomised participants within pharmacies. The two studies^{48,60} that randomised pharmacy settings (rather than individual participants) accounted for clustering within the analyses. Another two studies^{55,57} accounted for between-pharmacy variance using multilevel analyses in order to understand whether or not variability in participant outcomes existed between pharmacies. One alcohol study⁴⁶ tested within-group changes in Alcohol Use Disorders Identification Test (AUDIT) scores from baseline to follow-up using a generalised linear mixed model with fixed effects for group and time (nested within group) and random effects for pharmacist and participant (nested within pharmacist). Another study⁶⁶ performed secondary analyses of commercial weight loss programmes compared with primary care-based programmes (including pharmacy) and adjusted for clustering of participants within the intervention groups. One study⁵² adjusted for pharmacist and pharmacist sex in the analyses. The number of pharmacies within the studies ranged from 1 to over 200; seven studies^{52,56,64,67,68,71,72} used three or fewer pharmacies, which may limit the generalisability of the results.

Implementation of interventions

Implementation was evaluated using the tool^{30,31} for the assessment of the implementation of complex public health interventions in systematic reviews; this tool covered three key domains: organisation, implementation and delivery of interventions. In addition, the Behaviour Change Wheel³² and the Nuffield Intervention Ladder³³ were used to broadly describe the interventions by grouping and classifying the policy categories and intervention functions.

Implementation

More details on implementation are reported in *Appendix 9*. Contextual subsections included political, economic, social and managerial factors. Interventions were categorised as 'political' if the primary purpose for developing and testing the intervention was the national political drive to extend the public health role of community pharmacies. Interventions were categorised as 'economic' if the primary purpose for developing and testing the intervention was to assess whether existing services could be delivered at a lower cost in pharmacies (and usually by pharmacists and pharmacy staff) than in other settings or by other service providers. Interventions were classed as 'social' if the primary purpose for developing and testing the intervention was to assess the reach of services to those most in need in pharmacies compared with similar services in other settings and offered by other service providers. Interventions were classed as 'managerial' if the primary purpose for developing and testing the intervention was to assess whether or not existing services set in pharmacies and delivered by pharmacists could be delivered equally effectively by pharmacy assistants.

The implementation context of the majority of interventions (n = 16) included in this systematic review was political.^{39,45,46,48–52,55,58,60,63–67,69,70} For two of these 16 studies, the authors also performed a cost analysis.^{49–51,61} The implementation context of three studies was economic.^{53,56,69} For the remaining five included studies, the interventions had no specific implementation context.

Very few studies reported any degree of consultation or collaboration with stakeholders as part of the planning process or during delivery of the intervention. Watson and Stewart⁴⁸ conducted focus groups with pharmacists and members of the public during the planning stages of their brief alcohol intervention, and their views and suggestions were incorporated into the intervention. Pharmacists were consulted in the planning of another brief alcohol intervention regarding an acceptable and feasible training period.⁴⁶ In two studies^{44,49–51} health authority staff provided assistance, but it is not clear whether or not this related to the implementation of the intervention. The study by Hoving *et al.*⁵⁷ collaborated with a national charity on smoking and health, and together they developed the intervention.

The study by Costello *et al.*⁵⁵ was nested within a 'host' study called Smoking Treatment for Ontario Patients (STOP), which collaborated with different community and regional partners in many different ways during the planning and delivery of the intervention, including tertiary care centres, public health units, mass distribution, community pharmacies, community health centres, STOP on-the-road workshops with primary health units, internet-based enrolment, family health teams and family physicians.

The issue of sustainability is particularly interesting for the interventions included in this review. In the majority of interventions, regardless of their target behavioural outcome, pharmacists received reimbursement for providing the intervention. The authors of a number of the studies highlighted that reimbursement to the pharmacist for providing the service is necessary in order for the intervention to be sustainable.^{55,58}

Organisation and delivery

More details on the organisation and delivery of interventions are reported in *Appendix 10*. All of the included studies were set in community pharmacies, although the nature of these varied in some countries. Twenty-one of the 24 interventions were delivered by the resident pharmacy staff; three smoking cessation interventions used other deliverers. One smoking cessation intervention⁵³ was delivered by a research pharmacist employed by the local university, who delivered the intervention at all sites, and another smoking cessation intervention was delivered by a Master of Science student. One smoking cessation intervention involved the postal delivery of a computer-generated letter.

Of the 21 interventions delivered by resident pharmacy staff, it was clear that most studies (n = 17) included standardised staff training, although this was usually brief (ranging from 2 hours to 2 days). Two of these studies, one of smoking cessation and one of quitting chewing tobacco, mentioned they also included role-play as part of the training.^{44,52} and two weight loss studies reported that they also included 'practical tasks' as part of the training.^{66,67}

Of the four interventions delivered by resident pharmacy staff that did not include standardised staff training, we only had the abstract in English for one smoking cessation study⁵⁹ at the time of writing this report. Another smoking cessation study⁶³ included no mention of staff training but did state that the pharmacy staff were given instructions from the pharmaceutical company regarding procedures. The pharmacists responsible for delivering a weight management programme in another study⁶⁴ did not receive any training, but were expected to carry out self-directed learning to prepare themselves to be able to counsel patents in dietary advice. Of note, in this study, a registered dietitian reviewed the dietary plan developed by the pharmacist before it was used with the patients, and was consulted as needed during the study. The weight management study by Zaragoza-Fernandez *et al.*⁷² did not mention any staff training.

In terms of quality assurance, one alcohol reduction study provided a 2-hour evening follow-up training session during the intervention to address challenges and share learning across the pharmacists who were delivering the intervention.⁴⁶ In two smoking cessation studies,^{56,58} a researcher visited the pharmacists after the group training session to provide support and to address any queries they had in implementing the training. In one smoking cessation study that was organised by a pharmaceutical company⁶³ the company contacted pharmacies at least once a week during the intervention. In a multicomponent study of people with type 2 diabetes mellitus,⁷⁰ pharmacists had regular contact with the research team during the study and attended clinical sessions where results on drug-related problems were presented and discussed.

All studies reported information about the experience of the person/staff who delivered the intervention. In all cases this was the resident pharmacist, the research pharmacist or the pharmacy staff team (including the pharmacists and pharmacy technician/assistant). However, in most cases it was unclear who developed the intervention. Information on resources was documented for some of the studies, but the level of detail was variable. Seven studies (one alcohol reduction, ⁴⁸ four smoking cessation ^{49–51,53,56,61} and two weight loss ^{65,66}) included a cost analysis (see *Table 12*).

Behaviour change

More details on the theoretical basis and behaviour change strategies of interventions are reported in *Appendix 8*. Fifteen studies^{44–46,48–52,55–58,60,65–67,70} reported the behaviour change strategy, model and/or theory of the intervention. A number of these studies reported using multiple behaviour strategies, models and/or theories. The most commonly reported was the transtheoretical (stages-of-change) model, which was reported by six studies, ^{44,45,56,58,60,66} followed by motivational interviewing which was reported by five studies. ^{48,52,56,58,66,67} In addition, one intervention was informed by the I-change model, ⁵⁷ and another by the theory of planned behaviour. ⁶⁷ Nine studies ^{39,53,59,63,64,68,69,71,72} did not report using any type of behavioural counselling or support as part of the intervention.

The Behaviour Change Wheel³² and the Nuffield Intervention Ladder³³ are both mainly descriptive models with broad aggregations and classifications on intervention strategies. These approaches were chosen as the descriptions available in included studies did not allow for coding specific aspects of theory and strategy used in the included interventions. Using the Behaviour Change Wheel³² the intervention functions of the majority of interventions identified in this review were 'education' and 'enablement'. In addition, interventions that included the provision of NRT or commercial weight loss programmes or products, free of charge, were also deemed to include the intervention function 'incentivisation'. One smoking cessation intervention, which included the use of face-ageing software,⁵³ was deemed to include the intervention function 'persuasion'. One weight loss intervention,⁶⁴ which included the use of meal replacements, was deemed to include the intervention function 'restriction'.

Using the policy category of the Behaviour Change Wheel³² all of the interventions were categorised as 'service provision'. Six of these interventions also included 'communication/ marketing'.^{44,57,58,64,65,70} One intervention included computer-generated individually tailored advice in the form of a letter,⁵⁷ and the other five interventions used various marketing recruitment strategies such as the involvement of the local press and supermarkets. No other policy categories were identified.

Using the Nuffield Intervention Ladder³³ most interventions included in this review were coded as 'enable choice'. ^{46,48–53,56–60,65–72} Those interventions which included the provision of NRT or commercial weight loss programmes or products, free of charge, were coded as 'guide choice – incentives'. ^{44,45,52,55,63,66} Two interventions that lacked any detail about advice given, apart from the provision of educational information, were coded as 'provide information'. ^{39,69} The meal replacement intervention⁶⁴ for weight loss was coded as 'restriction'.

Motivation/aim

All of the included studies clearly described the motivation (aim) behind the intervention investigated. Details can be found in *Tables 2–5*.

Follow-up and evaluation

All studies included information on follow-up response rate/retention (see *Tables 2–5*). However, in terms of implementation, there was very little useful information in the included studies. Six studies (four smoking cessarian^{49–51,53,56,60,61} and two weight management^{65,66}) included some form of economic evaluation, but only one included a process evaluation.⁶³ One study included interviews and focus groups with the deliverers and participants which provided useful implementation information.⁴⁸

Intervention delivered as intended

None of the studies reported details about whether or not the intervention was delivered as intended, for example by observation of sessions, quality control audits, staff and researcher records. However, some studies included methods that were put in place to improve quality assurance (examples include standardised training and protocols/manuals, practice 'role-play' sessions with feedback, regular meetings with trainers/supervisors/more experienced members of the intervention team during the intervention). More information on methods to improve quality assurance is provided in *Appendix 10*.

Differential effects

The differential effects of the interventions, by age, sex, ethnicity or SES of the participants, are discussed within the main results section (see *Differential effects by demographic or socioeconomic factors* and see *Table 13*). In summary, very few of the studies included in this review reported the differential effects of an intervention by demographic variables and none evaluated any moderating effect of SES.

Effects of interventions

Study outcomes are summarised in *Tables 8–11* for each type of intervention focus (alcohol, smoking, weight and multicomponent). Costs are summarised in *Table 12*. Demographic and socioeconomic variables are summarised in *Table 13*. See *Appendix 11* for detailed outcomes for all studies.

Alcohol interventions

There were two RCTs of brief alcohol interventions in adults compared with usual care or leaflet-only control; global ratings were strong for one study⁴⁶ and weak for the other.⁴⁸ *Table 8* summarises the results. Pharmacist training was provided in both studies. Both studies reported using behaviour change strategies and involved one-to-one contact with the pharmacist. Dhital *et al.*⁴⁶ encouraged self-directed behaviour change; the intervention included reflection and feedback of the AUDIT score.

Behavioural outcomes

Both studies had change in alcohol consumption as the primary outcome; however, different tools were used in each. Eligibility criteria for both studies were scores that indicated 'possible harmful or hazardous alcohol consumption, but not alcohol dependence' [indicated by an AUDIT score of 8–19 or a Fast Alcohol Screening Tool (FAST) score of 3–16]. One RCT⁴⁶ used the AUDIT and reported a baseline AUDIT score of 11.93 and the other RCT⁴⁸ used the FAST and reported 29.2% scoring \geq 3 at baseline.

At 12 weeks there was no evidence in effectiveness of community pharmacist delivery of brief alcohol intervention. The AUDIT total change score did not differ significantly between the two groups and did not change significantly between baseline and follow-up in either the intervention or control group. The 12-week AUDIT between-group difference adjusted for pharmacist, sex, age, ethnicity and education was –0.57 [95% confidence interval (CI) –1.59 to 0.45].

TABLE 8 Summary outcomes of alcohol management interventions

			AUDIT tot	total scores		FAST total scores	l scores				
Study	Group	Duration (weeks)	Mean change	D %56		Mean change	12 % S6		Effective? I vs. C	Cost-effective?	Differential effects by demographic/SES?
Dhital <i>et al.</i> , 2015 ⁴⁶	Pharmacy-based brief alcohol advice	12	0.11	-0.82 to 0.61 168	168				‡	N N	N N
	Pharmacy-based leaflet-only control	12	-0.74	-1.47 to 0.00 158	158						
Watson and Stewart, 2011 ⁴⁸	Pharmacy-based brief alcohol advice	26				2.50	1.50 to 4.25	9	‡	<i>د.</i>	N N
	Pharmacy-based control	26				3.50	2.00 to 7.50 14	14			

↔, no significant difference between groups; ?, unclear; C, control group; CI, confidence interval; FAST, Fast Alcohol Screening Tool; I, intervention group; NR, not reported.

TABLE 9 Summary outcomes of smoking cessation

Study	Group	Duration (weeks)	Quits numerator	Quits Effecti denominator I vs. C	Effective? I vs. C	Cost-effective?	Differential effects by demographic/SES?
Bauld <i>et al.</i> , 2011 ⁴⁹	Individual pharmacy-based NHS smoking cessation service + NRT	52	38	1374	<i>\(\ \ \ \ \ \ \ \ \ \ \ \ \ \ \ \ \ \ </i>	Yes both services	NR
Bauld <i>et al.</i> , 2009 ⁵⁰ Boyd <i>et al.</i> , 2009 ⁵¹	Group-based NHS smoking cessation service + NRT	52	26	471			
Bock <i>et al.,</i> 2010 ⁵²	Smoking cessation training for pharmacists + tailored counselling using computer software + NRT	26	28	100	←	NR	NR
	Smoking cessation training for pharmacists + tailored counselling using computer software	26	15	100			
	Observation only control (not randomised)	26	∞	66			
Burford <i>et al.</i> , 2013 ⁵³	Smoking cessation advice + computer-generated photoageing	56	11	80	←	Yes	NR
	Smoking cessation advice	26	_	80			
Costello <i>et al.</i> , 2011 ⁵⁵	For 1 week then fortnightly pharmacy visits for NRT plus three sessions of brief behavioural counselling	2	612	3503	‡	N. N.	NR
	5 weeks of NRT at initial pharmacy visit plus one session of brief behavioural counselling at initial visit	2	604	3350			
Crealey <i>et al.</i> , 1998 ⁵⁶	Behavioural support (35/52 participants also had nicotine gum)	26	24	52	←	Yes	NR
	Nicotine gum only	26	m	48			
	Control (expressed wish to stop smoking)	26	0	09			
Hoving et al.	Computer-generated tailored advice	26	2	256	‡	NR	N.
Z010Z	Thank-you letter control	26	2	289			
Howard-Pitney	Advice and support + nicotine patch	26	78	206	‡	NR	N.
et al., 1999 ·	Advice and support + placebo patch	56	69	204			
							continued

TABLE 9 Summary outcomes of smoking cessation (continued)

Study	Group	Duration (weeks)	Quits numerator	Quits denominator	Effective? I vs. C	Cost-effective?	Differential effects by demographic/SES?
Maguire et al.,	Behavioural support, 87% (230/265) NRT	52	38	265	←	NR	NR
-1007	Ad hoc advice on smoking cessation, 84% (183/219) NRT	52	9	219			
Mochizuki <i>et al.,</i> 2004 ⁵⁹	Nicotine gum plus advice on usage, initial and follow-up cessation advice	12	2	1	‡	NR	NR
	Nicotine gum plus advise on usage	12	72	16			
Sinclair e <i>t al.</i> , 1998 ⁶⁰	Training pharmacists/assistants in smoking cessation behaviour change + NRT	36	26	217	‡	Yes	NR
Sinclair <i>et al.,</i> 1999 ⁶¹	Standard professional pharmacy support + NRT	36	19	257			
Sonderskov	21-mg nicotine patches	26	15	132	←	NR	No for sex
et al., 1997 ~	Placebo 21-mg patches	26	9	142			
	14-mg nicotine patches	76	27	119	‡		
	Placebo 14-mg patches	26	23	125			
Vial et al.,	Pharmacy-based nicotine patches plus weekly counselling	52	4	21	‡	NR	ZZ
2007	Hospital outpatient clinic nicotine patches plus weekly counselling	52	2	21			
	Minimal intervention (written and verbal information at baseline)	52	_	22			
↔, no significant	↔, no significant difference between groups; ↑, significant improvement in intervention group compared with control; ?, unclear; C, control group; 1, intervention group; NR, not reported	ention group c	ompared with c	ontrol; ?, unclear	; C, control gro	oup; I, intervention g	group; NR, not reported.

TABLE 10 Summary outcomes of weight loss interventions

nometical (weeks) BMI (kg/m²) WC (cm) Weight (kg) real 45 22 -8.08 NR -5.6 NR 43 22 -8.08 NR -5.6 NR -5.6 NR 60 15 -1.3 0.4 -6.5 1.6 -3.4 1.1 -7.82 NR -5.2 NR 100 52 -0.8 0.7 -4.9 2.6 -2.3 1.9 -3.4 1.1 -3.4													
Group n (weeks) Mean SD/(95% CI) Mean SD/(95% CI) Pharmacy-based meal diet 45 22 -8.08 NR -5.2 NR Pharmacy-based diet+PA 22 1.3 0.4 -6.5 1.6 -3.4 1.1 Pharmacy-based diet+PA 22 15 -0.8 0.7 -4.9 2.6 -2.3 1.0 Ge diet+PA 22 15 -0.8 0.7 -4.9 2.6 -2.3 1.1 Sercise only 100 52 -0.31 (-0.7 to 0.0) -2.6 (-1.7 to -0.4) Weight Watchers 100 52 -0.11 (1.7 to -0.7) -1.08 (-1.7 to -0.4) Silmming World 100 52 -0.71 (-1.0 to -0.0) -2.15 (-3.4 to -0.9) NHS Size Down 100 52 -0.77 (-1.0 to -0.0) -2.15 (-2.45 (-2.5 to -0.0) Own choice 100 52 -1.32 (-0.7 to 0.0) -2.15 (-2.15 to -0.0)				Duration	BMI (kg	/m²)	WC (cm)		Weight	(kg)	Effective?		Differential effects
Pharmacy-based meal discrement diet Pharmacy-based meal diet Pharmacy-based meal diet + PA 43 22 -8.08 NR -5.2 NR Pharmacy-based diet + PA 60 15 -1.3 0.4 -6.5 1.6 -3.4 1.1 Pharmacy-based diet + PA 22 15 -0.8 0.7 -4.9 2.6 -2.3 1.9 Pharmacy-based diet + PA 20 15 -0.8 0.7 -4.9 2.6 -2.3 1.9 Pharmacy-based diet + PA 10 52 -0.31 (-0.7 to 0.0) 2.6 -2.3 1.9 -1.10 </th <th></th> <th>roup</th> <th>n</th> <th>(weeks)</th> <th>Mean</th> <th>(ID %26)/QS</th> <th>Mean</th> <th>SD</th> <th>Mean</th> <th>SD/(95% CI)</th> <th>l vs. C</th> <th>Cost-effective?</th> <th>by demographic/SES?</th>		roup	n	(weeks)	Mean	(ID %26)/QS	Mean	SD	Mean	SD/(95% CI)	l vs. C	Cost-effective?	by demographic/SES?
Pharmacy-based diet+PA		harmacy-based meal placement diet	45	22			-8.08	N N	-5.6	NR	‡	NR	NR
Pharmacy-based diet + PA 60 15 -1.3 0.4 -6.5 1.6 -3.4 1.1 GP diet + PA 22 15 -0.8 0.7 -4.9 2.6 -2.3 1.9 Pharmacy-based diet + PA 70 52 -0.31 (-0.7 to 0.0) 2.6 (-1.7 to -0.4) Weight Watchers 100 52 -0.45 (-0.8 to -0.1) -1.08 (-2.1 to -0.1) Weight Watchers 100 52 -0.71 (-1.0 to -0.7) -3.46 (-4.8 to -2.1) Slimming World 100 52 -0.71 (-1.1 to -0.3) -1.89 (-2.1 to -0.1) NHS Size Down 100 52 -0.75 (-1.1 to -0.3) -2.15 (-3.4 to -0.9) Own choice 100 52 -0.57 (-1.0 to 0.0) -2.45 (-3.6 to -1.3) Own choice 100 52 -0.90 (-1.3 to -0.5) -2.15 (-2.15 (-2.15 (-2.15 (-2.15 (-2.15 (-2.15 (-2.15 (-2.15 (-2.15 <t< th=""><td><u>a</u> 0</td><td>harmacy-based w-calorie diet</td><td>43</td><td>22</td><td></td><td></td><td>-7.82</td><td>N N</td><td>-5.2</td><td>NR</td><td></td><td></td><td></td></t<>	<u>a</u> 0	harmacy-based w-calorie diet	43	22			-7.82	N N	-5.2	NR			
GP diet + PA 22 15 -0.8 0.7 -4.9 2.6 -2.3 1.9 Pharmacy-based diet + PA 70 52 -0.31 (-0.7 to 0.0) -0.66 (-1.7 to -0.4) Exercise only 100 52 -0.45 (-0.8 to -0.1) -1.08 (-2.1 to -0.1) Weight Watchers 100 52 -0.17 (1.7 to -0.7) -1.89 (-2.1 to -0.1) Slimming World 100 52 -0.71 (-1.0 to -0.4) -1.89 (-2.9 to -0.9) Rosemary Conley 100 52 -0.77 (-1.1 to -0.3) -2.12 (-3.4 to -0.9) NHS Size Down 100 52 -0.67 (-1.0 to 0.0) -2.45 (-3.6 to -1.3) Own choice 100 52 -0.32 (-1.3 to -0.5) -2.15 (-3.4 to -0.9) Pharmacy support 15 26 -1.32 (-0.7 to 0.1) -2.15 -3.4 to -0.9) Pharmacyta true 33 16 -0.89 0.07 0.1 0.03 -0.82 2.9<		harmacy-based iet + PA	09	15	<u>L.</u>	0.4	-6.5	1.6	-3.4	1.1	¿	Yes	Yes, but unclear because demographics
Pharmacy-based diet + PA 70 52 -0.31 (-0.7 to 0.0) -0.66 (-1.7 to -0.4) Exercise only 100 52 -0.45 (-0.8 to -0.1) -1.08 (-2.1 to -0.1) Weight Watchers 100 52 -1.17 (1.7 to -0.7) -3.46 (-4.8 to -2.1) Slimming World 100 52 -0.71 (-1.1 to -0.3) -1.89 (-2.9 to -0.9) NHS Size Down 100 52 -0.67 (-1.1 to -0.3) -2.12 (-3.4 to -0.9) Own choice 100 52 -0.67 (-1.0 to 0.0) -2.45 (-3.6 to -1.3) Own choice 100 52 -0.90 (-1.3 to -0.5) -2.15 (-2.10 -0.04) Pharmacy support 15 26 -0.90 (-1.3 to -0.5) -2.15 (-2.10 -0.04) Own choice 100 52 -0.90 (-1.3 to -0.5) -2.15 (-2.10 -0.04) Pharmacy support 15 26 -1.30 -0.90 (-1.3 to -0.2) -2.15 (-2.10 -0.04) Orlist	. T	IP diet + PA	22	15	-0.8	0.7	6.4-	2.6	-2.3	0 .			of participants differed significantly between settings
Exercise only 100 52 -0.45 (-0.8 to-0.1) -1.08 (-2.1 to-0.1) Weight Watchers 100 52 -1.17 (1.7 to-0.7) -3.46 (-4.8 to-2.1) Slimming World 100 52 -0.71 (-1.0 to-0.4) -1.89 (-2.9 to-0.9) NHS Size Down 100 52 -0.75 (-1.1 to-0.3) -2.12 (-3.4 to-0.9) NHS Size Down 100 52 -0.67 (-1.0 to 0.0) -2.45 (-3.4 to-0.9) Own choice 100 52 -0.90 (-1.3 to-0.5) -2.15 (-2.0 to-0.4) Own choice 10 52 -0.90 (-1.3 to-0.5) -2.15 (-3.4 to-0.9) Pharmacy support 15 26 -1.32 -0.70 to 0.1) -3.5 2.9 Orlistat + usual 15 26 -2.80 -3.6 -3.6 -3.6 -3.6 Pharmacist 33 16 -0.8 0.07 0.1 0.0 -3.0 0.2 Individual support		harmacy-based iet + PA	70	52	-0.31	(-0.7 to 0.0)				(-1.7 to -0.4)	‡	No, commercial organisations more	No for sex
Weight Watchers 100 52 -1.17 (1.7 to -0.7) -3.46 (-4.8 to -2.1) Rosemary Conley 100 52 -0.71 (-1.0 to -0.4) -1.89 (-2.9 to -0.9) Rosemary Conley 100 52 -0.75 (-1.1 to -0.3) -2.12 (-3.4 to -0.9) NHS Size Down 100 52 -0.67 (-1.0 to 0.0) -2.45 (-3.4 to -0.9) Own choice 100 52 -0.67 (-1.3 to -0.5) -0.82 (-2.0 to -0.4) Own choice 100 52 -0.90 (-1.3 to -0.5) -2.15 (-3.4 to -0.9) Pharmacy support 15 26 -1.3 to -0.5 -2.15 -3.5 2.9 Orlistat + usual outpatient care 15 26 -2.6 -3.6 -3.5 2.9 Pharmacist 33 16 -0.8 0.07 0.1 0.0 2.9 Pharmacist 33 16 -0.8 0.0 0.1 0.0 0.8 0.0	ú	xercise only	100	52	-0.45	(-0.8 to -0.1)			-1.08	(-2.1 to -0.1)		effective and lower cost than GP and	
Slimming World 100 52 -0.71 (-1.0 to -0.4) -1.89 (-2.9 to -0.9) Rosemary Conley 100 52 -0.75 (-1.1 to -0.3) 2.12 (-3.4 to -0.9) NHS Size Down 100 52 -0.67 (-1.0 to 0.0) -2.45 (-3.6 to -1.3) GP 70 52 -0.67 (-1.3 to -0.5) -2.45 (-3.6 to -1.3) Own choice 100 52 -0.90 (-1.3 to -0.5) -2.45 (-3.6 to -1.3) Own choice 100 52 -0.90 (-1.3 to -0.5) -2.15 (-3.4 to -0.9) Pharmacy support 15 26 -1.3 to -0.5 -1.3 to -0.5 -3.5 2.9 Orlistat + usual outpatient care 15 26 -0.90 -0.90 -1.3 to -0.5 -3.5 2.9 Pharmacist 33 16 -0.08 0.07 0.1 0.03 0.02 0.09 0.09 0.09 0.09 0.09 0.09 0.09 0.09 0.09 0.09 0.09	S	/eight Watchers	100	52	-1.17	(1.7 to -0.7)			-3.46	(-4.8 to -2.1)		pharmacy-based	
Rosemary Conley 100 52 -0.75 (-1.1 to -0.3) -2.12 (-3.4 to -0.9) NHS Size Down 100 52 -0.67 (-1.0 to 0.0) -2.45 (-3.4 to -0.9) GP 70 52 -1.32 (-0.7 to 0.1) -0.82 (-2.0 to -0.4) Own choice 100 52 -0.90 (-1.3 to -0.5) -2.15 (-3.4 to -0.9) Pharmacy support 15 26 -0.90 (-1.3 to -0.5) -3.5 2.9 Orlistat + usual outpatient care outpatient care 15 26 -0.8 0.07 0.1 0.03 -0.82 0.29 Pharmacist individual support 33 16 -0.8 0.07 0.1 0.03 -0.82 0.29	S	limming World	100	52	-0.71	(-1.0 to -0.4)			-1.89	(-2.9 to -0.9)			
NHS Size Down 100 52 -0.67 (-1.0 to 0.0) -2.45 (-3.6 to -1.3) GP 70 52 -1.32 (-0.7 to 0.1) -0.82 (-2.0 to -0.4) Own choice 100 52 -0.90 (-1.3 to -0.5) -2.15 (-3.4 to -0.9) Pharmacy support orlistat + usual outpatient care outpatient care 15 26 -3.5 2.9 Pharmacist 33 16 -0.8 0.07 0.1 0.03 -0.82 0.29	~	osemary Conley	100	52		(-1.1 to -0.3)			-2.12	(-3.4 to -0.9)			
GP 70 52 -1.32 (-0.7 to 0.1) -0.82 (-2.0 to -0.4) Own choice 100 52 -0.90 (-1.3 to -0.5) -2.15 (-3.4 to -0.9) Pharmacy support outpatient care outpatient care outpatient care 15 26 -3.5 2.9 Pharmacysupport outpatient care individual support 15 26 -3.0 5.2	Z	HS Size Down	100	52	-0.67	(-1.0 to 0.0)			-2.45	(-3.6 to -1.3)			
Own choice 100 52 -0.90 (-1.3 to -0.5) -2.15 (-3.4 to -0.9) Pharmacy support outpatient care outpatient care outpatient care pharmacist 15 26 -3.5 2.9 Pharmacist individual support 33 16 -0.8 0.07 0.1 0.03 -0.82 0.29	ŋ	<u>d</u>	70	52	-1.32	(-0.7 to 0.1)			-0.82	(-2.0 to -0.4)			
Pharmacy support 15 26 outpatient care -3.5 2.9 Orlistat + usual 15 26 outpatient care -3.0 5.2 Pharmacist 33 16 -0.8 0.07 0.1 0.03 -0.82 0.29 Pharmacist 33 16 0.04 0.07 0.01 0.03 0.02 0.09	0	wn choice	100	52	-0.90	(-1.3 to -0.5)			-2.15	(-3.4 to -0.9)			
Orlistat + usual 15 26 outpatient care -3.0 5.2 Pharmacist 33 16 -0.8 0.07 0.1 0.03 -0.82 0.29 Individual support 0.1 0.0 0.0 0.0 0.0 0.0 0.0		harmacy support rlistat + usual utpatient care	15	26					-3.5	2.9	‡	NR	Z.
Pharmacist 33 16 –0.8 0.07 0.1 0.03 –0.82 0.29 individual support	U ō	vrlistat + usual utpatient care	15	26					-3.0	5.2			
		harmacist ıdividual support	33	16	-0.8	0.07	0.1	0.03		0.29	‡	NR	NR
0.19 0.04 -0.20 0.92	a b	Primary care unit group support	33	16	0.19	0.04	-0.28	0.08	0.92	0.19			

↔, no significant different between groups; ?, unclear; C, control group; I, intervention group; NR, not reported; PA, physical activity; SD, standard deviation; WC, waist circumference.

TABLE 11 Summary outcomes of multicomponent interventions (pharmacotherapy plus lifestyle changes)

				Study prin	Study primary outcome	BMI (kg/m²)	g/m²)	WC (cm)	3	Weight (kg)		Effective			
Study	Group		Weeks	Mean	SD/(95% CI)	Mean	SD	Mean	(D %56)/QS	Mean	CS G	l vs. C (study primary outcome)	Effective l vs. C (BMI/NC/weight)	Cost- effective	Differential effects by demographic/SES
Diabetes mellitus – type 2	litus – type 2			HbA _{1c} (%)											
Ali e <i>t al.</i> , 2012 ⁶⁸	Diabetes mellitus monitoring and lifestyle modification counselling	23	52	9:1-	N N	-3.86	Z α				←	_	‡	Z Z	R
	Usual care	23	52	9.0-	NR	-1.09	NR R								
Correr <i>et al.</i> , 2011 ⁶⁹	Medicines management and patient education	20	52	-2.2	(-2.8 to -1.6)	-0.2	(-0.8 to 0.3)	8.0	(-0.7 to 2.4)		←	_	‡	N R	œ Z
	Usual care	46	52	-0.3	(-0.8 to 0.2)	-0.1	(-0.7 to 0.4)	90.0	(-2.0 to 2.1)						
Fornos <i>et al.,</i> 2006 ⁷⁰	Medicines management and lifestyle advice	26	56	-0.5	Z Z	6.0-	Z Z				←	_	‡	N R	ω Z
	Usual care	26	99	0.7	NR	-0.3	NR								
Dyslipidaemia	ø			TC (mg/dl)											
Paulos <i>et al.</i> , 2005 ⁷¹	Medication compliance plus lifestyle modification	23	16	-27.1	41.1	9.0	N N			0.1-	1.3 ?	0.	~	N N	w Z
	Usual care	19	16	1.4	37.2	NR				1.1	5.6				
Hypertension				SBP/DBP (mmHg)	nmHg)										
Zaragoza- Fernandez	Diet plus physical activity	71	_∞	-16.08/ -9.95	9.46/7.46	4.0-	N N			-0.7	NR -	_	‡	N R	N R
et al., 2012"	Hsual care	77	œ	1 79/0 95	5 12/3 37	707	N N			90	NR R				

↔, no significance difference between groups; ↑, significant improvement in intervention group compared with control; ʔ, unclear; C, control group; CI, confidence interval; DBP, diastolic blood pressure; SD, standard deviation; TC, total cholesterol; WC, waist circumference.

R

9.0-

R

-0.2

1.79/0.95 5.12/3.37

72 8

Usual care

TABLE 12 Summary cost

Study	Intervention	Effectiveness	Cost data	Type of economic evaluation and perspective	Costs and consequences	Summary
Alcohol management	ement					
Watson and Stewart, 2011 ⁴⁸	Brief alcohol intervention vs. usual care	No significant difference between FAST score for intervention vs. control at 3 or 6 months; recruitment and retention difficulties	Training costs annuitised over 3 years and staff costs based on fee payment to participating pharmacies	Costs only. Health service perspective	Cost per participant: £70.90 based on an average of 10 people screened for each brief alcohol intervention delivered	Not effective. Cost-effectiveness cannot be ascertained
Smoking cessation	ion					
Bauld et al., 2011 ⁴⁹ Bauld et al., 2009 ⁵⁰ Boyd et al., 2009 ⁵¹	One-to-one pharmacist counselling or group community-based counselling vs. 'self-quit' scenario	Group-based service was significantly more effective in stopping smoking at 12 months compared with the pharmacy-based service (6.3% quits vs. 2.8% quits) using validated measures and adjusted for baseline differences In each service more smokers from deprived areas had lower cessation rates, although the trend relating socioeconomic score to cessation rate was significant only for the pharmacy service	Direct cost to Glasgow NHS Health Board (NRT, professional time, materials and overheads)	Cost-effectiveness analysis, health service perspective	Incremental cost per QALY = £2600 for pharmacy one-to-one counselling; £4800 for group support Cost per pharmacy-based client was £79 based on 0.025 probability of 52-week quit	Both services were considered to be highly cost-effective despite relatively low quit rates. Group service achieved a higher quit rate (6.3%) than the pharmacy service (2.8%), but was more intensive and required greater overhead costs. Pharmacy-based service attracted more clients Participants chose the service rather than being assigned by study investigators and, consequently, may have been a relatively more motivated sample
						continued

TABLE 12 Summary cost (continued)

Summary	Photoageing was effective and cost-effective in increasing quit rates
Costs and consequences	ICER = AU\$46 per additional quitter or the equivalent of AU\$74 per additional lifetime quitter Cost offsets of AU\$2144 from a reduction in the health-care costs of quitters resulted in the intervention potentially generating net total cost savings of AU\$1778. The mean cost of implementing the intervention was estimated at AU\$5.79 per participant. The mean cost that participants indicated they were willing to pay for the digital ageing service was AU\$20.25 (SD AU\$5.32)
Type of economic evaluation and perspective	Cost-effectiveness analysis, health service perspective
Cost data	Direct costs over and above providing standard cessation advice were calculated based on the time taken to provide the service and the cost to a pharmacy of purchasing tokens to use the online software to photoage participants. Potential cost offsets were based on the quit benefits model
Effectiveness	Photoageing intervention was effective in stopping young people (mean age 24.2 years) smoking compared with control (13.8% vs. 1.3%) using validated mesures at 6 months. Adjusted for baseline differences
Intervention	Computer-generated photoageing service plus standard smoking cessation advice vs. standard smoking cessation advice only
Study	Burford et al., 2013 ⁵³

Study	Intervention	Effectiveness	Cost data	Type of economic evaluation and perspective	Costs and consequences	Summary
Crealey <i>et al.</i> , 1998 ⁵⁶	Pharmacist behavioural support based on the PAS model	At 6 months there was a statistically significant difference in cessation rates between intervention and control patients. Six-month CO-verified abstinence was 46% in the intervention group vs. 6% in the nicotine gum-only control and 0% in the control group that expressed a wish to stop smoking	Direct costs including fixed costs of PAS materials (manuals, flip charts, posters, etc.) and provision of training for all pharmacists involved in the programme and variable costs of time spent by pharmacists counselling patients on smoking cessation (1 hour over the 6-month period) at £30 per hour	Cost-effectiveness analysis, health service (payer) perspective	The cost-effectiveness of the PAS model was therefore measured in terms of cost per life-year gained for all patients who enter stage 3 of the PAS programme. The main cost-effectiveness analysis indicated that costs ranged from £196.76 to £351.45 per life-year saved for men, and from £181.35 to £772.12 per life-year saved for women, depending on the age at intervention Given the baseline assumptions (see table I) and on the basis of a 45-year-old smoker, the cost per successful intervention was £509.60	The PAS model appears effective and if the PAS smoking cessation programme were to be offered routinely by community pharmacists throughout Northern Ireland it would be cost-effective The cost of the programme was, however, sensitive to changes in the discount rate, variable costs and the success rate of the programme
						continued

TABLE 12 Summary cost (continued)

Study	Intervention	Effectiveness	Cost data	Type of economic evaluation and perspective	Costs and consequences	Summary
Sindair <i>et al.</i> , 1998 ⁶⁰ Sindair e <i>t al.</i> , 1999 ⁶¹	Training pharmacists and pharmacy assistants in the stages-of-change model of smoking cessation vs. standard professional pharmacist care	Intervention was associated with a favourable non-significant trend at 9 months based on self-reported continued abstinence (12% vs. 7.4%); outcome was not affected by sex, age or SES	Training costs included organising and operating costs of the training sessions and trainees' out-of-pocket expenses, including staff costs and travel plus lost leisure time. Cost to the pharmacy was training time and counselling time. Cost to the NHS was organising and operating costs, pharmacy travel expenses and promotional materials and client documentation	Cost-effectiveness analysis, societal perspective	The cost of producing one additional successful attempt to quit smoking by using intensive rather than standard pharmaceutical support was £300, or £83 per life-year	Intervention cost-effective despite non-significant trend for cessation
			Participant costs included NRT and counselling time			
Weight loss						
Bush <i>et al.</i> , 2011 ⁶⁵	Weight management programme (diet and PA) delivered through community pharmacies vs. GPs	Both groups appeared to reduce BMI, WC and weight at follow-up, statistical significance either from baseline to follow-up or between groups were not reported	Direct costs included training, initial test and appointments. Providers were reimbursed £300 for attending 2 days of training on recruitment of six participants; £30 for the initial assessment of each participant and £10 for each consultation after the initial assessment	Cost-effectiveness analysis, health service perspective	At session 12 each extra kilogram of weight loss per participant would cost £8.29 through pharmacy providers. Conversely, at session 15, each extra kilogram of weight loss per participant would cost £2.91 through GP providers. At the end of the intervention the ICER favoured the pharmacy Total costs were higher among GP providers (£26,970) than among pharmacy providers (£26,970) than among pharmacy providers (£28,230). Costs per	Undear which provider type (pharmacy or GP) delivered the programme more cost-effectively because of different cost-effectiveness results at different time points. Pharmacies appear to provide more cost-effective delivery than GPs over entire intervention period. Participant demographics different between settings. Attendance rates on the programme were consistently better among pharmacy participants than

Study	Intervention	Effectiveness	Cost data	Type of economic evaluation and perspective	Costs and consequences	Summary
					through pharmacies (£126.90) than through GPs (£100.60). This was true throughout the course of the programme, but the gap in costs between pharmacy and GP providers narrowed as participants continued through the programme to the point where there was no statistically significant difference in costs between providers among participants attending session 15. Differences between providers were statistically significant; among participants attending session 12, the cost per kg of weight loss was £57.00 with costs being higher among pharmacy providers (£74.80) than among GP providers (£43.40). Among participants attending session 15, the opposite pattern was observed with costs being lower among pharmacy providers than GP providers for both measures (although these differences were not statistically significant)	among GP participants 93% attrition. Participants chose the service rather than being assigned by study investigators and consequently may have been a relatively more motivated sample
						continued

TABLE 12 Summary cost (continued)

Study	Intervention	Effectiveness	Cost data	Type of economic evaluation and perspective	Costs and consequences	Summary
Jolly <i>et al.</i> , 2011 ⁶⁶	Pharmacy-based intervention vs. WWV vs. SW vs. RC vs. Size Down vs. GP vs. participant own choice vs. exercise-only control	All except the GP and pharmacy groups resulted in significant weight loss at 1 year, anly the WW group had significantly greater weight loss than did the control group (2.5 kg, 95% CI 0.8 kg to 4.2 kg). Mean weight loss at 1 year, with BOCF, was 0.8 kg (SD 4.7 kg) for primary care and 2.5 kg (6.2 kg) for commercial programmes BOCF 1-year weight change (kg): WW -3.46 (-4.8 to -2.1); SW -1.89 (-2.9 to -0.9); RC -2.12 (-3.4 to -0.9); Size Down -2.45 (-3.6 to -1.3); GP -0.82 (-2.0 to -0.4); pharmacy -0.66 (-1.7 to -0.4); choice -2.15 (-3.4 to -0.9); C -1.08 (-2.1 to -0.1)	Direct costs to the primary care trust of each programme and of sending out invitation letters from practices. These included the costs of the provider's service and the cost of the searches in general practice, invitation letters and provision of call centre support. The cost of the call centre that co-ordinated the service as an average per person, based on the cost of staff employed over a 12-month period and the number of clients who used the service over this time period. Costs to the participants were not included nor were any training costs for providers	Cost-effectiveness analysis, health service perspective	The primary care programmes were the most costly to provide In the most effective intervention (WW), participants lost 1.3 kg/m², authors recalculated the life table on the basis of this reduced BMI. The difference in life expectancy was about 1 year. If we assumed that the people randomised to WWV continued to weigh 1.3 kg/m² less throughout life, then the cost per life-year saved was about £77 (not discounted) Cost per participant: WW, £76.87; Size Down, £91.87; GP, £112.30	One-to-one GP and pharmacy-based were ineffective and most costly to provide. Commercial organisations more effective and lower cost than GP and pharmacy-based services

BOCF, baseline observation carried forward; C, control; CI, confidence interval; FAST, Fast Alcohol Screening Tool; ICER, incremental cost-effectiveness ratio; PA, physical activity; PAS, Pharmacist Action on Smoking; QALY, quality-adjusted life-year; RC, Rosemary Conley; SD, standard deviation; SW, Slimming World; WC, waist circumference; WW, Weight Watchers.

TABLE 13 Summary demographic and socioeconomic variables

Study	Baseline	Within groups	Between groups	Retention
Alcohol management				
Dhital e <i>t al.</i> , 2015 ⁴⁶	 Age Education Ethnicity Sex Age and sex of pharmacists 	N.	N. C.	Loss to follow-up was not related to whether a person was in the control or intervention group, their pharmacist, sex, ethnicity or education (all $\rho > 0.05$). Responders at follow-up were significantly more likely to be older than non-responders [42.1 years (SD 17.1 years (SD 17.1 years) vs. 32.0 years (SD 12.2 years); $\rho < 0.001$
Watson and Stewart, 2011 ⁴⁸	• Age • Education • Employment status • Ethnicity • Sex • IMD®	N.	FAST score by sex reported – not powered	N.
				continued

TABLE 13 Summary demographic and socioeconomic variables (continued)

Study Smoking cessation	Baseline	Within groups	Between groups	Retention
Age Sex Scottish deprive Employment ste Housing status Eligible for free under 60 years Single parent Socioeconomic single parent,	Age Sex Scottish deprivation quintile Employment status Housing status Eligible for free prescription and aged under 60 years Single parent Socioeconomic group score ^b (education, single parent, housing, employment, sickness, free prescriptions, deprivation)	Explored characteristics of quitters: at 52 weeks, older people were more likely to quit in either group, higher SES was associated with long-term abstinence for pharmacy clients. Sex did not predict quitting in either group. Group clients more likely to quit than pharmacy clients	W.	NR T
High proport were from d 58.0% of ph Scottish dep 45.5% in th	High proportion of clients in both groups were from disadvantaged areas, with 58.0% of pharmacy clients in the bottom Scottish deprivation quintile, compared with 45.5% in the group services			
Both service proportion c	Both services were attended by a larger proportion of women compared with men			
The smaller the group se affluent (alth group) and I	The smaller number of clients who attended the group service were older, slightly more affluent (although still a relatively deprived group) and more likely to be women			
Age Education Ethnicity Sex Household	Age Education Ethnicity Sex Household income	N. N.	NR	N.S.
Non-random group were household ii	Non-randomised observational control group were younger and had higher household incomes at baseline			

Burford <i>et al.</i> , 2013 ⁵³				
	Age Education Sex	For the control group, there were no associations between change in score and age (ρ = 0.14), sex (ρ = 0.72). However, for the intervention group, age (ρ < 0.001) was significantly associated with change in score [Fagerström Smoking Dependence Scale (score from 0 to 10) www.quittersguide.com/fagerstrom-scale.shtml] whereas sex (ρ = 0.34) was not associated. Older participants were less likely to reduce their score than younger participants (ρ = 0.001), suggesting that the intervention may have a greater effect on the younger participants	N N	N. C.
	Age Education Employment Sex	Among 3-session completers, both younger and employed individuals were more likely to be abstinent than older and employed participants	NR.	NR
	NR	Cost-effectiveness analysis by age of onset of intervention	Z.	NR
	Age Education Sex	NR	NR	NR
	Age Education Ethnicity Sex	Older chewers were less likely to relapse. Only examined active patch group	N.	NR.
	Age Sex	Age and sex of pharmacist did not affect smoking cessation outcome	N. N	NR
	Age Sex	ZZ	NR	NR
	Age Sex IMD ^c	Trends in outcome were not affected by sex, age and SES	NR	NR

TABLE 13 Summary demographic and socioeconomic variables (continued)

Retention	Z Z	Z Z		Z Z	Z Z
Between groups	There were no differences in smoking cessation rates between men and women according to starting dose and treatment	NR.		NR	There were isolated statistically significant differences in weight loss between participants attending the programme at pharmacies and GPs. For example, female GP participants lost a larger proportion of their initial weight than female pharmacy participants. Similarly, participants aged 40–49 years lost a greater proportion of their initial weight at GP providers than at pharmacy providers
Within groups	N N	Z.		Z.	There were no statistically significant relationships between sex, age, IMD quintile or ethnicity and percentage weight loss at session 12 within pharmacy or GP participants in the weight management programme
Baseline	AgeEducationSex	AgeEducationSex		• Age • Sex	Age Sex Ethnicity IMD ^d Participants were recruited from areas with high levels of socioeconomic deprivation and over four-fifths of participants were from black and minority ethnic groups GP participants tended to be older than pharmacy participants; ethnic composition of the two groups differed significantly
Study	Sonderskov <i>et al.</i> , 1997 ⁶³	Vial e <i>t al.</i> , 2002 ⁴⁵	Weight loss	Ahrens <i>et al.</i> , 2011 ⁶⁴	Bush <i>et al.</i> , 2011 ⁶⁵

Study	Baceline	Within groups	Between groups	Retention
Jolly et al., 2011 ⁶⁶	• Age • Sex • Ethnicity • IMD 2010	In adjusted models, sex had no effect on weight loss at programme end or 1 year	No statistically significant interaction between sex and the weight loss programme	Participants who were lost to follow-up tended to be younger than those who were followed up, but they were similar in terms of
	73.4% were from the two most socioeconomically disadvantaged quintiles of the population			סומו, אבא, הנווווכונץ מוום וואום אכטוה
	In one practice there was no difference in ethnicity, mean age or socioeconomic deprivation, but women were more likely to accept the invitation to take part			
Malone and Alger-Mayer, 2003 ³⁹	• Age • Sex	W Z	NR	NR
Phimarn <i>et al.,</i> 2013 ⁶⁷	 Age Education Sex Income Marital status Occupation 	₩ Z	Z Z	N N
				continued

TABLE 13 Summary demographic and socioeconomic variables (continued)

Study	Baseline	Within groups	Between groups	Retention
Multicomponent interve Diabetes mellitus – type 2	Multicomponent interventions (pharmacotherapy and lifestyle changes) Diabetes mellitus – type 2	anges)		
Ali <i>et al.</i> , 2012 ⁶⁸	• Age • Ethnicity • Sex	NR	ZZ.	NR
Correr e <i>t al.</i> , 2011 ⁶⁹	AgeEducationSex	NR	N.	% women, greater among the dropouts (73.3% dropouts vs. 53.1% completers; $p = 0.014$)
Fornos et al., 2006^{70}	• Age • Sex	NR	NR	NR
Dyslipidaemia				
Paulos <i>et al.</i> , 2005 ⁷¹	AgeEducationSex	NR	NR	NR
Hypertension				
Zaragoza-Fernandez et al., 2012 ⁷²	• Age • Sex	Only for blood pressure (age and sex)	NR	NR

FAST, Fast Alcohol Screening Tool; NR, not reported; SD, standard deviation.

a Scottish Index of Multiple Deprivation, 2009.⁷⁵

b Socioeconomic group is a summary measure based on whether education finished by 16 years, single parent, rented housing, unemployed or permanently sick/disabled, whether or not eligible for free prescriptions and aged under 60 years, lowest Scottish deprivation decile: range 1 (least deprived) to 6 (most deprived).

c Carstairs Morris deprivation score, 1992.⁷⁶

d Indices of Multiple Deprivation, 2010⁷⁷ for the lower-layer super output area.

There was no significant difference between FAST score for the intervention group compared with control at 3 or 6 months and adjusted for baseline FAST. The 6-month FAST between-group difference was –1.84 (95% CI –4.49 to 0.82). At 6 months there was substantially lower follow-up of intervention clients (22.2%) than of control clients (33.3%).

Meta-analysis

There were insufficient data to conduct meta-analyses.

Costs

One RCT⁴⁸ reported on staff costs and training costs associated with the brief alcohol intervention. A baseline estimate used training costs annuitised (converted to a yearly rate) over 3 years and staff costs based on fee payment to participating pharmacies. Economic data were derived from financial records maintained by the research team and from pharmacy logs. The overall cost for delivering the brief alcohol intervention was £70.90, based on an average of 10 people screened for each brief alcohol intervention delivered. The costs were particularly sensitive to the staff time cost, the number of clients screened per pharmacy and the number of clients screened per brief intervention delivered. In addition, the time taken to deliver the brief intervention was very variable.

Differential effects by demographic or socioeconomic factors

Neither study evaluated differential effects by demographic or socioeconomic factors. One study⁴⁸ reported change in FAST scores by sex; however, the numbers of participants were very small and the study was not powered to detect differences between the two groups.

UK service evaluations

Seventeen UK alcohol service evaluations were identified (see *Appendix 12* for further details). All of the evaluations focused on alcohol screening and/or brief intervention. The number of pharmacies involved in the evaluations ranged from 4 to 240. The evaluation period (where reported) ranged from 8 weeks to 9 months. The service was delivered by pharmacists, technicians and support staff. The number of participants ranged from 30 to 2479. The majority of the services used either the AUDIT, AUDIT – Consumption or FAST. One evaluation used a 'Drinkaware kit'⁷⁸ that offered three resources [a plastic half-pint measuring glass, a cardboard wheel showing units and a booklet (which contained a drink diary)].

The length of the follow-up period was often not reported; where reported, it ranged from 2 weeks to 8 months. Some evaluations have followed up patients, but rather than ascertain alcohol consumption using the original screening tool, have explored patients' alcohol intake from a qualitative perspective, which makes comparisons regarding change in alcohol consumption difficult. Other evaluations have followed up patients and have focused on satisfaction of the original intervention, rather than explore how alcohol consumption has changed. Of the evaluations found, only those done on a small scale have followed up patients using the original screening tool; the follow-up rates were also low with respect to the initial numbers accessing the services.

The evaluations do, however, show that community pharmacy is an appropriate place to screen patients and offer brief advice in relation to alcohol misuse. Indeed, of the evaluations obtained so far, over 50,000 patients have been screened in a community pharmacy setting – with over 20,000 reported as harmful or hazardous drinking. Significantly, a small proportion of these patients have been referred on to specialised alcohol services owing to intake that may suggest alcohol dependence. These results demonstrate the potential reach of the community pharmacy network.

Few evaluations reported the type of people accessing these services; one evaluation⁷⁹ reported that service users who were female and aged over 60 years of age were more likely to access the service. Significantly, males had higher AUDIT scores than females and patients from more deprived areas had higher AUDIT scores. This evidence suggests that these types of services have the potential to reach those most in need.

It is not clear whether or not the screening and/or brief advice provided in the pharmacy setting reduces a patient's consumption of alcohol over time. In addition, for the three main screening tools used in the community pharmacy, it was not clear which is the most appropriate to use in relation to patient outcome.

A summary of the evidence for alcohol interventions is provided in *Box 1*.

Smoking cessation interventions

There were 10 RCTs, $^{44,45,52,53,55,57-60,63}$ one nRCT⁵⁶ and one CBA⁴⁹⁻⁵¹ of smoking cessation interventions in adults. *Table 9* summarises the results. Follow-up ranged from 5 weeks to 12 months. Quit rates within the pharmacies ranged from < 1% to 56%. Global ratings for studies varied: four studies^{57,59,60,63} were rated strong, three moderate^{44,52,53} and five weak. $^{45,49-51,56,58}$

Eleven smoking cessation studies^{44,45,49–53,55,57–60,63} carried out analyses with the assumption that those lost to follow-up had not stopped smoking. Details of the type of analysis used to measure effectiveness were not reported in one study.⁵⁶ Some studies also included completer analyses; however, we focus on results from the largest data set within each study and on the longest follow-up. Numbers of participants ranged from 28⁵⁹ to approximately 7000,⁵⁵ with the majority of studies including between 300 and 600 participants. Half (6/12) of the smoking cessation interventions relied on self-reported change in smoking behaviours^{45,55,57,59,60,63} and half used biochemical measures (CO or cotinine) to validate change in smoking behaviours.^{44,49–53,56,58}

Of the 12 smoking cessation studies, 10 included NRT (in either the intervention or control group or both). 44,45,49-51,55,56,58-60,63 Eleven of the studies 44,45,49-53,55-60 included some form of behavioural support/advice/counselling. There was only one study which specifically reported that no psychological or behavioural support was added to the pharmacological treatment.

In terms of the component which is evaluated, seven studies^{52,55-60} evaluated some form of behavioural support, four of which compared behavioural support with a non-active control that received usual care.^{52,57,58,60} In two studies,^{56,59} the behavioural support component was evaluated as an 'additional' element; the participants also received NRT in both the intervention and control arms. Another study⁵⁵ compared 1 week of NRT then fortnightly pharmacy visits for NRT plus three sessions of brief behavioural counselling with 5 weeks NRT at the initial pharmacy visit plus one session of brief behavioural counselling at the initial visit.

Four studies^{44,52,56,63} evaluated a NRT component: one study compared NRT with placebo NRT,⁶³ another study compared NRT with non-active control⁵⁶ and two studies assessed NRT as an additional element (i.e. the participants also received behavioural support in both the intervention and control arms).^{44,52} Three studies evaluated behavioural support plus NRT compared with non-active usual care.^{45,52,56} Two studies evaluated the effect of the setting of the intervention; one study assessed behavioural support plus NRT provided in a hospital outpatient setting compared with pharmacy setting.⁴⁵ One study compared individual pharmacy-based behavioural support plus NRT with group support provided in a community setting.^{49–51} One study⁵³ evaluated the effect of a photoageing intervention in which both the intervention and control groups received pharmacist advice.

BOX 1 Summary of evidence for alcohol interventions

- There was insufficient evidence for the effectiveness or cost-effectiveness of community pharmacy-based brief alcohol interventions.
- It is not clear whether or not the UK alcohol screening services provided in the pharmacy setting reduce a patient's consumption of alcohol over time.

Behavioural outcomes

Eight studies^{45,52,53,56–58,60,63} evaluated an active pharmacy-based intervention in comparison with a non-active or usual-care control condition; five^{52,53,56,58,63} showed significant improvements compared with control. Five studies evaluated an additional element to an intervention:^{44,52,55,56,59} the additional elements included NRT in two studies^{44,52} and behavioural counselling/advice in another three studies.^{55,56,59} One study⁵² showed significant improvements with the addition of NRT to tailored counselling and one study showed significant improvements with the addition of behavioural support to NRT.⁵⁶

Only two studies compared pharmacy-based setting with another setting. Bauld *et al.*^{49–51} compared one-to-one pharmacist support with group-based smoking cessation clinics based in the community. All pharmacy clients had NRT, 84% of the group clients had NRT and the remaining 16% of the group clients received oral medication. The participants chose the service, rather than being assigned by study investigators. The group-based service attracted fewer clients but was significantly more effective than the pharmacy-based service in terms of the proportion of participants who were not smoking at 12 months (6.3% vs. 2.8%), determined using validated measures. However this study was observational only and the effectiveness results should not be directly compared in any formal manner. Vial *et al.*⁴⁵ compared pharmacy counselling with outpatient counselling and there was no significant difference in smoking cessation between the groups.

A RCT⁵² of training pharmacists to provide a tailored counselling service with and without NRT compared with a non-randomised control group that received observation only showed a significant increase in validated 7-day point prevalence at 6 months (28% for counselling and NRT, 15% for counselling only, 8% for control).

One RCT⁵³ compared the addition of a computer-generated photoageing service (demonstrating the detrimental effects on facial physical appearance of smoking) with standard smoking cessation advice in a pharmacy. The photoageing intervention was more effective than the control based on the proportion of participants (young people with a mean age of 24 years) who were not smoking at 6 months [13.8% (n = 1/80) vs. 1.3% (n = 1/80)], determined using CO-validated measures. This difference between groups remained statistically significant after adjustment for small differences between groups in sex and nicotine dependence.

Another RCT⁵⁵ evaluated three sessions of pharmacist counselling to one session based on the 5-A model for brief behavioural counselling in addition to both groups receiving 5 weeks of free NRT. There was no significant difference between intervention groups for self-reported 7-day point prevalence at 5 weeks, controlling for covariates [odds ratio (OR) 0.96, 95% CI 0.86 to 1.08]. At 5 weeks, the self-reported 7-day point prevalence was 17.5% for participants receiving three sessions of counselling and 18% for those receiving just one session. Approximately 50% of 'three-session' participants completed all three sessions, and among these participants quit rates were significantly higher than among the group of 'one-session' participants (27.7% vs. 18%).

Computer-generated tailored advice, compared with a thank-you letter,⁵⁷ did not increase self-reported 6-month abstinence in participants recruited from Dutch pharmacies (quit rates < 1% in either group). The pharmacists were involved only in making the questionnaires available to customers.

One study⁴⁴ evaluated the addition of 6 weeks of free NRT (compared with placebo NRT) to pharmacist advice and support in participants who were tobacco chewers. Validated abstinence rates were relatively high at the 6-month follow-up but not significantly different between groups (38% for NRT group vs. 34% for placebo group).

A RCT⁵⁸ evaluated the Pharmacist Action on Smoking (PAS) model compared with ad hoc smoking cessation advice in UK pharmacies; over 80% in each group also received NRT. The PAS intervention significantly increased validated smoking cessation compared with control at 12 months (14.3% vs. 2.7%).

A small Japanese study⁵⁹ evaluated the additional effect of initial and follow-up cessation advice to nicotine gum (plus advice on usage). Both interventions appeared to increase cessation but it was not reported if there was a significant improvement from baseline to follow-up. There was no significant difference between groups in self-reported cessation at 3 months (45.5% vs. 31.2%).

A UK RCT⁶⁰ compared training pharmacists and pharmacy assistants in the stages-of-change model of smoking cessation with standard professional pharmacist care. Intervention participants were significantly more likely than control participants to purchase an 'anti-smoking' product. The intervention was associated with a favourable non-significant trend at 9 months, but this was based on self-reported abstinence, and pharmacists were willing to participate before randomisation. Self-reported continued abstinence at 9 months was 12% in the intervention group versus 7.4% in the control group.

A Danish study⁶³ evaluated the effect of two different strengths of over-the-counter nicotine patches compared with placebo. No psychological or behavioural support was added to the pharmacological treatment. Self-reported point prevalence included participants who had one episode of smoking (< 6 days). Those smoking \geq 20 per day at baseline were randomised to 21-mg patches or placebo; those smoking < 20 per day at baseline were randomised to 14-mg patches or placebo. At 26 weeks the intervention was effective compared with placebo for those smoking \geq 20 per day at baseline (11% vs. 4.2%) but not for lighter smokers (22.7% vs. 18.4%).

One RCT⁴⁵ compared 16 weeks of nicotine patches plus weekly counselling delivered by pharmacies with the same treatment delivered in a hospital outpatient clinic; a minimal intervention control group received written and verbal information at baseline only. Participants were all former inpatients of a respiratory unit and the intervention commenced while participants were inpatients then continued after discharge (as either outpatient- or pharmacy-based treatment). Seven-day point prevalence, but not continuous abstinence, was significantly different in favour of the pharmacy- and outpatient-based intervention compared with control intervention at the 12-month follow-up. Self-reported continuous abstinence at 12 months was 19% in the pharmacy-based group versus 24% in the outpatient group and 4.6% in the control group.

A cost-effectiveness study⁵⁶ carried out in two pharmacies in Northern Ireland compared a behavioural intervention based on the PAS model with a nicotine gum-only control. Another control group comprised participants who expressed a wish to stop smoking and who were chosen on the basis that they matched, in terms of age, sex, social status and disease status, those in the behavioural intervention group. The study was a cost-effectiveness analysis and did not report many participant details. At 6 months there was a statistically significant difference in cessation rates between intervention and control patients. The 6-month CO-verified abstinence was 46% in the intervention group versus 6% in the control group receiving only nicotine gum and 0% in the control group that expressed a wish to stop smoking.

Metaregression and meta-analysis

Table 14 shows the results of metaregression for the smoking interventions. In model 1, we fitted a random-effects model including all 10 RCTs. The pooled OR for the intervention effects was 1.85 (95% CI 1.25 to 2.75), an indication of positive effect of the interventions on participants smoking cessation. However, there was 72% unexplained differences between the studies. In model 2, we fitted a metaregression model accounting for whether a study had active control or usual care. The pooled ORs were 1.21 (95% CI 0.86 to 1.71) and 2.56 (95% CI 1.45 to 4.53) for the active control and usual care, respectively. As expected, there was a bigger effect for usual care than for the active control. The proportion of unexplained heterogeneity reduced to 52%. In model 3, we accounted for whether a study had active control or usual care and also the duration of the interventions; the unexplained heterogeneity reduced to 27.2% with a non-significant

TABLE 14 Metaregression

Model	Variables	AICª	Q-statistic ^b (quantile; <i>p</i> -value)	G2
1	-	27.63	35.78; <i>p</i> < 0.0001	72.0%
2	Active control (or usual care)	26.21	18.73; <i>p</i> < 0.0276	52.0%
3	Active control + intervention duration	23.69	10.99; <i>p</i> < 0.2026	27.2%
4	Active control + intervention duration + global rating	26.07	8.14; <i>p</i> < 0.2277	26.3%

AIC, Akaike information criterion.

- a Smallest AIC value indicates the most optimum model for the data.
- b Q-statistic test for the significance of heterogeneity between studies.
- c ℓ quantifies the percentage of unexplained heterogeneity between the studies.

Q-statistic test (10.99; p < 0.2026). In model 4, we accounted for quality rating. The quality rating does not appear to contribute much to the model after accounting for intervention duration and whether a study had active control or care as usual.

The meta-analysis results by study groups (active control or usual care) and the overall pooled ORs, are presented in *Figures 2* and *3*, presents the same meta-analysis results by quality ratings. There is asymmetry in the funnel plot in *Figure 4*, which may be a reflection of publication bias. In the absence of bias, the plot should approximately resemble a symmetrical (inverted) funnel; however, *Figure 4* shows a gap in one corner of the graph, which could indicate the presence of bias, including publication bias, with smaller studies without significant effects not being published. Such a pattern is compatible with publication bias, on the assumption that smaller studies with uninteresting effects are withheld from publication. However, the funnel plot must be interpreted with caution, taking into account that it contains only 11 studies which just exceeds the recommended study size threshold (n = 10) for creating such plots.²³

Costs

The CBA^{49–51} included a cost-effectiveness analysis, using validated quit rates for an economic evaluation of both the annual and the lifetime cost-effectiveness of the pharmacy- and group-based interventions in comparison with a baseline 'self-quit' scenario. At 52 weeks, the group service achieved a higher quit rate (6.3%) than the pharmacy service (2.8%) but was more intensive and required greater overhead costs. The Markov model estimated the potential lifetime outcomes in terms of cost per quality-adjusted life-year gained. The lifetime analysis resulted in an incremental cost per quality-adjusted life-year of £4800 for the group support and £2600 for pharmacy one-to-one counselling. Cost per pharmacy-based client was £79 based on a 0.025 probability of a 52-week quit. The paper reports that both services were considered to be highly cost-effective despite relatively low quit rates.

One RCT⁶¹ included a cost-effectiveness analysis using self-reported continued abstinence at 9 months (12% in the intervention group vs. 7.4% in the control group). Costs included those borne by the health service and pharmacies, but also by clients (societal perspective). Training costs included organising and operating costs of the training sessions and trainees' out-of-pocket expenses, including staff costs and travel plus lost leisure time. Cost to the client included NRT and counselling time. Cost to the pharmacy covered training and counselling time. Any NRT purchased was a cost of the intervention to the client (total cost per user for NRT was £47.53). Cost to the NHS comprised organising and operating costs, pharmacy travel expenses and promotional materials and client documentation. The cost of producing one additional successful attempt to quit smoking by using intensive rather than standard pharmaceutical support was £300 or £83 per life-year.

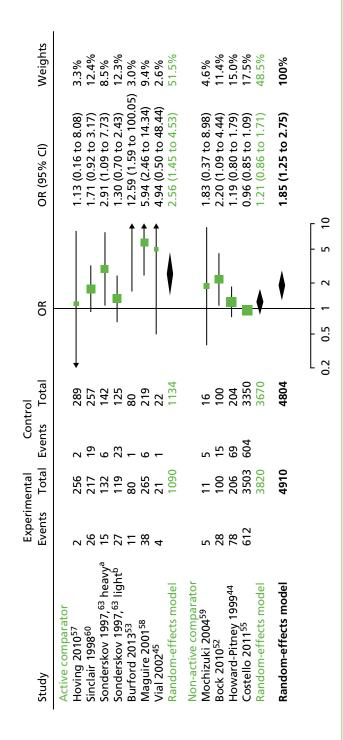


FIGURE 2 Meta-analysis of smoking data accounting for whether active control or usual care. a, 21-mg nicotine patches/placebo; b, 14-mg nicotine patches/placebo.

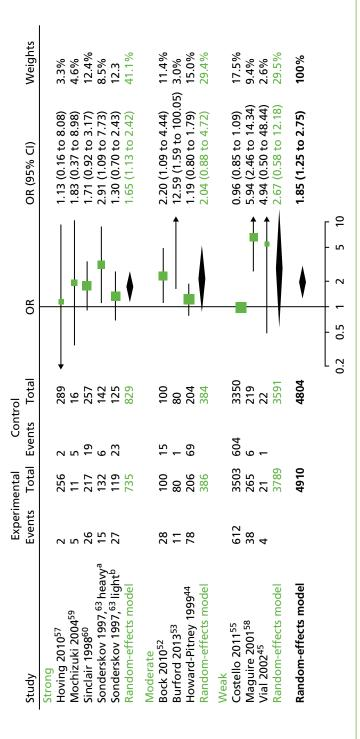


FIGURE 3 Meta-analysis of smoking data accounting for global quality assessment ratings. a, 21-mg nicotine patches/placebo; b, 14-mg nicotine patches/placebo.

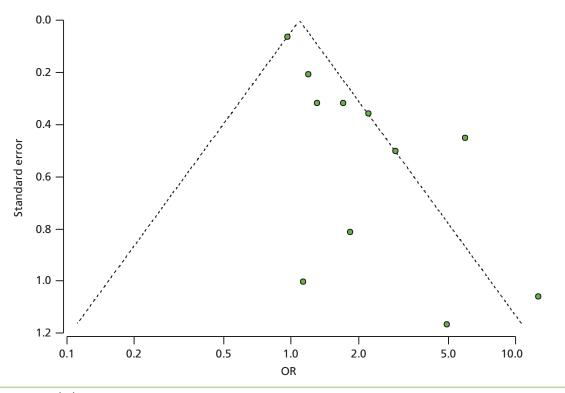


FIGURE 4 Funnel plot.

A RCT⁵³ of a photoageing intervention assessed the cost-effectiveness from a health sector perspective, in terms of the incremental cost per additional quitter and per additional lifetime quitter. Direct costs over and above providing standard cessation advice were calculated based on the time taken to provide the service and the cost to a pharmacy of purchasing tokens to use the online software to photoage participants. Potential cost offsets were based on the quit benefits model, which is a tool developed in Australia to predict the difference in health-care costs of smokers and non-smokers for males and females by age group after 10 years' follow-up.

In the intervention group, 22 of 80 participants (27.5%) reported quitting, with 11 of 80 participants (13.8%) confirmed by CO testing. The difference between groups was significant even after adjustment for baseline differences. The incremental cost-effectiveness ratio (ICER) was AU\$46 per additional quitter, or the equivalent of AU\$74 per additional lifetime quitter. Cost offsets of AU\$2144 from a reduction in the health-care costs of quitters resulted in the intervention potentially generating net total cost savings of AU\$1778. The mean cost of implementing the intervention was estimated at AU\$5.79 per participant. The mean cost that participants indicated they were willing to pay for the digital ageing service was AU\$20.25 [standard deviation (SD) AU\$15.32], which was more than the actual costs.

A cost-effectiveness study⁵⁶ conducted in two pharmacies in Northern Ireland compared a behavioural intervention group based on the PAS model with a nicotine gum-only control group. The 46% quit rate of the intervention study was not used for cost-effectiveness analysis: a 10% quit rate was used to reflect the participants who entered stage 3 of the PAS programme (i.e. those who set a quit date) and who remained abstinent at 12 months. Various assumptions were also made, including uptake by pharmacies, recruitment of participants, natural cessation rate and relapse rates. The cost-effectiveness of the PAS model was therefore measured in terms of cost per life-year gained for all patients who entered stage 3 of the PAS programme. The main cost-effectiveness analysis indicated that costs ranged from £196.76 to £351.45 per life-year saved for men, and from £181.35 to £772.12 per life-year saved for women, depending on age at intervention. Given the baseline assumptions and on the basis of a 45-year-old smoker, the cost per successful intervention was £509.60. The PAS model appears effective and, if the PAS smoking cessation programme were to be offered routinely by community pharmacists throughout Northern Ireland, it would be cost-effective.

Differential effects by demographic or socioeconomic factors

Five smoking cessation studies^{44,49–51,53,55,60} reported examining demographic and/or socioeconomic characteristics as potential predictors of outcomes *within* intervention groups. One study was rated strong for global quality,⁶⁰ one was rated moderate^{44,53} and three were rated weak.^{49–51,55}

Bauld *et al.*^{49–51} compared smoking cessation services that were group based in the community with one-to-one pharmacy-based services; at 52 weeks, group-based clients were more likely to quit than pharmacy clients. Older people were more likely to quit in either the pharmacy-based or the group-based service, higher SES was associated with long-term abstinence for pharmacy clients. Sex did not predict quitting in either the pharmacy-based or the group-based service.

In another smoking cessation study of a photoageing intervention,⁵³ there were no associations between change in Fagerström score (measures nicotine dependence) and age or sex in the control group. However, for the intervention group, age (but not sex) was significantly associated with a change in score. Older participants were significantly less likely to reduce their score than younger participants, suggesting that the intervention may have a greater effect on the younger participants. However, it should be noted that participants in this trial only included an age range of 18–30 years.

Another RCT⁵⁵ evaluated three sessions of pharmacist counselling to one session based on the '5-A' model for brief behavioural counselling in addition to both groups receiving 5 weeks of free NRT. Bivariate analyses showed that, among three-session completers, both younger and employed individuals were more likely to be abstinent than older and unemployed participants. A study that evaluated the addition of free NRT (vs. placebo NRT) to pharmacist support for tobacco chewers⁴⁴ examined the active patch group for predictors of relapse: older chewers were less likely to relapse. A UK RCT,⁶⁰ comparing trainee pharmacists and pharmacy assistants in the stages-of-change model of smoking cessation with standard professional pharmacist care, reported that trends in outcome (in favour of the intervention) were not affected by age, sex or IMD of the participants.

One smoking cessation study reported on demographic or socioeconomic characteristics as potential predictors of outcomes between intervention groups. A Danish study⁶³ compared the effect of two different strengths of over-the-counter nicotine patches and placebo. There were no differences in smoking cessation rates between men and women according to starting dose and treatment.

A summary of the evidence for smoking cessation interventions is provided in Box 2.

Weight loss interventions

Five interventions were designed to evaluate weight loss (three RCTs, ^{64,66,67} one nRCT³⁹ and one CBA⁶⁵) interventions in adults. *Table 10* summarises the results. All but one study included advice regarding diet and physical activity; the other study³⁹ included low-fat dietary advice within an intervention designed to improve adherence to orlistat therapy.

Three studies^{65–67} compared a pharmacy-based intervention with interventions in various other settings, including commercial weight loss programmes set in community venues, primary care settings such as GP practices, primary care units and outpatient clinics. One study⁶⁴ compared a meal replacement diet with a conventional low-calorie diet (identical recommended total daily calorie intake); both interventions were set in a pharmacy. One small study³⁹ assessed the added value of community pharmacy support for obesity management in addition to orlistat and an outpatient nutrition programme.

Meta-analysis

There were insufficient data to conduct meta-analyses and so the weight data are described in Figure 5.

BOX 2 Summary of evidence for smoking cessation interventions

- Twelve studies of varied quality evaluated the effectiveness of community pharmacy-based smoking cessation interventions.
- Pharmacy-based smoking cessation interventions including behavioural support and/or NRT are effective and cost-effective in helping adults to stop smoking, particularly when compared with usual care. A total of 10 RCTs were included in a meta-analysis; the pooled OR of the intervention effects for smoking cessation was 1.85 (95% CI 1.25 to 2.75). The pooled OR was 1.21 (95% CI 0.86 to 1.71) for intervention vs. active control and 2.56 (95% CI 1.45 to 4.53) for intervention vs. usual care.
- Accounting for the type of comparator and the duration of the interventions reduced the unexplained heterogeneity to 27.2%, with a non-significant Q-statistic test (10.99; p < 0.2026).
- Four smoking cessation studies included cost outcomes, but the methods of cost-effectiveness analyses differed, making comparisons difficult. However, three UK pharmacy-based interventions appeared cost-effective, despite relatively low quit rates in one case and a non-significant trend for cessation rates in another case. An Australian study appeared cost-effective (and effective) in increasing quit rates among young adults who were exposed to the detrimental effects on facial physical appearance of smoking using a computer-generated simulation.
- The evidence was too heterogeneous to evaluate which specific types of smoking cessation interventions are the most effective or cost-effective.

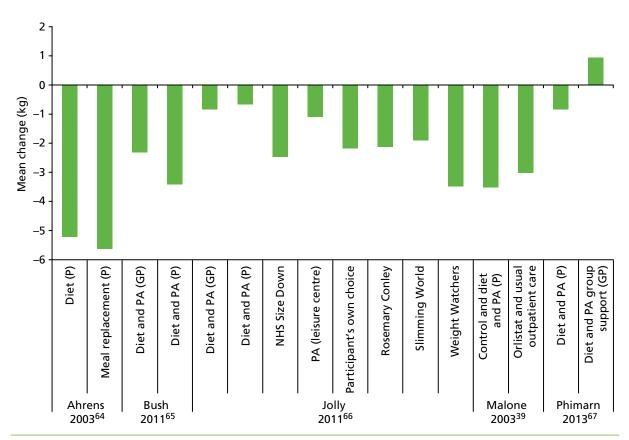


FIGURE 5 Bar chart of weight change from baseline to follow-up by treatment group. P, pharmacist; PA, physical activity.

Behavioural outcomes

Three studies^{65–67} reported BMI, three studies^{64,65,67} reported waist circumference (WC) and all five studies^{39,64–67} reported weight. The largest improvement in BMI⁵⁹ was –1.3 kg/m²; for WC it was –8.1 cm⁶⁴ and for weight it was –5.6 kg.⁶⁴ None of the studies demonstrated a significant difference in favour of the pharmacy-based intervention compared with the control for any anthropometric outcome.

One UK RCT⁶⁶ compared eight groups [Weight WatchersTM (WeightWatchers.co.uk Ltd, Maidenhead, UK), Slimming WorldTM (Miles-Bramwell Executive Services Ltd, Alfreton, UK), Rosemary ConleyTM (Rosemary Conley Online Ltd, Steyning, UK), Size Down (a NHS community-based group), GP, pharmacy, participants' own choice and an exercise-only control group]. All except the GP and pharmacy groups exhibited significant weight loss between baseline and 1-year follow-up. At 1 year, only the Weight Watchers group had significantly greater weight loss than the control group (mean 2.5 kg, 95% CI 0.8 kg to 4.2 kg). The commercial programmes (Weight Watchers, Slimming World and Rosemary Conley) achieved significantly greater weight loss than the primary care programmes (general practice and pharmacy-based interventions). At 1 year, the difference was 1.6 kg (0.3 kg to 2.9 kg; p = 0.06) in the adjusted model. Mean weight loss at 1 year, with baseline value used for imputation, was 0.8 kg (SD 4.7 kg) for primary care and 2.5 kg (SD 6.2 kg) for commercial programmes.

In one CBA study⁶⁵ comparing diet and physical activity in a pharmacy with a GP-based intervention, in both groups BMI, WC and weight appeared to be reduced at follow-up. Statistical significance, either from baseline to follow-up or between groups, was not reported; there was very high attrition in this study (93%). In this CBA, the participants chose the service rather than being assigned by study investigators and, consequently, may have been a relatively more motivated sample.

In two studies,^{39,64} both the intervention and 'control' groups lost a significant but similar amount of weight between baseline and follow-up; participants in both the meal replacement and low-calorie diet groups⁶⁴ lost a similar amount of weight (both based in the pharmacy) as those treated with orlistat on an outpatient basis,³⁹ with or without additional pharmacy-based support. In one study,⁶⁷ there was no significant loss of weight between baseline and follow-up in either the intervention or control group.

Costs

Two studies reported costs.^{65,66} The CBA⁶⁵ study reported that it was unclear which provider type (pharmacy or GP) delivered the programme more cost-effectively because of different cost-effectiveness results at different time points. Attendance rates on the programme were consistently better among pharmacy participants than among GP surgery participants. Direct costs included training, initial test and appointments. Providers were reimbursed £300 for undergoing 2 days of training once they had recruited six participants and then £30 for the initial assessment of each participant and £10 for each consultation after the initial assessment.

The total cost of delivering the My Choice Weight Management Programme was £50,200. Total costs were higher among GP providers (£26,970) than among pharmacy providers (£23,230). This difference can be explained by the remuneration structure for the intervention, as payments were based on the number of sessions hosted (number of sessions hosted by GPs = 1735; pharmacy = 1447).

Costs per participant were higher through pharmacies (£126.90) than through GPs (£100.60). This was true throughout the course of the intervention, but the gap in costs between pharmacy and GP providers narrowed and there was no statistically significant difference in costs between providers among participants attending the final session. Again, the difference in costs is a result of the larger number of participants recruited by GPs. It is important to note that the demographic and socioeconomic characteristics of the pharmacy and GP groups differed significantly: GP participants tended to be older than pharmacy participants and the ethnic composition of the two groups differed significantly.

The cost-effectiveness of the intervention is measured in terms of costs per kilogram weight loss and costs per 1% weight loss and ICER at session 12 and session 15. The differences between providers were statistically significant; among participants attending session 12, the cost per kilogram weight loss was £57.00, with costs

being higher among pharmacy providers (£74.80) than among GP providers (£43.40). Among participants attending session 15 (final session), the opposite pattern was observed, with the costs of both measures being lower among pharmacy providers than among GP providers (although these differences were not statistically significant). At session 12 each extra kilogram weight loss per participant would cost £8.29 through pharmacy providers. Conversely, at session 15, each extra kilogram of weight loss per participant would cost £2.91 through GP providers. At the end of the intervention the ICER favoured the pharmacy.

Jolly *et al.*⁶⁶ evaluated the direct costs to the primary care trust of each programme and of sending out invitation letters from practices. These included the costs of the provider's service and the cost of the searches in general practice, invitation letters and provision of call centre support. The cost of the call centre that co-ordinated the service as an average per person, based on the cost of staff employed over a 12-month period and the number of clients who used the service over this time period. Costs to the participants were not included, nor were any training costs for providers.

Assuming that participants randomised to the most successful intervention continued to have a BMI 1.3 kg/m² less throughout life, then the cost per life-year saved was approximately £77. These benefits are not discounted and are based on many assumptions. The authors conclude that commercial organisations provide a more effective service at lower cost than primary care providers (GPs and pharmacists). One-to-one primary care-based programmes, including pharmacy-based programmes, were ineffective and most costly to provide (both £112.73 per participant based on a pool of 70 participants each).

Differential effects by demographic or socioeconomic factors

Two studies recruited participants from areas with high levels of socioeconomic deprivation. ^{65,66} The mean IMD score of participants in the GP surgery and pharmacy arms of the Lighten Up trial ⁶⁶ was 32.2 and 35.1, respectively. The study authors report that the characteristics of the participants reflected the population of the primary care trust well, with 23.5% of the participants being in the bottom 10% of socioeconomic deprivation, which is similar to that for the primary care trust, and 13% of participants being from a minority ethnic group, which is slightly lower than the local prevalence of 18%. The mean IMD score of participants attending the My Choice Weight Management Programme⁶⁵ at GP surgeries and pharmacies was 43.8 and 43.3, respectively. Higher IMD scores indicate higher deprivation.

The Lighten Up trial⁶⁶ evaluated a range of weight loss programmes in community and primary care settings; participants who were lost to follow-up tended to be younger than those who were followed up, but they were similar in terms of BMI, sex, ethnicity and IMD score.

The same two weight loss studies reported examining demographic and/or socioeconomic characteristics as potential predictors of outcomes within intervention groups.^{65,66} Bush⁶⁵ compared a weight management programme set in pharmacies versus the same programme set in GP surgeries and reported there were no statistically significant relationships between age, sex, IMD quintile or ethnicity and percentage weight loss at session 12 within pharmacy or GP surgery participants. In a study of weight loss programmes in various community and primary care settings, sex had no effect on weight loss.⁶⁶

These two weight loss studies reported examining demographic and/or socioeconomic characteristics as potential predictors of outcomes between intervention groups.^{65,66} In a study of weight loss programmes in various community and primary care settings there was no statistically significant interaction between sex and the type of weight loss programme.⁶⁶

Bush *et al.*⁶⁵ compared a weight management programme set in pharmacies versus the same programme set in GP practices. Female participants who followed a programme based in a GP practice lost a significantly larger proportion of their initial weight than those following a pharmacy-based programme, and participants aged 40–49 years lost a greater proportion of their initial weight at GP providers than at pharmacy providers.

A summary of the evidence for weight loss interventions is provided in Box 3.

BOX 3 Summary of evidence for weight loss interventions

- Five studies evaluated the effectiveness of community pharmacy-based weight loss interventions. The types
 of interventions were heterogeneous and the evidence limited; therefore, meta-analysis was not
 carried out.
- None of the studies demonstrated a significant difference in favour of the pharmacy-based intervention compared with control for any anthropometric outcome.
- Two studies reported cost-effectiveness; the costs associated with primary care interventions were broadly similar in the two studies. Cost-effectiveness varied at different time points and was influenced by the number of participants recruited (which differed by primary care setting). Commercial organisations provided a more effective service at lower cost than primary care providers.
- Two studies recruited participants from areas with high levels of socioeconomic deprivation. In one study
 there was no difference in effectiveness by sex. In another study, where participants chose the intervention
 which varied by setting, there was variation in effectiveness by setting according to demographic
 characteristics (age and sex).

Multicomponent interventions (pharmacotherapy and lifestyle changes)

Five studies evaluated the effects of pharmacotherapy (medicines management) plus lifestyle advice in participants with comorbidities including type 2 diabetes mellitus,^{68–70} dyslipidaemia⁷¹ and hypertension.⁷² *Table 11* summarises the results. Global quality ratings varied among the studies; one was rated strong,⁷⁰ two were rated moderate^{68,72} and two were rated weak.^{69,71}

Type 2 diabetes mellitus

There were three studies (two RCTs^{68,70} and one nRCT⁶⁹) of interventions in adults with type 2 diabetes mellitus. In the nRCT,⁶⁹ four pharmacies were assigned to intervention and two pharmacies were assigned to control; in addition, the pharmacists were willing to participate before randomisation. Two studies^{68,70} included lifestyle advice as well as pharmacotherapy, for example counselling in acute and chronic complications of diabetes mellitus, lifestyle (physical activity, healthy diet and smoking cessation), regular foot inspections, and correct use of drugs and self-monitoring of blood glucose. One study⁶⁹ reported that the intervention included 'patient education', but no further details were reported. The studies were conducted in Brazil,⁶⁹ Spain⁷⁰ and the UK;⁶⁸ the UK study was a small pilot study. All three studies had glycaemic control as the primary outcome and BMI was also a primary outcome in one study.⁶⁸

All three studies used completer analyses; dropout was minimal in two studies, but 60% in one study,⁶⁹ which may have biased results. Follow-up duration was 12–13 months. Baseline BMI ranged from 28 kg/m² to 32 kg/m².

The small UK study⁶⁸ demonstrated significant reductions in BMI in the intervention group as compared with no significant changes in the control group from baseline to follow-up, but no significant difference between groups at follow-up (–3.86 kg/m² vs. –1.09 kg/m², respectively). The intervention was also associated with significant improvement in HbA_{1c} percentage, systolic blood pressure and blood glucose level as compared with the control group after the period of 12 months. Changes in lipids were mixed; triglycerides were non-significantly lower in the intervention group than in the control group. Low-density lipoprotein, high-density lipoprotein and total cholesterol levels were significantly higher in the intervention group than in the control group.

After 12 months of pharmacotherapy and patient education, ⁶⁹ BMI and WC remained similar in the intervention and control groups ($-0.2 \text{ kg/m}^2 \text{ vs. } 0.3 \text{ kg/m}^2$, respectively for BMI). However, the intervention significantly improved glycaemic control, with participants in this group experiencing a greater reduction in HbA_{1c} and fasting capillary glycaemia than those in the control group. The intervention was cost-effective in terms of costs per patient to reduce HbA_{1c} values by 1%; however, there was 60% dropout.

After 12 months of pharmacotherapy and lifestyle advice, 70 BMI was reduced in the intervention group, but not the control group ($-0.9 \text{ kg/m}^2 \text{ vs.} -0.3 \text{ kg/m}^2$, respectively); however, BMI was not significantly different between groups. In the intervention group there were significant improvements in HbA_{1c} levels, fasting blood glucose levels, total cholesterol levels and systolic blood pressure.

Dyslipidaemia

One small RCT⁷¹ set in one pharmacy in Chile evaluated pharmacotherapy plus lifestyle modification in adults with dyslipidaemia. Lifestyle modification included changes in eating habits, increase in physical activity and decrease in or cessation of other risk factors such as alcohol intake, smoking and excess weight.

At the end of the 16-week programme, weight within the intervention group decreased an average of 1.0 kg, while in the control group the average weight increased by 1.1 kg. There was a significant decrease in BMI of 0.4 kg/m² in the intervention group from baseline to follow-up. It is assumed that BMI remained similar to baseline in the control group (data not reported). Baseline BMI and weight were not reported and the analysis is based on completers only; it is not clear how many participants entered the study. Cholesterol and triglycerides improved significantly from baseline to follow-up in intervention participants and there was no significant change in control participants.

Hypertension

One RCT⁷² compared a diet and physical activity intervention with usual care in hypertensive participants not controlled by antihypertensive medication despite compliance. There was no significant improvement in BMI or weight from baseline to follow-up in either the intervention or control groups. However, the main aim of this study was to improve control of hypertension rather than promote weight loss; the diet and physical activity intervention did significantly reduce blood pressure in intervention participants between baseline and the 8-week follow-up.

Differential effects by demographic or socioeconomic factors

None of the studies reported a differential effect by demographic or socioeconomic factors. One study of participants with type 2 diabetes mellitus⁶⁹ reported that the percentage of female dropouts was significantly higher than the percentage of female completers (female/male dropouts were 73/27% and female/male completers were 53/47%).

A summary of the evidence for multicomponent interventions is provided in Box 4.

BOX 4 Summary of evidence for multicomponent interventions

- Five studies evaluated multicomponent interventions (pharmacotherapy and lifestyle changes) compared with usual care in participants with comorbidities (diabetes mellitus, dyslipidaemia and hypertension).
- None of the studies demonstrated a significant improvement in anthropometric outcomes compared with control but they did show significant improvement in the relevant primary outcomes of blood pressure, glycaemic control and lipids.

Chapter 4 Discussion and conclusions

The objectives of the review were (1) to assess the effectiveness of community pharmacy interventions on health and health behaviours in relation to alcohol misuse, smoking cessation and weight management; (2) to explore if and how SES, sex, ethnicity and age moderate the effect of these interventions; and (3) to describe how the interventions included in this review have been organised, implemented and delivered. All three objectives have been met in terms of the extent to which the state of the evidence enabled us to do so. The extent to which objective 1 has been met is much stronger than the extent to which objectives 2 and 3 have been met. In order to satisfactorily meet objectives 2 and 3, more evidence is required from robust interventions that explore if and how SES, sex, ethnicity and age moderate intervention effects and report how such interventions are organised, implemented and delivered.

Objective 1: to assess the effectiveness of community pharmacy interventions on health and health behaviours in relation to alcohol misuse, smoking cessation and weight management

There was insufficient evidence for the effectiveness and cost-effectiveness of community pharmacy-based brief alcohol interventions. Evidence from two trials suggests lack of effectiveness. It is not clear whether or not the UK alcohol screening services or brief advice provided in the pharmacy setting reduces a patient's consumption of alcohol over time. UK alcohol screening services demonstrate that the community pharmacy is an appropriate place to screen patients for alcohol misuse.

Twelve studies evaluated the effectiveness of community pharmacy-based smoking cessation interventions. Pharmacy-based smoking cessation interventions, including behavioural support and/or NRT, are effective and cost-effective in helping adults to stop smoking, particularly when compared with usual care; however, there was heterogeneity between the studies. Four smoking cessation studies reported cost-effectiveness analyses, but the methods differed and this made comparisons difficult. However, three UK pharmacy-based interventions appeared cost-effective, despite relatively low guit rates.

Five studies evaluated the effectiveness of community pharmacy-based weight-loss interventions and did not demonstrate significant between-group differences in weight. However, the majority of these studies were comparing a pharmacy-based intervention with another active intervention either within the pharmacy or in another setting. One UK RCT, Lighten Up, compared eight groups (Weight Watchers, Slimming World, Rosemary Conley, a NHS community-based group called Size Down, GP, pharmacy, participants' own choice and an exercise-only control group). At 1 year, participants in only the Weight Watchers programme had significant weight loss compared with the control group and this intervention was associated with the highest attendance rate. Mean weight loss at 1 year was 0.8 kg (SD 4.7 kg) for primary care (GP and pharmacy) and 2.5 kg (SD 6.2 kg) for commercial programmes (Weight Watchers, Slimming World, Rosemary Conley). Two weight-loss trials reported on cost-effectiveness. The pharmacy-based arm of Lighten Up was not cost-effective compared with commercial programmes. Another study reported costs for two primary care-based weight-loss services (GP and pharmacy) and the costs were broadly similar to that of the pharmacy-based programme in the 'Lighten Up' trial.

Five studies evaluated multicomponent interventions (pharmacotherapy and lifestyle changes) compared with usual care in participants with comorbidities (diabetes mellitus, dyslipidaemia, hypertension). None of the studies demonstrated a significant improvement compared with control for anthropometric outcomes, but they did show significant improvement in the relevant primary outcomes of blood pressure, glycaemic control and lipids.

Objective 2: to explore if and how socioeconomic status, sex, ethnicity and age moderate the effect of these interventions

None of the studies examined the differential effects of any measure of SES. Three studies (one smoking cessation⁶³ and two weight loss studies^{65,66}) examined the differential effects of demographic variables. The smoking cessation study reported no differential effect by sex. One weight loss study reported no differential effect by sex.⁶⁶ The other weight loss study reported isolated statistically significant differences in weight loss between participants attending the intervention in pharmacies and GPs; for example, female participants attending a GP lost a larger proportion of their initial weight than females attending a pharmacy.⁶⁵ Similarly, participants aged 40–49 years lost a greater proportion of their initial weight at GP providers than at pharmacy providers.

The significance of these differences in terms of inequalities is unclear; participants chose the service they wanted to attend and the demographics of participants differed significantly between the two settings. Another smoking cessation study shows demographic and socioeconomic differences between participants who self-select treatment by setting. This evidence suggests that the people accessing pharmacies are different from those attending other settings for alcohol management, smoking cessation and weight loss.

Some studies examined demographic and/or socioeconomic factors at recruitment stage, as potential predictors of outcomes within group, and/or to explain differences in retention. Although these studies cannot inform if and how these interventions might impact on inequalities, they can help to inform how interventions can be targeted to improve access, success and retention. The UK alcohol service evaluations suggest that these types of services have the potential to reach those most in need.

Objective 3: to describe how the interventions included in this review have been organised, implemented and delivered

Few studies reported detailed information about the behaviour change strategies employed to deliver the interventions in order to enable more specific coding of the interventions. The most common behaviour change strategy used in the included interventions was the transtheoretical model (stages of change). The majority of included interventions were implemented within the political context of extending the pharmacists' public health role. The overall poor descriptions of intervention content, mechanisms and procedures in most of the included papers limit the potential for knowledge implementation and replication of the interventions under review.

There was insufficient detailed information to examine any potential relationships between intervention effectiveness and behaviour change strategies, and whether or not any patterns existed between effective interventions and implementation components such as pharmacist training or resource intensity. The reporting of stakeholder involvement (consultation and collaboration) in the planning or during the delivery of the intervention was particularly poor (only reported in two studies). In terms of sustainability, a number of studies highlight that reimbursement is needed to the pharmacist for providing the intervention in order for it to be sustainable.

Strengths and limitations

In terms of the strengths and limitations of the included studies, a thorough and robust search of the literature was carried out to ensure that all types of community pharmacy-delivered alcohol, smoking and weight management interventions were captured. However, only 24 controlled studies were identified, of which 19 were RCTs. Most of the studies focused on smoking cessation interventions and there were only two interventions for alcohol misuse. No restriction was placed on the types of interventions included within the review; this meant that five included studies focused on disease states rather than health

behaviours. These multicomponent interventions addressed a variety of lifestyle factors in adults receiving pharmacotherapy for comorbidities including type 2 diabetes mellitus, dyslipidaemia and hypertension. Evidence from these studies is specific to these subgroups of participants.

The purpose of this review was to evaluate the effectiveness of pharmacy-delivered interventions in three behaviour-related areas (alcohol, smoking and weight), which are each relevant for public health and have a clear evidence base for interventions outside pharmacy settings. Alcohol consumption and smoking cessation are both health behaviours (as well as outcomes), whereas obesity is an outcome, and intervention can target dietary or physical activity behaviours, or both. Therefore, the effectiveness of weight interventions cannot be directly compared with interventions to reduce alcohol consumption or for smoking cessation.

This review was primarily a review of effectiveness and not a review of economic evaluations. Any cost outcomes that were reported within the included studies were assessed; however, the methods of cost-effectiveness analyses differed between the included studies, making comparisons difficult. Some of the economic analyses modelled predicted costs of health care as well as observed costs. In addition, assumptions are made on modelling (such as weighing a certain amount less throughout life or how many people will relapse and start smoking again over the life course), which should be borne in mind when assessing the evidence.

Within the protocol it is reported that different types of interventions would not be combined within a meta-analysis. However, owing to the relatively small number of included RCTs and the mix of intervention types we felt that it was appropriate as a 'first step' to group together the smoking cessation studies that included behaviour support and/or NRT. The primary research objective was to assess the effectiveness of any type of intervention which is delivered and based within a community pharmacy setting. Therefore, by grouping all intervention types together in a meta-analysis, we can begin to assess the effectiveness of interventions based within the community pharmacy. There was, however, insufficient evidence to say which specific type of smoking cessation intervention is most effective.

In terms of the strengths and limitations of the included studies, two were pilot studies and, although they met the eligibility criteria, these types of studies are inherently different from full trials. Pilot studies do not aim to be sufficiently powered or to have the procedures fully developed, unlike full trials. Quality assessment might not reflect the inherent difference in aims between these types of study designs, and this should be borne in mind when comparing the evidence.

An area of ongoing debate among triallists is about the unit of randomisation in RCTs, that is whether or not it is more appropriate to randomise a cluster, in this case pharmacies, as opposed to randomising the individual pharmacy client. This is particularly relevant to behaviour change interventions within the pharmacy practice setting. Of the 19 included RCTs, 17 randomised individual pharmacy clients and only two randomised pharmacies. It could be argued that cluster RCT design more accurately reflects the real world and strengthens the external validity of a study, making the evidence more relevant.

In terms of intervention fidelity, we assessed whether or not the consistency of interventions was measured, whether or not the interventions were delivered as intended and if it was likely that contamination occurred. In the vast majority of included studies it was not possible to assess fidelity, as these measures were not reported. In studies in which participants using the same pharmacy were randomised to intervention or control groups, there is an increased risk of contamination. This was the case for many of the studies included in this review, yet, despite this, only two of the trials reported on the possibility of cross-contamination between intervention and control groups. Lack of reported information of intervention fidelity limited the review, in terms of assessing the strength of any causal relationships between intervention components and outcomes.

The review is strengthened by the attention paid to contextual factors including the organisation, implementation and delivery of interventions. Attention was paid to extracting information about pharmacist training, which will be particularly useful to policy-makers. Few studies reported detailed information about the behaviour change strategies employed to deliver the interventions, in order to enable more specific coding of the interventions; the Behaviour Change Wheel and intervention ladder approaches were therefore chosen to broadly describe the interventions. The overall poor descriptions in most of the included studies, of intervention content, mechanisms and procedures, limits the potential for knowledge implementation and replication of the interventions under review.

This review included only process evaluations that were included within the trial papers; we did not search for papers from the included studies that separately reported process evaluations. Many studies have also been done on processes outwith evaluations. A new search would be required to systematically capture all the evidence from trials that have published work on contextual findings around the organisation, implementation and delivery of pharmaceutical care service by community pharmacies. Therefore, we refer to process evaluations only to describe how the included interventions have been organised, implemented and delivered. Given the paucity of reported process data from the included interventions, it is important that future interventions clearly report contextual factors.

Conclusions

There is insufficient evidence to assess the effectiveness of pharmacy-based interventions for alcohol management; however, the evidence does show that community pharmacies can be appropriate places to screen patients for alcohol misuse. Pharmacy-based smoking cessation interventions, including behavioural support and/or NRT, are effective and cost-effective in stopping adults smoking, particularly when compared with usual care. Evidence suggests that pharmacy-based weight loss interventions are as effective as similar interventions in other primary care settings but not as effective or cost-effective as commercially provided weight management services in community settings. Very few studies explored if and how sociodemographic or socioeconomic variables moderated interventions effects. The information reported in the studies shed very little light on how best to organise, implement and deliver interventions in the pharmacy setting.

Implications for public health

Our review has found a relatively small international evidence base; more evidence is needed to assess the effectiveness of pharmacy-based interventions for alcohol and weight management. Nine studies were conducted in the UK,^{46,48–51,56,58,60,65,66,68} and so the study findings should be generalisable to the UK pharmacy context. Our review has demonstrated that pharmacy-based interventions are effective and cost-effective in helping adults to stop smoking. The review supports the commissioning of smoking cessation services in a community pharmacy setting.

The evidence shows a range of types of smoking cessation interventions that are feasible within community pharmacies, including behavioural support and/or NRT, but not which specific types of interventions and components are the most effective. A range of type of interventions in various different settings is required to suit different adults who want to manage their alcohol intake, stop smoking or lose weight. Evidence from this review suggests that pharmacy-based interventions for smoking cessation are suitable as part of a suite of interventions.

The review has shown that is feasible to recruit patients to an alcohol screening intervention within a community pharmacy setting, but there is insufficient evidence of the effectiveness of such screening and brief intervention and whether or not this reduces a patient's alcohol consumption over time. What is not known, however, is the outcome for patients who are identified as hazardous/harmful drinkers within a

community pharmacy and referred to other branches of health care (e.g. a GP or rehabilitation centre). Given the reach of the community pharmacy network, and that our review has shown it is feasible to recruit patients in this setting, it would be prudent to explore referral options for adults who screen positive for hazardous/harmful drinking.

There is a lack of evidence regarding the effect of pharmacy-based interventions on health inequalities. Very few studies targeted disadvantaged population groups; these types of studies can provide useful information about recruitment and retention of these high-risk groups. Given the potential reach of the community pharmacy network, more work is needed to ascertain how commissioning smoking cessation services may impact on inequalities in health. Inequalities in relation to interventions can result from both differential uptake of pharmaceutical services and differential effectiveness by demographic and SES.

This review concentrates on differential effectiveness by demographic and SES (and found little evidence reported) but acknowledges that inequalities in uptake are an equally important contribution to health inequalities. Pharmaceutical needs assessments⁸⁰ include evaluation of the level of access to community pharmacies, the specific needs of individual localities and uptake of services compared with other regions, but not differential uptake. Evidence from weight management programmes based in community pharmacies shows that middle-aged women are more likely to join. A 2000 postal survey⁸¹ in a stratified random sample of 10,000 adults aged \geq 35 years in North Staffordshire, UK, showed that female sex and older age were independently associated with collection of a prescription medicine. Female sex, younger age and higher social class were independently associated with over-the-counter purchase, while female sex and smoking were independently associated with seeking advice from the pharmacist.

Recruitment to pharmacy-based interventions may indicate possible differences in uptake of pharmaceutical services. There is some evidence of differences in recruitment to community pharmacy interventions according to sex. Across all the studies there was a majority of female participants recruited and this was the more pronounced within the weight loss studies. It is unclear how this might impact on the willingness of men to use weight loss services in pharmacies. More research is needed about whether or not access to community pharmacies, and uptake of their services, differs by sociodemographic and socioeconomic characteristics.

The authors are not aware of any other reviews which directly compare public health interventions across different primary or community health-care settings. This review attempts to do just that by including studies that compared a pharmacy-based intervention group with interventions based in other settings. However, only five of the included studies compared a pharmacy setting with another setting (two smoking cessation and three weight loss interventions). One smoking cessation study compared pharmacy with an outpatient setting and found no significant difference between groups for smoking cessation. Another smoking cessation study found that the NHS group-based service set in the community attracted fewer clients but was significantly more effective in stopping smoking at 12 months than the pharmacy-based service. Three weight loss studies compared different settings, GP, primary care units and pharmacy settings appeared to be of equal effectiveness, which was less than that of commercial services based in the community.

A direct comparison between public health interventions in different settings is difficult because of differences in the characteristics of the participants and the context in which the interventions are delivered. There are many other factors in addition to effectiveness that need to be considered, such as recruitment and attendance, which appear to be comparable between GP surgeries and pharmacies but better in community and commercial programmes. Current evidence shows that referral to commercial weight loss providers is more effective than GP surgery- and pharmacy-delivered interventions. In the choice arm of the Lighten Up trial, ⁶⁶ 71 (71%) participants chose one of the commercial providers, 16 (16%) chose the Size Down programme, three (3%) chose general practice and 10 (10%) chose pharmacy provision. Women were more likely than men to choose one of the commercial providers [57 (81%) women, compared with 14 (47%) men]. Among those randomised, the rate of participants not taking up

the invitation to attend was twice as high for pharmacy as for commercial providers and only the minimal contact control arm had lower uptake rate. In terms of programme attendance, pharmacy had the worst attendance records of all arms.

As well as possible differential uptake of pharmaceutical services by demographic and socioeconomic characteristics, there may be differential uptake relative to other community health-care settings such as primary care. If a distinct group of people is accessing pharmaceutical services who would not access services in other health-care settings even if effect sizes are smaller than in other settings, then public health interventions within community pharmacies need to be considered as an option within a suite of choices available for the general population that could positively impact on health inequalities at a population level. However, we found an absence of evidence in this regard.

There is insufficient evidence to examine the relationship between behaviour change strategies and effectiveness or evidence of consistent implementation factors or training components that underpin effective interventions. More information is needed about pharmacist training and the experience of those delivering the training, resources required and sustainability of pharmacy-based interventions.

Contextual factors are important when developing public health services in a community pharmacy environment. One such important consideration is the changing landscape of health-care services and the emphasis placed on expanding the role of community pharmacies. This has been acknowledged internationally: the WHO has described qualities of a future pharmacist⁸² – one of whom is a care-giver. Rather than using community pharmacies in their traditional role in dispensing and compounding medication, there are drivers in policy to extend the role of community pharmacists. This is also evident in the NHS, where the changing contract of community pharmacies is allowing pharmacists to become more involved in patient-focused health-care service delivery. Recently there have been campaigns to use community pharmacies to obtain certain health-care advice rather than other, perhaps more costly, primary care services. Clearly, how the contract for these services is structured is an important factor in how these services are implemented.

Another important factor in terms of service delivery is how patients perceive community pharmacies. Recent evidence from a qualitative study⁸³ suggests that patients will not 'trust' pharmacies to deliver unfamiliar health-care services. Similarly, a systematic review undertaken by Eades *et al.*⁸⁴ showed that, despite the changing role of community pharmacies, most consumers did not expect a public health service by a pharmacist; they also had mixed views on a pharmacist's ability to provide such services. The public's perception of community pharmacies and the ability to provide public health services could be a significant barrier towards implementation unless strategies are put in place to promote this.

The role of community pharmacies differs across the world, with many pharmacies still solely used as a means of supplying medication. Although nine studies included in this review were UK based, there were studies set in a further 10 countries, inside and outside Europe. It is probable that the uptake of pharmacy services will be variable, based on consumers' perceptions and experiences. The influences on people's choice of community pharmacy versus GP surgery, self-management or commercial provider are likely to vary between countries where health care is delivered using different models. However, in view of the changing role of pharmacy, the concept of 'pharmaceutical care' has been introduced. Although this relates to the provision of drug therapy, it is associated with the outcomes of treating or preventing disease. This term is recognised internationally and used throughout the world by policy-makers relevant to health care.

Research recommendations

This review has prompted various suggestions for improvement, to contribute to a more useful and rigorous evidence base, which will enable the translation of research findings into effective public health approaches for managing alcohol, smoking and weight within the pharmacy setting.

- Surprisingly, a relatively large proportion of the research so far has been carried out in the UK, which
 contributes to its generalisability to the UK pharmacy setting. However, the overall quality of the
 24 included studies suggests that more research is required to improve recruitment and retention of
 participants to pharmacy-based interventions.
- Only two studies evaluated the efficacy of pharmacy-based interventions in improving alcohol
 management. Evaluations of interventions are required in order to assess the effectiveness of
 pharmacy-based interventions for alcohol management.
- More research is needed about how an intervention may impact on inequalities in alcohol misuse, smoking and obesity; and how this impact will be measured, in terms of socioeconomic variables and ethnicity. None of the studies examined the effect of interventions across the SES gradient. In a few cases where studies examined the differential effects of demographic variables, the significance of these differences on health inequalities is unclear. Future studies will need to be sufficiently powered to detect small changes and to measure equity effects of these small changes at a population level.
- The implementation tool was useful in extracting descriptive data across a wide range of factors. However, it will need to be refined in the future, or a new tool developed, if it is to help gather more insight into why an intervention might or might not work. Other methods of review, such as a realist review, offer an alternative approach to synthesising information about implementation, and so any refinement or new tool might benefit from taking this approach into account. However, as one of the problems in our review, and in others that have assessed implementation, was the paucity of information in the primary studies about implementation factors. Therefore, we recommend that 'implementation reporting' guidelines be developed within public health so that this important information is included by researchers undertaking primary studies, in a more systematic way.
- This review identified little evidence about the reach of pharmacy-based interventions. Targeted
 intervention studies provide some evidence that adults accessing pharmacies are a distinct subgroup
 that may not access other primary care or commercial services. This evidence is derived from
 participants who self-selected the intervention and setting. More research is required on the reach of
 the pharmacy setting.

Acknowledgements

We would like to thank the members of our review advisory group for their time and advice throughout the review: Claire Anderson (professor of social pharmacy, head of Division of Social Research in Medicines and Health, University of Nottingham), Christine Bond (professor, chairperson in general practice and primary care, University of Aberdeen), Mark Burdon (community pharmacist, member of PSNC), Carol Hall (retired, patient, member of the pharmacy-specific patient and public involvement group), Eileen Kaner (professor and director of the Institute of Health & Society, expertise in alcohol misuse, University of Newcastle), Elena Ratschen (lecturer in epidemiology/tobacco control, University of Nottingham), Pat Simpson (retired, patient, member of the pharmacy-specific patient and public involvement group) and Margaret Watson (senior research fellow, pharmacy, University of Aberdeen).

We would like to thank Julian Higgins (professor of evidence synthesis, University of Bristol) for advice on evidence synthesis. We would like to thank Nasima Akhter (post-doctorate, nutrition and epidemiology, Durham University) for statistical support.

We would also like to thank Sarah Smith (Doctor of Philosophy student, obesity, Durham University) for assistance with screening and data extraction, and Lucie Nield (lecturer in nutrition and dietitian, Sheffield Hallam University) for help with data extraction.

We would like to thank the following study authors for data clarification: Wiraphol Phimarn (professor of pharmacy, Mahasarakham University), John A Galdo (clinical assistant professor, University of Georgia College of Pharmacy) and James C McElnay (professor and pro-vice-chancellor, Queen's University Belfast).

We would also like to thank Lisa Monkhouse (departmental secretary, pharmacy, Durham University) for administrative support.

Contributions of authors

Tamara J Brown (post-doctoral research associate, public health nutrition) provided methodological input and was responsible for management of the data collection, analysis and interpretation and, together with **Carolyn D Summerbell**, led the drafting of the report.

Adam Todd (programme director and senior lecturer in pharmacy practice) provided methodological and conceptual input, data collection, analysis and interpretation, and contributed to the drafting of the report.

Claire L O'Malley (research assistant, public health nutrition) contributed to data collection and the drafting of the report.

Helen J Moore (post-doctoral research associate, public health nutrition) designed and conducted the searches, contributed to the data collection and contributed to the drafting of the report.

Andrew K Husband (dean of pharmacy) provided methodological and conceptual input and contributed to the drafting of the report.

Clare Bambra (professor, public health geography) provided methodological input and contributed to analysis and interpretation in regards to health inequalities, and contributed to the drafting of the report.

Adetayo Kasim (statistician) conducted the meta-analysis and contributed to the drafting of the report.

Falko F Sniehotta (professor of behaviour medicine and health psychology) provided methodological input and contributed to the interpretation in regard to behaviour change interventions and to the drafting of the report.

Liz Steed (lecturer in health psychology) contributed to developing the search strategy, data collection and the drafting of the report.

Carolyn D Summerbell (professor, public health nutrition) was responsible for overall co-ordination and project management. She provided methodological and conceptual input, data collection, analysis and interpretation and, together with **Tamara J Brown**, led the drafting of the report.

Publications

Brown T, Todd A, O'Malley C, Moore H, Husband A, Bambra C, *et al.* Community pharmacy interventions for public health priorities: a systematic review of community pharmacy-delivered smoking, alcohol and weight management interventions. The Wolfson Research Institute for Health and Wellbeing 2015 Research Colloquium, Durham 15 April 2015.

Brown T, Todd A, O'Malley C, Moore H, Husband A, Bambra C, et al. Community pharmacy interventions for public health priorities: a systematic review of community pharmacy-delivered smoking, alcohol and weight management interventions. 22nd European Congress on Obesity 2015, Prague, 6–9 May 2015.

Brown T, Todd A, O'Malley C, Moore H, Husband A, Bambra C, et al. Community pharmacy interventions for public health priorities: a systematic review of community pharmacy-delivered smoking, alcohol and weight management interventions. International Society of Behavioral Nutrition and Physical Activity 2015 Annual Meeting, Edinburgh, 3–6 June 2015, poster number 1227.

Brown TJ, Todd A, O'Malley C, Moore HJ, Husband AK, Bambra C, *et al.* Community pharmacy-delivered interventions for public health priorities: a systematic review of interventions for alcohol reduction, smoking cessation and weight management, including meta-analysis for smoking cessation. *BMJ Open* 2016;**6**:e009828.

Data sharing statement

All data from this project can be acquired from the corresponding author.

References

- 1. World Health Organization. *Global Strategy on Diet, Physical Activity and Health*. Geneva: WHO; 2004.
- 2. Department of Health. *Pharmacy in England: Building on Strengths Delivering the Future*. London: DH; 2008.
- 3. Department of Health. Choosing Health through Pharmacy. A Programme for Pharmaceutical Public Health 2005–2015. London: DH; 2005.
- 4. Department of Health. *Healthy Lives, Healthy People: Our Strategy for Public Health in England*. London: DH; 2010.
- 5. Bambra C, Joyce K, Maryon-Davies A. *Strategic Review of Health Inequalities in England Post-2010 London; (Marmot Review) (Task Group 8: Priority Public Health Conditions: Final Report).* London: University College London Institute of Health Equity; 2009.
- 6. Marmot M. Fair Society, Healthy Lives (Marmot Review). London: University College London; 2010.
- Erskine S, Maheswaran R, Pearson T, Gleeson D. Socioeconomic deprivation, urban–rural location and alcohol-related mortality in England and Wales. *BMC Public Health* 2010;**10**:8. http://dx.doi.org/ 10.1186/1471-2458-10-99
- 8. Siegler V, Al-Hamad A, Johnson B, Wells C, Sheron N. Social inequalities in alcohol-related adult mortality by National Statistics Socio-economic Classification, England and Wales, 2001–03. *Health Stat Q* 2011;**50**:1–36. http://dx.doi.org/10.1057/hsq.2011.7
- 9. Action on Smoking and Health. *Smoking Statistics: Illness and Death*. 2013. URL: http://ash.org.uk/files/documents/ASH_107.pdf (accessed 30 June 2015).
- 10. Doll R, Peto R, Boreham J, Sutherland I. Mortality in relation to smoking: 50 years' observations on male British doctors. *BMJ* 2004;**328**:1519. http://dx.doi.org/10.1136/bmj.38142.554479.AE
- 11. Pharmaceutical Services Negotiating Committee. *Community Pharmacy: At the Heart of Public Health*. London: PSNC; 2010.
- 12. Action on Smoking and Health. *Smoking Statistics: Who Smokes and How Much*. URL: http://ash.org.uk/files/documents/ASH_106.pdf (accessed 30 June 2015).
- 13. National Institute for Health and Care Excellence (NICE). Smoking Cessation: Supporting People to Stop Smoking. London: NICE; 2013.
- 14. National Obesity Observatory. *International Comparisons of Adult Obesity Levels*. 2014. URL: www.noo.org.uk/NOO_about_obesity/adult_obesity/international (accessed 30 June 2015).
- 15. National Obesity Observatory. *International Comparisons of Children's Obesity Levels*. 2014. URL: www.noo.org.uk/NOO_about_obesity/child_obesity/international (accessed 30 June 2015).
- Smith GD, Hart C, Watt G, Hole D, Hawthorne V. Individual social class, area-based deprivation, cardiovascular disease risk factors, and mortality: the Renfrew and Paisley Study. *J Epidemiol Community Health* 1998;52:399–405. http://dx.doi.org/10.1136/jech.52.6.399
- 17. Gordon J, Watson M, Avenell A. Lightening the load? A systematic review of community pharmacy-based weight management interventions. *Obes Rev* 2001;**12**:897–991. http://dx.doi.org/10.1111/j.1467-789X.2011.00913.x

- 18. Watson MC, Blenkinsopp A. The feasibility of providing community pharmacy based services for alcohol misuse: a literature review. *Int J Pharm Pract* 2009;**17**:199–205. http://dx.doi.org/10.1211/ijpp.17.04.0002
- 19. Sinclair HK, Bond CM, Stead LF. Community pharmacy personnel interventions for smoking cessation. *Cochrane Database Syst Rev* 2004;**1**:CD003698. http://dx.doi.org/10.1002/14651858.cd003698.pub2
- Todd A, Copeland A, Husband A, Kasim A, Bambra C. The positive pharmacy care law: an area-level analysis of the relationship between community pharmacy distribution, urbanity and social deprivation in England. *BMJ Open* 2014;**4**:e005764. http://dx.doi.org/10.1136/ bmjopen-2014-005764
- 21. NHS Scotland. Better Health, Better Care: Action Plan. Edinburgh: Scottish Government; 2008.
- 22. Pharmaceutical Services Negotiating Committee. *Service Specifications and Resources*. URL: http://psnc.org.uk/service-search-results/?location-of-service=293&type-of-service=387&method-of-commissioning=&funding source=&wqsfsubmit=Filter (accessed 17 June 2015).
- 23. Higgins JPT, Green S. Cochrane Handbook for Systematic Reviews of Interventions Version 5.1.0. The Cochrane Collaboration; 2011.
- 24. Todd A, Moore HJ, Husband AK, Bambra C, Kasim A, Sniehotta FF, *et al.* Community pharmacy interventions for public health priorities: protocol for a systematic review of community pharmacy delivered smoking, alcohol and weight management interventions. *Syst Rev* 2014;**3**:93. http://dx.doi.org/10.1186/2046-4053-3-93
- 25. Moher D, Liberati A, Tetzlaff J, Altman DG, The PRISMA Group. Preferred Reporting Items for Systematic Reviews and Meta-Analyses: the PRISMA Statement. *BMJ* 2009;**339**:b2535. http://dx.doi.org/10.1136/bmj.b2535
- 26. Welch V, Petticrew M, Tugwell P, Moher D, O'Neill J, Waters E, et al. PRISMA-Equity 2012 Extension: reporting guidelines for systematic reviews with a focus on health equity. PLOS Med 2012;9:e1001333. http://dx.doi.org/10.1371/journal.pmed.1001333
- 27. Hoffmann TC, Glasziou PP, Boutron I, Milne R, Perera R, Moher D, *et al.* Better reporting of interventions: template for intervention description and replication (TIDieR) checklist and guide. *BMJ* 2014;**348**:g1687. http://dx.doi.org/10.1136/bmj.g1687
- 28. Cochrane Effective Practice and Organisation of Care (EPOC). What Study Designs Should be Included in an EPOC Review? EPOC Resources for Review Authors. Oslo: Norwegian Knowledge Centre for the Health Services; 2013. URL: http://epoc.cochrane.org/epoc-specific-resources-review-authors (accessed 30 June 2015).
- 29. Hardeman W, Sutton S, Griffin S, Johnston M, White A, Wareham NJ, et al. A causal modelling approach to the development of theory-based behaviour change programmes for trial evaluation. Health Educ Res 2005;20:676–87. http://dx.doi.org/10.1093/her/cyh022
- 30. Egan M, Bambra C, Petticrew M, Whitehead M. Reviewing evidence on complex social interventions: appraising implementation in systematic reviews of the health effects of organisational-level workplace interventions. *J Epidemiol Community Health* 2009;**31**:4–11. http://dx.doi.org/10.1136/jech.2007.071233
- 31. Bambra CL, Hillier-Brown FC, Cairns JM, Kasim A, Moore HJ, Summerbell CD. How effective are interventions at reducing socioeconomic inequalities in obesity among children and adults? Two systematic reviews. *Public Health Res* 2015;**3**(1).
- 32. Michie S, van Stralen M, West R. The behaviour change wheel: a new method for characterising and designing behaviour change interventions. *Implement Sci* 2011;**6**:42. http://dx.doi.org/10.1186/1748-5908-6-42

- 33. Policy Process and Practice. *Public Health: Ethical Issues*. London: Nuffield Council on Bioethics; 2007.
- 34. Effective Public Health Practice Project. Effective Public Health Practice Project Quality Assessment Tool for Quantitative Studies. URL: www.ephpp.ca/tools.html (accessed 30 June 2015).
- 35. Cochrane Public Health Group. *Guidance for Authors*. URL: http://ph.cochrane.org/review-authors (accessed 30 June 2015).
- Bond CM. The MEDMAN study: a randomized controlled trial of community pharmacy-led medicines management for patients with coronary heart disease. Fam Pract 2007;24:189–200. http://dx.doi.org/10.1093/fampra/cml075
- 37. Botomino AR, Bruppacher S, Krahenbuhl S, Hersberger KE. Change of body weight and lifestyle of persons at risk for diabetes after screening and counselling in pharmacies. *Pharm World Sci* 2008;**30**:222–6. http://dx.doi.org/10.1007/s11096-007-9174-3
- 38. Castejon AM, Calderon JL, Perez A, Millar C, McLaughlin-Middlekauff J, Sangasubana N, et al. A community-based pilot study of a diabetes pharmacist intervention in latinos: impact on weight and hemoglobin A1c. *J Health Care Poor Underserved* 2013;**24**(Suppl. 4):48–60. http://dx.doi.org/10.1353/hpu.2014.0003
- 39. Malone M, Alger-Mayer SA. Pharmacist intervention enhances adherence to orlistat therapy. *Ann Pharmacother* 2003;**37**:1598–602. http://dx.doi.org/10.1345/aph.1D183
- 40. Moideen MM, Varghese R, Ramakrishnan P, Dhanapal CK. Patient education for overweight and obese patients on weight reduction in an urban community pharmacy and its outcome. *Res J Pharm Biol Chem Sci* 2011;**2**:392–405.
- 41. Shakeshaft A, Doran C, Petrie D, Breen C, Havard A, Abudeen A, et al. The effectiveness of community action in reducing risky alcohol consumption and harm: a cluster randomised controlled trial. *PLOS Med* 2011;**11**:e1001617. http://dx.doi.org/10.1371/journal.pmed.1001617
- 42. Zillich AJ, Ryan M, Adams A, Yeager B, Farris K. Effectiveness of a pharmacist-based smoking-cessation program and its impact on quality of life. *Pharmacotherapy* 2002;**22**:759–65. http://dx.doi.org/10.1592/phco.22.9.759.34073
- 43. Nieto L. A Comparison of Weight Loss Outcome Across Three Distinct Weight Loss Program Delivery Venues. PhD Thesis. Ann Arbor, MI: TUI University 2011.
- 44. Howard-Pitney B, Killen JD, Fortmann SP. Quitting chew: results from a randomized trial using nicotine patches. *Exp Clin Psychopharmacol* 1999;**7**:362–71. http://dx.doi.org/10.1037/1064-1297. 7.4.362
- 45. Vial RJ, Jones TE, Ruffin RE, Gilbert AL. Smoking cessation program using nicotine patches linking hospital to the community. *J Pharm Pract Res* 2002;**32**:57–62.
- Dhital R, Norman I, Whittlesea C, Murrells T, McCambridge J. The effectiveness of brief alcohol interventions delivered by community pharmacists: randomised controlled trial. *Addiction* 2015;110:1586–94. http://dx.doi.org/10.1111/add.12994
- 47. Kypri K, Mc Cambridge J, Wilson A, Attia J, Sheeran P, Bowe S, *et al.* Effects of Study Design and Allocation on participant behaviour-ESDA: study protocol for a randomized controlled trial. *Trials* 2011;**12**:42.
- 48. Watson MC, Stewart D. Screening and Brief Interventions for Alcohol Misuse Delivered in the Community Pharmacy Setting: A Pilot Study. Aberdeen: Chief Scientist Office; 2011.
- 49. Bauld L, Boyd KA, Briggs AH, Chesterman J, Ferguson J, Judge K, *et al.* One-year outcomes and a cost-effectiveness analysis for smokers accessing group-based and pharmacy-led cessation services. *Nicotine Tob Res* 2011;**13**:135–45. http://dx.doi.org/10.1093/ntr/ntq222

- 50. Bauld L, Chesterman J, Ferguson J, Judge K. A comparison of the effectiveness of group-based and pharmacy-led smoking cessation treatment in Glasgow. *Addiction* 2009;**104**:308–16.
- 51. Boyd KA, Briggs AH. Cost-effectiveness of pharmacy and group behavioural support smoking cessation services in Glasgow. *Addiction* 2009;**104**:317–25.
- 52. Bock BC, Hudmon KS, Christian J, Graham AL, Bock FR. A tailored intervention to support pharmacy-based counseling for smoking cessation. *Nic Tob Res* 2010;**12**:217–25. http://dx.doi.org/10.1093/ntr/ntp197
- 53. Burford O, Jiwa M, Carter O, Parsons R, Hendrie D. Internet-based photoageing within Australian pharmacies to promote smoking cessation: randomized controlled trial. *J Med Internet Res* 2013;**15**:e64.
- 54. Droomers M, Schrijver CT, Mackenbach JP. Educational differences in the intention to stop smoking: explanations based on the Theory of Planned Behaviour. *Eur J Public Health* 2004;**14**:194–8.
- Costello MJ, Sproule B, Victor JC, Leatherdale ST, Zawertailo L, Selby P. Effectiveness of pharmacist counseling combined with nicotine replacement therapy: a pragmatic randomized trial with 6,987 smokers. Cancer Causes Control 2011;22:167–80. http://dx.doi.org/10.1007/s10552-010-9672-9
- 56. Crealey GE, McElnay JC, Maguire TA, O'Neill C. Costs and effects associated with a community pharmacy-based smoking-cessation programme. *Pharmacoeconomics* 1998;**14**:323–33. http://dx.doi.org/10.2165/00019053-199814030-00008
- 57. Hoving C, Mudde AN, Dijk F, de Vries H. Effectiveness of a smoking cessation intervention in Dutch pharmacies and general practices. *Health Educ* 2010;**110**:17–29. http://dx.doi.org/10.1108/09654281011008726
- 58. Maguire TA, McElnay JC, Drummond A. A randomized controlled trial of a smoking cessation intervention based in community pharmacies. *Addiction* 2001;**96**:325–31. http://dx.doi.org/10.1046/j.1360-0443.2001.96232516.x
- 59. Mochizuki M, Hatsugaya M, Rokujoh E, Arita E, Hashiguchi M, Shimizu N, *et al.* [Randomized controlled study on the effectiveness of community pharmacists' advice for smoking cessation by Nicorette evaluation at 3 months after initiation.] *Yakugaku Zasshi* 2004;**124**:989–95. http://dx.doi.org/10.1248/yakushi.124.989
- 60. Sinclair HK, Bond CM, Lennox AS, Silcock J, Winfield AJ, Donnan PT. Training pharmacists and pharmacy assistants in the stage-of-change model of smoking cessation: a randomised controlled trial in Scotland. *Tob Control* 1998;**7**:253–61. http://dx.doi.org/10.1136/tc.7.3.253
- 61. Sinclair HK, Silcock J, Bond CM, Lennox AS, Winfield AJ. The cost-effectiveness of intensive pharmaceutical intervention in assisting people to stop smoking. *Int J Pharm Practice* 1999;**7**:107–12. http://dx.doi.org/10.1111/j.2042-7174.1999.tb00957.x
- 62. Goldberg DN, Hoftman AM, Farinha MF, Marder DC, Tinson-Mitchem L, Burton D, et al. Physician delivery of smoking cessation advice based on the stages-of-change model. *Am J Prev Med* 1994;**10**:267–74.
- 63. Sonderskov J, Olsen J, Sabroe S, Meillier L, Overvad OK. Nicotine patches in smoking cessation: a randomized trial among over-the-counter customers in Denmark. *Am J Epidemiol* 1997;**145**:309–18. http://dx.doi.org/10.1093/oxfordjournals.aje.a009107
- 64. Ahrens RA, Hower M, Best AM. Effects of weight reduction interventions by community pharmacists. *J Am Pharm Assoc* 2003;**43**:583–9. http://dx.doi.org/10.1331/154434503322452210

- 65. Bush J, Langley CA, Patel A, Harvey JE. *Evaluation of the Heart of Birmingham Teaching Primary Care Trust (HoBtPCT) My Choice Weight Management Programme. Final Report 2011.*Birmingham: Aston University; 2011.
- 66. Jolly K, Lewis A, Beach J, Denley J, Adab P, Deeks JJ, et al. Comparison of range of commercial or primary care led weight reduction programmes with minimal intervention control for weight loss in obesity: Lighten Up randomised controlled trial. BMJ 2011;343:1035. http://dx.doi.org/10.1136/bmj.d6500
- 67. Phimarn W, Pianchana P, Limpikanchakovit P, Suranart K, Supapanichsakul S, Narkgoen A, et al. Thai community pharmacist involvement in weight management in primary care to improve patient's outcomes. *Int J Clin Pharm* 2013;**35**:1208–17. http://dx.doi.org/10.1007/s11096-013-9851-3
- 68. Ali M, Schifano F, Robinson P, Phillips G, Doherty L, Melnick P, *et al.* Impact of community pharmacy diabetes monitoring and education programme on diabetes management: a randomized controlled study. *Diabet Med* 2012;**29**:e326–33. http://dx.doi.org/10.1111/j.1464-5491.2012. 03725.x
- 69. Correr CJ, Melchiors AC, Fernandez-Limos F, Pontarolo R. Effects of a pharmacotherapy follow-up in community pharmacies on type 2 diabetes patients in Brazil. *Int J Clin Pharm* 2011;**33**:273–80. http://dx.doi.org/10.1007/s11096-011-9493-2
- 70. Fornos JA, Andres NF, Andres JC, Guerra MM, Egea B. A pharmacotherapy follow-up program in patients with type-2 diabetes in community pharmacies in Spain. *Pharm World Sci* 2006;**28**:65–72. http://dx.doi.org/10.1007/s11096-006-9003-0
- 71. Paulos CP, Akesson Nygren CE, Celedon C, Carcamo CA. Impact of a pharmaceutical care program in a community pharmacy on patients with dyslipidemia. *Ann Pharmacother* 2005;**39**:939–43. http://dx.doi.org/10.1345/aph.1E347
- 72. Zaragoza-Fernandez MP, Gastelurrutia MA, Cardero M, Martinez-Martinez F. Intensive two-month intervention on diet and lifestyle in uncontrolled hypertensive patients in a community pharmacy. *Lat Am J Pharm* 2012;**31**:727–33.
- 73. Sonderskov J, Olsen J, Meillier L, Overvad OK, Sabroe S. [Nicotine patches in smoking cessation: a randomized trial among over-the-counter customers in Denmark.] *Ugeskr Laeger* 1999;**161**:593–7.
- 74. Fornos Perez JA, Guerra Garcia MM, Andres Rodriguez NF, Egea Ibernon B. Evaluacion de un programa de seguimiento farmacoterapeutico a diabeticos tipo 2. *Aten Primaria* 2004;**34**:48–54.
- 75. Scottish Government. *Scottish Index of Multiple Deprivation*. Edinburgh: Scottish Government; 2009. URL: www.scotland.gov.uk/Topics/Statistics/SIMD/SIMDPostcodeLookup (accessed 24 February 2016).
- 76. Carstairs V, Morris R. Deprevation and Health in Scotland. Aberdeen: Aberdeen University; 1991.
- 77. Communities and Local Government. *The English Indices of Deprivation 2010*. London: Department for Communities and Local Government; 2011.
- 78. Shared Intelligence. Evaluation of Drinkaware Resources. London: Shared Intelligence; 2014.
- 79. Gray NJ, Wilson SE, Cook PA, Macridge AJ, Blenkinsopp A, Prescott L, et al. Understanding and Optimising an Identification/Brief Advice (IBA) Service about Alcohol in the Community Pharmacy Setting. Final Report 2012. Liverpool: Liverpool Primary Care Trust; 2012.
- 80. Peterborough City Council. *Peterborough Pharmaceutical Needs Assessment*. 2015. URL: www.peterborough.gov.uk/upload/www.peterborough.gov.uk/healthcare/public-health/Healthcare-PublicHealth-PeterboroughPNA2015.pdf?inline=true (accessed 30 June 2015).

- 81. Boardman H, Lewis M, Trinder P, Rajaratnam G, Croft P. Use of community pharmacies: a population-based survey. *J Public Health* 2005;**27**:254–62. http://dx.doi.org/10.1093/pubmed/fdi032
- 82. Wiedenmayer K, Summers RS, Mckie CA, Gous AGS, Everard M. *Developing Pharmacy Practice*. A Focus on Patient Care. Handbook – 2006 Edition. Geneva: WHO, Department of Medicines Policy and Standards, in collaboration with International Pharmaceutical Federation; 2006.
- 83. Gidman W, Ward P, McGregor L. Understanding public trust in services provided by community pharmacists relative to those provided by general practitioners: a qualitative study. *BMJ Open* 2015;**2**:e000939. http://dx.doi.org/10.1136/bmjopen-2012-000939
- 84. Eades CE, Ferguson JS, O'Carroll RE. Public health in community pharmacy: a systematic review of pharmacist and consumer views. *BMC Public Health* 2011;**11**:582. http://dx.doi.org/10.1186/1471-2458-11-582
- 85. Corelli RL, Kroon LA, Chung EP, Sakamoto LM, Gunderesen B, Fenlon CM, et al. Staterwide evaluation of a tobacco cessation curriculum for pharmacy students. *Prev Med* 2005;**40**:888–95.
- 86. Fiore C, Jaen CR, Baker TB. *Treating Tobacco Use and Dependence: 2008 Update*. Rockville, MD: US Department of Health and Human Services, Public Health Service; 2008.

Appendix 1 Search strategy

MEDLINE (via Ovid)

Searched: May 2014.

Date of search: from inception to May 2014.

Search strategy

	Search term
1	exp Community Pharmacy Services/
2	Pharmacies/
3	exp Pharmacists/
4	exp Pharmacists' Aides/
5	Pharmacy/
6	chemist.tw.
7	(communit\$ adj7 pharmac\$).tw.
8	(office\$ adj7 pharmacy\$).tw.
9	((pharmacy or pharmacist? or pharmacies) adj3 (community or counsel\$ or advice or care)).tw.
10	(pharmacist? adj3 (front line or 'one to one' or face to face)).tw.
11	(pharmacist? or pharmacy or pharmacies).tw.
12	((pharmacist? or pharmacy) adj3 (aide or aides or assistant? or staff)).tw.
13	(Pharmacist? adj2 (care or delivered)).tw.
14	(pharmacist? adj3 (counsel\$ or (patient? adj2 education\$) or led or intervention? or public health or diagnos\$)).tw.
15	or/1–14
16	exp Obesity/
17	exp Body Weight/
18	exp Body Weight Changes/
19	exp Weight Gain/ or exp Weight Loss/
20	(obese or obesity).tw.
21	overweight.tw.
22	weight.tw.
23	diet\$.tw.
24	nutrition\$.tw.
25	(physical\$ adj activ\$).tw.
26	exercise\$.tw.
27	lifestyle\$.tw.
28	(bmi\$ or (body adj mass ind\$)).tw.

#	Search term
29	(waist adj6 circumference\$).tw.
30	((weight adj2 (control or reduction) adj2 (advice or counsel\$ or program\$ or intervention?)) or (weight adj manag\$)).tw.
31	((overweight or obese or obesity) adj4 (Advice or counsel\$ or intervention? or program\$)).tw.
32	or/16–31
33	exp Smoking/ or exp Smoking Cessation/
34	nicotine.tw.
35	cigarette\$.tw.
36	(nicotine replacement therapy or NRT).tw.
37	smoking cessation.tw.
38	smok\$.tw.
39	exp "Tobacco Use Cessation"/
40	exp Smoking Cessation/
41	(smoking cessation or (quit\$ adj2 smok\$)).tw.
42	((reduce or reducing) adj3 ('tobacco use' or cigarette? or smoking or addiction)).tw.
43	or/33-42
44	alcohol.mp.
45	exp Alcohols/
46	exp Alcohol Drinking/
47	exp Alcoholism/
48	exp Drinking Behavior/
49	(drink\$).tw.
50	beer.tw.
51	wine.tw.
52	ethanol.tw.
53	drunk.tw.
54	(addict\$ or (alcohol adj2 (abus\$ or misus\$))).tw.
55	alcohol\$.tw.
56	drunk\$.tw.
57	intoxicat\$.tw.
58	or/44–57
59	32 or 43 or 58
60	(animals not humans).mp.
61	59 not 60
62	15 and 60
63	limit 62 to humans

Appendix 2 Data extraction form

Project details

Author.
Year.
Project name.
Publication type.
Journal Volume (Issue) Pages.
Aims (rationale, theory or goal of the elements essential to the intervention).
Target population(s).
Country.
Intervention description (materials used and procedures).
Start date of project.
End date of project.
Date.
Reviewers initials of data extraction.
Cost to participant, pharmacy, local authority, or other organisation(s).
Throughput – number of participants per time period.
Resources (time, money, staff and equipment).
Theoretical basis/behaviour change techniques used.
Contact details.
Language.
Behaviour-change wheel.
Intervention function.
Behaviour-change wheel.
Policy category.

Nuffield Intervention Ladder code.

Staff training and quality assurance.

Was consistency of intervention measured?

Was the intervention delivered as intended?

Is it likely contamination occurred?

Delivery fidelity

Experience of intervention team.

Project details notes (if required).

Implementation context notes.

Study information

Study Focus.

Smoking/Alcohol Study: Measure of behaviour?

Weight Study: Measure of weight? If no, stop extraction. If yes, add details on measures taken and instruments used (including if validated). If no, stop extraction. If yes, add details on measures taken and instruments used (including if validated).

Setting (should be community pharmacy).

Study Design Type RCT: allocated to different groups using methods that are random.

nRCT: allocated to different groups using methods that are not random.

CBA: observations are made before and after an intervention, both in a group that receives the intervention and in a control group that does not.

Interrupted time series (ITS): observations are made at multiple time points before and after an intervention.

RMS: a ITS study where measurements are made in the same individuals at each time point.

Before-After: must have at least 1 measure before and after (stop extraction, and keep in a pile).

Level of intervention (individual, community, societal).

Approach to targeting inequality (targeted or universal?).

Unit of randomisation/allocation.

Unit of analysis.

Did the intervention deliverers receive any training related to the intervention, and if so, what?

Measure of inequality.

Sex, age, and individual or area-level measures of socioeconomic status (education, income, occupation, social class, deprivation, poverty).

Population details

Population targeted.

Method of sampling (volunteer, random, stratified, etc.).

Ethnicity.

Study design.

Total population (number who could take part/approached).

Time between baseline and follow-ups.

Confounding from attrition/non response explored?

Adjustments?

Intention-to-treat?

Imputation of missing data?

Population details notes (if required).

% female (baseline sample).

Mean age (years) SD Median age (years) range.

Baseline recruitment rate (%).

Baseline sample size.

Final sample size.

Follow-up response rate (%) Sample size of final analysis.

If data are reported in two groups:

If data are reported together:

% female (baseline sample).

Mean age (years) SD Median age (years) range.

Baseline recruitment rate (%).

Baseline sample size.

Final sample size.

Follow-up response rate (%) Sample size of final analysis.

Intervention/Group 1:

% female (baseline sample).

Mean age (years) SD Median age (years) range.

Baseline recruitment rate (%).

Baseline sample size.

Final sample size.

Follow-up response rate (%) Sample size of final analysis.

Control/Group 2:

Outcomes and results

Data collection methods.

Outcomes.

Outcome assessor(s) aware of intervention status?

Participants aware of research question?

Data collection tools valid?

Data collection tools reliable?

Results (evidence of effectiveness).

Acceptability to staff and customers.

Evidence of cost-effectiveness (where applicable).

Set up and running costs.
Funding source and length/security of funding.
Outcomes and results notes (if required).
Stakeholder support.
Sustainability.
Implementation
A) Motivation (Why was the intervention implemented?).
B) Theoretical basis/behaviour change techniques used and staff training and quality assurance.
C) Implementation context Notes.
D) Experience of intervention team (planners/implementers).
E) Consultation and/or collaboration processes.
F) Was the intervention delivered as intended?
G) Sustainability.
H) Stakeholder support.
I) Resources (time, money, staff and equipment).
J) Differential effects.
Implementation score.

Appendix 3 Quality assessment tool

Component ratings

(A) Selection bias

(Q1) Are the individuals selected to participate in the study likely to be representative of the target population?

Very likely Somewhat likely Not likely Can't tell

(Q2) What percentage of selected individuals agreed to participate?

80–100% agreement 60–79% agreement < 60% agreement Not applicable Can't tell

RATE THIS SECTION	STRONG	MODERATE	WEAK
See dictionary	1	2	3

(B) Study design

Indicate the study design

Randomized controlled trial
Controlled clinical trial
Cohort analytic (two group pre + post)
Case-control
Cohort (one group pre + post (before and after))
Interrupted time series
Other specify ______
Can't tell

Was the study described as randomized? If NO, go to Component C.

No Yes

If Yes, was the method of randomization described? (See dictionary)

No Yes

If Yes, was the method appropriate? (See dictionary)

No Yes

RATE THIS SECTION	STRONG	MODERATE	WEAK
See dictionary	1	2	3

(C) Confounders

(Q1) Were there important differences between groups prior to the intervention?

Yes

Nο

Can't tell

The following are examples of confounders:

Race

Sex

Marital status/family

Age

SES (income or class)

Education

Health status

Pre-intervention score on outcome measure

(Q2) If yes, indicate the percentage of relevant confounders that were controlled (either in the design (e.g. stratification, matching) or analysis)?

80-100% (most)

60-79% (some)

< 60% (few or none)

Can't tell

RATE THIS SECTION	STRONG	MODERATE	WEAK
See dictionary	1	2	3

(D) Blinding

(Q1) Was (were) the outcome assessor(s) aware of the intervention or exposure status of participants?

Yes

No

Can't tell

(Q2) Were the study participants aware of the research question?

Yes

No

Can't tell

RATE THIS SECTION	STRONG	MODERATE	WEAK
See dictionary	1	2	3

(E) Data collection methods

(Q1) Were data collection tools shown to be valid?

Yes

No

Can't tell

(Q2) Were data collection tools shown to be reliable?

Yes

No

Can't tell

RATE THIS SECTION	STRONG	MODERATE	WEAK
See dictionary	1	2	3

(F) Withdrawals and drop-outs

(Q1) Were withdrawals and drop-outs reported in terms of numbers and/or reasons per group?

Yes

No

Can't tell

Not applicable (i.e. one time surveys or interviews)

(Q2) Indicate the percentage of participants completing the study. (If the percentage differs by groups, record the lowest.)

80-100%

60-79%

< 60%

Can't tell

Not applicable (i.e. retrospective case-control)

RATE THIS SECTION		STRONG	MODERATE	WEAK
See dictionary	1	2	3	Not applicable

(G) Intervention integrity

(Q1) What percentage of participants received the allocated intervention or exposure of interest?

80-100%

60-79%

< 60%

Can't tell

(Q2) Was the consistency of the intervention measured?

Yes

No

Can't tell

(Q3) Is it likely that subjects received an unintended intervention (contamination or cointervention) that may influence the results?

Yes

No

Can't tell

(H) Analyses

(Q1) Indicate the unit of allocation (circle one).

Community organization/institution practice/office individual

(Q2) Indicate the unit of analysis (circle one).

Community organization/institution practice/office individual

(Q3) Are the statistical methods appropriate for the study design?

Yes

No

Can't tell

(Q4) Is the analysis performed by intervention allocation status (i.e. intention to treat) rather than the actual intervention received?

Yes

No

Can't tell

Global rating

Component ratings

Please transcribe the information from the grey boxes on pages 1–4 onto this page. See dictionary on how to rate this section. A	SELECTION BIAS	STRONG	MODERATE	WEAK
1		2	3	3
В	STUDY DESIGN	STRONG	MODERATE	WEAK
1		2	3	3
С	CONFOUNDERS	STRONG	MODERATE	WEAK
1		2	3	3
	DUNDING	STRONG	MODERATE	10/5 01/
D	BLINDING	STRONG	MODERATE	WEAK
1	BLINDING	2	3	
1 E	DATA COLLECTION METHOD			
1		2	3	WEAK
1		2 STRONG	MODERATE	WEAK

Appendix 4 List of included studies

 B_old type indicates main study paper in cases of multiple study papers.

Ahrens RA, Hower M, Best AM. Effects of weight reduction interventions by community pharmacists. J Am Pharm Assoc 2003;**43**:583–9.

Ali M, Schifano F, Robinson P, Phillips G, Doherty L, Melnick P, et al. Impact of community pharmacy diabetes monitoring and education programme on diabetes management: a randomised controlled study. *Diabet Med* 2012;**29**:e326–33.

Bauld L, Boyd KA, Briggs AH, Chesterman J, Ferguson J, Judge K, *et al.* One-year outcomes and a cost-effectiveness analysis for smokers accessing group-based and pharmacy-led cessation services. *Nicotine Tob Res* 2011;13:135–45.

Bauld L, Chesterman J, Ferguson J, Judge K. A comparison of the effectiveness of group-based and pharmacy-led smoking cessation treatment in Glasgow. *Addiction* 2009;**104**:308–16.

Boyd KA, Briggs AH. Cost-effectiveness of pharmacy and group behavioural support smoking cessation services in Glasgow. *Addiction* 2009;**104**:317–25.

Bock BC, Hudmon KS, Christian J, Graham AL, Bock FR. A tailored intervention to support pharmacy-based counseling for smoking cessation. *Nicotine Tob Res* 2010;**12**:217–25.

Burford O, Jiwa M, Carter O, Parsons R, Hendrie D. Internet-based photoageing within Australian pharmacies to promote smoking cessation: randomised controlled trial. *J Med Internet Res* 2013;**15**:e64. Bush J, Langley CA, Patel A, Harvey JE. *Evaluation of the Heart of Birmingham Teaching Primary Care Trust (HoBtPCT) My Choice Weight Management Programme. Final Report.* Birmingham: Aston University; 2011. Correr CJ, Melchiors AC, Fernandez-Limos F, Pontarolo R. Effects of a pharmacotherapy follow-up in community pharmacies on type 2 diabetes patients in Brazil. *Int J Clin Pharm* 2011;**33**:273–280. Costello MJ, Sproule B, Victor JC, Leatherdale ST, Zawertailo L, Selby P. Effectiveness of pharmacist counseling combined with nicotine replacement therapy: a pragmatic randomised trial with 6,987 smokers. *Cancer Causes Control* 2011;**22**:167–80.

Crealey GE, McElnay JC, Maguire TA, O'Neill C. Costs and effects associated with a community pharmacy-based smoking-cessation programme. *Pharmacoeconomics* 1998;14:323–33.

Dhital R, Norman I, Whittlesea C, Murrells T, McCambridge J. The effectiveness of brief alcohol interventions delivered by community pharmacists: randomised controlled trial. *Addiction* 2015;**110**:1586–94.

Fornos JA, Andres NF, Andres JC, Guerra MM, Egea B. A pharmacotherapy follow-up program in patients with type-2 diabetes in community pharmacies in Spain. *Pharm World Sci* 2006;**28**:65–72.

Fornos Perez JA, Guerra Garcia MM, Andres Rodriguez NF, Egea Ibernon B. Evaluacion de un programa de seguimiento farmacoterapeutico a diabeticos tipo 2. *Aten Primaria* 2004;**34**:48–54.

Hoving C, Mudde AN, Dijk F, de Vries H. Effectiveness of a smoking cessation intervention in Dutch pharmacies and general practices. *Health Educ* 2010;**110**:17–29.

Howard-Pitney B, Killen JD, Fortmann SP. Quitting chew: results from a randomised trial using nicotine patches. *Experi Clin Psychopharmacol* 1999;**7**:362–71.

Jolly K, Lewis A, Beach J, Denley J, Adab P, Deeks JJ, et al. Comparison of range of commercial or primary care led weight reduction programmes with minimal intervention control for weight loss in obesity: Lighten Up randomised controlled trial. *BMJ* 2011;**343**:1035.

Maguire TA, McElnay JC, Drummond A. A randomised controlled trial of a smoking cessation intervention based in community pharmacies. *Addiction* 2001;**96**:325–31.

Malone M, Alger-Mayer SA. Pharmacist intervention enhances adherence to orlistat therapy. *Ann Pharmacother* 2003;**37**:1598–602.

Mochizuki M, Hatsugaya M, Rokujoh E, Arita E, Hashiguchi M, Shimizu N, et al. [Randomised controlled study on the effectiveness of community pharmacists' advice for smoking cessation by Nicorette – evaluation at 3 months after initiation.] Yakugaku Zasshi 2004;124:989–95.

Paulos CP, Akesson Nygren CE, Celedon C, Carcamo CA. Impact of a pharmaceutical care program in a community pharmacy on patients with dyslipidemia. *Ann Pharmacother* 2005;39:939–43.

Phimarn W, Pianchana P, Limpikanchakovit P, Suranart K, Supapanichsakul S, Narkgoen A, *et al.* Thai community pharmacist involvement in weight management in primary care to improve patient's outcomes. *Int J Clin Pharm* 2013;**35**:1208–17.

Sinclair HK, Bond CM, Lennox AS, Silcock J, Winfield AJ, Donnan PT. Training pharmacists and pharmacy assistants in the stage-of-change model of smoking cessation: a randomised controlled trial in Scotland. *Tob Control* 1998;**7**:253–61.

Sinclair HK, Silcock J, Bond CM, Lennox AS, Winfield AJ. The cost-effectiveness of intensive pharmaceutical intervention in assisting people to stop smoking. *Int J Pharm Prac* 1999;**7**:107–12.

Sonderskov J, Olsen J, Sabroe S, Meillier L, Overvad OK. Nicotine patches in smoking cessation: a randomised trial among over-the-counter customers in Denmark. *Am J Epidemiol* 1997;**145**:309–18. Sonderskov J, Olsen J, Meillier L, Overvad OK, Sabroe S. [Nicotine patches in smoking cessation: a randomized trial among over-the-counter customers in Denmark.] *Ugeskr Laeger* 1999;**161**:593–7. Vial RJ, Jones TE, Ruffin RE, Gilbert AL. Smoking cessation program using nicotine patches linking hospital to the community. *J Pharm Prac Res* 2002;**32**:57–62.

Watson MC, Stewart D. Screening and Brief Interventions for Alcohol Misuse Delivered in the Community Pharmacy Setting: A Pilot Study. Aberdeen: Chief Scientist Office; 2011.

Zaragoza-Fernandez MP, Gastelurrutia MA, Cardero M, Martinez-Martinez F. Intensive 2-month intervention on diet and lifestyle in uncontrolled hypertensive patients in a community pharmacy. *Lat Am J Pharm* 2012;**31**:727–33.

Appendix 5 List of ongoing studies

Zillich AJ, Corelli RL, Zbikowski SM, Magnusson LB, Fenlon CM, Prokhorov AV, et al. A randomized trial evaluating 2 approaches for promoting pharmacy-based referrals to the tobacco quit line: methods and baseline findings. Res Soc Admin Pharm 2013;9:27–36.

Taskila T, Macaskill S, Coleman T, Etter JF, Patel M, Clarke S, et al. A randomised trial of nicotine assisted reduction to stop in pharmacies – the RedPharm study. BMC Public Health 2012;**12**:182.

Petroni V, Serracino-Inglott A, Zarb-Adami M, Azzopardi LM. Pharmaceutical services in lifestyle modifications: overweight and obesity. *Int J Clin Pharm* 2013;**2**:897.

Appendix 6 List of excluded studies

Reference	Reason for exclusion
Bond C. The MEDMAN study: a randomized controlled trial of community pharmacy-led medicines management for patients with coronary heart disease. Fam Prac 2007; 24 :189–200	0
Botomino A, Bruppacher R, Krahenbuhl S, Hersberger KE. Change of body weight and lifestyle of persons at risk for diabetes after screening and counselling in pharmacies. <i>Pharm World Sci</i> 2008; 30 :222–6	D (x-sect)
Castejon AM, Calderon JL, Perez A, Millar C, McLaughlin-Middlekauff J, Sangasubana N, et al. A community-based pilot study of a diabetes pharmacist intervention in Latinos: impact on weight and hemoglobin A1c. J Health Care Poor Underserved 2013;24(Suppl. 4):48–60	S
Dent LA, Harris KJ, Noonan CW. Randomized trial assessing the effectiveness of a pharmacist-delivered program for smoking cessation. <i>Ann Pharmacother</i> 2009; 43 :194–201	S
Dent LA, Scott JG, Lewis E. Pharmacist-managed tobacco cessation program in Veterans Health Administration community-based outpatient clinic. <i>J Am Pharm Assoc</i> 2004; 44 :700–14	S
Doescher MP, Whinston MA, Goo A, Cummings D, Huntington J, Saver BG. Pilot study of enhanced tobacco-cessation services coverage for low-income smokers. <i>Nicotine Tob Res</i> 2002; 4 (Suppl.1):S19–24	D
Doucette WR, Witry MJ, Farris KB, McDonough RP. Community pharmacist-provided extended diabetes care. <i>Ann Pharmacother</i> 2009; 435 :882–9	0
Fer T, Bluml BM, Ellis WM, Schaller CW, Garrett DG. The Diabetes Ten City Challenge: interim clinical and humanistic outcomes of a multisite community pharmacy diabetes care program. <i>J Am Pharm Assoc</i> 2008; 48 :181–90	D
Fuller JM, Wong KK, Krass I, Grunstein R, Saini B. Sleep disorders screening, sleep health awareness, and patient follow-up by community pharmacists in Australia. <i>Patient Educ Couns</i> 2011; 83 :325–35	D
Hammad EA, Yasein N, Tahaineh L, Albsoul-Younes AM. A randomized controlled trial to assess pharmacist-physician collaborative practice in the management of metabolic syndrome in a university medical clinic in Jordan. <i>J Manag Care Pharm</i> 2011; 17 :295–303	S
Jacobs M, Sherry PS, Taylor LM, Amato M, Tataronis GR, Cushing G. Pharmacist assisted medication program enhancing the regulation of diabetes (PAMPERED) study. <i>J Am Pharm Assoc</i> 2012; 52 :613–21	S
Jarab AS, Alqudah SG, Mukattash TL, Shattat G, Al-Qirim T. Randomized controlled trial of clinical pharmacy management of patients with type 2 diabetes in an outpatient diabetes clinic in Jordan. <i>J Manag Care Pharm</i> 2012; 18 :516–26	S
John EJ, Vavra T, Farris K, Currie J, Doucette W, Button-Neumann B, et al. Workplace-based cardiovascular risk management by community pharmacists: impact on blood pressure, lipid levels, and weight. Pharmacotherapy 2006; 26 :1511–17	S
Kellow N. Evaluation of a rural community pharmacy-based Waist Management Project: bringing the program to the people. <i>Aus J Prim Health Interchange</i> 2011; 17 :16–22	D
Kennedy DT, Giles JT, Chang ZG, Small RE, Edwards JH. Results of a smoking cessation clinic in community pharmacy practice. <i>J Am Pharm Assoc</i> 2002; 42 :51–6	D
Khan N, Anderson JR, Du J, Tinker D, Bachyrycz AM, Namdar R. Smoking cessation and its predictors: results from a community-based pharmacy tobacco cessation program in New Mexico. <i>Ann Pharmacother</i> 2012; 46 :1198–204	D
Lalonde L, O'Connor AM, Duguay P, Brassard J, Drake E, Grover SA. Evaluation of a decision aid and a personal risk profile in community pharmacy for patients considering options to improve cardiovascular health: the OPTIONS pilot study. <i>Int J Pharm Prac</i> 2006; 14 :51–62	0
Lenz TL, Monaghan MS. Implementing lifestyle medicine with medication therapy management services to improve patient-centered health care. <i>J Am Pharm Assoc</i> 2011; 51 :84–188	D
Lloyd KB, Thrower MR, Walters NB, Krueger KP, Stamm PL, Evans RL. Implementation of a weight management pharmaceutical care service. <i>Ann Pharmacother</i> 2007; 41 :185–92	D, S
McEwen A, West R, McRobbie H. Effectiveness of specialist group treatment for smoking cessation vs. one-to-one treatment in primary care. <i>Addict Behav</i> 2006; 3 :1650–60	I, S

Reference	Reason for exclusion
McNamara KP, O'Reilly SL, Dunbar JA, Bailey MJ, George J, Peterson GM, et al. A pilot study evaluating multiple risk factor interventions by community pharmacists to prevent cardiovascular disease: the PAART CVD pilot project. <i>Ann Pharmacother</i> 2012; 46 :183–91	D
Moideen MM, Varghese R, Ramakrishnan P, Dhanapal CK. Patient education for overweight and obese patients on weight reduction in an urban community pharmacy and its outcome. <i>Res J Pharm Biol Chem Sci</i> 2011; 2 :392–405	D
Morello CM, Zadvorny EB, Cording MA, Suemoto RT, Skog J, Harari A. Development and clinical outcomes of pharmacist-managed diabetes care clinics. <i>Am J Health Syst Pharm</i> 2006; 63 :1325–31	S
Nieto L. A Comparison of Weight Loss Outcome Across Three Distinct Weight Loss Program Delivery Venues. PhD Thesis. Ann Arbor, MI: TUI University 2011	1
Nishita C, Cardazone G, Uehara DL, Tom T. Empowered diabetes management: life coaching and pharmacist counseling for employed adults with diabetes. <i>Health Educ Behav</i> 2013; 40 :581–91	1
O'Neal KS, Crosby KM. Patients' perceptions of a pharmacist-managed weight management clinic in a community setting. <i>Res Soc Admin Pharm</i> 2013; 9 :129–36	D (x-sect)
Oyetayo OO, James C, Martinez A, Roberson K, Talbert RL. The Hispanic Diabetes Management Program: impact of community pharmacists on clinical outcomes. <i>J Am Pharm Assoc</i> 2011; 51 :623–6	D
Paterson N, Wiest H, Fiscus L. Our success with a single-visit smoking cessation intervention. <i>J Fam Prac</i> 2013; 62 :334–6	S
Patwardhan PD, Chewning BA. Effectiveness of intervention to implement tobacco cessation counseling in community chain pharmacies. <i>J Am Pharm Assoc</i> 2012; 52 :507–14	0
Prokhorov AV, Hudmon KS, Marani S, Foxhall L, Ford KH, Luca NS, et al. Engaging physicians and pharmacists in providing smoking cessation counseling. <i>Arch Int Med</i> 2010; 170 :1640–6	D (x-sect)
Roth MT, Westman EC. Use of bupropion SR in a pharmacist-managed outpatient smoking-cessation program. <i>Pharmacotherapy</i> 2001; 21 :636–41	S
Scott A, Tinelli M, Bond C. Costs of a community pharmacist-led medicines management service for patients with coronary heart disease in England: healthcare system and patient perspectives. <i>Pharmacoeconomics</i> 2007; 25 :397–411	Ο
Scott DM, Boyd ST, Stephan M, Augustine SC, Reardon TP. Outcomes of pharmacist-managed diabetes care services in a community health center. <i>Am J Health Syst Pharm</i> 2006; 63 :2116–22	S
Shakeshaft A, Doran C, Petrie D, Breen C, Havard A, Abudeen A, et al. The effectiveness of community action in reducing risky alcohol consumption and harm: a cluster randomised controlled trial. <i>PLOS Med</i> 2014; 11 :e1001617	Ο
Smith MD, McGhan WF, Lauger G. Pharmacist counseling and outcomes of smoking cessation. <i>Am Pharm</i> 1995; 35 :20–9	D
Thavorn K, Chaiyakunapruk N. A cost-effectiveness analysis of a community pharmacist-based smoking cessation programme in Thailand. <i>Tob Control</i> 2008; 17 :177–82	0
Tobari H, Arimoto A, Shimojo N, Yuhara K, Noda H, Yamagishi K, <i>et al.</i> Physician–pharmacist cooperation program for blood pressure control in patients with hypertension: a randomized-controlled trial. <i>Am J Hypertens</i> 2010; 23 :1144–52	S
Tran MT, Holdford DA, Kennedy DT, Small RE. Modeling the cost-effectiveness of a smoking-cessation program in a community pharmacy practice. <i>Pharmacotherapy</i> 2012; 22 :1623–31	D
Wollner S, Blackburn D, Spellman K, Khaodhiar L, Blackburn GL. Weight loss programs in convenient care clinics: a prospective cohort study. <i>Am J Health Promot</i> 2010; 25 :26–9	D
Zillich AJ, Ryan M, Adams A, Yeager B, Farris K. Effectiveness of a pharmacist-based smoking-cessation program and its impact on quality of life. <i>Pharmacotherapy</i> 2002; 22 :759–65	D
Distudy design (not controlled): Lintervention not led by pharmacist or wider pharmacy team: O outcomes (no rolovant

D, study design (not controlled); I, intervention not led by pharmacist or wider pharmacy team; O, outcomes (no relevant outcomes); S, setting (not set in community pharmacy), x-sect, cross-sectional.

Appendix 7 List of uncontrolled before-and-after studies

Anderson C, Mair A. Pro-change adult smokers program: Northumberland pilot. *Int J Pharm Prac* 2002;**10**:281–7.

Barbero Gonzalez JA, Quintas Rodríguez AM, Camacho JE. [Smoking cessation program from community pharmacy.] *Aten Primaria* 2000;**26**:693–6.

Boardman H, Avery A. Effectiveness of a community pharmacy weight management programme and its impact on blood pressure and waist circumference. *Int J Pharm Prac* 2012;**20**:56.

Ceric J. [Pharmacy project: education of overweight persons.] *Farmaceutski Glasnik* 2009;**65**:543–44. Chang F, Gupta N, Smith L, Stringer D. Pilot community pharmacy-based diabetes program using health coaching principles. *Can Pharm J* 2012;**145**:S29.

Counterweight Project Team. The implementation of the Counterweight Programme in Scotland, UK. *Fam Prac* 2012;**29**(Suppl. 1):i139–44.

Didonato K, May J. The impact of wellness screening and monitoring services provided in a community pharmacy. *J Am Pharm Assoc* 2011;**51**:281.

Doescher MA, Whinston MA, Goo A, Cummings D, Huntington J, Saver BG. Pilot study of enhanced tobacco-cessation services coverage for low-income smokers. *Nicotine Tob Res* 2002;**4**(Suppl. 1):S19–24. D'Silva J, Schillo BA, Sandman NR, Leonard TL, Boyle RG. Evaluation of a tailored approach for tobacco dependence treatment for American Indians. *Am J Health Promot* 2011;**25**(Suppl. 5):S66–9.

Fera T, Bluml BM, Ellis WM, Schaller CW, Garrett DG. The Diabetes Ten City Challenge: interim clinical and humanistic outcomes of a multisite community pharmacy diabetes care program. *J Am Pharm Assoc* 2008;**48**:181–90.

Fitzgerald N, McCaig DJ, Watson H, Thomson D, Stewart DC. Development, implementation and evaluation of a pilot project to deliver interventions on alcohol issues in community pharmacies. *Int J Pharm Pract* 2008;**16**:17–22.

Fuller JM, Wong KK, Krass I, Grunstein R, Saini B. Sleep disorders screening, sleep health awareness, and patient follow-up by community pharmacists in Australia. *Patient Educ Couns* 2011;**83**:325–35.

Gschwend P, Steffen T, Hersberger K, Ackermann-Liebrich U. [Smoking cessation in pharmacies – evaluation of the smoking cessation campaign 'Tobacco Adieu!' among pharmacists in Basle.] *Sozial- und Praventivmedizin* 1999;**44**:14–21.

Hertz S, Wichman K. Clinical tobacco intervention: a pilot project to assess the feasibility of pharmacists providing smoking cessation intervention. *Can Pharm J* 2002;**135**:24–9.

Hodges L, Gilbert H, Sutton S. Using computer-tailored smoking-cessation advice in community pharmacy: a feasibility study. *Int J Pharm Prac* 2009;**17**:365–8.

Hussein S, Mukherjee K, Bowden B. Evaluating the effectiveness of a pharmacist-provided smoking cessation program at a multisite, multispecialty medical group. *J Am Pharm Assoc* 2011;**51**:284. Isacson D, Bingefors C, Ribohn M. Quit smoking at the pharmacy – an evaluation of a smoking cessation

programme in Sweden. *J Soc Admin Pharm* 1998;**15**:164–73.

Jackson M, Gaspic-Piskoric M, Cimino S. Description of a Canadian employer-sponsored smoking cessation program utilizing community pharmacy-based cognitive services. *Can Pharm J* 2008;**141**:234–40.

Jansen I, Keizers S. [Evaluation of a smoking cessation intervention in a community pharmacy.] *Pharmaceut Week Wetenschappel Plat* 2014;**149**:26–31.

Kellow N. Evaluation of a rural community pharmacy-based waist management project: bringing the program to the people. *Aus J Prim Health Interchange* 2011;**17**:16–22.

Kennedy DT, Giles JT, Chang ZG, Small RE, Edwards JH. Results of a smoking cessation clinic in community pharmacy practice. *J Am Pharm Assoc* 2002;**42**:51–6.

Kennedy DT, Small RE. Development and implementation of a smoking cessation clinic in community pharmacy practice. *J Am Pharm Assoc* 2002;**42**:83–92.

Khan N, Anderson JR, Du J, Tinker D, Bachyrycz AM, Namdar R. [Smoking cessation and its predictors: results from a community-based pharmacy tobacco cessation program in New Mexico.] *Ann Pharmacother* 2012;**46**:1198–204.

Khan NS, Norman IJ, Dhital R, McCrone P, Milligan P, Whittlesea CM. Alcohol brief intervention in community pharmacies: a feasibility study of outcomes and customer experiences. *Int J Clin Pharm* 2013;**35**:1178–87.

Kirby J, Frede S, Berry E, Heaton PC. The role of community pharmacy disease management programs in a value-based insurance design: results from Kroger pharmacy coaching programs. *J Manag Care Pharm* 2012;**18**:559.

Kjaer NT, Evald T, Rasmussen M, Juhl HH, Mosbech H, Olsen KR. The effectiveness of nationally implemented smoking interventions in Denmark. *Prevent Med* 2007;**45**:12–14.

Lenz TL, Monaghan MS. Implementing lifestyle medicine with medication therapy management services to improve patient-centered health care. *J Am Pharm Assoc* 2011;**51**:184–8.

Lloyd KB, Thrower MR, Walters NB, Krueger KP, Stamm PL, Evans RL. Implementation of a weight management pharmaceutical care service. *Ann Pharmacother* 2007;**41**:185–92.

Madison N, Ray L, Roberts D, Snyder M. The impact of a grocery store pharmacy-based fitness, nutrition, and weight loss program on patient-centred outcomes. *J Am Pharm Assoc* 2012;**52**:255.

McNamara KP, O'Reilly SL, Dunbar JA, Bailey MJ, George J, Peterson GM, *et al.* A pilot study evaluating multiple risk factor interventions by community pharmacists to prevent cardiovascular disease: the PAART CVD pilot project. *Ann Pharmacother* 2012;**46**:183–91.

Mistry AD, Lee KW, Machado MR. Developing a weight management program in a community setting. *J Pharm Technol* 2011;**27**:229–38.

Moideen MM, Varghese R, Ramakrishnan P, Dhanapal CK. Patient education for overweight and obese patients on weight reduction in an urban community pharmacy and its outcome. *Res J Pharma Biol Chem Sci* 2011;**2**:392–405.

Morrison D, McLoone P, Brosnahan N, McCombie L, Smith A, Gordon J. A community pharmacy weight management programme: an evaluation of effectiveness. *BMC Public Health* 2013;**13**:282.

Muller-Ehmsen J, Braun D, Schneider T, Pfister R, Worm N, Wielckens K, et al. Decreased number of circulating progenitor cells in obesity: beneficial effects of weight reduction. Eur Heart J 2008;**29**:1560–8. Munarini E, Marabelli C, Marmotti A, Gardiner A, Invernizzi G, Mazza R, et al. Antismoking centers in Milan's communal pharmacies: analysis of the 2010–2011 campaign. Tumori 2013;**99**:578–82.

Novak MC, Mrhar A. [Community pharmacists' contribution to overweight management.] *Farmacevtski Vestnik* 2010;**61**:117–21.

Oyetayo OO, James C, Martinez A, Roberson K, Talbert RL. The Hispanic diabetes management program: impact of community pharmacists on clinical outcomes. *J Am Pharm Assoc* 2011;**51**:623–6.

Ozkan M, Ozcelikay G. [The role of community pharmacists on the lifestyle of diabetic patients.] *Turk J Pharma Sci* 2012;**9**:231–40.

Paluck EC, McCormack JP, Ensom MH, Levine M, Soon JA, Fielding DW. Outcomes of bupropion therapy for smoking cessation during routine clinical use. *Ann Pharmacother* 2006;**40**:185–90.

Poder N, Perusco A, Hua M. Subsidised nicotine replacement therapy in a community pharmacy setting. *Health Promot J Aus* 2005;**16**:151–4.

Sanchez-Benito JL, Pontes Torrado Y, Gonzales Rodriguez A. [Weight loss intervention has achieved a significant decrease of blood pressure and cholesterol.] *Clin Invest Arterioscler* 2012;**24**:241–9.

Sansgiry SS, Agrawal RN, Patel H, Mhatre SK, Hayes JD, Robertson K, *et al.* Community pharmacists' impact on an employer-initiated diabetes disease management program. *J Pharm Technol* 2012;**28**:68–74.

Schwartz SM, Bansal VP, Hale C, Rossi M, Engle JP. Compliance, behavior change, and weight loss with orlistat in an over-the-counter setting. *Obesity* 2008;**16**:623–9.

Smith MD, McGhan WF, Lauger G. Pharmacist counseling and outcomes of smoking cessation. *Am Pharm* 1995;**35**:20–9.

Spittles J, Valdez G, Ashley J, Cervantes J, Montemayor D, Pope N. Effect of a community pharmacist-led walking club-based intervention on weight management, obesity, and various health conditions. *J Am Pharm Assoc* 2012;**52**:254. Taylor J, Semchuk W, Neubauer S, Kuz G. Patient satisfaction with a smoking cessation program in community pharmacies. *Can Pharm J* 2003;**136**:30–4.

Thomas D, Leckbee G, Pope N, Montemayor D, Ashley J, Cervantes J. Assessment of community pharmacist intervention to improve outcomes in smoking cessation using a behavioral and pharmacotherapy approach. *J Am Pharm Assoc* 2012;**52**:247.

Tominz R, Vegliach A, Poropat C, Zamboni V, Bovenzi M. [Smoking cessation with the help of community pharmacists.] *Epidemiol Prevent* 2010;**34**:73–9.

Toubro S, Dahlager L, Hermansen L, Herborg H, Astrup AV. [Dietary guidelines on obesity at Danish pharmacies. Results of a 12-week course with a 1-year follow-up. Research Group on Human Nutrition, Frederiksberg.] *Ugeskr Laeger* 1999;**161**:5308–13.

Tran MT, Holdford DA, Kennedy DT, Small RE. Modeling the cost-effectiveness of a smoking-cessation program in a community pharmacy practice. *Pharmacotherapy* 2002;**22**:1623–31.

Villalon M, Cutillas L, Martinez-Martinez F, Lopez-Garcia De La Serrana H, Oliveras-Lopez MJ, Samaniego-Sanchez C. [Community pharmacy: a tool to determine the Mediterranean diet level of adherence of the population.] *Ars Pharmaceutica* 2012;**53**:19–25.

Wick M, Ackermann-Liebrich U, Bugnon O, Cerise C. [Evaluation of the Swiss Society of Pharmacists' campaign 'Future Non-Smoker'.] *Sozial- und Praventivmedizin* 2000;**45**:73–84.

Wollner S, Blackburn D, Spellman K, Khaodhiar L, Blackburn GL. Applied research brief: weight control: weight loss programs in convenient care clinics: a prospective cohort study. *Am J Health Promot* 2010;**25**:26–9.

Zillich AJ, Ryan M, Adams A, Yeager B, Farris K. Effectiveness of a pharmacist-based smoking-cessation program and its impact on quality of life. *Pharmacotherapy* 2002;**22**:759–65.

Appendix 8 Behaviour change

	Behaviour change strategy used, and theoretical basis, of intervention delivered in a community pharmacy setting, where reported. Plus same information reported for the comparison group(s) (active and/or non-active	Behaviour Change Wh		Nuffield Intervention
Study Alcohol	control)	Intervention function	Policy category	Ladder code
Dhital <i>et al.</i> , 2015 ⁴⁶	Brief alcohol intervention that was not motivational interviewing, but rather followed a structured protocol influenced by the motivational interviewing approach delivered in a 10-minute discussion; included reflection and encouraged self-directed behaviour change; feedback of the AUDIT score was also given Comparison group: a leaflet-only control	Education, enablement	Service provision	Enable choice
Watson and Stewart, 2011 ⁴⁸	Brief alcohol intervention based on motivational interviewing Comparison group: a general lifestyle leaflet control	Enablement, education	Service provision	Enable choice
Smoking cessati	on			
Bauld <i>et al.</i> , 2011 ⁴⁹ Bauld <i>et al.</i> , 2009 ⁵⁰ Boyd <i>et al.</i> , 2009 ⁵¹	12 weeks of medium- intensity behavioural counselling Comparison group: Maudsley hospital model of 7 weeks of intense group-based behavioural support (not delivered in a pharmacy setting, and delivered by an 'advisor')	Education, enablement	Service provision	Enable choice

	Behaviour change	Behaviour Change Wh	eel	
Study	strategy used, and theoretical basis, of intervention delivered in a community pharmacy setting, where reported. Plus same information reported for the comparison group(s) (active and/or non-active control)	Intervention function	Policy category	Nuffield Intervention Ladder code
Bock <i>et al.</i> , 2010 ⁵²	All counselling approaches are aligned with the 5 A's framework (ask, assess, advise, assist, arrange follow-up) which includes counselling on motivational issues. Pharmacists deliver counselling, supported by EQ. EQ is a software system that provides individually tailored feedback to patients who smoke cigarettes, and matches reports for the pharmacist to help guide cessation counselling. Contents of the tailored feedback address the domains of motivation, decisional making (pros and cons of quitting smoking) and perceived barriers to quitting, smoking triggers/ cues, nicotine dependence and effective smoking cessation medications. The tailored feedback also addresses the relationship between quitting smoking and the experience of potential negative affect and/or depressive symptoms Comparison group: two intervention groups included the same counselling approaches (EQ); difference was ± free nicotine patches. The observation-only control	For either intervention groups vs. control: education, enablement	Service provision	For EQ vs. control: enable choice For EQ + patches vs. EQ or control: guide choice – incentives (nicotine patches were provided free as part of the intervention)
Burford <i>et al.</i> , 2013 ⁵³	group included no counselling The intervention group participants were digitally photoaged by using the internet-based APRIL face ageing software so they could preview images of themselves as a lifelong smoker and as a non-smoker Comparison group: both the intervention and control groups received 'standardised smoking cessation advice' from the pharmacist	Education, enablement, persuasion	Service provision	Enable choice

	Behaviour change		eel	
Study	strategy used, and theoretical basis, of intervention delivered in a community pharmacy setting, where reported. Plus same information reported for the comparison group(s) (active and/or non-active control)	Intervention function	Policy category	Nuffield Intervention Ladder code
Costello <i>et al.</i> ,	Comparison of two interventions that used	Both intervention groups: education,	Service provision	Both intervention groups: guide choice –
2011	the same behavioural counselling strategy. The pharmacists used the '5-A' model for brief behavioural counselling (see Bock <i>et al.</i> 2010 ⁵²)	enablement, incentivisation		incentives (NRT was free as part of the intervention)
	Comparison group: one intervention used one session and the other used three sessions of the behavioural counselling			
Crealey <i>et al.</i> , 1998 ⁵⁶	PAS is a structured intervention package based on the stages-of-change model and using motivational interviewing. It is designed to assist smokers to stop and to motivate and support them to stay stopped, delivered in a one-to-one counselling format with structured follow-up (a pilot study for the Maguire study listed below)	Education, enablement	Service provision	Enable choice
	Theoretical model: transtheoretical model (stages of change)			
	Comparison group: matched controls who did not receive PAS			
Hoving <i>et al.</i> , 2010 ⁵⁷	Computer-generated advice in a 5- to 7-page coherent letter individually tailored, based on responses to a baseline questionnaire. Messages were selected through a theory-based algorithm to address aspects relevant to the individual participant (e.g. perceived advantages and disadvantages of smoking cessation and anticipated difficult situations to refrain from smoking)	Education, enablement	Service provision, communication/ marketing	Enable choice
	Theoretical model: I-change model incorporating several cognitive models such as the transtheoretical model and theory of reasoned action			

Study	Behaviour change strategy used, and theoretical basis, of intervention delivered in a community pharmacy setting, where reported. Plus same information reported for the comparison group(s) (active and/or non-active control) Comparison groups: a thank-you letter from a pharmacist; computergenerated advice in a letter from a GP that was individually tailored; a thank-you letter from a GP	Behaviour Change Wh	Policy category	Nuffield Intervention Ladder code
Howard-Pitney et al., 1999 ⁴⁴	Behavioural treatment comprising two visits to the pharmacy, support calls and self-help materials, including a 23-page, self-help quitting manual tailored for chewing tobacco users. The major sections in the manual took the chewer through typical stages in the quitting process: getting ready, quit date, dealing with urges, and recovery or staying off chew. [Note that it was unclear whether or not this intervention was based on the transtheoretical (stages-of-change) model] Comparison group: same behavioural treatment as intervention, but they received a placebo patch rather than a nicotine patch	Both intervention groups: education, enablement, incentivisation	Service provision, communication/ marketing	Both intervention groups (GP and pharmacy): guide choice – incentives (NRT was free as part of the intervention)
Maguire <i>et al.</i> , 2001 ⁵⁸	PAS is a structured intervention package based on the stages-of-change model and using motivational interviewing. It is designed to assist smokers to stop and to motivate and support them to stay stopped, delivered in a one-to-one counselling format with structured follow Theoretical model: transtheoretical (stages-of-change) model Comparison group: matched controls who did not receive PAS	Education, enablement,	Communication/ marketing, service provision	Enable choice

Study Mochizuki et al., 2004 ⁵⁹	Behaviour change strategy used, and theoretical basis, of intervention delivered in a community pharmacy setting, where reported. Plus same information reported for the comparison group(s) (active and/or non-active control) Structured support from the pharmacist (five times over 3 months)	Intervention function Education, enablement	Policy category Service provision	Nuffield Intervention Ladder code Enable choice
Sinclair <i>et al.</i> , 1998 ⁶⁰	Comparison group: ad-hoc advice when asked for it by participant Behavioural counselling in smoking cessation based on the stages-of-change model. The intervention group also received nicotine patches	Education, enablement	Service provision	Enable choice
	Theoretical model: transtheoretical (stages-of-change) model Comparison groups: same as intervention but, after an initial consultation with a community pharmacist they are followed up by a research pharmacist in a hospital outpatient clinic; advice from pharmacists who have not undergone training in behavioural counselling			
Sonderskov et al., 1997 ⁶³	The intervention did not include any behavioural support. The intervention was nicotine patches Comparison group: same as intervention but placebo patches	Enablement	Service provision	Guide choice – incentives (nicotine patches provided at half the retail cost)
Vial et al., 2002 ⁴⁵	Behavioural counselling in smoking cessation based on the stages-of-change model Theoretical model: transtheoretical (stages-of-change) model Comparison groups: minimal intervention group who were provided with written material and advice only	Education, enablement	Service provision	Guide choice – incentives (nicotine patches were provided at about half the retail cost)

Study	Behaviour change strategy used, and theoretical basis, of intervention delivered in a community pharmacy setting, where reported. Plus same information reported for the comparison group(s) (active and/or non-active control)	Behaviour Change Wh	Policy category	Nuffield Intervention Ladder code
Weight loss	controly		roney category	Ludder Code
Ahrens <i>et al.</i> , 2003 ⁶⁴	Meal replacements Comparison group: normal low-calorie diet	Education, enablement, restriction	Service provision, communication/ marketing	Restrict choice
Bush <i>et al.</i> , 2011 ⁶⁵	My Choice Weight Management Programme delivered 'through' pharmacies. Based on the model used for the Counterweight Project, with weekly consultations. Compared with the Counterweight Project, there was more focus on goal-setting and the targets and less focus on portion control	Education, enablement	Service provision, communication/ marketing	Enable choice
	Comparison group: same as intervention but delivered 'through' GP surgeries			
Jolly <i>et al.</i> , 2011 ⁶⁶	There were eight arms (six interventions) in this (Lighten Up) trial. Pharmacy (pharmacist led, one to one) was classed as the intervention group for this systematic review. The theoretical basis of the intervention was the stages-of-change model with use of motivational interviewing. Predominant behaviour change strategies included goal-setting, self-monitoring with food diaries, hunger scale, waist measurements and physical activity. Participants were encouraged to reward themselves for success	Control: enablement Dietetic, GP and pharmacy: education, enablement WW, SW and RC: education, enablement, modelling, incentivisation	Service provision	Dietetic, GP, pharmacy, control: enable choice WW, SW and RC: guide choice – incentives

Behaviour change strategy used, and intervention delivered in a community pharmacy setting, where reported. reported for the comparison group(s) (active and/or non-active **Behaviour Change Wheel**

Intervention function Policy category

Nuffield Intervention Ladder code

Comparison groups

- WW (group): predominant strategies used to change behaviour included stages of change, food and activity diaries, goal-setting, and evaluation of progress. Rewards are given for every 3.2 kg (7 lb) lost and for loss of 5% and 10% of body weight
- SW (group): predominant behaviour change strategies used included motivational interviewing, weekly weighing; group support; and group praise for weight loss, new decisions and continued commitment even in the absence of weight loss. Awards are given for 3.2 kg (7 lb) lost and loss of 10% of body weight. Individual support, if needed, uses self-monitoring of food and emotions, for and against evaluations, visualisation techniques, and personal eating plans. Theoretical model: transactional analysis, awareness ego states
- RC (group): the approach is based on role modelling and group support and uses visualisation and reframing to support behavioural change. Predominant behaviour change strategies used include rewards for slimmers who maintain or lose weight, slimmer of the week, and certificates for 3.2 kg and 6.35 kg milestones. Theoretical model: not reported

Study	Behaviour change strategy used, and theoretical basis, of intervention delivered in a community pharmacy setting, where reported. Plus same information reported for the comparison group(s) (active and/or non-active control)	Behaviour Change Who	eel Policy category	Nuffield Intervention Ladder code
	NHS Size Down programme (led by food advisers recruited from the local community, and trained by dietitians, group). The theoretical background was based on the stages-of-change model. The benefits of physical activity, setting goals and finding activities to fit into life were discussed. Predominant behaviour change strategies used included goal-setting, stages of change, and self-monitoring with a food diary. Theoretical model: transtheoretical (stages-of-change) model GP practice (nurse led, one to one): same as intervention but different setting Control (12 free vouchers for local leisure centre) Or a choice of one of the above			
Malone and Alger-Mayer, 2003 ³⁹	Pharmacists delivering obesity management (following a training course) to patients prescribed orlistat Comparison group: orlistat plus usual care delivered by the pharmacist (who had not undertaken the training course)	Education (but not enablement because no behavioural component to sessions)	Service provision	Provide information (rather than enable choice, because no behavioural component to sessions)
Phimarn <i>et al.</i> , 2013 ⁶⁷	Obesity counselling based on a obesity handbook comprising three parts: (1) an informational section which deals with healthy diet, principles of calorie intake, food groups, portion size and exercise; (2) a patient profile to record personal information and clinical outcomes; and (3) a daily food record for patients to record their daily meals	Education, enablement	Service provision	Enable choice

Behaviour change Behaviour Change Wheel strategy used, and intervention delivered in a community pharmacy setting, where reported. reported for the comparison group(s) (active and/or non-active **Nuffield Intervention** Intervention function Policy category Ladder code Theoretical model: theory of planned behaviour Comparison group: a routine group-directed weight management service provided by staff in the GP practice Multicomponent interventions (pharmacotherapy and lifestyle changes) Diabetes mellitus - type 2 Ali et al., 2012⁶⁸ Service provision; Enable choice Pharmacist-led patient Education, enablement education, lifestyle communication/ modification counselling and marketing diabetes mellitus monitoring programme Comparison group: usual Enable choice Correr et al., 'Pharmacotherapy follow-up' Education, enablement Service provision 2011⁶⁹ in pharmacies. The key and differential component of pharmacotherapy follow-up compared with other cognitive services (e.g. medication review) is its focus on assessing the clinical outcomes resulting from the process of use of medicines, rather than evaluating this process of use, and thus ultimately identifying certain medication negative clinical outcomes Comparison group: usual Enable choice Fornos et al., 'Pharmacotherapy follow-up' Education, enablement Service provision 200670 in pharmacies. This was a similar type of intervention as Correr et al.⁶⁹ but also specifically included health education by the pharmacist with a view to achieving a healthier lifestyle Comparison group: usual

care

Study	Behaviour change strategy used, and theoretical basis, of intervention delivered in a community pharmacy setting, where reported. Plus same information reported for the comparison group(s) (active and/or non-active control)	Behaviour Change Who	eel Policy category	Nuffield Intervention Ladder code		
Dyslipidaemia						
Paulos <i>et al.</i> , 2005 ⁷¹	A pharmaceutical care programme that provides education in the areas of medication compliance and lifestyle modifications Comparison group: usual care	Education, enablement	Service provision	Enable choice		
Hypertension						
Zaragoza- Fernandez <i>et al.</i> , 2012 ⁷²	'Individualised health education' Comparison group: usual care	Education (but not enablement as no behavioural component to sessions)	Service provision	Provide information (rather than enable choice, as no behavioural component to sessions)		
EQ, Exper_Quit; R	EQ, Exper_Quit; RC, Rosemary Conley; SW, Slimming World; WW, Weight Watchers group.					

Appendix 9 Implementation

Study	Implementation context ^a	Consultation/collaboration processes during planning ^b	Consultation/collaboration processes during delivery ^c	Sustainability ^{d,e}
Alcohol				
Dhital <i>et al.</i> , 2015 ⁴⁶	Political	Pharmacists were consulted in the planning of the trial regarding an acceptable and feasible training period	No information of relevance was reported	No information of relevance was reported
Watson and Stewart, 2011 ⁴⁸	Political	Focus groups were convened before (and after) the study to (1) explore pharmacists' perceptions of barriers and facilitators to delivering the intervention and (2) explore with members of the public their opinions/beliefs about the intervention in community pharmacy setting	No information of relevance was reported	No information of relevance was reported
Smoking cessa	ation			
Bauld <i>et al.</i> , 2011 ⁴⁹ Bauld <i>et al.</i> , 2009 ⁵⁰ Boyd <i>et al.</i> , 2009 ⁵¹	Political, economic	The study authors acknowledge the assistance provided by NHS Greater Glasgow and Clyde staff and the study steering group, but it is not clear where (or how) they were involved during planning	The study authors acknowledge the assistance provided by NHS Greater Glasgow and Clyde staff and the study steering group, but it is not clear where (or how) they were involved during delivery	The authors do not discuss the sustainability of the pharmacy-led intervention, but they do conclude that it is appropriate that different cost-effective service configurations, such as pharmacy services, are available and can coexist to offer smokers choice and maximise accessibility
Bock <i>et al.</i> , 2010 ⁵²	Political	No information of relevance was reported	No information of relevance was reported	No information of relevance was reported
Burford <i>et al.</i> , 2013 ⁵³	Economic	No information of relevance was reported	No information of relevance was reported	No information of relevance was reported

Study	Implementation context ^a	Consultation/collaboration processes during planning ^b	Consultation/collaboration processes during delivery ^c	Sustainability ^{d,e}
Costello et al., 2011 ⁵⁵	Political	This study was nested within a larger host study, that is the STOP study. During planning, the STOP programme collaborated with different community and regional partners in many different ways including: tertiary care centres public health units mass distribution community pharmacies community health centres STOP on-the-road workshops with primary health units internet-based enrolment family health teams family physicians	During intervention delivery, the STOP programme collaborated with different community and regional partners in many different ways including: tertiary care centres public health units mass distribution community pharmacies community health centres STOP on-the-road workshops with primary health units, internet-based enrolment family health teams family physicians	Authors highlight that reimbursement is needed to the pharmacist for providing the service in order for it to be sustainable. (There was no financial reimbursement for the pharmacists' professional services in this study) They also state that a secondary aim of the study was sustainability through training of pharmacists to provide counselling The authors state that they look forward to maintaining their existing partnerships as well as building new community connections into the future
Crealey <i>et al.</i> , 1998 ⁵⁶	Economic	No information of relevance was reported	No information of relevance was reported	No information of relevance was reported
Hoving <i>et al.</i> , 2010 ⁵⁷	No specific implementation context (study focus was simply on testing the intervention)	The intervention was developed by the University of Maastricht in collaboration with the Dutch Foundation on Smoking and Health (STIVORO for a smoke-free future)	No information of relevance was reported	No information of relevance was reported
Howard- Pitney <i>et al.</i> , 1999 ⁴⁴	No specific implementation context (study focus was simply on testing the intervention)	The study authors acknowledge the assistance provided by the Shasta County Department of Public Health and Tehama County Health Agency, but it is not clear where (or how) they were involved during planning	The study authors acknowledge the assistance provided by the Shasta County Department of Public Health and Tehama County Health Agency, but it is not clear where (or how) they were involved during delivery	No information of relevance was reported
Maguire et al. 2001 ⁵⁸	Political	No information of relevance was reported	No information of relevance was reported	Barriers emerging from the qualitative evaluation of this intervention included insufficient remuneration for pharmacists, which would impact on sustainability

Study	Implementation context ^a	Consultation/collaboration processes during planning ^b	Consultation/collaboration processes during delivery ^c	Sustainability ^{d,e}
Mochizuki et al., 2004 ⁵⁹	No specific implementation context mentioned in the abstract (English abstract only)	No information of relevance was reported in the abstract	No information of relevance was reported in the abstract	No information of relevance was reported in the abstract
Sinclair <i>et al.</i> 1998 ⁶⁰	Political, economic	No information of relevance was reported	No information of relevance was reported	No information of relevance was reported
Sonderskov et al., 1997 ⁶³	Political	The pharmaceutical company (Ciba-Geigy) provided instructions concerning trial procedure during planning	The pharmaceutical company (Ciba-Geigy) were in contact with pharmacies once a week during delivery	No information of relevance was reported
Vial <i>et al.</i> , 2002 ⁴⁵	Political	No information of relevance was reported	No information of relevance was reported	No information of relevance was reported
Weight loss				
Ahrens <i>et al.</i> , 2003 ⁶⁴	Political	No information of relevance was reported	No information of relevance was reported	No information of relevance was reported
Bush <i>et al.</i> , 2011 ⁶⁵	Political	No information of relevance was reported	No information of relevance was reported	No information of relevance was reported
Jolly <i>et al.</i> , 2011 ⁶⁶	Political	No information of relevance for the pharmacy-led intervention was reported	No information of relevance for the pharmacy-led intervention was reported	No information of relevance for the pharmacy-led intervention was reported
Malone and Alger-Mayer, 2003 ³⁹	Political	No information of relevance was reported	No information of relevance was reported	No information of relevance was reported
Phimarn <i>et al.</i> , 2013 ⁶⁷	Political	The intervention (in Thailand) required a formal agreement between a pharmacy and a primary care unit	No information of relevance was reported	No information of relevance was reported
Multicompone Diabetes mellite	•	pharmacotherapy and lifestyle	e changes)	
Ali <i>et al.</i> , 2012 ⁶⁸	Political	No information of relevance was reported	No information of relevance was reported	No information of relevance was reported
Correr <i>et al.</i> , 2011 ⁶⁹	Economic	No information of relevance was reported	No information of relevance was reported	No information of relevance was reported
Fornos <i>et al.</i> , 2006 ⁷⁰	No specific implementation context	No information of relevance was reported	No information of relevance was reported	The authors suggested that a closer co-operation between GPs and pharmacists, than was in place for this study, for successful implementation of the intervention

Study	Implementation context ^a	Consultation/collaboration processes during planning ^b	Consultation/collaboration processes during delivery ^c	Sustainability ^{d,e}
Dyslipidaemia				
Paulos <i>et al.</i> , 2005 ⁷¹	No specific implementation context	No information of relevance was reported	No information of relevance was reported	No information of relevance was reported
Hypertension				
Zaragoza- Fernandez et al., 2012 ⁷²	Political	No information of relevance was reported	No information of relevance was reported	No information of relevance was reported

In the majority of cases, the information in this table was difficult to extract from the included studies, and we are cognisant that a degree of interpretation was required. The information in this table was extracted by one reviewer (Summerbell) and checked by a second (Brown).

- a Does the study provide any useful contextual information relevant to the implementation of the intervention (e.g. political, economic, social or managerial factors)? Note that information in the introduction/background sections to included papers was most likely to inform the implementation context. Political: the primary purpose for developing and testing the intervention was the national political drive to extend the public health role of community pharmacies. Economic: the primary purpose for developing and testing the intervention was to assess whether or not existing services could be delivered at a lower cost in pharmacies (and usually by pharmacists and pharmacy staff) compared with other settings and service providers. Social: the primary purpose for developing and testing the intervention was to assess the reach of services to those most in need in pharmacies compared with similar services in other settings and service providers. Managerial: the primary purpose for developing and testing the intervention was to assess whether or not existing services set in pharmacies and delivered by pharmacists could be delivered equally effectively by pharmacy assistants.
- b is there a report of consultation/collaboration processes between managers, employees and any other relevant stakeholders during the planning of stage?
- c Is there a report of consultation/collaboration processes between managers, employees and any other relevant stakeholders during the delivery of stage?
- d What is the sustainability of the intervention? Strength of the institution implementing the intervention; integration of activities into existing programmes/services/curriculum/etc.; training/capacity-building component; community involvement/participation.
- e In most studies, where relevant, pharmacists received reimbursement for providing the intervention.

Appendix 10 Organisation and delivery of interventions

Author Alcohol	Type and location of pharmacy	Staff training and quality assurance	Experience of intervention team	Resources and other intervention-related costs ^a
Dhital et al.,	Community	All trial pharmacists had been	Pharmacists and	Not reported
2015 ⁴⁶	Pharmacies in the London Borough of Hammersmith and Fulham, London, UK	trained over 3.5 hours (by lead author) to deliver the intervention protocol, including flexible use of the discussion topics in ways influenced by the counselling approach of motivational interviewing. In such a brief training workshop it was not feasible to aim to train the pharmacists in motivational interviewing as this approach requires ongoing supervision of practice	pharmacy support staff	
		Quality assurance: a 2-hour evening follow-up training session was arranged 7 weeks after the start of the trial to address challenges and share learning across the group and was attended by 10 pharmacists		
Watson and Stewart, 2011 ⁴⁸	Community Pharmacies in Grampian, Scotland, UK	Two training sessions were delivered. One evening training session was delivered to describe the purpose of the study, the use of FAST and the study documentation. One pharmacist and up to one member of staff from each pharmacy were invited to attend. Pharmacies not represented at this event received a training visit from a research team member. A 1-day ABI training session was also delivered to pharmacists in the intervention group, attendance at which was compulsory for participation in the study. This training was provided by Create Consultancy and the research team Ouality assurance: none reported	Pharmacists and pharmacy support staff	Estimated cost for delivering one ABI was £70.90, based on an average of 10 people screened for each ABI delivered: £10.20 training costs, £50.00 staff time for screening, £10 staff time for delivering ABI, £0.70 for consumables
Smoking ces	sation	Quality assurance. Hone reported		
Bauld <i>et al.</i> , 2011 ⁴⁹ Bauld <i>et al.</i> , 2009 ⁵⁰ Boyd <i>et al.</i> , 2009 ⁵¹	Community pharmacies (90% in Glasgow Health Board area), Glasgow, UK	Training of pharmacists varied from attending a Glasgow Health Board or online course, to observing sessions in the pharmacy Quality assurance: none reported	Pharmacists and pharmacy support staff	Details are presented in the paper (in appendix). Cost-effectiveness (52-week quitter) of intervention per client: one-to-one pharmacy led intervention £79.00; group-based support (control) £368.00

Author	Type and location of pharmacy	Staff training and quality assurance	Experience of intervention team	Resources and other intervention-related costs ^a
Bock <i>et al.</i> , 2010 ⁵²	Pharmacies located within large urban community health centres in the USA	A 3-hour training session for the pharmacists was conducted. Pharmacists were trained using the Rx for Change tobacco cessation programme (http://rxforchange.ucsf.edu (accessed 14 January 2015); Corelli et al. 85) which focuses on fostering self-efficacy for counselling and includes role-playing and a hands-on workshop with the various US Food and Drug Administration-approved medications for smoking cessation. All counselling approaches were aligned with the 5 A's framework (ask, assess, advise, assist, arrange follow-up) as described in the Clinical Practice Guideline (Fiore et al. 86). The pharmacists were trained to assess readiness to quit, to focus their counselling on motivational issues for those not ready to quit, and, for those ready to quit, to offer practical advice regarding quitting, discuss the importance of obtaining social support, and evaluate the appropriateness of quit smoking medications and make recommendations (the primary difference between EQ and EQ+conditions being the availability of free NRT). Additionally, the training addressed (1) study aims and the research protocol; (2) a demonstration of the EQ programme and examination of tailored intervention reports for the patient and pharmacist; and (3) role-playing with case scenarios that integrated output from the EQ system	Pharmacists	No information provided except for incentivisation. All participants were compensated US\$20 for their time and effort for completing the baseline survey and for returning the follow-up survey
Burford et al., 2013 ⁵³	Community pharmacies located around Perth city centre in Western Australia	No training details provided Unclear whether it was the community pharmacists (who would have needed some training in the use of the face ageing software) or a single research pharmacist	Unclear whether it was the community pharmacists or a single research pharmacist	The face ageing software (APRIL) was provided by the software company. Total costs of implementing the intervention from a health sector perspective were
		Quality assurance: none reported		AU\$463, or the equivalent of AU\$5.79 per participant

Author	Type and location of pharmacy	Staff training and quality assurance	Experience of intervention team	Resources and other intervention-related costs ^a
Costello <i>et al.</i> , 2011 ⁵⁵	Pharmacies in Ontario, Canada	Pharmacists were trained in the intervention methodology during a 5-hour face-to-face session or a 3-hour pre-recorded online session plus 1-hour teleconference conducted by the STOP study staff. Training covered (1) the study protocol and documentation; (2) the '5-A' model for brief behavioural counselling; and (3) an overview of NRT products and their use	Community pharmacists	Resources listed (but not costed) included free NRT, training and pharmacists' time
		Quality assurance: none reported		
Crealey <i>et al.</i> , 1998 ⁵⁶	Pharmacies in Belfast, Northern Ireland, UK	Each study site pharmacist was sent a copy of the PAS model documentation, together with a written literature review on smoking cessation and asked to study the material. Between 2 and 3 weeks after receipt of the documentation, pharmacists attended a local workshop on smoking cessation (including detailed instruction on the study methodology). These workshops each lasted 3 hours and covered epidemiology, smoking statistics, the use of NRT, the cycle of change model and the PAS model	Community pharmacists	Fixed costs of the intervention are detailed in table II. Variable costs included pharmacist time – an average time of 1 hour (over the 6-month follow-up period) at £30 per hour The cost per life-year saved ranged from £196.76 to £351.45 for men and £181.35 to £772.12 for women (1997 values)
		Quality assurance: following the training, a researcher visited the pharmacists to provide support and to address any queries they had in implementing the model. This constituted the training for the intervention		
Hoving <i>et al.</i> , 2010 ⁵⁷	Pharmacies in the Netherlands	Note that training for pharmacy staff not relevant for this intervention. Computer-tailored letter (intervention) or a thank-you letter (control) Quality assurance: not relevant	Not relevant	Not reported. One would assume the costs of setting up the system would be significant but, once set up, costs would be minimal (the cost of sending a letter)
Howard- Pitney <i>et al.</i> , 1999 ⁴⁴	Pharmacies in the USA	Pharmacists were trained initially during a 4-hour training session with investigators and field staff. Training included educating the pharmacists about chewing tobacco prevalence in their counties, study protocol, nicotine withdrawal symptom and role of nicotine patches in reducing physical withdrawal. In addition, field staff demonstrated the pharmacists' role in the intervention protocol, and each pharmacist practised the intervention in a role-playing exercise	Pharmacists	Not reported, but NRT was offered free of charge

Author	Type and location of pharmacy	Staff training and quality assurance	Experience of intervention team	Resources and other intervention-related costs ^a
		Quality assurance: at the end of the training session, field staff, playing the role of a study participant, tested the pharmacists' knowledge and ability to perform their intervention role. Pharmacists had to perform 80% of the steps adequately in each visit's protocol before being certified to intervene with participants		
Maguire <i>et al.</i> , 2001 ⁵⁸	Pharmacies in London, England, Uk and Northern Ireland, UK	Each study site pharmacist was sent a copy of the PAS model documentation, together with a written literature review on smoking cessation and asked to study the material. Between 2 and 3 weeks after receipt of the documentation, pharmacists attended a local workshop on smoking cessation (including detailed instruction on the study methodology). These workshops each lasted 3 hours and covered epidemiology, smoking statistics, the use of NRT, the cycle of change model and the PAS model	Community pharmacists	Not reported but authors refer to their earlier paper (Crealey et al., 1998 ⁵²) which does report on costs and cost-effectiveness
		Quality assurance: following the training, a researcher visited the pharmacists to provide support and to address any queries they had in implementing the model. This constituted the training for the intervention		
Mochizuki et al., 2004 ⁵⁹	Pharmacies in Japan	Note that this paper is written in Japanese and we only have the abstract in English. There is no mention in the abstract of pharmacists receiving training	Assume pharmacists	Not reported
Sinclair et al., 1998 ⁶⁰	Non-city community pharmacies in Grampian, Scotland, UK	Delivery of a 2-hour training session to pharmacists and pharmacy assistants. The training did not include motivational interviewing techniques to encourage smokers to move from pre-contemplation to contemplation; however, it did include specific content and recommendations pertaining to preparation, action, maintenance and relapse. The training aimed to give participants an understanding of the stages in the stages-of-change model, and focused on brief questioning which could enable counsellors to assess the stage of individual customers and to subsequently increase the frequency and effectiveness of the counselling support by tailoring their advice to the current stage of the customer	Pharmacists and pharmacy suport staff	The cost of producing one additional successful attempt to quit smoking by using intensive rather than standard pharmaceutical support was £300 (in 1995–7). Costs included training costs, NRT and counselling costs
		Quality assurance: not reported		

Author	Type and location of pharmacy	Staff training and quality assurance	Experience of intervention team	Resources and other intervention-related costs ^a
Sonderskov et al., 1997 ⁶³	Community pharmacies in the areas of Aarhus and Copenhagen, Denmark	No training of pharmacists as such, but they were given 'instructions' from the pharmaceutical company concerning trial procedures Quality assurance: pharmaceutical company contacted pharmacies at least once per week throughout the study period	Pharmacists and pharmacy support staff	Not reported, but nicotine patches were provided free of charge
Vial <i>et al.</i> , 2002 ⁴⁵	Community pharmacies in Adelaide, Australia	Before the study commenced, participating community pharmacies were informed of all study-related procedures at a seminar. Brief information about stages of behaviour change and recommended interventions during smoking cessation were also included in the seminar Quality assurance: not reported	MSc student in health science	Not reported, but nicotine patches were supplied at a reduced price
Weight loss		Quality assurance. Not reported		
Ahrens et al., 2003 ⁶⁴	A community pharmacy: Travis Pharmacy in Shenandoah, lowa, USA	The two pharmacists who participated in the study received no special training, although both used current literature and research to prepare themselves to be able to counsel patients in dietary advice. A registered dietitian reviewed the dietary plan developed by the pharmacist before it was used with the patients, and was consulted as needed during the study	Community pharmacists	Not reported, but meal replacements were provided free of charge
Bush <i>et al.</i> , 2011 ⁶⁵	Community pharmacies in Birmingham, England, UK	Pharmacists did not received training, but intervention deliverers (in pharmacies and GP practices) were 'trained health-care workers', for example a pharmacy assistant working in a pharmacy, and they did receive training All intervention deliverers attended a 2-day training session organised by the PCT which provided deliverers with training material and resources p. 67 The training included input from dietitians, GP and pharmacy staff All deliverers attended a 2-day training session, which was regarded as being useful and provided deliverers with training	A trained health-care worker (for example, a health-care assistant, practice nurse or pharmacy assistant)	Costs per participant were higher in a pharmacy setting than in a GP surgery setting initially, but by the end of the programme (9 months) the costs were about the same because of the larger number of participants recruited by GPs (thus allowing for distribution of, for example, training costs across a larger pool of participants)
		material and resources Quality assurance: not reported		

Author	Type and location of pharmacy	Staff training and quality assurance	Experience of intervention team	Resources and other intervention-related costs ^a
Jolly et al., 2011 ⁶⁶	Community pharmacies, England, UK	There are eight arms (six interventions) in this (Lighten Up) Trial: 1. WW (group) 2. SW (group) 3. RC (group) 4. NHS Size Down programme (led by food advisers recruited from the local community, and trained by dietitians, group) 5. GP practice (nurse-led, one to one) 6. Pharmacy (pharmacist-led, one to one) 7. Control (12 free vouchers for local leisure centre) Or a choice of one of the above 1–3: the group leaders were trained by the respective organisations 4–6: staff delivering these programmes had attended a 3-day training course on weight management in adults delivered by dietitians experienced in the management of obesity. This included key messages on diet and physical activity, doing a behavioural assessment, goal-setting, plans for change, dealing with resistance, enhancing motivation and weight maintenance. It included both practical tasks and informational components Ouality assurance: not reported	Variable depending on intervention For the pharmacy-led intervention, pharmacists delivered the intervention	Resources and other intervention costs varied between the different weight loss interventions. Interventions 4–6 (primary care) were more costly than 1–3 (commercial) Provider costs: WW = £55.00 SW = £49.50 RC = £55.00 NHS Size Down = £70.00 GP = £90.86 Pharmacy = £90.43 Cost per participant (in addition to provider costs) = £10 for call centre, £3.54 for practices to search their lists and GPs to screen lists, £8.33 for invitation letters sent by practices (£1 per letter with 12% response rate)
Malone and Alger-Mayer, 2003 ³⁹	Community pharmacies, USA	Pharmacists delivering the intervention were trained (a 1-day course) in 'obesity management skills'. Training included various aspects of obesity but no mention of any behavioural support/skill training Quality assurance: not reported	Community pharmacist	Not reported

Author	Type and location of pharmacy	Staff training and quality assurance	Experience of intervention team	Resources and other intervention-related costs ^a
Phimarn et al., 2013 ⁶⁷	Community pharmacy, Thailand	The two community pharmacists who routinely provide weight loss advice received minimal training. The pharmacists developed the weight loss handbook. Information included was the same as the group advice provided by the primary care unit staff. The handbook is comprised of three parts: (1) an informational section, which deals with healthy diet, principles of calorie intake, food groups, portion size and exercise; (2) a patient profile to record personal information and clinical outcomes; and (3) a daily food record for patients to record their daily meals. Prior to the study, the handbook was provided to the two pharmacists as a standard guide for their use in counselling. Both community pharmacists practised giving advice with simulated patients	Community pharmacists	Not reported
		Quality assurance: not reported		
-		armacotherapy and lifestyle change	s)	
Diabetes mell	itus – type 2			
Ali <i>et al.</i> , 2012 ⁶⁸	Community pharmacies, Hertfordshire, UK	The pharmacists who delivered the intervention undertook an 8-hour training programme provided by the School of Pharmacy at the University of Hertfordshire, involving workshop sessions with a consultant diabetologist and a diabetes mellitus specialist nurse, providing an update on diabetes mellitus management and referrals, an overview of the use of diagnostic equipment and the data collection forms Ouality assurance: not reported	Community pharmacists	Not reported
Correr <i>et al.</i> , 2011 ⁶⁹	Community pharmacies, the Curitiba metropolitan region of Brazil	Quality assurance: not reported Pharmacists providing care for patients with type 2 diabetes mellitus in the PF group underwent a specific training provided by faculty staff of Federal University of Parana and University of Granada (Spain), including basic concepts and procedures of PF as well as diabetes mellitus care and glucose and blood pressure measurement Quality assurance: not reported	Community pharmacists	An economic evaluation of the intervention estimated the annual cost of the reduction in 1% in HbA _{1c} values in the PF group. However, no such analysis was conducted for a reduction in body weight or BMI

Author	Type and location of pharmacy	Staff training and quality assurance	Experience of intervention team	Resources and other intervention-related costs ^a
Fornos <i>et al.</i> , 2006 ⁷⁰	Community pharmacies, Province of Pontevedra in Spain	All the pharmacists involved in the study received 18 hours of training in the PF programme and in the proper use of the measuring tools, and followed a protocol which helped them to monitor patients	Community pharmacists	Not reported
		Quality assurance: pharmacists had regular contact with the research team and attended clinical sessions where results on drug-related problems were presented and discussed		
Dyslipidaemia				
Paulos <i>et al.</i> , 2005 ⁷¹	Community pharmacy, Santiago, Chile	The study was conducted by a pharmacist who was dedicated solely to this study and who was trained specifically for the purposes of this study – no further details Quality assurance: not reported	Community pharmacist	Not reported
Hypertension				
Zaragoza- Fernandez et al., 2012 ⁷²	Community pharmacies, Murcia, Spain	No mention of any training for the pharmacists	Community pharmacist	Not reported
		Quality assurance: not reported		

ABI, Alcohol Brief Intervention; EQ, Exper_Quit; MSc, Master of Science; PCT, primary care trust; PF, pharmacotherapy follow-up; RC, Rosemary Conley; STOP, Smoking Treatment for Ontario Patients; SW, Slimming World; WW, Weight Watchers. a Sources of funding appear in *Tables 2–5*.

Appendix 11 Outcomes

Study	Outcomes	Summary
Alcohol		
Dhital <i>et al.</i> , 2015 ⁴⁶ Brief alcohol intervention vs.	AUDIT baseline score, mean (SD): I (n = 205), 11.93 (3.24); C (n = 202), 11.53 (3.19)	There was no evidence of effectiveness of community pharmacist delivery of brief alcohol intervention. The AUDIT
leaflet-only control	12-week AUDIT score, mean (SD): I (n = 168), 11.80 (5.88); C (n = 158), 10.77 (5.54)	total change score did not differ significantly between the two groups and did not change significantly between baseline and follow-up in either the intervention or control
	12-week AUDIT change in score: I (n = 168), 0.11 (95% CI –0.82 to 0.61); C (n = 158) –0.74 (95% CI –1.47 to 0.00)	group
	12-week AUDIT between-group difference unadjusted: –0.63 (95% CI –1.69 to 0.43)	
	12-week AUDIT between-group difference adjusted for pharmacist, sex, age, ethnicity and education: –0.57 (95% CI –1.59 to 0.45)	
	12-week OR for AUDIT < 8 (control as reference): 0.87 (95% CI 0.50 to 1.51)	
	Other outcomes:	
	 % scoring < 8 (AUDIT) at follow-up Three AUDIT subscales (consumption, problems and dependence) General health status (EQ-5D) 	
Watson and Stewart, 2011 ⁴⁸ Brief alcohol intervention vs. control	FAST total median score baseline: I (n = 27), 5.00 (IQR 3.00–6.00); C (n = 42), 5.00 (IQR 4.00–6.00)	No significant difference was shown between FAST scores for the intervention group compared with
	3-month FAST median score: I (n = 10), 3.00 (IQR 1.00–4.25); C (n = 23) 4.00 (IQR 2.00–6.00)	control, at 3 or at 6 months At 6 months there was substantially lower follow-up of intervention clients (22.2%) compared with control clients
	A reduction in FAST score of 0.93 (95% CI -2.84 to 0.97) was shown in the intervention group at 3 months ($p = 0.32$)	(33.3%). Only adjusted for baseline FAST; not clear if there were baseline differences for other variables
	6-month FAST median score: I $(n = 6)$ 2.50 (IQR 1.50–4.25); C $(n = 14)$, 3.50 (IQR 2.00–7.50)	
	3-month FAST mean score change:	
	Male: I (n = 4), 0.50 (SD 1.00); C (n = 9), -0.11 (SD 3.18)	
	Female: I (n = 6), 1.67 (SD 2.73); C (n = 12), 1.17 (SD 1.90)	

Study	Outcomes	Summary
	6-month FAST mean score change:	
	Male: I $(n = 4)$, 2.25 (SD 3.20); C $(n = 4)$, -1.25 (SD 2.87)	
	Female: I $(n=2)$, 0.50 (0.71); C $(n=8)$, 0.75 (SD 1.67)	
	6-month FAST between-group difference: –1.84 (95% CI –4.49 to 0.82)	
	Other outcomes:	
	 Self-reported alcohol consumption Number of alcohol-free days during an average week Barriers/facilitators to delivering intervention (by pharmacists) Pharmacy users opinions Staff and training costs 	
Smoking cessation		
Bauld <i>et al.</i> , 2011 ⁴⁹ Bauld <i>et al.</i> , 2009 ⁵⁰ Boyd <i>et al.</i> , 2009 ⁵¹ I: pharmacy-based NHS smoking	Baseline number of cigarettes/day > 21: I, 40.1% (396/987); C, 41.6% (169/406) 4-week CO-validated quitters:	Much larger sample size for pharmacy than group-based service ($n = 1374$ vs. $n = 411$). Clients could choose service. Group participants were older and of higher SES
cessation service (12-weeks one-to-one	I, 255/1374; C, 146/411 of 1785 that	-
cessation service (community-based	set a quit date I, 255/1508; C, 146/471 of 1979 who	Pharmacy-based not as effective for smoking cessation but many more smokers access the pharmacy-based service
7 weeks behavioural support) high intensity + NRT/medication	accessed service and agreed to data usage but did not set quit date 52-week CO-validated quitters:	All pharmacy clients had NRT, 84% group clients had NRT/16% medication
	I, 38/1374; C, 26/411 of 1785 that set a quit date	This is secondary data analysis of an observational study so direct
	I, 38/1508; C, 26/471 of 1979 who accessed service and agreed to data usage but did not set quit date	comparison between the pharmacy- based and group-based service is inappropriate
	Univariate analyses: in each service more deprived smokers (those in socioeconomic groups 5 and 6) had lower cessation rates, although the trend relating socioeconomic score to cessation rate was significant only for the pharmacy service	
	In a multivariate model, restricted to participants ($n = 1366$) with data allowing adjustment for sociodemographic and behavioural characteristics and including interaction terms, users who accessed the group-based services (C) were almost twice as likely (OR 1.980, 95% CI 1.50 to 2.62) as those who used pharmacy-based support (I) to have quit smoking at 4-week follow-up	

Study	Outcomes	Summary
	Other outcomes:	
	 4-week CO-validated quit rates by socioeconomic group score and also by Scottish deprivation quintile Cost-effectiveness analysis Self-reported quits Use of cessation aids 	
Bock <i>et al.</i> , 2010 ⁵²	Baseline number of cigarettes/day, mean (SD): 11, 18.2 (9.1); I2, 17.7 (8.3);	Control group not randomised, but EQ and EQ+ groups were. There were
I1: smoking cessation training for pharmacists and use of a computer-	C, 13.8 (8.6)	significant baseline differences and it is not clear if these were controlled for in
driven software system, EQ, which provided individually tailored interventions and matching reports to	7-day point prevalence abstinence at 2 months [verified with CO (< 10 p.p.m.)]: I1, 39% (39/100);	analyses of quit rates. Low attrition A tailored intervention combined with
the pharmacist to guide cessation counselling plus 8 weeks free NRT	12, 27% (27/100); C, 9% (9/99)	brief proactive counselling from pharmacist plus pharmacist training
I2: same as above without NRT	7-day point prevalence abstinence at 6 months (verified by saliva cotinine):	(EQ) was successful in increasing quit rates, with further increases among
C: observation only	I1, 28% (28/100); I2, 15% (15/100); C, 8% (8/99)	patients who also received free nicotine patches (EQ+)
	6-month quit between-group difference:	
	I1 vs. C: OR 3.3 (95% CI 1.9 to 5.2)	
	I2 vs. C: OR 1.49 (95% CI 1.2 to 3.6)	
	I1 vs. I2: OR 2.3 (95% CI 1.5 to 3.9)	
	Other outcomes:	
	 Quit attempts Predictors of cessation	
	Pharmacist sex (female) was positively correlated with abstinence at 2 months but not 6 months. Only 26% of participants were counselled by a female pharmacist (similar rates for EQ and EQ+ groups). Of participants who were counselled by a female pharmacist, 77% set a target quit date compared with 58% of those counselled by males	
	N: EQ+, n = 100; EQ, 100; C, n = 99	

Study	Outcomes	Summary
Burford <i>et al.</i> , 2013 ⁵³	Baseline number of cigarettes/day	Photoageing intervention was effective
I: standardised smoking cessation advice + computer-generated photoageing (demonstrating the detrimental effects on facial physical appearance of smoking) C: standardised smoking cessation advice only	> 21: I, 10% (8/80); C, 15% (12/80) 6-month CO-validated quitters (95% CI): I, 11/80 (13.8%, 7.8% to 22.9%); C, 1/80 (1.3%, 0% to 6.7%) This difference between groups remained statistically significant after adjustment small differences between groups in sex and nicotine dependence Other outcomes:	in stopping young people smoking compared with control
	Cost-effectiveness analysis Nicoting dependence	
	 Nicotine dependence Progression along the transtheoretical stages-of-change model Quit attempts Self-reported quit 	
Costello et al., 2011 ⁵⁵ 11: 1-week then fortnightly pharmacy visit for NRT plus three sessions of '5-A' model for brief behavioural counselling 12: received 5-weeks NRT at initial pharmacy visit plus one session of '5-A' model for brief behavioural counselling at initial visit C: 5-weeks NRT mailed directly to participants home	Baseline Heaviness of Smoking Index score 5–6 (high): I1, 40.7% (1459/3588); I2, 40.1% (1364/3399); C, 39.4% (1823/4630) Self-reported 7-day point prevalence at 5 weeks: I1, 612/3503 (17.5%); I2, 604/3350 (18.0%) Self-reported 7-day point prevalence at 5 weeks (controlling for covariates): OR = 0.96 (95% CI 0.86 to 1.08) (n = 6809) Other analyses: Study models various confounders by abstinence and intervention group and also controls for covariates when modelling abstinence by intervention group Age and education were significant confounders: 25–39 years and 55+ years were more likely to be abstinent than 18–24 years, those completing some college/university were more likely to be abstinent than those who did not complete high school. Sex was not significant in 'ITT' analyses (n = 6809) Completer	Control group not randomised, but intervention groups were. Control group only used in paper for baseline. Only completer analysis showed significant difference between groups. When participants assessed as assigned and with non-responders classed as still smoking there is no significant difference between intervention groups
	Multivariate analysis suggest when controlling for possible confounders and clustering across pharmacies group I1, three-session completers were more likely to quit compared with group I2 (OR 1.72, 95% CI 1.53 to 1.94)	
	Other outcomes:	
	Predictors of abstinence	

Study	Outcomes	Summary
Crealey <i>et al.</i> , 1998 ⁵⁶	Baseline cigarettes/day: NR	There was a statistically significant difference in cessation rates between
I: PAS model of behavioural support, 35/52 nicotine gum	3-month CO-verified abstinence (and stopped using nicotine gum): I, 56%; C1, 16%	intervention and control patients
C1: Nicotine gum only	6-month CO-verified abstinence (and	
C2: Control (expressed wish to stop smoking)	stopped using nicotine gum): I, 46%; C1, 6%; C2, 0%	
	Other outcomes: NR	
	N: I1, $n = 52$; I2, $n = 48$; C: $n = 60$	
Hoving <i>et al.</i> , 2010 ⁵⁷	Baseline cigarettes/day: I ($n = 256$), 22; C ($n = 289$), 21	At 3 and 12 months there was no significant difference between I vs. C in the pharmacy sample except for
	3-month continued abstinence (having refrained from smoking between baseline and follow-up, yes/no): I, 37/256; C, 31/289	quit attempts at 12 months: responders in the experimental group were more likely to have had a quit attempt than the control group (OR
	6-month continued abstinence (having refrained from smoking	1.48, 95% CI 1.03 to 2.11; $p < 0.05$) controlled for number of previous quit attempts
	between baseline and follow-up, yes/no): I, 2/256; C, 2/289	There was a pharmacy setting and a GP setting – treated as two separate
	Other outcomes:	trials. GP sample not extracted as follow-up is at different time periods
	 Quit attempt Point prevalence	than pharmacy sample – there is an intervention and control group for both pharmacy and GP settings (four groups)
		GP surgeries and 15 pharmacies used passive recruitment, 50 pharmacies used active recruitment
Howard-Pitney et al., 1999 ⁴⁴	Baseline number of cans/week, mean (SD): I, $3.9 (2.4) n = 206$;	Study of tobacco chewers. Abstinence rates relatively high at 6-month
I: pharmacist advice and support + nicotine patch (free 6-week	C, $4.1 (2.3) n = 204$	follow-up but not significantly different between groups
15-mg patches) C: pharmacist advice and	7-day point prevalence at 6 months (verified by cotinine): I, 38% (78/206); C, 34% (69/204)	amerent settleen groups
support + placebo patch	In intervention group age was a significant predictor of relapse (older chewers less likely to relapse)	
	Other outcomes:	
	 Self-reported 7-day point prevalence at 10 days Self-reported 7-day point prevalence at 3 months Self-reported relapse (first day chewed tobacco for 7 days in a row) Predictors of relapse 	

Study	Outcomes	Summary
Maguire <i>et al.</i> , 2001 ⁵⁸	Baseline number of cigarettes/day	The PAS intervention significantly
I: PAS model, 86% NRT	1–10: I, 14/265; C, 26/219	increased smoking cessation compared with control. It is unclear how many of the participants actually reached
C: ad-hoc pharmacist advice on smoking cessation, 84% NRT	10–20: I, 197/265; C, 121/219	12 months of follow-up
SHOKING CESSATION, 64 % INN	20–30: I, 29/265; C, 33/219	Pharmacists were willing to participate before randomisation
	> 30: I, 13/265; C, 20/219	Defore randomisation
	12-month abstinence (self-reported abstinence since the intervention for 12 months supported by a negative urinary cotinine test at 12 months): I, 14.3% (38/265); C, 2.7% (6/219)	
	Other outcomes:	
	 Self-reported abstinence at 3 and 6 months 	
Mochizuki <i>et al.</i> , 2004 ⁵⁹ I: nicotine gum plus advice on usage and initial and follow-up cessation	Baseline number of cigarettes/day: I $(n = 11)$, 23.0 (6.75) ; C $(n = 16)$, 25.7 (13.9)	Both interventions appear to increase cessation but not reported if significant improvement from baseline, no significant difference between
advice	Self-reported complete cessation (no	no significant difference between groups at follow-up. Very small study
C: nicotine gum plus advise on usage	smoking and no use of nicotine gum) at 3 months: I, 45.5% (5/11); C, 31.2 (5/16); OR 1.83 (not statistically significant)	
	Other outcomes:	
	 Relationship between the smoker's ergogram and effectiveness of the intervention 	
Sinclair <i>et al.</i> , 1998 ⁶⁰ I: training pharmacists and pharmacy assistants in the stages-of-change model of smoking cessation	Baseline number of cigarettes/day: NR, Fagerström test for nicotine dependence: I $(n = 224)$, 5.2; C $(n = 263)$, 5.2	The intervention was associated with a favourable non-significant trend at 9 months, but this was based on self-reported abstinence. Pharmacists were willing to participate before
C: standard professional support	Self-reported continued abstinence at 9 months: I, 12% (26/217); C, 7.4% (19/257)	randomisation. The study failed to reach its recruitment target (about half); power was reduced to the 10% level
	Self-reported continued abstinence at 9 months between-group difference (95% CI): 4.6% (–0.8% to 10.0%)	level
	Outcome was not affected by sex, age and SES (Carstairs Morris deprivation score) ⁶⁹	
	Other outcomes:	
	 Self-reported point prevalence at 1 month Self-reported continued abstinence at 4 months Perceptions of customers and pharmacy personnel Cost-effectiveness analysis 	

Study	Outcomes	Summary
Sonderskov et al., 1997 ⁶³	Baseline number of cigarettes/day (n/N):	Self-reported point prevalence only which also includes participants who
I1: free 21-mg nicotine patches (12 weeks, dosage reduced)	10–14: I1, 2/136; I2, 51/119; C1, 0/142; C2, 53/125	have one episode of smoking (< 6 days)
I2: free 14-mg nicotine patches (12 weeks, dosage reduced)	15–19: I1, 9/136; I2, 62/119; C1, 12/142; C2, 64/125	Intervention effective for those smoking ≥ 20/day at baseline randomised to I1 (21-mg patches) vs.
C1: free placebo 21-mg patches (12 weeks, dosage reduced)	20–24: I1, 88/136; I2, 3/119; C1, 92/142; C2, 5/125	C1, but not effective for lighter smokers randomised to 12 (14-mg patches) vs. C2. However, it appears
C2: free placebo 14-mg patches (12 weeks, dosage reduced)	≥ 25: I1, 37/136; I2, 0/119; C1, 38/142; C2, 0	that both intervention and placebo 14-mg patch groups had more quitters than the 21-mg patch intervention and
No psychological or behavioural support was added to the pharmacological treatment	Self-reported point prevalence at 26 weeks (no smoking during a 4-week treatment period or one episode	control groups (not statistically tested). Seems to be a placebo effect, especially in low-dose placebo group
	of a slip defined as < 6 days of smoking within a 4-week period) (<i>n/N</i>): 11, 11% (15/132); C1, 4.2% (6/142); I2, 22.7% (27/119); C2, 18.4% (23/125)	Non-compliance among successful quitters was low
	Prevalence proportion ratio (95% CI): I1; C1, 2.61 (1.04 to 6.53)	
	Prevalence proportion ratio (95% CI): I2; C2, 1.23 (0.75 to 2.03)	
	Other outcomes:	
	 Self-reported point prevalence at 4, 8 and 12 weeks 	
Vial et al., 2002 ⁴⁵ I: community pharmacy-based nicotine patches plus weekly counselling (US\$15.00 weekly patches × 16 weeks)	Baseline number of cigarettes/day: NR, Fagerström score mean (range): I1 $(n = 34)$, 5.79 $(3-9)$; I2 $(n = 35)$, 5.94 $(1-9)$; C $(n = 33)$, 6.33 $(1-9)$	Participants were all former inpatients of respiratory unit and intervention commenced for all participants while inpatients then continued after discharge (either as outpatient or
I2: hospital outpatient clinic nicotine patches plus weekly counselling (US\$15.00 weekly patches × 16 weeks)	Self-reported continued abstinence at 12 months (not smoked since discharge): I1, 19% (4/21); I2, 24% (5/21); C, 4.6% (1/22)	pharmacy-based) Point prevalence, but not continuous abstinence, was significantly different in favour of either active intervention
C: minimal intervention (written and verbal information at baseline)	Self-reported continuous abstinence at 3 and 6 months Self-reported continuous abstinence × compliance	compared with control at 12-month follow-up
	 Self-reported 7-day point prevalence at 3 and 6 months Self-reported 7-day point prevalence × compliance Self-reported 30-day point prevalence at 12 months 	

Study	Outcomes	Summary
Weight loss		
Ahrens <i>et al.</i> , 2003 ⁶⁴ I1: meal replacement (free products)	BMI baseline (kg/m²), mean (SD): I (n = 45), 29.5 (2.2); C (n = 43), 29.0 (2.6)	During the 12-week weight loss phase both groups lost a significant amount of WC and weight, the
I2: conventional low-calorie diet both set in community pharmacy	BMI change: NR	meal replacement group also lost a significant amount of weight between weeks 12–22, although no significant
see in community pharmacy	WC baseline (cm), mean (SD): I (n = 45), 89.1 (8.5); C (n = 43), 87.0 (8.2)	difference between the groups at 12 weeks or at 22 weeks
	12-week WC change (cm): I $(n = 45)$, -5.31; C $(n = 43)$, -6.10	High dropout especially during maintenance phase
	22-week WC change (cm): I (n = 45), -8.08 C (n = 43), -7.82	
	12-week WC between-group difference (95% CI): NR	
	Weight baseline (kg), mean (SD): I $(n = 45)$, 81.9 (11.1); C $(n = 43)$, 78.3 (10.1)	
	Weight 12 weeks (kg): I ($n = 45$), 77.0 (SE 1.6); C ($n = 43$), 74.0 (SE 1.6)	
	12-week weight change (kg): I (n = 45), -4.9 (SE 0.3); C (n = 43), -4.3 (SE 0.3)	
	12-week weight change (kg): I, -5.2 (SE 0.4); C, -4.3 (SE 0.4); n = 68 (I + C)	
	12-week weight between-group difference (kg) (95% CI): -0.9 (-2.0 to -0.1); $n = 68$ ($1 + C$)	
	12–22-week weight change (kg): I, -0.7 (SE 0.4); $C, -0.9$ (SE 0.4); n = 68 (I + C)	
	12–22-week weight (kg) between-group difference (95% CI): 0.3 (-0.8 to -1.4); $n = 68$ ($I + C$)	
	Other outcomes:	
	 % weight loss loss > 7% body weight loss DBP SBP Triglycerides HDL-C LDL-C TC 	

Study

Bush et al., 2011⁶⁵

Diet and exercise with a trained health-care worker (health-care assistant, practice nurse, pharmacy assistant):

I: pharmacy-based

C: GP-based

Outcomes

BMI baseline (kg/m²): I (n = unclear), 33.0; C (n = unclear), 35.6

12-week BMI change (kg/m²): I (n = 91), -0.9 (95% CI ± 0.2); C (n = 75), -1.4 (95% CI ± 0.3)

15-week BMI change (kg/m²): I (n = 60), -1.3 (95% CI ± 0.4); C (n = 22), -0.8 (95% CI ± 0.7)

BMI between-group difference (95% CI): NR

WC baseline (cm): I, 105.1; C, 108.8

12-week WC change (cm): I (n = 91), -4.9 (95% CI ± 0.9); C (n = 75), -6.0 (95% CI ± 1.3)

15-week WC change (cm): I (*n* = 60), -6.5 (95% CI ±1.6); C (*n* = 22), -4.9 (95% CI ±2.6)

WC between-group difference (95% CI): NR

Weight baseline (kg): I (n = 186), 86.1; C (n = 268), 95.8

12-week weight change (kg): I (n = 91), -2.4 (95% CI ± 0.6); C (n = 75), -3.8 (95% CI ± 0.8)

15-week weight change (kg): I (n = 60), -3.4 (95% CI ± 1.1); C (n = 22), -2.3 (95% CI ± 1.9)

Weight between-group difference (95% CI): NR

Other outcomes:

- 12-week % weight by sex, age, IMD and ethnicity
- Cost-effectiveness analysis
- 12-week health-related quality of life (Short Form-12)

Summarv

Significant differences between groups at baseline. GP participants tending to be older than pharmacy participants. Large percentage of Asian participants recruited in pharmacies. Large dropout and small groups at last follow-up. Both groups appear to reduce BMI, WC and weight at follow-up, statistical significance either from baseline to follow-up or between groups is not reported. Pharmacy group appear to continue to improve between weeks 12–15 but the GP group outcomes do not

There were no statistically significant relationships between sex, age, IMD quintile or ethnicity and per cent weight loss at session 12 among pharmacy or GP participants.

Completer analysis only

It is unclear which provider type delivered the programme more cost-effectively

At session 12 each extra kg of weight loss per participant would cost £8.29 through pharmacy providers.
Conversely, at session 15, each extra kg of weight loss per participant would cost £2.91 through GP providers

Attendance rates on the programme were consistently better among pharmacy participants than among GP participants

Study

Jolly et al., 201166

WW, SW, RC, Size Down (NHS community-based), GP, pharmacy, participants own choice vs. control (exercise)

Outcomes

BMI baseline (kg/m²), mean (SD): WW, 33.96 (3.9); SW, 33.83 (3.8); RC, 33.38 (3.5); Size Down, 33.77 (3.9); GP, 33.06 (3.5); pharmacy, 33.44 (3.5); choice, 33.41 (3.4); C, 33.88 (4.4)

BOCF 12-week BMI change: NR

BOCF 1-year BMI change (kg/m²): WW, -1.17 (95% CI –1.7 to –0.7); SW, –0.71 (95% CI –1.0 to –0.4); RC, –0.75 (95% CI –1.1 to –0.3); Size Down, –0.67 (95% CI –1.0 to –0.3); GP, –1.32 (95% CI –0.7 to 0.1); pharmacy, –0.31 (95% CI –0.7 to 0.0); choice, –0.90 (95% CI –1.3 to –0.5; C, –0.45 (95% CI –0.8 to –0.1)

BOCF BMI between-group difference adjusted for weight at baseline, physical activity at baseline, age, sex, and ethnic group (kg/m²):

WW vs. C, -2.34 (95% CI -3.56 to -1.13); SW vs. C, -1.24 (95% CI -2.47 to -0.02); RC vs. C, -2.390 (95% CI -3.61 to -1.16); Size Down vs. C, -0.09 (95% CI -1.31 to 1.14); GP vs. C, 0.61 (95% CI -0.73 to 1.96); pharmacy vs. C, 0.12 (95% CI -1.51 to 1.27); choice vs. C, -1.33 (95% CI -2.55 to -0.11)

WC baseline: NR

BOCF 12-week weight change (kg): WW, -4.43 (95% CI –5.3 to –3.6); SW, -3.56 (95% CI –4.4 to –2.7); RC, –4.23 (95% CI –5.2 to –3.2); Size Down, –2.38 (95% CI –3.1 to –1.7); GP, –1.37 (95% CI –2.3 to –0.4); pharmacy, –2.11 (95% CI –3.2 to –1.0); choice, –3.32 (95% CI –4.1 to –2.5); C, –2.01 (95% CI –2.8 to –1.2)

BOCF 1-year weight change (kg): WW, –3.46 (95% CI –4.8 to –2.1); SW, –1.89 (95% CI –2.9 to –0.9); RC, –2.12 (95% CI –3.4 to –0.9); Size Down, –2.45 (95% CI –3.6 to –1.3); GP, –0.82 (95% CI –2.0 to –0.4); pharmacy, –0.66 (95% CI –1.7 to –0.4); choice, –2.15 (95% CI –3.4 to –0.9); C, –1.08 (95% CI –2.1 to –0.1)

Summary

All programmes achieved significant weight loss ranging from -1.37 kg (GP) to -4.43 kg (WW) at 12 weeks

All except GP and pharmacy groups resulted in significant weight loss at 1 year. At 1 year, only the WW group had significantly greater weight loss than did the control (exercise only) group (2.5 kg, 95% CI 0.8 kg to 4.2 kg)

The commercial programmes (WW, SW and RC) achieved significantly greater weight loss than did the primary care programmes (general practice and pharmacy-based interventions) at 12 weeks and 1 year. At 1 year, the difference was 1.6 kg (95% CI 0.3 to 2.9 kg; p = 0.06) in the adjusted model. Mean weight loss at 1 year, with baseline value used for imputation was 0.8 kg (SD 4.7 kg) for primary care and 2.5 kg (SD 6.2 kg) for commercial programmes

The primary care programmes were the most costly to provide. If assumed participants randomised to this intervention continued to weigh 1.3 kg/m² less throughout life, then the cost per life-year saved was £77 (€88; US\$122)

Study	Outcomes	Summary
	Weight between-group difference adjusted for weight at baseline, physical activity at baseline, age, sex and ethnic group (kg):	
	WW vs. C, -2.49 (95% CI -4.15 to -0.83); SW vs. C, -0.90 (95% CI -2.57 to 0.77); RC vs. C, -1.35 (95% CI -3.03 to 0.33); SD vs. C, -1.65 (95% CI -3.33 to 0.04); GP vs. C, 0.12 (95% CI -1.96 to 1.72); pharmacy vs. C, 0.06 (95% CI -1.84 to 1.96); choice vs. C, -1.47 (95% CI -3.13 to 0.20)	
	Other analyses:	
	CompletersLOCFUnadjusted between-group difference (BMI, weight)	
	Other outcomes:	
	% weight loss> 5% body weight lossCostsPhysical activity	
	WW, $n = 100$; SW, $n = 100$; RC, $n = 100$; Size Down, $n = 100$; GP, $n = 70$; pharmacy, $n = 70$; choice, $n = 100$; C, $n = 100$	
Malone and Alger-Mayer, 2003 ³⁹	BMI baseline (kg/m²), mean (SD): I, 48.3 (14.6); C, 42.8 (8.1)	Very small study, high dropout and high baseline BMI. Both groups
I: orlistat + usual outpatient care + community pharmacy support	BMI change: NR	appeared to lose similar amount of weight at 26 weeks
C: orlistat + usual outpatient care	WC baseline (cm), mean (SD): I, 128 (20); C, 127 (17)	
	WC change: NR	
	Weight baseline (kg), mean (SD): I, 130 (39); C, 124 (30)	
	26 weeks weight change (kg), mean (SD): I, -3.5 (2.9); C, -3.0 (5.2)	
	Weight between-group difference: NR	
	I, n = 15; C, n = 15	
	Other outcomes:	
	 % weight loss > 3% body weight loss General health status (Short Form questionnaire-36 items) 	

Study	Outcomes	Summary
Phimarn <i>et al.</i> , 2013 ⁶⁷	BMI baseline (kg/m²), mean (SD), I, 27.48 × 3.14; C, 27.74 × 3.25	Neither group showed significant improvement in clinical outcomes.
I: community pharmacist individual support	16 weeks BMI (kg/m²), mean (SD): I, 26.68 × 4.88; C, 27.93 × 3.30	Small study. Completer analysis only
C: primary care unit group support	BMI change (kg/m²), mean (SD): I, –0.80 × 0.07; C, 0.19 × 0.04	
	BMI between-group difference: NR	
	WC baseline (inches), mean (SD): I, 36.26 ×3.50 ; C, 37.23 ×3.02	
	16 weeks WC (inches), mean (SD): I, 36.30 ×3.56 ; C, 37.12 ×3.01	
	WC (inches) change: I, 0.04 × 0.01; C, –0.11 × 0.03	
	WC change (cm), mean (SD): I, 0.1 × 0.03; C, –0.28 × 0.08	
	WC between-group difference: NR	
	Weight baseline (kg), mean (SD): I, 66.80 × 7.44; C, 66.66 × 8.03	
	16 weeks weight (kg), mean (SD): I, 65.98 × 7.15; C, 67.58 kg × 7.98	
	Weight change (kg), mean (SD): I, -0.82 × 0.29; C, 0.92 × 0.19	
	Weight between-group difference (95% CI): NR	
	I, n = 33; C, n = 33	
	Other outcomes:	
	 theory of planned behaviour scores 	

Study	Outcomes	Summary
Multicomponent interventions (phare	macotherapy and lifestyle changes)	
Diabetes mellitus – type 2		
Ali <i>et al.</i> , 2012 ⁶⁸ I: diabetes mellitus monitoring and	BMI baseline (kg/m²), mean (SD): I (n = 23), 30.84 (4.95); C (n = 23), 29.82 (5.46)	Small study, low attrition. Significant reductions in BMI in the intervention group as compared with no significant
lifestyle modification counselling		changes in the control group from
C: usual care	12 months BMI (kg/m²), mean (SD): I (n = 23), 26.98 (3.31); C (n = 23), 28.73 (4.06)	baseline to follow-up but no significant difference between groups at follow-up
	BMI (kg/m²) change: NR	
	BMI (kg/m²) between-group difference (95% CI): NR	
	WC (cm) baseline: NR	
	Weight (kg) baseline: NR	
	Other outcomes:	
	 DBP SBP Blood glucose HbA_{1c} HDL-cholesterol LDL-cholesterol Triglycerides Diabetes Quality of Life Brief Clinical Inventory Satisfaction with Information received about Medicines Patients' concerns and necessities about their medicines (BMQ) Health Status (Short Form-36) Diabetes Knowledge Test 	

Study	Outcomes	Summary
Correr et al., 2011 ⁶⁹ I: pharmacotherapy including patient education C: usual care	BMI baseline (kg/m²), mean (SD): I, 29.2 (4.9); C, 27.6 (4.4) 52-week BMI change (kg/m²), mean: I, -0.2 (95% CI -0.8 to 0.3); C, -0.1 (95% CI -0.7 to 0.4) BMI between-group difference (kg/m²): NR WC baseline (cm), mean (SD): I, 95.2 (11.4); C, 94.9 (10.2) 52-week WC change (cm), mean: I, 0.8 (95% CI -0.7 to 2.4); C, 0.06 (95% CI -2.0 to 2.1) WC between-group difference (cm) (95% CI): NR Weight baseline: NR Other outcomes: Glycosylated haemoglobin Fasting capillary glycaemia DBP SBP Changes in medication Cost per patient to reduce HbA _{1c} values by 1%	BMI and WC remained similar between the groups at follow-up. Pharmacists were willing to participate before randomisation Analyses adjusted for baseline differences however the percentage of women, was greater among the drop-outs (73.3% vs. 53.1%; $p = 0.014$), and the initial SBP and DBP, were higher in the completing patients ($p = 0.026$ and $p = 0.019$, respectively)
Fornos et al., 2006 ⁷⁰ I: pharmacotherapy and lifestyle advice C: usual care	I, n=50; C, n=46 BMI baseline (kg/m²), mean (SD): I, 31.0 (4.7); C, 31.7 (5.4) 13-month BMI (kg/m²), mean (SD): I, 30.1 (4.4); C, 31.4 (5.4) BMI change (kg/m²): NR BMI between-group difference (kg/m²): NR WC (cm) baseline: NR Weight (kg) baseline: NR Other outcomes: Albumin-to-creatinine ratio Blood pressure Drug-related problems Fasting blood glucose HbA _{1c} HDL-cholesterol Knowledge about diabetes LDL-cholesterol TC Triglycerides I, n=56; C, n=56	Intervention group but not control reduced BMI from baseline to follow-up but BMI not significantly different between groups at follow-up

Study	Outcomes	Summary
Dyslipidaemia		
Paulos <i>et al.</i> , 2005 ⁷¹	BMI baseline (kg/m²), mean (SD): NR	Appears to be significant difference from baseline to follow-up for weight
I: medication compliance and lifestyle modifications	16-week BMI (kg/m²) change: I, –0.4 (0.5); C, NR	in intervention group. Paper only reports change in BMI for intervention group (not control, assume it remains
C: usual care	BMI between-group difference (kg/m²): NR	similar to baseline). Does not report baseline weight or BMI, only change in
	There was no significant difference in baseline BMI between the two groups, but there was a significant decrease of 0.4 kg/m² within the intervention group	these variables. Completer analyses only
	WC baseline (kg), mean (SD): NR	
	Weight baseline (kg), mean (SD): NR	
	16-week weight change (kg), mean (SD): I, -1.0 (1.3); C, +1.1 (2.6)	
	Weight between-group difference (kg): NR	
	Smoking status:	
	One intervention participant smoked throughout the intervention (three Cigarettes per day); six control participants smoked at baseline, four of whom increased the number of cigarettes smoked per day by the end of the intervention	
	Alcohol status:	
	Fifty per cent of the intervention group and 72% of the control group did not drink alcoholic beverages. These numbers persisted until the end of the program, although 2 patients in the intervention group stopped drinking alcohol during the study period and 1 patient decreased his alcohol intake	
	Other outcomes:	
	 Cholesterol Drug-related problems Physical activity Quality of life Satisfaction Triglycerides 	
	I, n = 23; C, n = 19	

Study	Outcomes	Summary
Hypertension		
Zaragoza-Fernandez et al., 2012 ⁷²	BMI baseline (kg/m ²), mean (SD): I ($n = 76$), 30.8 (3.9); C ($n = 74$),	Short-term study but low attrition. Main focus is about controlling
I: diet and exercise	30.0 (4.1)	hypertension, BMI and weight appear fairly stable from baseline to follow-up
C: usual care	8-week BMI (kg/m²), mean (SD): I ($n = 71$), 30.4 (4.0); C ($n = 72$),	and between groups (slight reductions)
Hypertensive participants taking anti-hypertensive medication but not	29.8 (4.1)	Reports alcohol reduction, but only for intervention group (as measure of
controlled	BMI change (kg/m²): NR	adherence rather than effectiveness). Low attrition
	BMI between-group difference (kg/m²): NR	
	WC baseline: NR	
	Weight baseline (kg), mean (SD): I ($n = 76$), 78.3 (14.4); C ($n = 74$), 74.9 (12.4)	
	8-week weight (kg), mean (SD): I (n = 71), 77.6 (14.8); C (n = 72), 74.3 (12.2)	
	Weight change (kg): NR	
	Weight between-group difference (95% CI): NR	
	Other outcomes:	
	 Lifestyle behaviours (modification of diet, salt restriction, alcohol intake reduction, improving regular physical exercise) DBP SBP 	

BOCF, baseline observation carried forward; C, control; DBP, diastolic blood pressure; EQ, Exper_Quit; EQ-5D, European Quality of Life-5 Dimensions; HDL, high-density lipoprotein; I, intervention; IQR, interquartile range; LDL, low-density lipoprotein; LOCF, last observation carried forward; NR, not reported; p.p.m., parts per million; RC, Rosemary Conley; SBP, systolic blood pressure; SE, standard error; SW, Slimming World; TC, total cholesterol; WW, Weight Watchers.

Appendix 12 UK alcohol service evaluations that were excluded from the systematic review

Reason for exclusion: these service evaluations did not meet the inclusion criteria for the systematic review.

Reference	Location	Number of pharmacies	Design Period	Period	Duration of education	Delivery	Patients approached (A) and recruited (R)	Harmful/ hazardous drinkers	Referrals	Follow-up	Method used
Goodall T, Dawson P. A Feasibility Study: The role of Community Pharmacists in the Identification and Treatment of Hazardous Drinking. Leeds: Leeds PCT; 2006	Leeds	ம	ucB&A	3 months	N N	Pharmacist	A: NR R: 352	105	Z Z	3 months	FAST
Anonymous. Lloyds Pharmacy Alcohol Identification and Brief Advice (IBA) Service for NHS Birmingham. Birmingham: Lloyds Pharmacy; 2010	Birmingham	40	ucB&A 3 years	3 years	Z Z	Z Z	A: NR R: ≈5000	≈2900	Over 300	1 month	AUDIT
Blackwood L, Torrens J. NHS greater Glasgow and Clyde Alcohol Awareness Scratch Card Pilot. Glasgow: NHS greater Glasgow and Clyde; 2013	Glasgow and Clyde	30	ucB&A	Z Z	1 evening	Z Z	A: NR R: 1502	903	0	Z	Scratch card, based on AUDIT
Parsons G. Evaluation of the Alcohol Identification and Brief Advice (IBA) Service in Plymouth Healthy Living Pharmacies (November to December 2011). Plymouth: Devon Local Pharmaceutical Committee; 2013	Plymouth	14	ucB&A	ucB&A 1 month	1 evening plus e- learning	Pharmacy team	A: NR R: 515	191	∞	ZR	AUDIT-C

Reference	Location	Number of pharmacies	Design Period	Period	Duration of education	Delivery	Patients approached (A) and recruited (R)	Harmful/ hazardous drinkers	Referrals	Follow-up	Method used
Davies J, Gill J, Crisp M, Taylor D. Pan-London Pharmacy Alcohol Awareness Campaign. London: University College London School of Pharmacy; 2013	London	240	ucB&A	4 months	Online learning	Pharmacy team	A: NR R: 23,810	10,351	N.	Z Z	AUDIT-C via scratch card
Fitzgerald N, Stewart D. Drinking Interventions in Pharmacies Study (DIPS). Development, Implementation And Evaluation of a Pilot Project to Deliver Interventions on Alcohol Issues in Community Pharmacies. Aberdeen: The School of Pharmacy, The Robert Gordon University, 2006	Glasgow	∞	ucB&A	3 months	2 days	Pharmacist	A: NR R: 70	37	-	Various (4–8 months]	FAST
Bowhill J, Bowhill S, Evans D, Holden M, Nazar Z, Portlock J. An Interim Report on the Outcomes from the Portsmouth Health Living Pharmacy Initiative. Portsmouth: NHS Portsmouth; 2010	Portsmouth	32 (6-accredited HLPs)	ucB&A	1 month	Z Z	Pharmacy team	A: NR R: 3649	More than 1450 29	29	X X	Scratch card
South East Alcohol Innovation Programme Evaluation Report. Lundbeck UK Limited & the Centre for Public Innovation	Windsor and Maidenhead	9	ucB&A	Z Z	Z Z	<u>د</u> ک	A: NR R: 86 (62 MUR, 24 opportunistic)	34	Z Z	Z Z	AUDIT-C

Reference	Location	Number of pharmacies	Design Period		Duration of education	Delivery	Patients approached (A) and recruited (R)	Harmful/ hazardous drinkers	Referrals	Follow-up	Method used
Gray NJ, Wilson SE, Cook PA, Mackridge AJ, Blenkinsopp A, Prescott J, et al. Understanding and Optimising an Identification/Brief Advice (IBA) Service about Alcohol in the Community Pharmacy Setting. Final report. Liverpool: Liverpool PCT; 2012	Wirral	33	ucB&A	42 months NR	Z Z	Pharmacy team	A: NR R: 10,907	2461	Z Z	Z Z	AUDIT
Gray NJ, Wilson SE, Cook PA, Mackridge AJ, Blenkinsopp A, Prescott J, et al. Understanding and Optimising an Identification/brief Advice (IBA) Service About Alcohol in the community Pharmacy Setting. Final report. Liverpool: Liverpool PCT; 2012	Blackpool	<u>∞</u>	ucB&A NR		¥	Pharmacist and technicians	A: NR R: 522	142	X X	2 weeks and 3 months	AUDIT
Gray NJ, Wilson SE, Cook PA, Mackridge AJ, Blenkinsopp A, Prescott J, et al. Understanding and Optimising an Identification/Brief Advice (IBA) Service about Alcohol in the Community Pharmacy Setting. Final report. Liverpool PCT, 2012	Bolton	7	ucB&A	Z Z	1.5-hour session	Pharmacy team	A: NR R: 1035	159	Z Z	X X	AUDIT

Reference	Location	Number of pharmacies	Design Period	Duration of education	F Delivery	Patients approached (A) and recruited (R)	Harmful/ hazardous drinkers	Referrals	Follow-up	Method used
Gray NJ, Wilson SE, Cook PA, Mackridge AJ, Blenkinsopp A, Prescott J, et al. Understanding and Optimising an Identification/Brief Advice (IBA) Service about Alcohol in the Community Pharmacy Setting. Final Report. Liverpool PCT, 2012	Knowsley	17	ucB&A NR	E-learning	¥ Z	A: NR R: 2479	918	Z	2 weeks and 3 months	AUDIT
Gray NJ, Wilson SE, Cook PA, Mackridge AJ, Blenkinsopp A, Prescott J, et al. Understanding and Optimising an Identification/Brief Advice (IBA) Service About Alcohol in the Community Pharmacy Setting. Final report. Liverpool PCT, 2012	Sefton	10	ucB&A NR	Z Z	Z Z	A: NR 8: 398	101	Z	Z Z	AUDIT
Dowds J. Community Pharmacy Alcohol Scheme Evaluation Report. Monmouthshire: Monmouthshire Local health board; 2008	Monmouthshire Not stated	Not stated	ucB&A 6 months	ths 2 days	Pharmacist	A: NR R: ≈30	Z Z	Z	N N	Unclear
Evaluation of Drinkaware Berkshire Resources. Report by Shared Intelligence. 2014	Berkshire	151	ucB&A 8 weeks	S NR	Pharmacy team	A: NR R: NR	169 (from 300 who returned the questionnaire)	Z Z	Evaluation questionnaire	Drinkaware Kit

Reference	Location	Number of pharmacies	Design Period	Period	Duration of education	Delivery	Patients approached (A) and recruited (R)	Harmful/ hazardous drinkers	Referrals	Follow-up	Method used
Alcohol and EHC Brief Interventions & Alcohol Awareness with Brief Interventions. Hampshire and Isle of White Project IPC, 2009	Hampshire	50	ucB&A N	R	Online training	W Z	A: NR R: 214 (by EHC)	102	7	Z Z	Based on number of units
Alcohol and EHC Brief Interventions & Alcohol Awareness with Brief Interventions. Hampshire and Isle of White Project IPC, 2009	Rushmoor and Hart	10	ucB&A	K K	Online training	W Z	A: NR R: 794	420	14	N N	Based on number of units
Hughes G. <i>Alcohol</i> Screening in Community Pharmacies Final Report 2011. Surrey: NHS Surrey; 2011	Surrey	9	ucB&A	6 months	1 day	Pharmacist	A: NR R: 128	76	m	2 months	AUDIT-C and AUDIT
Dyoss M. <i>HLP Report</i> . Dudley: Dudley Public Health; 2013	Dudley	17 (part of HLP)	ucB&A	On-going (part of HLP)	Part of HLP training (Royal Society of Public Health Level 2)	Not stated	A: NR R: 280	82	5	N N	AUDIT
Community Pharmacy Alcohol Identification and Brief Interventions Pilot Evaluation Report. London Borough of Richmond upon Thames, 2013	Richmond Borough, London	4	ucB&A	2 months	Not stated	Pharmacist	A: NR R: 119	36	Not stated	Z Z	AUDIT-C and AUDIT

Reference	Location	Number of pharmacies	Design Period		Duration of education	Delivery	Patients approached (A) and recruited (R)	Harmful/ hazardous drinkers	Referrals	Follow-up	Method used
Templeton L. Windows Somerset of Opportunity: Reducing Alcohol- related Harm in Somerset. Evaluation of Alcohol Projects: Final Report. Somerset: Somerset Drug and Alcohol Partnership; 2013	Somerset	17	ucB&A	9 months	ucB&A 9 months Not stated	Pharmacy staff	A: NR R: 574	234 interventions given to those 'at high risk'	21 to Somerset single point of contact	Z Z	Reduced version of AUDIT
Khan NS, Norman IJ, Dhital R, McCrone P, Milligan P, Whittlesea CM. Alcohol brief intervention in community pharmacies: a feasibility study of outcomes and customer experiences. Int J Clin Pharm 2013;35:1178–87	London	26	ucB&A	5 months	ucB&A 5 months Not stated	Pharmacist and support staff	Pharmacist A: 927 (663 were and support eligible) staff R: 141	91 identified as risky drinkers	Harmful drinkers (n = 20) were referred to GP/specialist alcohol services	3 months	AUDIT-C

AUDIT-C, Alcohol Use Disorders Identification Test – Consumption; EHC, emergency hormonal contraception; HLP, healthy living pharmacy; MUR, medicine use review; NR, not reported; PCT, primary care trust; ucB&A, Uncontrolled before-and-after study.

EME HS&DR HTA PGfAR

PHR

Part of the NIHR Journals Library www.journalslibrary.nihr.ac.uk

This report presents independent research funded by the National Institute for Health Research (NIHR). The views expressed are those of the author(s) and not necessarily those of the NHS, the NIHR or the Department of Health