PUBLIC HEALTH RESEARCH

VOLUME 4 ISSUE 4 APRIL 2016 ISSN 2050-4381

Interventions to promote or maintain physical activity during and after the transition to retirement: an evidence synthesis

Susan Baxter, Lindsay Blank, Maxine Johnson, Emma Everson-Hock, Helen B Woods, Elizabeth Goyder, Nick Payne and Gail Mountain



Interventions to promote or maintain physical activity during and after the transition to retirement: an evidence synthesis

Susan Baxter,* Lindsay Blank, Maxine Johnson, Emma Everson-Hock, Helen B Woods, Elizabeth Goyder, Nick Payne and Gail Mountain

School of Health and Related Research, University of Sheffield, Sheffield, UK

*Corresponding author

Declared competing interests of authors: Professor Gail Mountain is a member of the National Institute for Health Research Health Technology Assessment Commissioning Board.

Published April 2016 DOI: 10.3310/phr04040

This report should be referenced as follows:

Baxter S, Blank L, Johnson M, Everson-Hock E, Woods HB, Goyder E, *et al.* Interventions to promote or maintain physical activity during and after the transition to retirement: an evidence synthesis. *Public Health Res* 2016;**4**(4).

Public Health Research

ISSN 2050-4381 (Print)

ISSN 2050-439X (Online)

This journal is a member of and subscribes to the principles of the Committee on Publication Ethics (COPE) (www.publicationethics.org/).

Editorial contact: nihredit@southampton.ac.uk

The full PHR archive is freely available to view online at www.journalslibrary.nihr.ac.uk/phr. Print-on-demand copies can be purchased from the report pages of the NIHR Journals Library website: www.journalslibrary.nihr.ac.uk

Criteria for inclusion in the Public Health Research journal

Reports are published in *Public Health Research* (PHR) if (1) they have resulted from work for the PHR programme, and (2) they are of a sufficiently high scientific quality as assessed by the reviewers and editors.

Reviews in *Public Health Research* are termed 'systematic' when the account of the search, appraisal and synthesis methods (to minimise biases and random errors) would, in theory, permit the replication of the review by others.

PHR programme

The Public Health Research (PHR) programme, part of the National Institute for Health Research (NIHR), evaluates public health interventions, providing new knowledge on the benefits, costs, acceptability and wider impacts of non-NHS interventions intended to improve the health of the public and reduce inequalities in health. The scope of the programme is multi-disciplinary and broad, covering a range of interventions that improve public health. The Public Health Research programme also complements the NIHR Health Technology Assessment programme which has a growing portfolio evaluating NHS public health interventions.

For more information about the PHR programme please visit the website: http://www.nets.nihr.ac.uk/programmes/phr

This report

The research reported in this issue of the journal was funded by the PHR programme as project number 12/133/20. The contractual start date was in February 2014. The final report began editorial review in April 2015 and was accepted for publication in November 2015. The authors have been wholly responsible for all data collection, analysis and interpretation, and for writing up their work. The PHR editors and production house have tried to ensure the accuracy of the authors' report and would like to thank the reviewers for their constructive comments on the final report document. However, they do not accept liability for damages or losses arising from material published in this report.

This report presents independent research funded by the National Institute for Health Research (NIHR). The views and opinions expressed by authors in this publication are those of the authors and do not necessarily reflect those of the NHS, the NIHR, NETSCC, the PHR programme or the Department of Health. If there are verbatim quotations included in this publication the views and opinions expressed by the interviewees are those of the interviewees and do not necessarily reflect those of the authors, those of the NHS, the NIHR, NETSCC, the PHR programme or the Department of Health.

© Queen's Printer and Controller of HMSO 2016. This work was produced by Baxter et al. under the terms of a commissioning contract issued by the Secretary of State for Health. This issue may be freely reproduced for the purposes of private research and study and extracts (or indeed, the full report) may be included in professional journals provided that suitable acknowledgement is made and the reproduction is not associated with any form of advertising. Applications for commercial reproduction should be addressed to: NIHR Journals Library, National Institute for Health Research, Evaluation, Trials and Studies Coordinating Centre, Alpha House, University of Southampton Science Park, Southampton SO16 7NS, UK.

Published by the NIHR Journals Library (www.journalslibrary.nihr.ac.uk), produced by Prepress Projects Ltd, Perth, Scotland (www.prepress-projects.co.uk).

Public Health Research Editor-in-Chief

Professor Martin White Director of Research and Programme Leader, UKCRC Centre for Diet and Activity Research (CEDAR), MRC Epidemiology Unit, Institute of Metabolic Science, School of Clinical Medicine, University of Cambridge; Visiting Professor, Newcastle University; and Director, NIHR Public Health Research Programme

NIHR Journals Library Editor-in-Chief

Professor Tom Walley Director, NIHR Evaluation, Trials and Studies and Director of the HTA Programme, UK

NIHR Journals Library Editors

Professor Ken Stein Chair of HTA Editorial Board and Professor of Public Health, University of Exeter Medical School, UK

Professor Andree Le May Chair of NIHR Journals Library Editorial Group (EME, HS&DR, PGfAR, PHR journals)

Dr Martin Ashton-Key Consultant in Public Health Medicine/Consultant Advisor, NETSCC, UK

Professor Matthias Beck Chair in Public Sector Management and Subject Leader (Management Group), Queen's University Management School, Queen's University Belfast, UK

Professor Aileen Clarke Professor of Public Health and Health Services Research, Warwick Medical School, University of Warwick, UK

Dr Tessa Crilly Director, Crystal Blue Consulting Ltd, UK

Dr Peter Davidson Director of NETSCC, HTA, UK

Ms Tara Lamont Scientific Advisor, NETSCC, UK

Professor Elaine McColl Director, Newcastle Clinical Trials Unit, Institute of Health and Society, Newcastle University, UK

Professor William McGuire Professor of Child Health, Hull York Medical School, University of York, UK

Professor Geoffrey Meads Professor of Health Sciences Research, Health and Wellbeing Research and Development Group, University of Winchester, UK

Professor John Norrie Health Services Research Unit, University of Aberdeen, UK

Professor John Powell Consultant Clinical Adviser, National Institute for Health and Care Excellence (NICE), UK

Professor James Raftery Professor of Health Technology Assessment, Wessex Institute, Faculty of Medicine, University of Southampton, UK

Dr Rob Riemsma Reviews Manager, Kleijnen Systematic Reviews Ltd, UK

Professor Helen Roberts Professor of Child Health Research, UCL Institute of Child Health, UK

Professor Jonathan Ross Professor of Sexual Health and HIV, University Hospital Birmingham, UK

Professor Helen Snooks Professor of Health Services Research, Institute of Life Science, College of Medicine, Swansea University, UK

Professor Jim Thornton Professor of Obstetrics and Gynaecology, Faculty of Medicine and Health Sciences, University of Nottingham, UK

Please visit the website for a list of members of the NIHR Journals Library Board: www.journalslibrary.nihr.ac.uk/about/editors

Editorial contact: nihredit@southampton.ac.uk

Abstract

Interventions to promote or maintain physical activity during and after the transition to retirement: an evidence synthesis

Susan Baxter,* Lindsay Blank, Maxine Johnson, Emma Everson-Hock, Helen B Woods, Elizabeth Goyder, Nick Payne and Gail Mountain

School of Health and Related Research, University of Sheffield, Sheffield, UK

*Corresponding author s.k.baxter@sheffield.ac.uk

Background: It has been argued that transition points in life, such as the approach towards and early years of retirement, present key opportunities for interventions to improve the health of the population. Interventions that may change or preserve activity levels around the time of retirement have the potential to provide benefits in terms of increased health and well-being for people in later life. Research has highlighted health inequalities in health statuses in the retired population and in response to interventions.

Objective: We aimed to conduct a systematic review and meta-synthesis of the types and effectiveness of interventions to increase physical activity among people around the time of retirement. We also aimed to identify factors that may underpin the effectiveness or acceptability of interventions, and how issues of health inequalities may be addressed.

Data sources: The following electronic databases were searched: (1) MEDLINE; (2) Applied Social Sciences Index and Abstracts; (3) The Cochrane Library (including The Cochrane Database of Systematic Reviews, Cochrane Central Register of Controlled Trials, Database of Abstracts of Reviews of Effects, Health Technology Assessment Database); (4) Cumulative Index to Nursing and Allied Health Literature; (5) Science Citation Index; (6) Social Science Citation Index; (7) PsycINFO; (8) Evidence for Policy and Practice Information and Co-ordinating Centre; (9) SPORTDiscus; (10) Social Policy and Practice; (11) Health Management Information Consortium; and (12) Sociological Abstracts. We also searched for grey literature, checked reference lists of included papers and screened other reviews.

Review methods: A systematic review of quantitative and qualitative literature was carried out between February 2014 and April 2015. The searches aimed to identify, first, evidence of effectiveness of interventions for older adults at the point of transition to retirement and, second, data relating to perceptions of barriers and facilitators to intervention effectiveness. A meta-synthesis of the two types of evidence was also carried out to provide further interpretation of the review findings.

Results: A systematic search of the literature identified a large number of potentially relevant studies. Of these, 103 studies examining the effectiveness of interventions and 55 qualitative papers met the criteria for inclusion. A review of the effectiveness literature indicated a dearth of studies that investigate interventions that specifically examine the transition to retirement. More general studies in older adults indicated that a range of interventions might be effective for people around retirement age. The qualitative literature indicated the importance of considering the appeal and enjoyment, and social aspects, of interventions. Although there were a range of different measures in use, many were self-reported and few studies included an evaluation of sedentary time. A meta-synthesis across the data types indicated that elements reported as significant by participants did not always feature in the interventions.

Limitations: Owing to the lack of evidence relating to the retirement transition, we examined the literature relating to older adults. The applicability of these data to people around retirement age may need consideration.

Conclusions: Although the retirement transition is considered a significant point of life change, only a small volume of literature has reported interventions specifically in this period. The included literature suggests that interventions should take account of views and preferences of the target population and evaluate effectiveness by measuring meaningful outcomes and using a control group design.

Study registration: This study is registered as PROSPERO CRD42014007446.

Funding: The National Institute for Health Research Public Health Research programme.

Contents

List of tables	XI
List of figures	xiii
Glossary	xv
List of abbreviations	xvii
Plain English summary	xix
Scientific summary	xxi
Chapter 1 Introduction	1
Aims and objectives	2
The population (patient) group	3
The intervention	3
Comparator	3
Outcomes	3
How this study has changed from protocol	3
Chapter 2 Methods	5
Development of the review protocol	5
Involvement of patients and the public	6
Identification of studies	7
Search strategies	7
First search	7
Second search	7
Citation searching	7
Grey literature	8
Sources searched	8
Search restrictions	8
Selection of papers	9
Inclusion and exclusion criteria	9
Data extraction strategy	11
Quality appraisal strategy	11
Data analysis and synthesis strategy	12
Effectiveness studies	12
Qualitative studies	12
Combining quantitative and qualitative data	12
Chapter 3 Results of the effectiveness review	13
Quantity of the evidence available	13
Quality of the research available	14
Type of evidence available	17
Study design	17

Population	17
Country of origin	17
Sex	17
Socioeconomic/educational status	18
Physical activity level	18
Age of participants	18
Retirement/employment	21
Intervention typology	22
Outcomes measured	22
Follow-up periods	25
Intervention effectiveness by typology	25
Education of health-care professionals	27
Counselling and advice	27
Group sessions	29
Individual exercise programmes	30
In-home telephone interventions	32
In-home combined diet and exercise interventions	33
Home-based interventions providing a pedometer/accelerometer	34
Computer-based interventions	35
Community-wide initiatives	37
Summary of effectiveness evidence from A1/A2 studies	38
What are the most effective interventions to maintain and/or increase physical activity	
in older people during and shortly after the transition to retirement?	38
What is the evidence regarding the impact of interventions in different populations	
and/or the potential for retirement to increase health inequalities?	44
The A3 studies	44
A3i papers (participants aged 70–75 years)	44
A3ii (participants aged 50–55 years)	51
Summary of effectiveness evidence from A3 physical activity personal exercise	
referral schemes	53
What are the most effective interventions to maintain and/or increase physical activity	
in older people?	53
What is the evidence regarding the impact of interventions in different populations	
and/or the potential for retirement to increase health inequalities?	56
Chapter 4 Results of review of the qualitative studies	57
Methods for the qualitative review	57
Inclusion and exclusion criteria	57
Search strategy	57
Data extraction and quality appraisal	57
Data synthesis	57
Quantity of evidence available	58
Quality of the evidence available	58
Type of evidence available	58
Factors that may underpin the effectiveness or acceptability of interventions during and	
after the transition to retirement	62
The experience of retirement in relation to physical activity	62
Interventions to increase physical activity in retirement	64
Individually prescribed interventions	64
Community interventions to increase physical activity in people of retirement age	
and older	66
Mass media campaigns	70
Engaging with physical activity at retirement age	71

Enabling and disabling factors for engaging with and maintaining involvement with	
physical activities at retirement age	73
Factors relating to equality of access	74
Factors relating to the acceptability of activities and interventions Individual factors	80
Intervention factors	80 84
Barriers and facilitators to carrying out physical activity at retirement age	86
burners and racintators to carrying out physical activity at retirement age	00
Chapter 5 Meta-synthesis of qualitative and quantitative evidence and	
exploration of applicability	89
Meta-synthesis of qualitative and quantitative data	89
Exploration of applicability Appropriateness of programme types	94 94
Factors influencing the amount of physical activity	95
Factors influencing whether or not someone around retirement age would take part	33
in a physical activity programme	96
Most important and least important factors	98
Chapter 6 Discussion and conclusions	99
The challenge of defining 'retirement transition'	99
The challenge of defining and measuring 'physical activity'	99
Effectiveness of the interventions	100
Comparison of findings with other reviews in the area	100
Applicability to the UK	102
Factors of implementation and acceptability and design of future interventions Theoretical underpinnings of interventions	103 103
Issues of health inequalities	103
Limitations	103
Recommendations for research	104
Implications for health care	105
Acknowledgements	107
References	109
Appendix 1 Search strategy	123
Appendix 2 Evaluation of study quality: intervention papers	125
Appendix 3 Tables detailing studies by their characteristics	141
Appendix 4 Quality appraisal of qualitative studies	151
Appendix 5 Studies excluded at full-paper review	157
Appendix 6 Extraction tables A1/2 intervention studies	171
Appendix 7 Extraction tables qualitative studies	229
Appendix 8 Applicability sessions feedback form	351

List of tables

TABLE 1 Tool for assessing the quality of effectiveness studies	11
TABLE 2 Quality appraisal tool for qualitative studies	12
TABLE 3 Summary of quality appraisal of effectiveness papers	15
TABLE 4 Details regarding age and/or age range provided in the included A1/2 papers	19
TABLE 5 Studies including reference to retirement/employment in reported participant characteristics	21
TABLE 6 Outcome measures relating to physical activity reported in the included papers	22
TABLE 7 Studies by length of follow-up	25
TABLE 8 Reference to retirement in the included A3i papers	45
TABLE 9 Study design A3i papers	46
TABLE 10 Country of origin A3i studies	47
TABLE 11 Participant sex A3i studies	48
TABLE 12 Reference to ethnicity or SES in the A3i papers	49
TABLE 13 Participant baseline activity levels A3i studies	50
TABLE 14 Reference to retirement in included A3ii studies	51
TABLE 15 Study design A3ii studies	51
TABLE 16 Country of origin A3ii studies	52
TABLE 17 Sex of participants A3ii studies	52
TABLE 18 Reference to ethnicity or SES A3ii studies	53
TABLE 19 Baseline activity levels A3ii studies	53
TABLE 20 Barriers and facilitators to successful physical activity outcomes	86
TABLE 21 Interventions containing positive elements reported in qualitative studies	90
TABLE 22 Number of participants identifying an element as an important influence on the amount of physical activity undertaken around retirement age	95

important influence on taking part in an activity programme around retirement age	97
TABLE 24 Evaluation of study quality: intervention papers	126
TABLE 25 Papers by study design	141
TABLE 26 Studies by country of origin	143
TABLE 27 Sex of study participants	145
TABLE 28 Studies categorised by activity level of participants	147
TABLE 29 Studies categorised by SES	149
TABLE 30 Quality appraisal of qualitative studies	152
TABLE 31 Studies excluded at full-paper review	157
TABLE 32 Excluded second search	165

List of figures

FIGURE 1 Process of selection of studies: first search	13
FIGURE 2 Process of selection of studies: second search	14
FIGURE 3 Number of intervention studies of each design	17
FIGURE 4 Number of intervention studies from each country	17
FIGURE 5 Number of intervention studies by sex of participants	18
FIGURE 6 Number of studies reporting socioeconomic characteristics of participants	18
FIGURE 7 Harvest plots for A1/A2 intervention studies	39
FIGURE 8 Harvest plots for A3 intervention studies	54
FIGURE 9 Number of studies from each country	58
FIGURE 10 Number of studies by age range of participants in years (not mutually exclusive)	59
FIGURE 11 Number of studies by study design	59
FIGURE 12 Number of studies including male/female participants	60
FIGURE 13 Number of studies by SES (education/income)	60
FIGURE 14 Number of studies by ethnicity	61
FIGURE 15 Number of studies by activity level	61
FIGURE 16 Number of studies by intervention type	62
FIGURE 17 Factors impacting access to physical activity in retirement	74
FIGURE 18 Number of studies reporting that elements were included in the intervention	89
FIGURE 19 Number of participants who identified a programme as preferred	95
FIGURE 20 Number of participants identifying a factor as an important influence	96
FIGURE 21 Number of participants identifying a factor as an unimportant influence	96

Glossary

Cohen's *d* A measurement of effect in terms of the mean difference between groups in standard deviation units.

Effect size A standardised way of measuring the mean size of the difference between two groups using units of standard deviation. The convention for rating effect sizes (Cohen's *d*) is as follows: a 'small' effect size is 0.20, a 'medium' effect size is 0.50 and a 'large' effect size is 0.80.

Hawthorne effect This refers to the potential for participants to change their behaviour because they are in a research study, rather than as the result of an intervention.

p-value (probability value) The probability that any difference between groups is the result of chance. Thus, the smaller the p-value, the greater the likelihood that the difference is not attributable to chance. The convention is to use the following levels of significance: p < 0.05 and p < 0.01.

List of abbreviations

BA BMI	before and after	ml/kg/minute	millilitres of oxygen per kilogram of body weight per minute
CASP	body mass index Critical Appraisal Skills Programme	OECD	Organisation for Economic Co-operation and Development
CI	confidence interval	OR	odds ratio
d	Cohen's d	RCT	randomised controlled trial
ERS	exercise referral scheme	SD	standard deviation
ES	effect size	SES	socioeconomic status
GP	general practitioner		

Plain English summary

The period around retirement may present a good opportunity to provide interventions that aim to increase or maintain physical activity in older adults. People finishing work may have opportunities to take up new activities or expand current activities. It is known that there are inequalities in society on the basis of socioeconomic status with regard to those who are more physically active in retirement and those who are less active.

We aimed to examine research that has already been published. We looked for studies that describe outcomes following interventions, or studies that describe the views of older adults as regards physical activity programmes. We searched for, and found, a large number of papers that were systematically analysed, in order to bring the results together.

We found only one paper that had been carried out in adults who were about to retire or were recently retired. All of the other studies included wider age ranges of older adults, and few mentioned how many of these adults were retired. The different types of interventions that we found included: training of health-care professionals; counselling and advice giving; group sessions; individual training sessions; in-home programmes; and community-wide initiatives.

Most of the approaches reported could apply to, and be beneficial for, those adults nearing retirement. However, the studies measured physical activity in many different ways, not all of which were meaningful. Older adults viewed enjoyment and socialising as important elements within activity programmes, but few interventions focused on this. The time around retirement is a significant point of life change, but little research has focused on this period.

Scientific summary

Background

It has been argued that transition points in life, such as the approach towards and early years of retirement, present key opportunities for interventions to improve the health of the population. With the increase in the numbers of retired adults within the population and the established link between exercise and health, interventions that may change or preserve activity levels around the time of retirement have the potential to provide benefits in terms of increased health and well-being for people in later life.

Research has highlighted health inequalities with regard to interventions and health status in the retired population. Socioeconomic status (SES) may moderate the impact of retirement on physical activity levels (with only higher social classes associated with increases in physical activity at retirement). There is the potential for appropriately targeted interventions to encourage physical activity and to ensure that inequalities in health and well-being are not widened as a result of behaviour change at retirement.

Therefore, there was a need to examine interventions that aimed to increase or maintain physical activity in older people during and shortly after the transition to retirement, and to identify how positive changes in activity levels at this key transition point can be effectively encouraged without exacerbating health inequalities in later life.

Aims and objectives

We aimed to conduct a systematic review and meta-synthesis of UK and international evidence on the types and effectiveness of interventions to increase physical activity among people around the time of retirement. The results of the review would inform the development and delivery of interventions to promote physical activity in the transition from paid work to retirement. Specific research aims were:

- 1. to systematically identify, appraise and synthesise UK and international evidence that reports outcomes resulting from interventions to maintain or increase physical activity in adults in the period immediately before or after their retirement from paid employment
- 2. to determine how applicable this evidence might be to the UK context
- 3. to identify factors that may underpin the effectiveness or acceptability of interventions, by exploring qualitative literature reporting the perceptions of older people and service providers regarding facilitators of or obstacles to successful outcomes
- 4. to explore how interventions may address issues of health inequalities.

The specific objectives to meet these aims were:

- 1. to identify the most effective interventions to maintain and/or increase physical activity in older people during and shortly after the transition to retirement by conducting comprehensive and systematic searches for published and unpublished effectiveness evidence (including grey literature)
- 2. to determine the principles of best practice for effective physical activity interventions in this population by considering the qualitative evidence to provide context for and an examination of social and cultural issues surrounding intervention effectiveness and acceptability
- 3. to examine any evidence regarding the impact of interventions in different populations and/or the potential for retirement to increase health inequalities
- 4. to generate a critical meta-synthesis of the evidence suitable to inform policy decisions and to be disseminate to relevant audiences.

Methods

A systematic review of the literature relating to the effectiveness of interventions for increasing or maintaining physical activity in adults around the period of retirement was carried out. The review also included qualitative studies (which report the views or perceptions or people rather than numbers) and the perceptions of older adults and service providers regarding physical activity and interventions around the period of retirement. The population under consideration was adults who were due to retire or who had recently retired. Any intervention that was described as having the purpose of increasing physical activity delivered in any setting and by any agent was within the scope of the work. Studies reporting any outcome relating to an effect on physical activity or the well-being of people around the transition to retirement were eligible for inclusion.

Comprehensive literature searches were undertaken from March 2014 to December 2014 to retrieve studies that met the review inclusion criteria. Searches were not limited by language or location but were restricted by date to studies published from 1990 onwards. Methods for the identification of relevant studies included electronic database searching, reference list checking and citation searching.

Data were extracted by two reviewers using a data extraction form devised for the purpose. Extracted data were checked by the team and disagreement was resolved by discussion. The appraisal of study quality was performed using tools based on established criteria for considering risk of bias, with separate tools for the intervention studies and the qualitative papers. Results are presented by narrative synthesis of the effectiveness studies, thematic synthesis of the qualitative data and a meta-synthesis of the two review components. A meta-analysis of intervention effectiveness across the body of literature was not possible owing to the heterogeneity of intervention content and outcome measurement. Following completion of the review, a series of public involvement sessions with people who had retired and staff providing services to older adults were carried out in order to explore the applicability of the findings.

Results

The review of effectiveness literature included 103 papers that reported findings following interventions. We identified a large volume of papers that described study populations as being older adults. However, we found only one paper that specifically referred to its participants as being recently retired. Apart from this one paper, all other intervention literature that we identified provided only age bands or average ages for study populations, with a minority including references to numbers of people in employment/not in employment and a smaller number still including references to retirement. We therefore adopted an approach to selecting papers for review based on age as a proxy for the period of retirement transition where this was not specifically reported.

We developed a grading system of applicability for the papers, with A1 papers having populations described as recently retired or about to retire, A2 papers having a population mean or median of age 55–69 years, A3i papers having a population mean/median in the age range 70–75 years, and A3ii papers having a population mean/median of 49–54 years of age. Owing to the large volume of literature identified, we took the decision to exclude papers that had study participants with an average age of > 75 years or < 49 years of age, as these adults were furthest from retirement age and the data may have had limited applicability to our research questions. The review therefore included 64 papers reporting interventions in populations of older adults in our proxy retirement transition period of mean age 55–69 years and a further 39 papers reporting interventions in those with an average age of 49–54 or 70–75 years.

The included effectiveness literature was of a reasonably high quality in terms of study design, with a large proportion (35) of the A1/A2 papers reporting studies using a randomised controlled design, and 18 papers reporting studies using a cluster randomised design. The greatest proportion of this work was reported by authors based in the USA (32 papers), followed by those based in the Netherlands and then Australia/New Zealand. We considered international variation in laws and retirement ages during the review. Three of the A1/A2 papers were from the UK. We identified only one study that described participants as being of predominantly low SES and one paper with participants from a minority ethnic population. The majority of studies either were unclear regarding education/SES or included diverse participants.

The intervention approaches encompassed: training of health-care professionals; counselling and advice giving; group sessions; individual training sessions; in-home exercise programmes; in-home computer-delivered programmes; in-home telephone support; in-home diet and exercise programmes; and community-wide initiatives. The majority of papers reported some intervention effect, with evidence of positive outcomes for all types of programmes. As described above, there was a dearth of evidence specifically referring to the retirement transition period. There was no indication that the interventions in our included papers would be unsuitable or not effective for our target population.

We were unable to find any evidence within the included papers that the transition to retirement period was or was not a significant point for intervention. The only observation regarding differences in outcome between population subgroups mentioned by some authors related to the potential for older participants to achieve less improvement in physical activity than younger participants.

The review of qualitative studies included 55 papers. The data provide detailed descriptions of factors that may influence physical activity in retirement and the uptake of interventions. The importance of a social element to exercise, differing views of exercise versus physical activity and the influence of social and environmental factors are outlined. The review highlighted that the value of physical activity relates not only to its positive physical effects and weight-control effects but also to its importance as a source of increased self-worth, self-efficacy, self-esteem and independence.

We completed a meta-synthesis across the two forms of data by examining features reported as positive elements in the qualitative papers and comparing these with the content and delivery of the interventions. There were eight key aspects identified: ease of accessibility; affordability; daytime provision; appropriateness of timing in terms of point in life; the inclusion of social elements; the inclusion of challenges or goal-setting; whether the intervention is modified for sex/gender or culture; and whether or not the programme is tailored for the individual. The aspects that appeared to be included in interventions the least were the provision of interventions at an appropriate point in time for the individual and the provision of a social element. The aspects most often included were daytime provision and individual tailoring.

Following completion of the review, we presented and discussed the findings at a series of sessions with groups of retired people and staff providing services to older adults. Data from both groups echoed the main findings that social elements and paying attention to individual preferences are important.

Limitations

The most substantial limitation to the review was the lack of intervention studies that identified their population as being about to retire or recently retired. Instead, the primary studies used age bands or average age to define populations, with few studies including any reference to employment/retirement characteristics. Even in those studies that did include this, the information was frequently unclear.

Conclusions

Studies of physical activity interventions in older adults indicate that a range of interventions might be effective for maintaining or increasing physical activity in people around the time of retirement. There is currently a raft of different measures in use, with many self-reported measures and few studies including an evaluation of sedentary time. Although the retirement transition is considered a significant point of life change, little literature has reported interventions during this period. Any interventions developed in the future should take account of the views and preferences of the target population and should evaluate effectiveness by measuring meaningful outcomes and a control group design.

Recommendations for research

- 1. Studies are needed that are carried out specifically in adults in the period immediately before or shortly after retirement. It is not currently known whether or not the transition to retirement provides a key opportunity for interventions to effect change in physical activity levels throughout older life.
- 2. Studies that are carried out in older adults should include specific references to the retirement status of participants when reporting characteristics of participants.
- 3. Future studies should include objective measures of activity and should not be reliant on self-reported data.
- 4. In addition to including measured as well as self-reported evaluation, there is a need for studies to include no-intervention rather than comparator intervention control arms. There was the risk of a Hawthorne effect during some studies that had a no-intervention rather than a comparator intervention, and this potential threat needs to be fully considered in the analysis and reporting of results.
- 5. There is currently a diverse range of outcome measures in use, including those that relate to levels of activity, levels of fitness, psychosocial elements and correlates of physical activity, which reflects a lack of consensus about the aims of physical activity interventions. If the effectiveness of different interventions is to be compared, there needs to be greater consistency regarding the choice of primary and secondary outcome measures.
- 6. Future research should consider both the meaningfulness of the outcome measures uses and the inclusion of measures of sedentary behaviour in order to further investigate where time spent on other aspects of life is being reduced in order to increase physical activity time.
- 7. Future research should consider the views and perceptions of the target population in the development and introduction of interventions. Although social elements were described as important, few studies outlined this as a core aspect of interventions. A key theme in the qualitative data was the need for interventions to be viewed as attractive to potential participants, with the need also for programmes to be perceived as enjoyable, although few interventions described these aspects as being important in their design.
- 8. A large proportion of studies were carried out with predominantly female participants. There is an evidence gap regarding interventions for males. There was evidence that the different sexes may benefit from interventions tailored to them; for example, women enjoyed the social aspects of physical activity, whereas men may prefer individual programmes. Again, future interventions should explore the potential importance of tailoring interventions by sex or culture.

Implications for health care

- 1. There are currently few data available regarding the effectiveness of interventions that aim to maintain or enhance physical activity in adults around the time of retirement. It is not possible, therefore, to make conclusive recommendations to underpin policy and practice beyond indicating that a range of interventions including individual and group programmes may be effective in this population.
- 2. Interventions that do exist for older adults require robust evaluation in order to determine their suitability for use in those around retirement transition.
- 3. Factors that may be associated with enhanced outcomes following intervention are: inclusion of a social element; free or low cost; and being perceived as attractive to an individual. There was variation in individual preferences for type of activity, and there is a need to offer a range of options for individuals to select from rather than a 'one size fits all' approach.
- 4. There is currently a dearth of evidence to inform the selection and implementation of interventions that may reduce differences in levels of physical activity following retirement, as well as a dearth of evidence on the impact on health inequalities. Qualitative evidence suggests the importance of interventions being perceived as appropriate for sex/gender and culture. This aspect was examined only rarely in the identified literature.

Funding

Funding for this study was provided by the Public Health Research programme of the National Institute for Health Research.

Chapter 1 Introduction

With a growing proportion of the population approaching the age of retirement, there has been an increasing focus on how this sector of society can maintain their independence and mental and physical well-being as they age. The potential future demand for health care in this population suggests that this stage of life would be an opportune time at which to intervene with health-promotion activities.

It has been argued that transition points in life, such as the approach towards and the early years of retirement, present key opportunities for interventions to improve the health of the population.¹ In particular, the transition to retirement is associated with changes in physical activity levels as a result of changing lifestyle, and this period is thus a particularly important time at which to intervene in order to increase or maintain levels, especially in lower socioeconomic groups.¹

With the increase in the numbers of retired adults within the population, and the established link between exercise and health, interventions that may increase or preserve activity levels around the time of retirement have the potential to provide benefits in terms of increased health and well-being for people in later life. There are also potential economic benefits from a reduction in health-service use. The nature of the retirement transition has undergone considerable change in recent years, with varying patterns of work, the abolition of the compulsory retirement age and increases in the numbers of people in part-time employment.² These changes may all blur the boundary between working life and retirement, making the process of retirement transition potentially more complex.

It has been recognised for some years that a large proportion of people aged over 50 years are sedentary (i.e. take < 30 minutes of moderate-intensity physical activity a week), and few people take the recommended levels of activity for improving health (30 minutes of moderate physical activity, such as brisk walking, household chores or dancing, at least five times a week).³ Physical activity is known to have a wide range of health benefits, including the potential to reduce the risk of cardiovascular disease, diabetes, some cancers, disability and falls,^{3–8} and to improve overall quality of life in older people.^{4–8} In view of these important benefits, the generally low levels of physical activity in this population are a cause for concern.^{9,10}

The transition to retirement may provide a significant opportunity to encourage people to maintain or increase their activity levels. Retirement can represent a major life change for individuals, with changes or disruptions to daily routines and self-perceptions. Retirement may, therefore, enable individuals to make changes to their activity levels that are much more difficult to make or sustain when their circumstances or environment remain the same. Interventions that provide the opportunity or motivation for individuals to maintain or increase physical activity at the point of retirement therefore have the potential to make an important contribution to establishing a healthier older adult population.

The number of people aged 65 years and over is projected to rise by nearly 50% (48.7%) in the next 20 years to over 16 million people worldwide.¹¹ It is therefore increasingly important to maintain a healthy older population with individuals who are able to contribute to society (e.g. by engaging in voluntary work or by acting as carers for spouses or grandchildren). Thus, there is a need to examine interventions that aim to increase or maintain physical activity in older people during and shortly after the transition to retirement and to identify how positive changes in activity levels at this key transition point can be effectively (and cost-effectively) encouraged, without exacerbating health inequalities in later life.

In addition to the need to encourage physical activity in the older adult population, recent systematic reviews have highlighted health inequalities in response to physical activity interventions and inequalities in levels of physical activity and health status in the retired population.^{12,13} Appropriately targeted interventions have the potential to encourage physical activity at this life transition and to ensure that inequalities in health and well-being are not widened at retirement. This is particularly true where retirement is a positive choice (i.e. for those with more resources and/or better health) rather than an enforced and negative change in employment and financial status (i.e. for those with fewer resources and/or poorer health).

Recent systematic reviews of evidence (summarised later in this report) suggest that, without intervention, physical activity levels after retirement tend to increase in older people from higher socioeconomic groups, but decrease in those in lower socioeconomic groups. Socioeconomic status (SES) may moderate the impact of retirement on physical activity levels (with only higher social classes associated with increases in physical activity at retirement). Studies have also described that particular barriers among those from low socioeconomic backgrounds may include a lack of time owing to increased family responsibilities and the attachment of low personal value to recreational physical activity. Inequalities may also be the result of wider environmental or ecological factors or differing access to technology between populations. Therefore, the point of retirement appears to present a risk for widening health inequalities across different socioeconomic classes.

Aims and objectives

We aimed to conduct a systematic review and meta-synthesis of UK and international evidence on the types and effectiveness of interventions to increase physical activity among people around the time of retirement, including data regarding factors that may enhance or mitigate outcomes. The results of the review could inform the development and delivery of interventions to promote physical activity in the transition from paid work to retirement. Specific research aims were:

- 1. to systematically identify, appraise and synthesise UK and international evidence reporting outcomes resulting from interventions to maintain or increase physical activity in older adults in the period immediately before or after their retirement from paid employment
- 2. to determine how applicable this evidence might be to the UK context
- 3. to identify factors that may underpin the effectiveness or acceptability of interventions by exploring qualitative literature reporting the perceptions of older people and service providers with regard to facilitators or obstacles to successful outcomes
- 4. to explore how interventions may address issues of health inequalities.

The specific objectives to meet these aims were:

- 1. to identify the most effective interventions to maintain and/or increase physical activity in older people during and shortly after the transition to retirement by conducting comprehensive and systematic searches for published and unpublished effectiveness evidence (including grey literature)
- 2. to determine the best practice principles for effective physical activity interventions in this population by considering the qualitative evidence to provide context and examination of social and cultural issues surrounding intervention effectiveness and acceptability
- 3. to examine any evidence regarding the impact of interventions in different populations and/or the potential for retirement to increase health inequalities
- 4. to generate a critical meta-synthesis of the evidence suitable to inform policy decisions and disseminate to relevant audiences.

The population (patient) group

This systematic review considered older adults who were about to retire or who had recently retired.

The intervention

Interventions examined had the reported aim of maintaining or increasing physical activity, delivered in any context and by any method.

Comparator

The review included studies with any comparator or no comparator.

Outcomes

Outcomes of interest were those relating to physical activity levels recorded by validated measures/scales, or other indirect measures such as hours of activity, well-being or measures of physical or mental health.

How this study has changed from protocol

At the outset of the review we had not intended to specify an age range for inclusion, as retirement age may vary and the length of the transition period could also differ between individuals. In the protocol we stated that we would revisit this decision as the review progressed. We were able to identify only one paper that specifically referred to the study population as being about to retire or newly retired, with the majority of studies describing populations of older adults by average age or age range only. We therefore took the decision to develop an applicability categorisation based on age, which we used as a proxy for the retirement transition period, as described in *Chapter 2*.

Owing to the nature of the identified literature, we were unable to carry out our planned meta-analysis. Although there was a good number of studies with experimental designs, the heterogeneity in outcomes measured and the small number of studies with no-intervention comparators precluded an examination of effectiveness by meta-analysis. We therefore completed a narrative summary and used Harvest plot visual summaries.

We also carried out an alternative form of meta-synthesis across the quantitative and qualitative literature to that originally planned. The lack of quantitative studies relating to specific interventions precluded use of the qualitative data as explanatory insight into intervention outcomes. Instead, we combined the two sets of data via a comparison of intervention content reported in effectiveness papers, versus optimal content as reported in the qualitative papers.

In the original proposal we had stated that we would provide audio summaries for each of the included papers in order to enhance accessibility of the research to a lay audience. Owing to the extensive volume of included literature, we have instead produced an accessible screencast presentation which summarises the background to the study, the methods and the findings (see http://youtu.be/47jA4OUWfdQ).

Chapter 2 Methods

A number of reviews of physical activity interventions for older adults have been carried out. However, a broad-based systematic review examining both qualitative and quantitative evidence across all forms of intervention in adults around the point of transition to retirement was needed. We adopted a review method that was able to combine multiple data types to produce a broad evidence synthesis. We believe that this approach was required to best examine the international evidence on interventions and to ascertain whether or not and how these interventions would be best applied in a UK context, in order to inform future guidelines and the development and implementation of effective interventions across the population.

Development of the review protocol

A review protocol was developed prior to beginning the study. The protocol outlined the research questions, and detailed methods for carrying out the review in line with guidance from the Centre for Reviews and Dissemination.¹⁴ The protocol encompassed: methods for identifying research evidence; method for selecting studies; method of data extraction; the process of assessing the methodological rigour of included studies; and synthesis methods. The protocol was registered with the PROSPERO database as CRD42014007446.

In the scoping phase of the project, we consulted with a range of stakeholders including older people, professionals working with older people and researchers with expertise in the field, in order to assist in the development of the scope of our review and the search terms used. In total, 35 people contributed to the consultation process in informal focus-group settings.

All participants were asked to discuss the following three questions:

- 1. What characteristics best describe an older person? How old is 'older' and how does this relate to retirement?
- 2. What activities do you think would help an older person to remain healthy in retirement?
- 3. What might stop an older person from being active in retirement?

Overall, there was a considerable degree of consensus between participants in the group discussions. In terms of describing an older person, all respondents took the view that it was inappropriate to define being older in relation to a particular numerical age. Professionals did note that many services (such as in the NHS/social care) define older age as starting at 65 years, although they did not necessarily consider that this criterion should be applied throughout society. Many participants highlighted that the definition of 'older' has changed over time, as people are living longer and working longer (by choice or necessity). In relation to this, it was noted that retired people are not necessarily 'old'.

'Old' seemed to be defined as 'someone older than you' and was described as being dependent on underlying health conditions. For example, a 60-year-old person with a chest condition might seem older than a 90-year-old in good health. It was also described as being dependent on 'who you are as a person and the life you have lived'. Older people in the groups highlighted that you were only old when you felt that you were old, suggesting that definitions are related to individual state of mind as well as to physical health.

A broad range of activities were reported in respect to staying healthy in retirement. These ranged from activities that were clearly defined as physical activity (e.g. walking, cycling, swimming, tai chi), but also activities such as volunteering, running a social group, getting a dog and being a carer, which all required physical activity, but in which this was not seen by participants as being the main purpose of the activity. Participants also mentioned the importance of motivation to staying active and that participating in a group activity (such as a walking group) might improve motivation owing to the social aspects of such activities. Reducing isolation or replacing the loss of interaction with work colleges was described as important.

Factors that were outlined as potential barriers to remaining active in retirement were ill health (including the side effects of prescribed drugs), feeling tired, the physical environment, poor access to public transport or leisure facilities, having to care for someone else (such as a partner or grandchildren) and a lack of confidence, or depression. There was also discussion regarding expectations of how a retired person should behave; for example, the expectation that when you retire you slow down makes it acceptable to do so. The groups also highlighted the influence of the way in which retirement had come about (forced retirement vs. choosing to retire); for example, in situations where ill health or an accident had forced retirement, it was harder to then be active.

The results of these consultations influenced how we defined the parameters of the review. The input that we received confirmed the need to have broad inclusion criteria in relation to the types of intervention that we would consider, ensuring that activities such as volunteering, which may not be considered physical activity traditionally, were eligible for the review and specifically included in search strategies. This consultation also provided valuable input regarding age inclusion criteria, with the emphasis that retirement did not mean a specific age, but instead could occur over a range in time. This underpinned our decision not to set age-limit parameters to the review at the outset of the work.

Involvement of patients and the public

In addition to the involvement of patients and the public during the scoping phase described above, the advisory group for the project also had representation from retired people. This was of benefit to the study in terms of providing advice on the application prior to submission, providing advice during the ongoing review regarding key terms during the searching phase of the work, and later input into the process in order to assist the team in understanding and interpreting the review findings. The inclusion of patient and public members on the advisory group was also valuable in terms of identifying avenues for dissemination and translating the key messages of the work for a lay audience.

Following completion of the review, we presented and discussed the findings at a series of sessions with groups of retired people and staff providing services to older adults. We sought views regarding whether or not there may be issues of applicability of the evidence to the retirement transition in terms of if any of the interventions described in the literature may not be suitable for people around retirement; how far the factors reported in the qualitative literature may influence the amount of physical activity people close to retirement may do; and if elements of interventions reported may influence whether or not someone around retirement would take part in them. This phase of the work provided valuable insights into the translation and applicability of the study findings to the retirement population.

Identification of studies

Search strategies

A systematic and comprehensive literature search of key health and medical databases was undertaken from March to December 2014. The searching process aimed to identify studies that reported the effectiveness of interventions for people around the transition to retirement, as well as studies that reported the views and perceptions of older adults and staff regarding interventions. Searching was carried out for both reviews in parallel, with allocation to either effectiveness or qualitative reviews at the point of identification and selection of studies for potential inclusion. The search process was recorded in detail and included lists of databases searched, the dates on which searches were run, the limits applied, the number of hits and duplication as per Preferred Reporting Items for Systematic Reviews and Meta-Analyses guidelines. The search strategy is provided in *Appendix 1*.

The search strategy was developed by the information specialist on the team (Helen Buckley-Woods) who undertook electronic searching using iterative methods to create a database of citations using Reference Manager version 12 (Thomson ResearchSoft, San Francisco, CA, USA). The searching process was both iterative and emergent, ¹⁶ with the results of an initial search informing the development of a subsequent search strategy (and so on), in order to explore fully the evidence relevant to the research questions. Database searching alone is not sufficient to provide the necessary evidence for a systematic review^{17,18} so 'supplementary' searching techniques, such as citation searching, were employed to ensure a comprehensive approach to identifying the evidence. As public health evidence is typically dispersed across a number of disciplinary fields, a wide variety of data sources were searched to include medicine and health, social science and specialist bibliographic databases (such as SPORTDiscus). Sources to identify grey literature were also explored. Searches were limited to 1990 to present where sources allowed.

First search

An initial search was developed using terms that reflect the concept of the transition into retirement combined with terms that reflect the concept of physical activity. 'Retirement' terms were broad to reflect the population of interest and the varied circumstances of 'retirement' (i.e. not only from full-time employment). Hence, terms for redundancy, 'empty-nest' and other similar circumstances of role change (such as becoming a mature student) were included. The search strategy was informed by an existing scoping search and incorporated suggestions for terms and concepts from the project team and as a result of consultation in stakeholder workshops.

Second search

The initial search retrieved a limited number of papers that specifically referred to the transition to retirement or to retirement as a concept. In order to assess whether or not this was a true reflection of the published literature, a new search was developed which used terms for older age to reflect the population of interest. These terms were combined with the terms for physical activity that were used in the initial search. Combining only these two facets of the question would retrieve unmanageable numbers of papers, so a modified study filter was applied to identify quantitative studies of either clinical trial or observational design.

Citation searching

In addition to standard electronic database searching, citation searching was undertaken later in the project (November–December 2014). Two sets of papers were used for citation searches. First, citations to a small set of existing reviews on the topic of interest were retrieved. Second, citations to both qualitative and quantitative included papers were identified, producing a further substantial set of results.

Grey literature

Searches for grey literature were undertaken in order to identify any reports or evaluations of 'grass roots' projects or other evidence not indexed in bibliographic databases and also to minimise problems of publication bias. These searches were either in specific grey literature sources such as 'Index to Theses' and 'OpenGrey' or by searching specific topic-relevant websites.

Sources searched

The following electronic databases were searched for published and unpublished research evidence from 1990 onwards:

- Applied Social Sciences Index and Abstracts (via ProQuest).
- Cumulative Index to Nursing and Allied Health Literature (via EBSCOhost).
- Cochrane Library, including Database of Abstracts of Reviews of Effects, Cochrane Central Register of Controlled Trials, Health Technology Assessments and Cochrane Database of Systematic Reviews (via Wiley).
- Health Management Information Consortium (via Ovid).
- MEDLINE and MEDLINE In-Process & Other Non-Indexed Citations (via Ovid).
- Science Citation Index via Web of Knowledge (Thomson ISI).
- Social Science Citation Index via Web of Knowledge (Thomson ISI).
- Sociological Abstracts (via ProQuest).
- PsycINFO (via Ovid).
- Social Policy and Practice (via Ovid).
- SPORTDiscus (via EBSCOhost).
- Evidence for Policy and Practice Information and Co-ordinating Centre Databases: Bibliomap, Database
 of Promoting Health Effectiveness Reviews, Trials Register of Promoting Health Interventions.
- The database on Obesity and Sedentary behaviour studies: http://eppi.ioe.ac.uk/.
- Open Grey: www.opengrey.eu/.
- Index to Theses: www.theses.com.eresources.shef.ac.uk/default.asp.
- Conference Papers Index Science and Social Science (via Web of Science).
- Department of Health: www.dh.gov.uk.
- BHF national centre for physical activity: www.bhfactive.org.uk/.
- U3 A: www.u3a.org.uk/.
- Web search (Duck Duck Go): https://duckduckgo.com/.

All citations were imported into Reference Manager (version 12) and duplicates deleted prior to scrutiny by members of the team.

Search restrictions

Searches were limited by date (1990 to present), as the review was aiming to synthesise the most up-to-date evidence. The searches did not set an English-language restriction. We included studies published in developed countries and, although we intended that the review would be predominantly limited to work published in English to ensure that papers were relevant to the UK context, we aimed to search for and include any additional key international papers that had an English abstract and that we were able to obtain.

Selection of papers

Inclusion and exclusion criteria

Population

We aimed to include studies that were carried out with people during and shortly after the transition to retirement. However, we also considered studies of other populations for which we might be able to make an association with the recently retired population, for example, people who have been made redundant or who have given up work to become a carer. Our key population was therefore older people who were not in paid employment (part- or full-time), and those about to leave paid employment.

Following input during our initial consultation phase, which emphasised that retirement did not begin at a particular age, we aimed to be flexible in our definition of 'retired people', as there is no clear and universally accepted definition. We did not, therefore, initially intend to impose age restrictions on our searching beyond an inclusive definition of 'older adults' as being 50 years and over (thus ensuring that retirement in different professions such as the police force were included). As outlined in our study protocol, further on in the process we intended to consider the relevance and applicability of including studies of older adults of any age in the synthesis.

Following completion of the initial phases of searching, as a result of the types of study that we were finding, we developed a system of applicability criteria with age serving as a proxy for retirement transition (see *Process of selection of studies*). These criteria excluded studies with participants below the age of 49 years or over 75 years, as these were furthest from statutory retirement ages and were considered to have limited applicability to the about-to retire or recently retired population.

We excluded study populations in which the intervention was provided for a specific clinical condition (e.g. people with coronary heart disease or following specific cardiac events such as heart attack, diabetes, cancer or osteoarthritis). We also excluded papers that described the study sample as being elderly and frail or as having limited mobility. We did not exclude patients who visited their general practitioner (GP) for a consultation and were recruited via this means to a non-clinical physical activity intervention.

Interventions

We included studies of any intervention aiming to increase and/or maintain levels of physical activity which could be applied to those older adults in the transition to retirement. We did not place any limitations regarding the setting/context in which interventions were conducted. Physical activity interventions delivered in any setting that were targeted at, or had the potential to affect, older people in the transition to retirement were eligible for inclusion, for example, health settings, community settings and residential/ supported care settings and community/voluntary sector groups.

We excluded interventions that had the purpose of improving a clinical condition rather than increasing physical activity more generally. We excluded interventions that were described as aiming to increase stretching/flexibility or balance rather than activity and those described as specifically aiming to reduce falls in older people.

Outcomes

Physical activity is defined by the World Health Organization as 'any bodily movement produced by skeletal muscles that requires energy expenditure'.¹⁹ We therefore adopted a broad inclusion criteria in terms of outcomes. This included outcomes that measure physical activity directly using a validated scale or other tool, as well as those that report indirect measures related to physical activity, such as hours of gardening or participating in walking groups. We also included papers reporting other relevant outcomes such as social, psychological, behavioural and environmental factors related to increasing and/or maintaining physical activity in older people. We excluded papers that reported exclusively clinical outcomes such as cardiac function tests and blood sugar levels (papers with both clinical and physical activity outcomes were eligible for inclusion). We excluded studies concerned solely with stretching and flexibility outcomes.

Comparators

All comparator conditions were considered, as well as interventions with no concurrent comparator.

Study design

With the increasing recognition in the literature that a broad range of evidence is needed to inform the depth and applicability of review findings, experimental, observational and qualitative studies were included in the review. The review included designs that may be termed randomised controlled trials (RCTs), randomised crossover trials, cluster randomised trials, quasi-experimental studies, non-RCTs, cohort studies, before and after (BA)/longitudinal studies, case-control studies and qualitative studies. We excluded studies using a survey design. In order to maximise relevance, we included grey literature from the UK.

Other inclusion/exclusion criteria

We included studies from any developed country that is a member of the Organisation for Economic Co-operation and Development (OECD). As outlined above, we included studies published in English, and considered translations of those studies with relevant English abstracts. As noted above, the cut-off date for studies was 1990.

Process of selection of studies

Citations retrieved via the searching process were uploaded to a Reference Manager database. This database of study titles and abstracts was independently screened by two reviewers and disputes were resolved by consulting other team members. This screening process entailed the systematic coding of each citation according to its content. Codes were applied to each paper based on a categorisation developed by the team from previous systematic review work. The coding included categorising papers that fell outside the inclusion criteria (e.g. excluded population, excluded design, excluded intervention) as well as citations potentially relevant to the clinical effectiveness review and those potentially relevant to the qualitative review.

Full-paper copies of all citations coded as potentially relevant were then retrieved for systematic screening. Papers excluded at this full-paper screening stage were recorded and details regarding the reason for exclusion were provided.

Following our two large electronic database searches, we examined the scope of the literature that we had identified, and revisited our study questions and population age inclusion criterion. We had identified a large number of papers that described study populations as being older adults and/or those aged 40 years and over. However, we had found only one paper that specifically referred to the participants as being recently retired. Apart from this one paper, all other literature we identified provided only age bands or average ages for their study populations, with a minority including references to numbers in employment/ not in employment and a smaller number still making reference to retirement. The nature of the identified literature therefore led us to further consider which types of papers provided data from older adult study participants that would best answer our research question and were therefore most applicable to those in the phase of retirement transition.

We adopted an approach to the selection of papers for review based on using age as a proxy for the period of retirement transition, where this was not specifically reported. We developed a grading system of applicability for the papers, whereby A1 papers had populations described as recently retired or about to retire, A2 papers had a population mean or median age of 55–69 years, A3i papers had a population mean/median in the range of age 70–75 years, and A3ii papers had a population mean/median of age 49–54 years. Owing to the large volume of literature identified (see *Figures 1* and *2*) we took the decision to exclude papers that had study participants with an average age of over 75 years or below 49 years, as these adults were furthest from retirement age and the data may have had limited applicability to our research question. A report from the OECD²⁰ provides the statutory retirement age for men and women in each OECD country. It outlines that the age is either 65 or 67 years in all but three countries (68 years in two countries and 69 years in one). Further information regarding this selection process is detailed in the results section.

Data extraction strategy

Studies that met the inclusion criteria following the selection process above were read in detail and data were extracted. An extraction form was developed using the previous expertise of the review team to ensure consistency across the data retrieved from each study. The data extraction form recorded authors, date, study design, study aim, study population, comparator (if any), details of the intervention (including who provided the intervention, type of intervention and dosage). Three members of the research team carried out the data extraction. Data for each individual study were extracted by one reviewer and, in order to ensure rigour, each extraction was checked against the paper by a second member of the team.

Quality appraisal strategy

Quality assessment is a key aspect of systematic reviews in order to ensure that poorly designed studies are not given too much weight so as not to bias the conclusions of a review. As the review included a wide range of study designs, assessment required a sufficiently flexible and appropriate tool. Quality assessment of the effectiveness studies was therefore based on the Cochrane criteria for judging risk of bias.²¹ This evaluation method classifies studies in terms of sources of potential bias within studies: selection bias; performance bias; attrition bias; detection bias; and reporting bias. As the assessment tool used within this approach is designed for randomised controlled study designs, we adapted the criteria to make them suitable for use across wider study designs including observational as well as experimental designs (*Table 1*). The detailed assessment for each study is provided in *Appendix 2*.

Assessment of quality for the qualitative papers was carried out using an eight-item tool adapted from the Critical Appraisal Skills Programme (CASP) tool for qualitative studies (*Table 2*).²² The quality scoring for each study is presented in tabular form across each of the eight items (see *Appendix 3*).

TABLE 1 Tool for assessing the quality of effectiveness studies

Potential risk of bias	Bias present?	Detail of concerns
Selection bias		
Method used to generate the allocation sequence, method used to conceal the allocation sequence, characteristics of participant group(s)	Y/N/unclear	
Performance bias		
Measures used to blind participants and personnel and outcome assessors, presence of other potential threats to validity	Y/N/unclear	
Attrition bias		
Incomplete outcome data, high level of withdrawals from the study	Y/N/unclear	
Detection bias		
Accuracy of measurement of outcomes, length of follow-up	Y/N/unclear	
Reporting bias		
Selective reporting, accuracy of reporting	Y/N/unclear	
N, no; Y, yes.		

TABLE 2 Quality appraisal tool for qualitative studies

Quality appraisal tool for qualitative studies	
1. Was there a clear statement of the aim of the research?	Y/N
2. Is a qualitative methodology appropriate to address the aims of the research?	Y/N
3. Was the recruitment strategy appropriate to the aims of the research?	Y/N/unclear
4. Were the data collected in a way that addressed the research issue?	Y/N/unclear
5. Has the relationship between researcher and participant been adequately considered?	Y/N
6. Have ethical issues been taken into account?	Y/N/unclear
7. Was the data analysis sufficiently rigorous?	Y/N
8. Is there a clear statement of findings?	Y/N
N, no; Y, yes.	

Data analysis and synthesis strategy

Effectiveness studies

Data were synthesised in a form appropriate to the data type. It was proposed that meta-analysis calculating summary statistics would be used if heterogeneity permitted, with use of graphs, frequency distributions and forest plots. It was anticipated that subgroups including age of participants, learning disability, intervention content and delivery agent would be examined if numbers permitted. The heterogeneity of the included work precluded summarising the studies via meta-analysis, as described in *Chapter 3, Intervention effectiveness by typology*. In order to provide a visual summary, we drew on Harvest plot techniques to examine intervention outcomes across the different types and to perform comparison of where there was greater evidence of rigour.²³

Effectiveness review findings were reported using narrative synthesis methods. We tabulated characteristics of the included studies and examined outcomes by characteristics such as intervention content, agent of delivery, intervention dosage and length of follow-up. Relationships between studies and outcomes within these typologies were scrutinised.

Qualitative studies

Qualitative data were synthesised using thematic synthesis methods in order to develop an overview of recurring perceptions of potential obstacles to successful outcomes within the data.²⁴ This method comprises familiarisation with each paper and coding of the finding sections (which constitute the 'data' for the synthesis) according to key concepts within the findings. Although some data may directly address the research question, sometimes information such as barriers and facilitators to implementation has to be inferred from the findings, as the original study may not have been designed to have the same focus as the review question.²⁴

Combining quantitative and qualitative data

We had intended to use a meta-synthesis method which uses the qualitative data to add explanatory value to effectiveness study findings.^{25,26} However, we found little of the qualitative literature referred specifically to interventions; instead, it tended to report more general views and perceptions of physical activity in retirement and/or older age, as well as elements of activity that may be most appealing. We therefore used a meta-synthesis method whereby themes relating to facilitators of engagement in physical activity were used to examine the content of interventions included in the review of effectiveness.

Chapter 3 Results of the effectiveness review

Quantity of the evidence available

The initial electronic database searches using terms related to retirement/life transition identified 4935 citations following de-duplication. From this database of citations, 809 potentially relevant papers were retrieved for further scrutiny. We developed a grading system of applicability for the papers, in which A1 papers had populations described as recently retired or about to retire, A2 papers had a population mean or median of 55–69 years, A3i papers had a population mean/median in the range 70–75 years of age, and A3ii papers had a population mean/median in the range of 49–54 years of age. Detailed examination of these articles resulted in 19 A1/A2 and 16 A3 papers that met the inclusion criteria for the review of clinical effectiveness. Sixteen further papers relating to the review of effectiveness were identified from additional searching strategies (citation searching or reference list scrutiny), giving a total of 35 A1/A2 and 16 A3 papers included from this first search.

The second electronic database search using terms related to older adults identified an additional 8318 citations that had not already been retrieved. From these, 169 potentially relevant papers were retrieved for further scrutiny. Examination of these articles resulted in an additional 45 A1/A2 papers and 14 A3 papers that met the inclusion criteria for the review of clinical effectiveness. Twelve further A1/A2 papers relating to the review of effectiveness were identified from additional searching strategies (citation searching or reference list scrutiny). *Figures 1* and *2* provides a detailed illustration of the process of study selection for each of our two phases of electronic database searching.

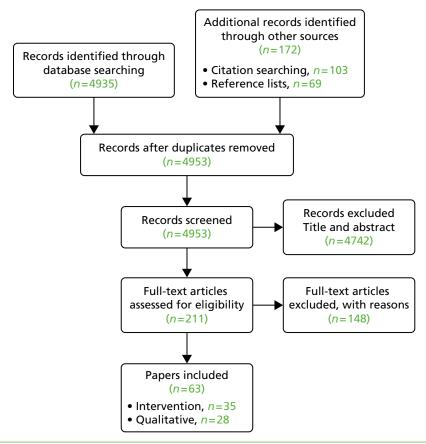


FIGURE 1 Process of selection of studies: first search.

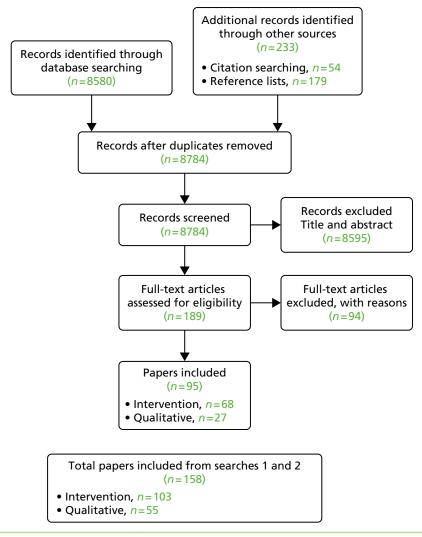


FIGURE 2 Process of selection of studies: second search.

As outlined previously, there was little literature that described study participants as being our key population of interest, namely those about to retire or recently retired. A total of 63 papers fell within our proxy retirement transition age range (A2 papers) and 39 further papers fell within the wider age range (A3 papers).

There were a number of papers that reported data from the same study, either follow-up data in a later paper, or different aspects of a study including development of the intervention or implementation data. Of the 64 included A1/A2 papers, there were 48 unique studies.

Quality of the research available

We considered the potential for bias within included studies using the quality appraisal tool described earlier. *Table 3* provides an overview of the quality assessment for the included intervention studies, with further detail provided in the expanded table in *Appendix 2*. The most frequent areas of concern related to limited reporting regarding the process of randomisation; the recruitment of volunteer participants; studies having two intervention arms with no control condition; the wide use of self-reported data for levels of physical activity; high rates of ineligible participants; and high rates of dropout in some studies.

As shown in *Table 3*, only three studies^{56,84,85} met all five quality criteria. A total of 14 studies reported in 15 papers were judged as having a single area of potential bias. 40,41,46,47,54-56,59,61,62,65,73,77,79,83

TABLE 3 Summary of quality appraisal of effectiveness papers

Study	Selection bias	Performance bias	Attrition bias	Detection bias	Reporting bias	Number of criteria me
Ackermann <i>et al.</i> (2005) ²⁷	Υ	Unclear	N	Υ	N	2
Armit <i>et al.</i> (2005) ²⁸	Unclear/not fully random	Unclear	N	Υ	N	2
Burman <i>et al.</i> (2011) ²⁹	Unclear	Unclear	Υ	Υ	N	1
Burke <i>et al.</i> (2013) ³⁰	Unclear	Unclear	N	Υ	N	2
Caperchione and Mummery (2006) ³¹	Υ	Υ	N	Υ	N	2
Castro <i>et al.</i> (2001) ³²	Unclear	N	Υ	Υ	N	2
Coronini-Cronberg <i>et al.</i> (2012) ³³	N	N	Υ	Υ	N	3
Costanzo and Walker (2008) ³⁴	Υ	N	Υ	Υ	Υ	1
Cox et al. (2008) ³⁵	Υ	N	Υ	Υ	N	2
Croteau <i>et al.</i> (2014) ³⁶	Υ	N	Υ	N	N	3
de Jong <i>et al.</i> (2006) ³⁷	Unclear	Unclear	Υ	N	Υ	1
de Jong <i>et al.</i> (2007) ³⁸	Unclear	Unclear	Υ	N	Υ	1
Dorgo <i>et al.</i> (2009) ³⁹	Unclear	Unclear	N	Unclear	Υ	1
Elley <i>et al</i> . (2003) ⁴⁰	Υ	N	N	N	N	4
Finkelstein <i>et al.</i> (2008) ⁴¹	Υ	N	N	N	N	4
Fries <i>et al.</i> (1993) ⁴²	Υ	N	Υ	N	N	3
Fries <i>et al.</i> (1993) ⁴³	Υ	N	Υ	N	N	3
Fujita <i>et al.</i> (2003) ⁴⁴	Υ	N	N	Υ	N	3
Goldstein <i>et al.</i> (1999) ⁴⁵	Υ	N	N	Υ	N	3
Hageman <i>et al.</i> (2005) ⁴⁶	Υ	N	N	N	N	4
Halbert <i>et al.</i> (2000) ⁴⁷	Unclear	N	N	N	N	4
Hamdorf <i>et al.</i> (1992) ⁴⁸	Υ	Unclear	Υ	Υ	N	1
Hamdorf <i>et al.</i> (1993) ⁴⁹	Υ	Unclear	N	N	N	3
Hekler <i>et al.</i> (2012) ⁵⁰	Υ	Υ	N	N	N	3
Hooker <i>et al.</i> (2005) ⁵¹	Υ	Υ	N	Υ	N	2
Hughes <i>et al.</i> (2009) ⁵²	Υ	N	Υ	N	N	3
rvine <i>et al.</i> (2013) ⁵³	Υ	N	Υ	N	N	3
Kamada <i>et al.</i> (2013) ⁵⁴	N	N	N	Υ	N	4
King <i>et al.</i> (2002) ⁵⁵	Υ	N	N	N	N	4
King <i>et al.</i> (2000) ⁵⁶	N	N	N	N	N	5
King <i>et al.</i> (2007) ⁵⁷	Unclear	N	N	Υ	N	2
Koizumi <i>et al.</i> (2009) ⁵⁸	Unclear	N	Unclear	N	N	3
Lawton <i>et al.</i> (2008) ⁵⁹	Υ	N	N	N	N	4
Marcus <i>et al.</i> (1997) ⁶⁰	Υ	Υ	Υ	Υ	Υ	0

continued

TABLE 3 Summary of quality appraisal of effectiveness papers (continued)

Study	Selection bias	Performance bias	Attrition bias	Detection bias	Reporting bias	Number of criteria met
Martinson et al. (2010) ⁶¹	N	N	N	Υ	N	4
Martinson et al. (2008) ⁶²	N	N	N	Υ	N	4
Opdenacker et al. (2011) ⁶³	Υ	Υ	Υ	N	N	2
Opdenacker et al. (2008) ⁶⁴	Υ	Υ	Υ	N	N	2
Pasalich <i>et al.</i> (2013) ⁶⁵	Υ	N	N	Υ	N	4
Peels et al. (2012) ⁶⁶	Unclear	Unclear	NA	NA	N	1
Peels <i>et al.</i> (2012) ⁶⁷	Unclear	Unclear	NA	NA	N	1
Peels <i>et al.</i> (2013) ⁶⁸	Unclear	Unclear	Υ	Υ	N	1
Pereira <i>et al.</i> (1998) ⁶⁹	Unclear	N	N	Υ	N	3
Petrella <i>et al.</i> (2010) ⁷⁰	Unclear	Unclear	N	N	N	3
Pinto <i>et al.</i> (2005) ⁷¹	Υ	Unclear	N	N	N	3
Prabu <i>et al.</i> (2012) ⁷²	Υ	N	Υ	N	N	2
Purath et al. (2013) ⁷³	N	N	Υ	N	N	4
Rowland <i>et al.</i> (1994) ⁷⁴	Υ	N	N	Υ	N	3
Sawchuk <i>et al.</i> (2008) ⁷⁵	Υ	Unclear	N	Υ	N	2
Stevens <i>et al.</i> (1998) ⁷⁶	Υ	Unclear	Υ	Υ	N	1
Strath <i>et al.</i> (2011) ⁷⁷	Υ	N	N	N	N	4
van Keulen <i>et al.</i> (2011) ⁷⁸	N	N	Υ	Υ	N	3
van Stralen <i>et al.</i> (2009) ⁷⁹	N	N	N	Υ	N	4
van Stralen <i>et al.</i> (2010) ⁸⁰	N	N	Υ	Υ	N	3
van Stralen <i>et al.</i> (2011) ⁸¹	N	N	Υ	Υ	N	3
van Stralen <i>et al.</i> (2009) ⁸²	N	N	Υ	Υ	N	3
Walker <i>et al.</i> (2009) ⁸³	N	N	N	Υ	N	4
Walker <i>et al.</i> (2010) ⁸⁴	N	N	N	N	N	5
Werkman <i>et al.</i> (2010) ⁸⁵	N	N	N	N	N	5
Wijsman <i>et al.</i> (2013) ⁸⁶	Υ	N	N	Υ	N	3
Wilcox et al. (2008)87	Unclear	Υ	Υ	Υ	N	1
Wilcox et al. (2009) ⁸⁸	Unclear	Υ	Υ	Υ	N	1
Wilcox et al. (2009) ⁸⁹	Unclear	Υ	Υ	Υ	N	1
Wilcox et al. (2006) ⁹⁰	NA	NA	Υ	NA	NA	NA
Total of numbers	13	38	33	26	59	

N, no (no concerns regarding this type of bias); NA, not applicable; Y, yes (potential bias present).

Type of evidence available

Study design

Figure 3 shows that the identified literature was of a reasonably high quality in terms of study design, with a large proportion (36) of the papers reporting studies using a randomised controlled design, ^{28–32,34–36,39,41,44,46–50,52,53,55–59,61,62,69,71,73–78,83,84,86} and 18 papers reporting studies using a cluster randomised design. ^{27,37,38,40,42,43,45,54,66–68,70,79–82,85} See *Appendix 3* for lists of the studies within each category.

Population

Country of origin

An overview of included studies by country of origin is provided in *Figure 4*. The greatest proportion of work was reported by authors based in the USA (33 papers), ^{27,30,32,34,36,39,41–43,45,46,50–53,55–57,60–62,69,71–73,75,77,83,84} followed by authors based in the Netherlands and in Australia/New Zealand. Three of the papers were from the UK. ^{33,74,76} (See *Appendix 3* for the list of studies within each category.)

Sex

The literature contained 34 papers with either all female participants or a majority of female participants^{28,30,31,34–36,40,41,46,48–53,55–59,61,62,69,72–75,77,83,84,87–90} (*Figure 5*) (see *Appendix 3* for a list of studies). This contrasted with only two studies that recruited only males.^{27,85}

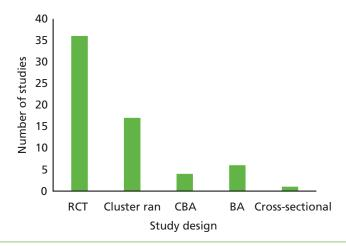


FIGURE 3 Number of intervention studies of each design. CBA, controlled before and after.

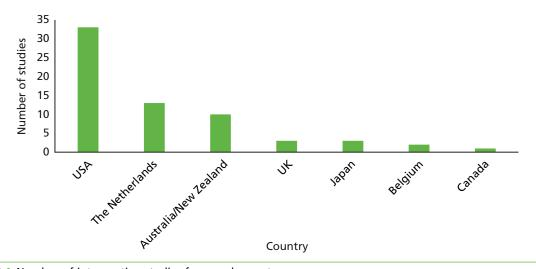


FIGURE 4 Number of intervention studies from each country.

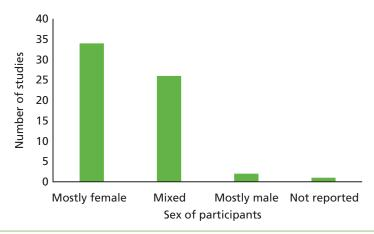


FIGURE 5 Number of intervention studies by sex of participants.

Socioeconomic/educational status

We identified only one study that described participants as being of predominantly low SES²⁹ and one paper that described participants from a minority ethnic population.⁷⁵ Sixteen papers described their studies as being in predominantly more highly educated/higher income participants.^{30,32,34–36,41,46,50,52,53,61,62,65,69,73,77} The majority of studies were either unclear regarding education/SES or included diverse/mixed participants. See *Figure 6* for a summary graph and *Appendix 3* for lists of studies within each category.

Physical activity level

Approximately half of the studies (34) recruited participants who were below recommended activity levels, with the majority of these using higher activity level as an exclusion criterion. ^{27–31,34–36,40,41,46,50,52,53,55–57,59–65, 70,71,73,75,77,86–90} The other 29 papers ^{32,33,37–39,42–45,47,48,51,54,58,66–69,72,74,76,78–85} did not detail inactivity as being an inclusion criterion, and therefore in the absence of any other reporting it is assumed that these participants were most likely to be of mixed activity levels. (See *Appendix 3* for detail of the studies within these categories.)

Age of participants

As outlined above, in the absence of literature specifically examining people at retirement transition, we took the decision to grade the applicability of other papers that reported interventions in older adults, with the average age of participants standing as a proxy for retirement age. We developed a four-point applicability rating system, in which A1 studies were those that referred to participants as immediately before or after retirement, A2 studies were those with an average participant age in the most common retirement transition

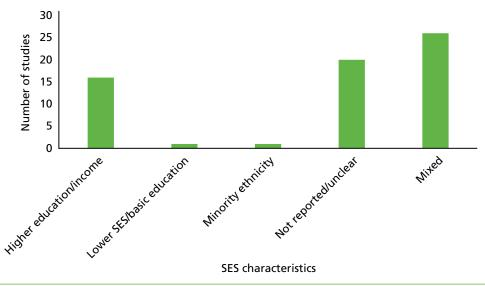


FIGURE 6 Number of studies reporting socioeconomic characteristics of participants.

age range of 55–69 years, and A3 studies were those that were less likely to be applicable to the retirement transition period, having an average age of either 50–54 years (A3i) or 70–75 years (A3ii).

This rating system was based on the most common statutory retirement ages across OECD countries of 65 or 67 years. The band 55–69 years was, therefore, most likely to include those approaching retirement (and those taking early retirement) together with those in the period immediately following retirement, and was of most relevance to our research question. The A3 papers, although potentially relevant, were considered to be of lower applicability. These papers were identified and examined to ascertain whether or not there were any studies of particular significance to the review. *Table 4* presents the papers rated A1 and A2, categorised by age range. In this report, we intend to focus our synthesis on these A1/2 studies, as those most relevant to the retirement transition. However, we will provide an overview of the A3 studies and also consider any similarities and differences between the A1/A2 group and A3 studies.

TABLE 4 Details regarding age and/or age range provided in the included A1/2 papers

Average age	Studies
55–59 years	Caperchione and Mummery (2006) ³¹ (> 50 years)
	Castro et al. (2001) ³² (50–65 years)
	Costanzo and Walker (2008) ³⁴ (50–65 years)
	Cox <i>et al.</i> (2008) ³⁵ (50–70 years)
	de Jong <i>et al.</i> (2006) ³⁷ (55–65 years)
	de Jong <i>et al.</i> (2007) ³⁸ (55–65 years)
	Elley <i>et al.</i> (2003) ⁴⁰ (40–79 years)
	Finkelstein <i>et al.</i> (2008) ⁴¹ (50–85 years)
	Hageman <i>et al.</i> (2005) ⁴⁶ (50–69 years)
	King <i>et al.</i> (2007) ⁵⁷ (45–81 years)
	Lawton et al. (2008) ⁵⁹ (mean 58.9 years, SD 7 years)
	Martinson et al. (2010), 61 (2008) 62 (50–70 years)
	Pereira <i>et al.</i> (1998) ⁶⁹ (50–65 years)
	Prabu <i>et al.</i> (2012) ⁷² (average 57 years)
	Sawchuk <i>et al.</i> (2008) ⁷⁵ (50–74)
	Stevens et al. (1998) ⁷⁶ (mean 59.1 years)
	van Keulen <i>et al.</i> (2011) ⁷⁸ (mean 57.15 years, SD 7 years)
	Walker et al. (2009),83 (2010)84 (50–69 years)
	Werkman <i>et al.</i> (2010) ⁸⁵ (mean 59.5 years)
60–65 years	Armit <i>et al.</i> (2005) ²⁸ (55–70 years)
	Burman <i>et al.</i> (2013) ²⁹ (50 years and older)
	Burke <i>et al.</i> (2013) ³⁰ (60–70 years)

TABLE 4 Details regarding age and/or age range provided in the included A1/2 papers (continued)

Average age	Studies
	Croteau et al. (2014) ³⁶ (51–81 years)
	Goldstein et al. (1999) ⁴⁵ (50 years and above)
	Hamdorf <i>et al.</i> (1992), ⁴⁸ (1993) ⁴⁹ (mean 64.8 years)
	Hekler <i>et al.</i> (2012) ⁵⁰ (50 years or older)
	Irvine et al. (2013) ⁵³ (mean 60.3 years)
	Kamada et al. (2013) ⁵⁴ (40–79 years)
	King <i>et al.</i> (2007) ⁵⁷ (55 years and over)
	Peels et al. (2012), ⁶⁶ (2012), ⁶⁷ (2013) ⁶⁸ (over 50 years)
	Petrella <i>et al.</i> (2010) ⁷⁰ (55–85 years)
	Strath <i>et al.</i> (2011) ⁷⁷ (55–80 years)
	van Stralen <i>et al.</i> (2009), ⁷⁹ (2010), ⁸⁰ (2011), ⁸¹ (2009) ⁸² (average 64 years, SD 8.6 years)
	Wijsman <i>et al.</i> (2013) ⁸⁶ (60–70 years)
66–69 years	Ackerman et al. (2005) ²⁷ (50 years and older)
	Dorgo et al. (2009) ³⁹ (60–82 years)
	Fries et al. (1993), ⁴² (1993) ⁴³ (all retired)
	Fujita <i>et al.</i> (2003) ⁴⁴ (60–81 years)
	Halbert <i>et al.</i> (2000) ⁴⁷ (60 years and over)
	Hooker <i>et al.</i> (2005) ⁵¹ (48–90 years)
	Hughes et al. (2009) ⁵² (50 years or older)
	King <i>et al.</i> (2002) ⁵⁵ (over 65 years)
	Koizumi <i>et al.</i> (2009) ⁵⁸ (mean 67 years)
	Marcus <i>et al.</i> (1997) ⁶⁰ (over 50 years)
	Opdenacker et al. (2011), ⁶³ (2008) ⁶⁴ (60–83 years)
	Pasalich <i>et al.</i> (2013) ⁶⁵ (60–70 years)
	Pinto <i>et al.</i> (2005) ⁷¹ (mean 68.5 years)
	Purath <i>et al.</i> (2013) ⁷³ (60–80 years)
	Rowland <i>et al.</i> (1994) ⁷⁴ (mean 66 years)
	Wilcox et al. (2008) ⁸⁷ (mean 68.4 years, SD 9 years)
	Wilcox <i>et al.</i> (2009), ⁸⁹ (2006) ⁹⁰ (50 years or older)
	Wilcox et al. (2009) ⁸⁸ (50 years or over)
No average	Coronini-Cronberg et al. (2012) ³³ (over 60 years)

Retirement/employment

As described above, only a minority of papers made reference to the employment/retirement status of the older adults included in the studies. The 22 papers that provide this detail are listed in *Table 5*. As can be seen, four of the interventions were carried out in populations in which all individuals were described as retired. Where percentages of those employed are provided, it is not clear if the other non-employed participants were unemployed or retired or working part time. The challenge in identifying the retirement status of study populations in these papers was further highlighted by Hooker *et al.*⁵¹ This study makes an interesting distinction between those participants that are categorised as 'retired and working' and those categorised as 'retired and not working'. A further point of interest relates to the only paper we identified to describe the study population as recently retired. This paper⁸⁵ gives the mean age of study participants as a seemingly young age of 59.5 years, which supports our decision to include those in their late fifties in our A2 applicability band.

TABLE 5 Studies including reference to retirement/employment in reported participant characteristics

Study	Reported participant characteristics
Armit <i>et al.</i> (2005) ²⁸	81% retired
Burke <i>et al.</i> (2013) ³⁰	40% working
Costanzo and Walker (2008) ³⁴	1 (of 51) not employed
Cox et al. (2008) ³⁵	52–80% employed
Croteau <i>et al.</i> (2014) ³⁶	16 (of 36) employed
Finkelstein et al. (2008) ⁴¹	28% retired
Fries <i>et al.</i> (1993), ⁴² (1993) ⁴³	All retired
Goldstein <i>et al.</i> (1999) ⁴⁵	36% employed
Hageman <i>et al.</i> (2005) ⁴⁶	6.7% retired
Halbert <i>et al.</i> (2000) ⁴⁷	All retired
Hekler <i>et al.</i> (2012) ⁵⁰	56% employed
Hooker <i>et al.</i> (2005) ⁵¹	49% retired, not working; 17.7% retired, working; 20.9% employed
Kamada <i>et al.</i> (2013) ⁵⁴	64% employed
King <i>et al.</i> (2007) ⁵⁷	48.5% working full-time
Martinson et al. (2010), ⁶¹ (2008) ⁶²	77% employed
Opdenacker et al. (2008) ⁶⁴	All retired
Pasalich et al. (2013) ⁶⁵	42% employed
Rowland <i>et al.</i> (1994) ⁷⁴	All retired
Sawchuk <i>et al.</i> (2008) ⁷⁵	27% employed
Stevens <i>et al.</i> (1998) ⁷⁶	55% economically active
van Stralen <i>et al.</i> (2009) ⁷⁹	47% employed
Werkman <i>et al.</i> (2010) ⁸⁵	Recently retired

Intervention typology

The papers reported a varied range of intervention approaches, and included one study that intervened with health-care professionals in order to enhance the content of consultations,⁵⁷ one that evaluated a community campaign⁵⁴ and a further study that analysed the effect of providing free bus passes to older adults.³³ The remaining papers were divided into those that evaluated interventions provided to participants within their home (content was delivered via the telephone, via e-mail/internet or via post) and those where participants either travelled to their local community health centre/surgery for advice/counselling, attended classes/workshops, or took part in organised walks/swimming sessions. For many of these away-from-home interventions, it was unclear where exactly the sessions were held.

The in-home interventions often included multiple elements such as advice, pedometer use, keeping an exercise diary, and/or information. A number of the papers examined different variants of interventions rather than comparing with a control group. The Peels *et al.*⁶⁶⁻⁶⁸ studies, for example, varied the delivery method (via the internet vs. via mail), and the content (additional environmental information vs. none). Croteau *et al.*³⁶ examined the addition of group sessions to a standard intervention, Sawchuk *et al.*⁷⁵ evaluated the addition of a pedometer to their programme and Strath *et al.*⁷⁷ included telephone calls for a subgroup of participants.

Outcomes measured

The included literature measured a wide range of outcomes, encompassing those that were self-reported via completion of questionnaires, in person, via telephone or via postal questionnaire. Outcomes that were measured by the research team included weight, body mass index (BMI) and fitness tests, together with data downloaded from pedometers or accelerometers. *Table 6* outlines the physical activity measures that were used within the set of papers. Of note are only two papers which measured inactivity in addition to activity. ^{29,55} The first of these²⁹ collected data on reported sitting time (minutes per week), and the second⁵⁵ used a questionnaire (Measure of Older Adults' Sedentary Time), with television viewing time considered to be the primary outcome of interest. In addition to these measures relating to physical activity, many papers also included a raft of other measures such as strength, balance, flexibility or falls, which we have not included as not directly relating to activity levels.

TABLE 6 Outcome measures relating to physical activity reported in the included papers

Type of measure	Specific outcomes assessed
Objective measures	Activity
	Accelerometer
	Pedometer (daily steps/aerobic minutes)
	Retention and participation in programmes
	Fitness
	1-mile walk time
	12-minute walk test
	12-minute swim
	1.6-km walk time
	Record of illness and injury
	Health benefit company data on claims made
	Rockport Walking Fitness Test
	Biophysical
	Blood pressure

TABLE 6 Outcome measures relating to physical activity reported in the included papers (continued)

Type of measure	Specific outcomes assessed
	Body fat
	Cardiovascular risk
	Body composition
	вмі
	Weight
	Waist circumference
	Biotrainer data
	Senior fitness tests of muscle strength, endurance and balance
Self-reported	Activity
	7-day activity recall questionnaire (or modified version)
	Achievement of recommended minimum levels of moderate-intensity physical activity
	CHAMPS questionnaire used to calculate calorific expenditure
	Compendium of Physical Activity Tracking Guide
	Dutch Short Questionnaire to Assess Health-Enhancing Physical Activity
	Exercise history questionnaire
	Exercise Habits Scale
	Health Habits questionnaire
	Human Activity Profile
	International Physical Activity Questionnaire – Short Form
	Leisure Time Exercise Questionnaire
	Maximum current activity
	Measure of older adults' sedentary time
	Minutes of moderate to vigorous physical activity
	National Travel Survey
	Older adults sedentary behaviour
	Physical Activity Scale for the Elderly
	Paffenbarger Sports and Exercise Index
	Reported level of regular physical activity
	Self-report daily log of activity
	Sitting time (minutes per week)
	Time spent walking
	continued

© Queen's Printer and Controller of HMSO 2016. This work was produced by Baxter et al. under the terms of a commissioning contract issued by the Secretary of State for Health. This issue may be freely reproduced for the purposes of private research and study and extracts (or indeed, the full report) may be included in professional journals provided that suitable acknowledgement is made and the reproduction is not associated with any form of advertising. Applications for commercial reproduction should be addressed to: NIHR Journals Library, National Institute for Health Research, Evaluation, Trials and Studies Coordinating Centre, Alpha House, University of Southampton Science Park, Southampton SO16 7NS, UK.

Type of measure

TABLE 6 Outcome measures relating to physical activity reported in the included papers (continued)

Specific outcomes assessed

Total weekly days and total weekly minutes of physical activity

Travel diary

Fitness

Comparative fitness rating

Perceived fitness score

Psychosocial correlates

Barriers to Self-Efficacy Scale

Benefits and Barriers Scales

Exercise Motivation Scale

Exercise Self-Efficacy Scale

Family Support for Exercise Habits Scale

Friend support

Physical activity group environment questionnaire

Physical activity readiness questionnaire

Physical improvement programme perceptions

Physician-based assessment and counselling for exercise questionnaire

Quality-of-life scales (SF-36)

Reported awareness, attitude, social influences, motivation, intention, commitment, perceived environment, strategic planning, action planning and coping planning

Satisfaction with the intervention

Self-efficacy for Exercise Habits Scale

Social Support and Exercise Survey

Stage of change instrument

Health correlates

Behavioural Risk Factors Surveillance system

Center for Epidemiological Studies Depression Scale

Normative Impairment Index

Nottingham Health Profile questionnaire

Perceived Stress Scale

Satisfaction with body functioning

Self-reported physical performance, perceived functioning and well-being

Vitality Plus Scale

CHAMPS, Community Activities Model Program for Seniors; SF-36, Short Form questionnaire-36 items.

Follow-up periods

Whereas 10 studies carried out outcome assessment immediately following the intervention, 27,29,34,41,50,57,58,73,75,77 nine studies reported follow-up periods of > 12 months 30,32,43,59,61,63,64,69,78,85 (*Table 7*).

Intervention effectiveness by typology

As outlined above, there was a wide range of outcomes examined in the included studies. These ranged from those that were self-reported, including activity diaries and self-efficacy questionnaires, to those that were measured by research staff, including weight, BMI, blood pressure and fitness. The range of outcomes (see *Table 9*), as well as the limited number of studies comparing no-intervention control groups (rather than comparing several intervention arms), precluded the use of meta-analysis to provide a statistical summary of intervention effectiveness. We have therefore completed a narrative summary of the papers together with visual summaries to enable comparison between study findings. In the following section, studies within each intervention typology are briefly outlined and their key findings described.

TABLE 7 Studies by length of follow-up

Length of follow-up	Studies
Immediate follow-up	Ackermann et al. (2005) ²⁷
	Burke <i>et al.</i> (2013) ³⁰
	Costanzo and Walker (2008) ³⁴
	Finkelstein <i>et al.</i> (2008) ⁴¹
	Hekler <i>et al.</i> (2012) ⁵⁰
	King <i>et al.</i> (2007) ⁵⁷
	Koizumi <i>et al.</i> (2009) ⁵⁸
	Purath <i>et al.</i> (2013) ⁷³
	Sawchuk <i>et al.</i> (2008) ⁷⁵
	Strath <i>et al.</i> (2011) ⁷⁷
Up to 6 months	Armit et al. (2005) ²⁸
	de Jong <i>et al.</i> (2006) ³⁷
	Dorgo <i>et al.</i> (2009) ³⁹
	Fujita <i>et al.</i> (2003) ⁴⁴
	Hageman <i>et al.</i> (2005) ⁴⁶
	Irvine <i>et al.</i> (2013) ⁵³
	Marcus <i>et al.</i> (1997) ⁶⁰
	Martinson <i>et al.</i> (2010) ⁶¹
	Pasalich <i>et al.</i> (2013) ⁶⁵
	Peels <i>et al.</i> (2012) ⁶⁷
	Pinto <i>et al.</i> (2005) ⁷¹
	continue

© Queen's Printer and Controller of HMSO 2016. This work was produced by Baxter et al. under the terms of a commissioning contract issued by the Secretary of State for Health. This issue may be freely reproduced for the purposes of private research and study and extracts (or indeed, the full report) may be included in professional journals provided that suitable acknowledgement is made and the reproduction is not associated with any form of advertising. Applications for commercial reproduction should be addressed to: NIHR Journals Library, National Institute for Health Research, Evaluation, Trials and Studies Coordinating Centre, Alpha House, University of Southampton Science Park, Southampton SO16 7NS, UK.

 TABLE 7 Studies by length of follow-up (continued)

Length of follow-up	Studies
Up to 12 months	Caperchione and Mummery (2006) ³¹
	Cox et al. (2008) ³⁵
	Croteau <i>et al.</i> (2014) ³⁶
	de Jong <i>et al.</i> (2006) ³⁷
	Elley <i>et al.</i> (2003) ⁴⁰
	Fries <i>et al.</i> (1993) ⁴²
	Goldstein <i>et al.</i> (1999) ⁴⁵
	Halbert <i>et al.</i> (2000) ⁴⁷
	Hamdorf et al. (1992), ⁴⁸ (1993) ⁴⁹
	Hooker <i>et al.</i> (2005) ⁵¹
	Hughes <i>et al.</i> (2009) ⁵²
	Kamada <i>et al.</i> (2013) ⁵⁴
	King et al. (2002), ⁵⁵ (2000) ⁵⁶
	Peels et al. (2013) ⁶⁸
	Petrella <i>et al.</i> (2010) ⁷⁰
	Rowland <i>et al.</i> (1994) ⁷⁴
	Stevens <i>et al.</i> (1998) ⁷⁶
	van Stralen <i>et al.</i> (2009), ⁷⁹ (2010) ⁸⁰
	Walker <i>et al.</i> (2009), ⁸³ (2010) ⁸⁴
Over 12 months	Burman <i>et al.</i> (2011) ²⁹
	Castro <i>et al.</i> (2001) ³²
	Fries <i>et al.</i> (1993) ⁴³
	Lawton et al. (2008) ⁵⁹
	Martinson et al. (2010) ⁶¹
	Opdenacker <i>et al.</i> (2011), ⁶³ (2008) ⁶⁴
	Pereira <i>et al.</i> (1998) ⁶⁹
	van Keulen <i>et al.</i> (2011) ⁷⁸
	Werkman <i>et al.</i> (2010) ⁸⁵

Education of health-care professionals

One paper⁵⁷ evaluated an intervention with staff which trained primary care providers to offer referrals to community exercise programmes for patients who reported before their clinic visit that they were 'contemplative' about regular exercise. This cluster RCT study found that patients were more likely to receive exercise advice from trained GPs. However, there was no significant difference in patient-reported regular exercise for the intervention group compared with controls.

Counselling and advice

Eleven included papers^{28,34,36,40,45,47,59,60,70,71,76} (10 studies) assessed the effectiveness of interventions comprising the giving of advice or counselling with seven of these providing stronger evidence of effect. One of these interventions was delivered by peer mentors, one by trained physicians, one by a nurse, two by exercise professionals, two encouraged patients to prompt their physician, and the final four papers examined combined physician and exercise professional input.

The Stevens *et al.*⁷⁶ paper from the UK evaluated both clinical effectiveness and cost-effectiveness of a 10-week programme, in which inactive people were invited to a consultation with an exercise professional. They were given information on physical activity and health and the local opportunities available to them to be more active. This study had a participant mean age of 59 years and found a net 10.6% [95% confidence interval (CI) 4.5% to 16.9%] reduction in the proportion of people classified as sedentary in the intervention group compared with the control group. In addition, the study found an increase in the mean number of self-reported episodes of physical activity per week in the intervention group compared with the control group (an additional 1.52 episodes, 95% CI 1.14 to 1.95 episodes) at 8 months' follow-up. The cost of achieving the recommended level of activity for each person was estimated at £2500.

A study evaluating physician exercise prescriptions in Canada⁷⁰ had two intervention arms, with prescription only and prescription plus counselling programmes. Around half the participants in this cluster RCT study were retired, with all having an inactive lifestyle. Cardiorespiratory fitness increased significantly (p < 0.001) at 12 months' follow-up for both groups [prescription + counselling 3.02 ml of oxygen per kilogram of body weight per minute (ml/kg/minute) (95% CI 2.40 to 3.65 ml/kg/minute), and prescription only 2.21 ml/kg/minute (95% CI 1.27 to 3.15 ml/kg/minute) with no significant difference between the groups]. Physical activity was measured by 7-day recall, with estimated kilocalories/kilograms per day significantly increasing in both groups. However, the prescription plus counselling group increased significantly more than the prescription-only group (p = 0.006). A sex difference in response was noted, with women responding significantly better (improved predicted maximal oxygen consumption p < 0.001) to the prescription plus counselling intervention than prescription-only, and men benefiting equally from the interventions.

Lawton *et al.*⁵⁹ examined outcomes following a brief advice session led by a nurse for women with low activity levels (mean age 59 years). The counselling session was supplemented by monthly telephone support and a follow-up session after 6 months. Mean self-reported physical activity levels were higher for intervention participants than for controls (p < 0.001) and a greater proportion in the intervention group than the control group reached the target of physical activity at 12 months [233 (43%) vs. 165 (30%); p < 0.001]. Levels declined but were still significantly different at 2 years [214 (39%) vs. 179 (33%); p < 0.001]. There was no difference between groups with regard to clinical outcomes and it was noted that falls/injuries were higher in the intervention groups.

The third study providing stronger evidence of effectiveness³⁶ had two intervention arms, with one consisting of counselling, pedometer use and self-monitoring over 6 months, and the other consisting of the same interventions plus monthly mentoring meetings with a fitness professional. Participants in this small-scale evaluation (described as a pilot study) were inactive, with a mean age of 64 years, and 16 of 36 participants were employed. The study found a significant intervention effect [p = 0.015; effect size (ES) 0.611] with both groups significantly increasing step count at 6 months, with no significant difference between groups (p = 0.151). The group that received additional mentoring maintained the effect at 12 months (ES 0.606), whereas there was fading of effect for the standard intervention group.

Another paper comparing two interventions⁷¹ evaluated advice from a physician and physician advice supplemented by telephone counselling from a health educator, for patients with a mean age of 68 years. At 3 months, 7-day recall self-reported data indicated significantly increased minutes of moderate physical activity for the advice plus counselling group (p < 0.05), increased moderate exercise kilocalories per week (p < 0.05) and biotrainer physical activity counts (p < 0.01) for this group from baseline. These improvements were maintained at 6 months. The physician advice-only group also increased on most measures, although the changes were not statistically significant.

In a small-scale pilot study, Armit *et al.*²⁸ randomised participants to three intervention arms: advice from a GP; counselling and telephone calls from an exercise scientist; or counselling and telephone calls with the addition of pedometer use. The participants were inactive patients recruited from physician waiting rooms with a mean age of 64 years. At 12 weeks, there was an overall increase of 116 weighted minutes of self-reported physical activity per week (p < 0.001) across the three groups. The paper describes no significant difference between groups, although the data presented indicate no change in the GP advice group compared with significant differences in average physical activity levels pre–post for the other two groups.

Another similar intervention with GP advice, supplemented by telephone support from an exercise specialist, 40 increased self-reported mean total energy expenditure by 9.4 kcal/kg/week (p = 0.001) and leisure exercise by 2.7 kcal/kg/week (p = 0.02). This equated to 34 minutes per week more in the intervention group than in the control group (p = 0.04). The proportion of the intervention group reporting undertaking 2.5 hours per week of leisure exercise also increased by 9.72% (p = 0.003) more than in the control group. The participants were sedentary patients visiting their GP/nurse (mean age 57 years), and the intervention was designed to prompt practitioners to give advice and an exercise programme to patients on being given a form by patients.

A paper from Australia⁴⁷ provides more limited evidence of effect. This study examined the provision of an advice session with an exercise specialist to sedentary adults (mean age 67 years). Although physical activity increased in both intervention and control groups, there was a significantly greater increase (p < 0.05) in self-reported frequency and time of vigorous exercise in the intervention group than in the control group (who received a nutritional pamphlet). Self-reported intention to exercise also increased significantly more in the intervention group (p < 0.0001). Although the paper reports these positive effects on vigorous exercise and intention to exercise, self-reported walking time and frequency of walking did not improve significantly more in the intervention group. However, a sample of the participants wore an accelerometer during the intervention period, and, with this measure (rather than self-reported data), there was no intervention effect on the daily number of steps. There was also no difference between groups with regard to physiological measures (such as body weight, blood pressure). Quality-of-life scores decreased for all participants over the 12-month study period, with the greatest decrease in women in the intervention group.

Costanzo and Walker³⁴ provide weak evidence of effect following a behavioural counselling intervention. This study, which compared one session versus five sessions of counselling, reported an effect on self-efficacy, although no direct influence on physical activity. The change in self-efficacy (ES 0.19) was attributable to a decrease in the one-session group rather than change in the five-session group.

The other two papers reporting limited effects were the Marcus *et al.*⁶⁰ paper, which describes the pilot phase of work, and the Goldstein *et al.*⁴⁵ paper, which further outlines this. The evaluated intervention consisted of a physician training session and one physical activity counselling session provided to patients with one follow-up appointment 4 weeks later. Participants in the main study were an average age of 65 years and 36% were employed. At 6 weeks, participants in the intervention group were more likely to be in advanced stages of motivational readiness for physical activity than participants in the control groups [preparation or action 89% vs. 74%, odds ratio (OR) 3.56, 95% CI 1.79 to 7.08; p < 0.001]. However, the effect was not maintained at 8 months. There was no significant difference between intervention and control groups with regard to the number reporting meeting the recommended guidelines for physical activity at 6 weeks or 8 months. Both groups increased at 6 weeks and decreased by 8 months.

Group sessions

A total of 13 papers^{30,31,37,38,44,48,49,55,74,87–90} evaluated group-based programmes, with 11 of these reporting stronger evidence of effectiveness.^{30,31,44,48,49,55,74,87–90} In total, four studies (reported in seven papers)^{30,31,55,87–90} compared differing forms of interventions rather than having no-intervention control groups.

The first of these, outlined in four papers, $^{87-90}$ compared telephone-based counselling calls for 6 months to a 12- or 20-week group-based programme. Participants had a mean age of 68 years and were 80% female. The Wilcox *et al.* 87,88 papers present immediate follow-up data from one and three cycles, respectively, of the programmes. Results for the first implementation showed a significant increase from pre test to post test in self-reported moderate- and vigorous-intensity physical activity (p < 0.001) and total physical activity (p < 0.001) for all participants, with both programmes having significant effects. Across three cycles of the intervention, the telephone programme led to a significant increase in reported moderate and vigorous physical activity [Cohen's d (d) = 0.62/0.66/0.75], and all reported physical activity also increased significantly (d = 0.55/0.6/0.63) in each of the 3 years in which the programme was run.

Similarly, for the group programme the study reported that moderate and vigorous physical activity increased significantly (d = 0.74/0.66/0.58), as did all physical activity (d = 0.79/0.56/0.63). For both programmes the proportion of participants reportedly reaching exercise recommendation levels increased significantly (p < 0.001). The papers present no data comparing effectiveness between the interventions beyond reporting the ESs for each, which were similar. The first Wilcox $et~al.^{88}$ paper reports 6-month follow-up data and found a significant increase from pre test to post test for both programmes in self-reported physical activity, which was maintained at follow-up (p < 0.001). The second Wilcox $et~al.^{89}$ paper analyses predictors of response to the intervention and reports that older participants (> 75 years of age) and those with less social support responded less well. It is noteworthy that those with lower activity levels at baseline improved the most.

Another study in this group that had two intervention arms³⁰ assessed a programme which comprised access to a community exercise facility, a pedometer, peer mentors and group sessions. The participants were inactive and had an average age of 63 years, and 82% were female. The group sessions in one arm involved general health education, whereas the other arm received sessions on support for physical activity change. At the end of the intervention (16 weeks) both groups self-reported significantly more activity than at baseline [p < 0.001 (ES 1.38)], with no difference between the interventions. At 18-month follow-up, the intervention group receiving physical activity change sessions reported significantly more moderate to vigorous activity minutes per week than the general health education intervention arm [p = 0.04 (ES 0.32)].

Caperchione and Mummery³¹ similarly compared a standard intervention to an enhanced programme. The 12-week lifestyle intervention comprised instructor-led group walks and group education sessions incorporating cognitive—behavioural strategies and health-related information. The enhanced package also included education sessions on group process. Participants had a mean age of 58 years; 38% were retired and 50% were employed and were inactive. The study found a significant increase in self-reported physical activity behaviour (as measured by calorific expenditure) at time points up to 12 months' follow-up for both groups (p < 0.05), with no significant difference between the standard and enhanced intervention.

The fourth paper comparing interventions⁵⁵ assessed outcomes after interventions that included both group sessions and a home programme, in participants with a mean age of 68 years. One intervention focused on endurance and strengthening exercises and the other on stretching and flexibility. Although many of the outcomes of interest in this study are not specifically physical activity (e.g. bodily pain/endurance/strength), it included evaluations of walking distance via completion of exercise logs and self-efficacy via questionnaire, which are within the scope of this review. The endurance group reported greater improvement in the ability to walk a certain distance and self-efficacy (confidence) in walking (p < 0.03) than the stretching group.

An evaluation of a group intervention for retired women in the UK⁷⁴ found that those who had taken part in the programme had significantly better self-perceived health, more exercise knowledge, positive exercise attitudes and more self-reported exercise than those who had not participated (i.e. those who had declined or who were not offered the course) at median 10 months' follow-up. The group-based programme was taught for 2 hours a week by a trained Health Education Authority teacher and lasted for 10 weeks with the aim of promoting heart health. Following the intervention, the mean number of hours reportedly spent on sport/recreational exercise per week was greater in the intervention group than in the control group (p < 0.001). The time since completion of the programme did not have any effect on outcomes.

Another intervention aimed at older women was outlined in two papers. ^{48,49} Participants in this study had an average age of 65 years and were described as sedentary. The 26-week progressive walking programme was delivered in two sessions per week. At completion of the programme, participants were encouraged to continue physical activity. Following the intervention, the maximum current activity score had increased significantly from baseline (p = 0.01) in the intervention group compared with the no-intervention controls. At 6-month follow-up, 77.8% of the intervention group had reportedly continued with exercise and maintained lower exercise heart rates than the control group (p < 0.005). They also had maintained higher maximum current activity scores than the control group (p < 0.005).

A paper from Japan⁴⁴ evaluated an exercise training programme for older adults (mean age 67 years). The 25-week programme consisted of three exercise classes each week with endurance training using bicycles and the use of flex-bands. Total daily energy expenditure (calculated from participant exercise logs) increased in the intervention group (from 40.8 to 43.5 kcal/kg/day, an increase of 6.4%; p = 0.03) and did not change in the control group (pre: 42.2, post: 39.2; p = 0.11). At 6 months' follow-up there was some fading of effect (a decrease of 1.2 kcal/kg/day). Following intervention, reported daily energy expenditure remained higher than at baseline (p = 0.05). Reported moderate activity rates remained significantly higher, although strenuous activity had returned to pre-intervention levels.

Two papers from the same team^{37,38} provide limited evidence of effectiveness for a programme consisting of 30 once-a-week group sessions. The sessions comprised moderate-intensity recreational sport activities such as dance, self-defence or swimming led by a professional sport instructor. The mean age of participants was 59 years, and around of participants were female. Although the intervention resulted in significant increases on almost all questionnaire and fitness measures, similar effects were also found in the no-intervention control group. There was no statistical difference between the two study arms for sport activity, leisure time physical activity, health indicators or perceived and performance fitness measures. The intervention group improved significantly more than controls for only measures of sleep; diastolic blood pressure; perceived fitness; and grip strength. The second paper examines 12-month effects of the programme, although there is a substantial number of missing data (up to 49%). At this longer term follow-up, energy expenditure for sport and total energy expenditure had significantly increased from baseline (p < 0.01). However, the increase was not significantly different from the control group. Energy expenditure leisure time activity in the intervention group, despite increasing up to 6 months, decreased from 6 to 12 months' follow-up. BMI and walking also significantly increased over time, but not when compared with controls. There was no significant difference by time or group for any of the other outcomes measured.

Individual exercise programmes

Seven papers (six studies)^{35,39,50,52,63,64,69} evaluated individual exercise programmes, with all providing evidence of effectiveness, although for one this was only at short-term follow-up. The first paper³⁵ reported the results following supervised centre-based individual swimming or walking sessions, together with mini workshops prior to sessions for the enhanced intervention over 6 months. The programme continued unsupervised for a further 6 months. The study had four intervention arms (swimming and usual care, walking and usual care, walking + workshops and swimming + workshops), and participants had a mean age of 55 years. Benefit in terms of a reduction in time to walk 1.6 km was found for all groups at

6 months compared with baseline (p < 0.001), and this effect was maintained at 12 months (p < 0.05). The addition of the behavioural workshops did not increase the intervention effectiveness. Participants also improved in terms of distance covered during a 12-minute swim, with, perhaps unsurprisingly, the swim group having the greatest improvement in swimming time. The authors note that being older was associated with better adherence to the programme and retention (p < 0.05). Being in full-time employment was associated with adherence and retention at 6 months but was not associated with either at 12 months (p < 0.05).

Two other papers reported walking interventions. 50,69 Pereira *et al.* 69 examined long-term follow-up data following a walking programme for post-menopausal women (participant mean age 57 years). The original programme combined initial sessions of group walking for 8 weeks, with individual walking at least once a week to achieve 7 miles each week. After 8 weeks, participants could continue group walks or maintain solo walking. The intervention had been implemented in the early 1980s, with the authors impressively managing to collect 10-year follow-up data from 86% of participants. The median values for both self-reported usual walking for exercise (1000 vs. 302 kcal per week) and self-reported total walking (1344 vs. 924 kcal per week) were significantly higher for intervention participants than for controls participants (p = 0.01 for both outcomes).

A paper by Hekler *et al.*⁵⁰ drew a distinction between utilitarian walking (i.e. with the purpose of getting somewhere) versus leisure walking (i.e. for fitness or health). Participants in the study (mean age 64 years, 56% retired) received 2 weeks of each intervention, including instruction in the walking type, goal-setting, self-monitoring and problem-solving. Participants had a choice of walking type for a further 2 weeks. The study found a significant mean improvement in the amount of walking for all 2-week phases (p < 0.05). Significantly more mean steps per day (measured by a pedometer) were achieved by participants during the leisure intervention than during the utilitarian walking type (p < 0.05). The authors report that the order of instruction may have influenced this finding, as those instructed in leisure walking first had a greater difference in types of reported walking. All but two of the participants had preferred a mixture of walking types during the free-choice phase. The authors noted that neighbourhood characteristics were associated with the type of walking achieved, with more leisure walking undertaken if there was access to walking paths, better neighbourhood aesthetics, access to facilities and access to services. More utilitarian walking was reported by participants who travelled to multiple locations during a day.

Other papers in this group examined more general fitness rather than walking sessions. Hughes *et al.*⁵² trialled a multiple-component physical activity programme which provided flexibility activities, low-impact aerobic exercise and resistance training for 60 minutes three times per week for 10 months. The study compared this intervention with any other intervention of the participants' choice, including any other physical activity programme. Adults who participated in the multiple-component programme (mean age 66 years) showed statistically significant benefits at 5 and 10 months with regard to self-efficacy for exercise adherence over time (p < 0.001) and adherence in the face of barriers (p < 0.001). Self-reported frequency of all physical activity had increased by an average of 26% from baseline at 10 months in the intervention group compared with 9% in the control group (p = 0.028 baseline to 10 months). The difference in frequency of physical activity from baseline to 10 months, however, was not significant (p = 0.756).

A 14-week fitness programme evaluated by Dorgo *et al.*³⁹ led to improved fitness on all measures for both peer-mentored (p < 0.007; ES 0.2–1.6) and student-mentored (p < 0.31; ES 0.2–1.4) groups with no significant difference in outcome between groups. This study, which had no control arm, recruited volunteers with a participant mean age of 69 years. The authors noted that, although retention was high for both intervention arms, participation was higher in the student-mentored group.

There was one study^{63,64} that reported evidence of weaker effect following a fitness session intervention. This study, reported in two papers,^{63,64} had two intervention arms and a no-intervention control group, and participants were all retired with a mean age of 66 years. The second paper⁶⁴ reports fitness, strength and body composition rather than physical activity outcomes. The interventions were either sessions at a fitness centre focusing on endurance, strength, flexibility and balance or an individualised home-based programme in which participants were encouraged to integrate physical activity into their daily routines. The home programme was supported by booster telephone calls from the instructors. The fitness sessions group significantly increased leisure-time physical activity and total physical activity from baseline to immediately post intervention compared with the control group, although the effect was not maintained at 23 months' follow-up. The outcomes for the home intervention group showed significantly larger increases in active transportation, daily steps and total physical activity than in the control groups and had increased more than the fitness session group for active transportation and daily steps post intervention. At 23 months' follow-up, the only measure that was significantly different between the control and intervention groups was self-reported kilocalories expended during active transportation in the home intervention group.

In-home telephone interventions

Nine papers (eight studies) evaluated in-home interventions which were predominantly delivered via the telephone. 32,51,56,57,61,62,72,73,78 The first of these papers had a no-comparator BA study design. Participants were a mean age of 68 years, and 49% were retired and not working, 17.7% were retired and working and 20.9% were employed. They received an initial meeting with a staff member to develop a physical activity plan and goals, followed by weekly then monthly telephone calls from a designated 'buddy'. The study found a significant improvement in self-reported total calorie expenditure from baseline to mid-point and end point (p < 0.0001 median change 707 calories per week), with a typical increase of 3.2% of calories expended per month. Light and moderate self-reported activity levels showed a similar improvement (p < 0.0001 pre-post), and there was an improvement in the stage of readiness for all stages. Those with lower levels at baseline and who were older than 65 years of age tended to have greater increases in the numbers of calories expended.

Another similar intervention⁷³ comprised an initial meeting to discuss fitness testing results and to develop a physical activity plan and goals, with 10 follow-up telephone calls over 6 months (it was unclear who made the telephone calls). The intervention group and control group both increased the weekly estimated calorific expenditure in all physical activity at 3 months' and 6 months' follow-up. The study provides weak evidence of effectiveness, as the intervention group had a larger increase, but this was not significant. There was no significant change in reported weekly frequency of activity or measures of physical fitness in either group. Moreover, there was no significant change in self-efficacy or perceived barriers. When controlled for baseline covariates (age, sex, income, BMI, support), intervention participants significantly increased the frequency of self-reported levels of physical activity compared with control participants (p < 0.05), suggesting that the intervention may have been effective for selected participants.

The third and fourth papers in this group^{61,62} examined up to 2-year outcomes following an intervention, which comprised a seven-session course delivered via the telephone by physical activity coaches. Participant mean age was 57 years, with 77% of participants employed. Significantly more activity was reported by the intervention group than the usual care control group at 6 and 24 months (p < 0.03 and p < 0.01). The intervention led to an increase in reported energy expenditure of around 200 kcal per week extra, equivalent to 1 hour per week of moderate-intensity walking. More intervention than control participants maintained moderate to vigorous physical activity at 6, 12 and 24 months (p < 0.003, p < 0.004 and p < 0.001). At 24 months, although the usual care group reverted to their 6-month level, the intervention group continued to increase (p < 0.05).

King *et al.*⁵⁶ compared human versus automated telephone contacts in participants aged over 55 years. The two forms of telephone intervention were compared with a health education class control condition. At 6 months, those in both the human advice and automated advice arms, although not significantly different

from one another (p = 0.73), had significantly greater self-reported mean energy expenditure in moderate activity than the control arm (p = 0.01). Similarly, both the human advice and automated advice arms, although not significantly different from one another (p = 0.65), had significantly greater reported mean minutes per week spent in moderate activity than the control arm (p = 0.01). These differences were generally maintained at 12 months, with mean reported energy expenditure in moderate activity for both the human advice and automated advice arms not significantly different from one another (p = 0.60). These energy expenditure increases for both intervention groups were significantly greater than in the control arm (p = 0.036). Similarly, mean minutes per week spent in moderate activity for both the human advice and automated advice arms, although not significantly different from one another (p = 0.66), remained greater than in the control arm (p = 0.045).

Another study, which examined the potential of automated telephone systems, 72 compared the effectiveness of a 12-week walking programme, including a pedometer and supported by an interactive voice response system, with support from a trained coach. The female participants had an average age of 57 years, and following the programme there was a significant improvement in 1-mile walk times pre–post (p = 0.001; d = 0.41). There was also a significant improvement in goal-setting, exercise planning and managing negative thoughts (ES 0.8). The ESs for BMI, weight and waist measurement were small (range 0.07–0.14). There was no between-group difference, with the addition of a human coach not seeming to increase effectiveness of the programme.

Three variants of a smartphone application (app) were trialled in an 8-week intervention.⁵⁷ Around half of the participants (48.5%) were in full-time employment, with a mean age of 59 years, and nearly three-quarters were female. The study found a significant increase in reported minutes of brisk walking for all groups pre–post (p < 0.0001), with no difference between the different apps (p > 0.73). The increase averaged 100.8 weekly reported minutes [standard deviation (SD) 167 minutes]. There was also an increase in reported moderate to vigorous physical activity for all groups (p < 0.0001), with no difference between them (p > 0.99). The app was described as being easy to use and motivating, with around half of participants willing to continue usage after the conclusion of the study.

Two studies compared telephone-delivered with mail-delivered interventions.^{32,78} Castro *et al.*³² examined whether or not these different methods varied in terms of encouraging maintenance. They randomised participants (mean age 56 years) to 1 year of telephone counselling which encouraged them to adopt either higher (more vigorous) or lower intensity physical activity. After 1 year, they were randomised to a second maintenance year of contact via telephone andmail or mostly mail only. The study found that for those individuals who had been in the higher intensity programme, exercise adherence was maintained better by mail. However, those who were in the lower intensity programme had better maintenance if they received both mail and telephone input. Motivational telephone calls were compared with print letters in a lifestyle intervention trial which targeted both healthy diet and physical activity outcomes, in participants with a mean age of 57 years.⁷⁸ The study found that the different intervention methods were equally effective compared with a no-intervention control group. ESs (Cohen's *d*) for outcomes of interest including self-reported hours of physical activity per day ranged from 0.15 to 0.18.

In-home combined diet and exercise interventions

Six papers (four studies) 29,42,43,65,83,84 outlined the results of interventions that targeted lifestyle more generally and consisted predominantly of materials delivered to the home by post/mail. A RCT of tailored activity and dietary newsletters was reported in two papers 83,84 The participants were all female, with a mean age of 57 years. The paper evaluated two intervention arms, either generic or individually tailored newsletters, with no control group. Both groups improved significantly from baseline to 6 months on all measures of cardiorespiratory fitness and physical activity. At 12 months after completion of the intervention, the pre–post change for both groups was significant only for timed chair stands. At 12 months a significantly higher proportion of the tailored newsletter group than the generic newsletter group had reportedly achieved the activity behavioural outcome target of at least 210 minutes of moderate- or high-intensity activity weekly (30 minutes daily on 7 days each week) (p = 0.026).

At 24 months (1 year following intervention completion), both groups had maintained reported levels of moderate or greater activity, stretching exercise and flexibility, but had declined in cardiorespiratory fitness. There was no significant effect across the three time points between the groups for any activity markers. Post hoc tests showed that the combined groups significantly increased the outcome of at least 210 minutes of weekly moderate or greater activity from 12 months to 18 months (p = 0.015). However, if considered separately, there was no significant change within either group.

Another study of a lifestyle intervention including both physical activity and nutrition compared a 6-month programme with no-intervention controls.²⁹ The sex of participants was balanced, with a mean age of 65 years, and 42% were retired. The multi-element programme comprised a booklet with recommendations which encouraged goal-setting, as well as an exercise chart, calendar, bimonthly newsletters, a resistance band and a pedometer. Telephone calls and e-mail contact were provided in accordance with participant request. In total, 74% of participants reported using the exercise chart, 62% practised the recommended exercises, 90% used the pedometer and 63% used the resistance band. Immediately post intervention, the study found significant improvements from baseline to post programme for the intervention group with regard to self-reported outcomes of strength exercise (p < 0.001), walking (p = 0.012), moderate activity (p = 0.008), vigorous activity (p = 0.044) and sitting time mean per week (p < 0.001). These improvements were significant compared with controls for strength (p < 0.001), walking (p = 0.0029), vigorous activity (p = 0.0015) and mean sitting time (p = 0.0001).

The third study considering combined diet and physical activity programmes provided participants with a personal health-risk report based on questionnaire data every 6 months, together with individualised recommendations, newsletters, self-management and health-promotion books and other materials, all of which were delivered by post. 42,43 The intervention was designed to cost around US\$30 per year. The study compared the intervention arm to no intervention and completion of questionnaire-only arms. At 2-year follow-up, the participants who were all retired with a mean age of 68 years had reduced their health-risk scores by 23% compared with baseline in the intervention group compared with control (p < 0.001). As regards the two self-report physical activity measures (exercise minutes per week and exercise programme attendance), both groups had significantly improved baseline to 24 months (p < 0.001), despite the control group having declined in physical activity measures by the end of the first year.

One paper reported more limited effectiveness. 65 It evaluated the provision of a 6-month multi-element home-based intervention for insufficiently active adults (mean age 66 years), which included a booklet, guidelines, newsletters, a pedometer and a resistance band. It also included newsletters and support via telephone or e-mail contacts. The programme aimed to target both physical activity and nutrition outcomes. Although outcomes were more positive regarding improvements in diet, the effect on physical activity was limited. Immediately post programme, the reported time spent in moderate activity had significantly increased for the intervention group (p < 0.05). However, this had declined by follow-up, with reductions in mean walking time for both intervention and control participants.

Home-based interventions providing a pedometer/accelerometer

Although several of the studies reported in other groups included the provision of a pedometer as part of the intervention element, four studies evaluated home-based interventions in which the provision of a pedometer/accelerometer was the core component. 41,58,73,77 The first of these 58 gave accelerometers to female participants (mean age 67 years). It was recommended that participants accumulated 9000 steps and 30 minutes of moderate-intensity physical activity per day during the 12-week intervention. Individual data regarding their steps over the previous 2 weeks were provided to participants, with recommendations made. A control group was also provided with an accelerometer to wear, which collected no data. At immediate follow-up, participants in the intervention group had increased their steps average by 16% (from 7811 to 9046 steps; p < 0.01). Moderate-intensity activity had also increased by 53% (95% CI 17.83% to 27.23%; p < 0.01). This was compared with no significant change in self-reported physical activity in the control group. Results on the walk time test also improved for the intervention group by 10% (p < 0.01).

A pilot study⁷⁷ compared three intervention arms and a control group. The interventions were combinations of standard or individualised mailed educational materials and a pedometer. All variants of interventions led to an increase in daily steps for participants (mean age 64, mostly female) at the end of the 12-week intervention. The greatest increase was in the two groups which had the pedometer plus individualised booklets (significantly greater number of daily steps than groups 1 and 2; p < 0.001). The addition of biweekly telephone calls for one of these groups did not make any significant difference (p = 0.893).

Finkelstein *et al.*⁴¹ explored the use of financial incentives combined with pedometer usage. Participants (mean age 59 years, 36% retired) were given a US\$50 initial payment with subsequent payments dependent on the number of aerobic minutes achieved per day – nothing was given for fewer than 15 minutes, US\$10 were given for 15–24 minutes, US\$15 for 25–39 minutes and US\$25 for 40 minutes or more. Daily use was capped at 75 minutes. The control group were given a payment for taking part and completing the study. The study found an adjusted treatment effect of just over 16 more aerobic minutes in the intervention group (p > 0.001). There was reportedly a small difference between full-time employees and retired people (with retired participants achieving more minutes), but this was not significant. The control group averaged 20 minutes of exercise per day, which showed a slight decrease over the 4-week intervention. The intervention group averaged 35 minutes per day (1.8 hours per week more than controls) with little change over the 4 weeks. Average pay-out to intervention participants was US\$17.50 per week, which would equate to US\$910 per year.

One paper⁷³ trialled a 6-week activity programme, which was outlined to participants by a research assistant at a clinic visit. Examples of activities and general advice were provided, together with an activity monitoring log to complete. In addition, one group received a pedometer. This study was the only one in the included set that was carried out with a solely minority ethnic population. The participants were Native American elders with an average age of 58 years, of whom 21% were employed. At immediate follow-up, the reported frequency of walking had increased for both groups from baseline (p < 0.01), with improved calorific expenditure for all exercise-related activities (p < 0.001) and greater frequency of moderate-intensity exercise-related activities (p < 0.001) self-reported in both groups. There was no significant difference in effect between groups. The study therefore provides evidence of effectiveness for both interventions, with the effect of the pedometer not superior to advice only.

Computer-based interventions

Eleven papers (four studies)^{46,53,66-68,79-82,85,86} reported programmes using computers, all of which incorporate web-based components. Two of these studies report limited effectiveness. The first of these⁸⁵ was the only paper we identified that referred to participants as recent retirees and recruited 413 mostly male participants with a mean age of 59.5 years. This Dutch cluster RCT evaluated an 'energy balance' intervention aimed to improve both physical activity and dietary behaviours. It consisted of five modules, with a pedometer, waist tape and information provided, delivered by post initially, then by CD-ROM, then by computer-tailored feedback. The fourth and fifth modules were available via the programme website, and newsletters were provided for the remainder of the length of the 2-year study period. The study authors reported limited effectiveness for the intervention, with similar improvements to physical activity and dietary behaviours in both intervention and control groups on most measures used. At follow-up, the change in reported sport and recreational activities was higher in the intervention group (74.5 minute/week) than the control group (23.4 minute/week; p = 0.03). Waist circumference, body weight and blood pressure decreased significantly in men in both the intervention and the control groups, but there was no significant between-group difference observed at 12- or at 24-month follow-up. The authors suggest that the study was underpowered to detect statistically significant differences and also highlight their recruitment of health-conscious individuals to intervention and control conditions.

A second paper⁴⁶ described outcomes following the delivery of two newsletters (either tailored or standard) via the internet to women with a mean age of 56 years. A total of 6% were retired and 73% were in full-time employment. Although the majority of participants (83%) reported that they had read the newsletters, the study found no significant change for any self-reported activity or perceived benefits of activity at 3 months (1 month after receipt of the second newsletter). There was an improvement in flexibility pre–post (p = 0.02) and in levels of body fat. Both groups had improved in terms of reduced perceived barriers (p = 0.025).

The other two studies outlined more positive findings following internet-based programmes. Wijsman $et~al.^{86}$ found that daily physical activity as measured by an ankle accelerometer increased by 46% in a mixed-sex intervention group with a mean age of 65 years (p < 0.001) compared with 12% in a wait-list control group (p < 0.001). There was also a small increase in moderate to vigorous activity in the intervention group (mean increase of 11.1 minutes per day) compared with a mean decrease in the control group (p = 0.001 relative difference) immediately following the 12-week monitoring and feedback programme. Irvine $et~al.^{53}$ evaluated change at longer (6-month) follow-up subsequent to an internet programme which supported selection of activities and provided educational and supportive messages. The intervention group participants (mean age 60 years) showed significant improvement on 13 out of the 14 self-reported outcomes measures compared with a no-intervention control group immediately post intervention. Gains were maintained at 6 months, with all outcomes measures significantly different compared with the control participants (p < 0.001) including cardiovascular activities, stretching exercises, activity minutes per week, balance exercise, behavioural intentions to exercise and motivation to exercise.

Seven papers from one team in the USA explored and compared different aspects of similar programmes consisting of computer-delivered or print-delivered letters which either included (the plus intervention) or did not include (the basic intervention) environmental information in addition to personalised physical activity advice. The earlier papers from the team^{79,81,82} investigate efficacy and working mechanisms of the interventions. At 3 months, the printed letter intervention participants were 1.6 times more likely than wait-list controls to comply with guidelines (basic OR 1.67, plus OR 1.57), and at 6 months, intervention participants were 2.5 times more likely (basic OR 2.4, plus OR 2.8) than controls to comply with guidelines (p < 0.001). At 6 months, both intervention groups had enhanced awareness of their activity levels compared with controls (intervention OR 1.67, intervention plus environmental information OR 1.64; p < 0.001) with no significant difference between the intervention types. The intervention plus programme had a significant effect on cycling compared with the basic intervention (p < 0.01) and a significant effect on perceived physical activity possibilities (more than both controls and basic intervention; p < 0.05). This change was associated with a change in days of total physical activity (p < 0.05) and weekly minutes of sport (p < 0.001). The authors concluded that environmental perceptions were important as a mediating effect in changes in cycling, sport and total physical activity.

Efficacy of the basic intervention and the basic intervention plus environmental intervention was considered in a further paper. This reported that both interventions significantly changed total self-reported weekly days of physical activity compared with the control group. Participants in the basic computer-tailored print intervention condition and intervention plus condition increased their total weekly days of sufficient physical activity from 4.3 days per week (SD 2.2 days per week) to 4.7 days per week (SD 2.0 days per week). Participants in the control condition had increased their total weekly days of physical activity from 4.0 days per week (SD 2.2 days per week) to 4.3 days per week (SD 2.0 days per week). However, only the environmentally computer-tailored print intervention significantly changed weekly minutes of physical activity. On average, participants in the intervention-plus-condition group increased their weekly physical activity behaviour by more than 1 hour per week (ES 0.19) compared with the control condition. Multiple mediation models indicated that the effects of both interventions on weekly days of physical activity were mediated by changes in awareness and intention.

In later papers from the team, the programme was developed into a web-based intervention. $^{66-68}$ Peels *et al.* $^{66.67}$ outline the development process and compare the new web programme to the original print-delivered information, in terms of participant types and attrition factors. The web version was designed to improve the reach and effect of the print version. However, the authors found that, although both high and low socioeconomic participants were reached by both versions of the intervention, delivery by print produced a higher response rate than the web version (19% vs. 12%). The web intervention appeared to have better participation rates among younger participants (the study included adults over 50 years, mean age 62 years), males and those with higher BMI. Dropout was also significantly higher in the web-based intervention (53% vs. 39%; p < 0.001). No specific participant characteristics were associated with dropout for the different interventions, with low intention to be physically active predicting dropout for both delivery modes (p < 0.001).

Effectiveness data compared a basic intervention via print or the web, plus environmental intervention via print or the web using self-report physical activity data. At 12 months' follow-up the four intervention conditions as a whole were effective in increasing self-reported weekly days of sufficient physical activity (ES 0.18; p = 0.005) but ineffective in increasing self-reported weekly minutes of physical activity (ES 0.20; p = 0.071). The two paper-based types were equally effective in increasing total days and also total minutes of physical activity compared with control, whereas the two internet types were not. Neither web-based intervention significantly increased days or minutes of physical activity, although the control group decreased their physical activity over the same time period. Participant baseline intention to be active was the only factor that was associated with physical activity outcome.

Community-wide initiatives

We identified only two papers that evaluated physical activity interventions delivered across whole communities. 35,54 One reported little evidence of effectiveness. 54 This study 54 from Japan recruited 12 communities with varying population densities. The intervention used social marketing principles and disseminated information via flyers, leaflets, newsletters, banners, used health professionals to provide encouragement during appointments and community events, and used community leaders and lay workers to provide encouragement and support via the provision of pedometers and reflective vests. The campaign was intended to target women aged 60-79 years with low back or knee pain, and the primary message of the campaign related to encouraging exercise in order to reduce knee and back pain. The study is of relevance to our review insofar as the authors predicted a ripple effect from the targeted segment to the wider community. The sample providing data were a mean age 60.5 years, around half were male and around 67% were employed. At baseline, 64.6% of the control group sample reported engaging in regular physical activity, compared with 63.9% of the intervention sample. At 1 year post campaign, the control group had decreased slightly to 60.3%, and the intervention group also decreased to 58.7%. The ES was not significant. There was some effect reported in terms of a significant difference in knowledge about physical activity benefit in control versus intervention participants at 1-year follow-up (OR 1.51; p < 0.05). The authors suggested that there had been contamination across study arms, as > 50% of control communities were aware of the campaign.

The second community initiative was the provision of free bus passes to over 60 year olds in England. The study³⁵ analysed data from 3 years of the self-reported UK National Travel Survey to investigate any potential impact on having a bus pass and walking, cycling or travelling. This paper is of particular note in its examination of data relating to SES. Having a free pass was significantly associated with greater active travel among both disadvantaged (adjusted OR 4.06, 95% CI 3.35 to 4.86; p < 0.001) and advantaged groups (adjusted OR 4.72, 95% CI 3.99 to 5.59; p < 0.001), as well as with greater bus use in both disadvantaged and advantaged groups (adjusted OR 7.03, 95% CI 5.53 to 8.94; p < 0.001 and adjusted OR 7.11, 95% CI 5.65 to 8.94; p < 0.001, respectively) and a greater likelihood of walking more frequently in the whole cohort (adjusted OR 1.15, 95% CI 1.07 to 1.12; p < 0.001).

Summary of effectiveness evidence from A1/A2 studies

We provide a summary of the A1-/A2-rated papers in this section. The studies of participants with wider age ranges (A3 studies) are presented in the following section.

What are the most effective interventions to maintain and/or increase physical activity in older people during and shortly after the transition to retirement?

The majority of papers included in this review reported some intervention effect, although given that many studies reported multiple outcomes, including perceived change and readiness for change, this may be unsurprising. Six papers described change in related measures such as weight, fitness, self-efficacy or knowledge rather than direct physical activity. 34,45–47,55,60 It is important to note the tendency for improvement in participants over the period of the study which may not be related to the intervention. A significant proportion of studies used designs with several intervention arms, rather than a no-intervention control group and this obscures the level of intervention effect. There was evidence of the potential for a Hawthorne effect, with some studies finding improvements from baseline to follow-up in both intervention and control arms.

The Harvest plots below provide an overview of the effectiveness data by typology (*Figure 7*). In the chart each unique study is represented by a column, with the height of the column providing an indication of the strength of study design. The colour and pattern of each column provides further indication of study strength in terms of whether or not the study had a no-intervention comparator group and the strength of the outcome measurements used. As there was only a single study evaluating the education of health-care professionals, this has not been included in the plots.

The criteria for greater effectiveness versus lesser effectiveness were based on the proportion of outcome measures that were significantly different (p < 0.05 or p < 0.01), either from baseline to follow-up (for those with multiple intervention arms only), or between intervention and control groups. To be considered 'more effective', the majority of outcomes (at least half) relating to physical activity needed to show a positive intervention effect. Those studies categorised as 'less effective' reported few physical activity outcomes with positive effects.

The studies with the most rigorous designs are RCTs with control (no-intervention comparator groups) and including investigator-measured outcomes. These studies are represented in the graphs as the dark green columns. Studies in which there were more elements of concern in the quality appraisal assessment are in brackets.

As can be seen from the plots, the evidence regarding effectiveness for the different types of evidence is fairly positive across the set. This may be a result of publication bias. The approach to defining strength of evidence is a source of considerable debate within systematic reviews. A common method is to use the total number of papers of the highest quality RCT design as an indicator of strength, although this may merely indicate where more empirical work has been carried out. A refinement of this approach is to consider not only volume of papers but also consistency of findings.

In considering and comparing strength of evidence between the interventions, the pedometer-based studies all provided evidence of effectiveness, with three of the studies including measured outcomes (steps)^{41,58,77} and two using control group designs.^{41,58} This suggests the strength of evidence for pedometer interventions in terms of consistency, although there are only four studies.^{41,58,75,77} It is also noteworthy that these four studies all had only short or immediate follow-up and therefore do not provide evidence of a longer term impact for these interventions. One of these studies also indicated that, although the provision of pedometers could be effective, that pedometers did not produce superior results to advice only.⁷⁵

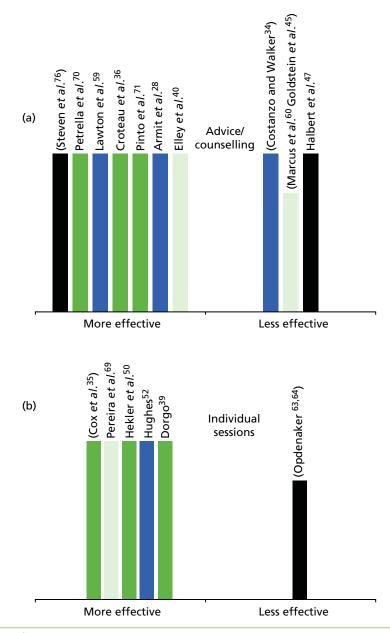


FIGURE 7 Harvest plots for A1/A2 intervention studies. Black, study with a control arm and measured data; dark green, study with multiple intervention arms only and measured data; light green, study with a control arm and self-report data; and blue, study with multiple intervention arms only and self-reported data. The height of the column indicates the strength of the study design. Studies in brackets have concerns regarding quality (see *Appendix 2* for full details). (a) Advice/counselling; (b) individual session; (c) group sessions; (d) in-home computer; (e) in-home pedometer; (f) in-home telephone; (g) in-home diet and exercise; and (h) community. (continued)

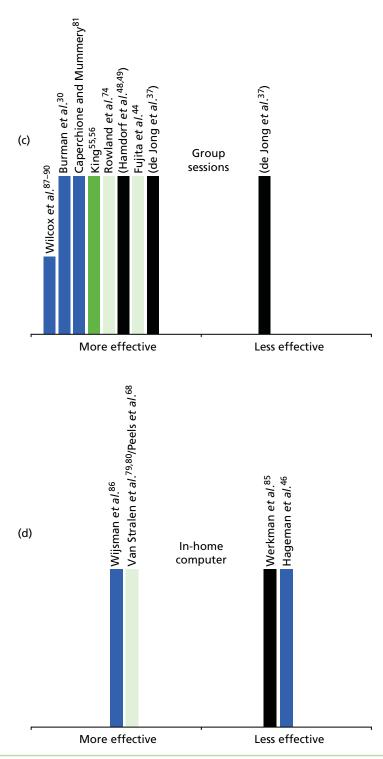


FIGURE 7 Harvest plots for A1/A2 intervention studies. Black, study with a control arm and measured data; dark green, study with multiple intervention arms only and measured data; light green, study with a control arm and self-report data; and blue, study with multiple intervention arms only and self-reported data. The height of the column indicates the strength of the study design. Studies in brackets have concerns regarding quality (see Appendix 2 for full details). (a) Advice/counselling; (b) individual session; (c) group sessions; (d) in-home computer; (e) in-home pedometer; (f) in-home telephone; (g) in-home diet and exercise; and (h) community. (continued)

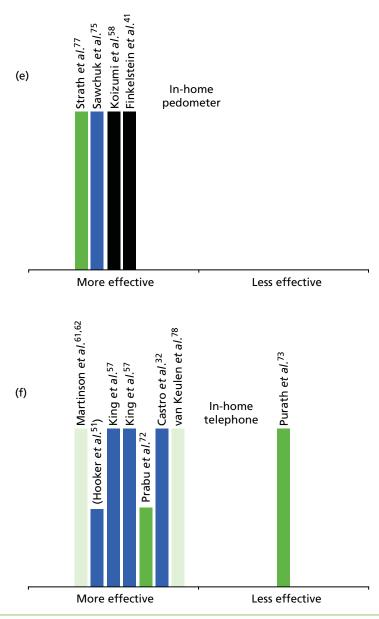


FIGURE 7 Harvest plots for A1/A2 intervention studies. Black, study with a control arm and measured data; dark green, study with multiple intervention arms only and measured data; light green, study with a control arm and self-report data; and blue, study with multiple intervention arms only and self-reported data. The height of the column indicates the strength of the study design. Studies in brackets have concerns regarding quality (see *Appendix 2* for full details). (a) Advice/counselling; (b) individual session; (c) group sessions; (d) in-home computer; (e) in-home pedometer; (f) in-home telephone; (g) in-home diet and exercise; and (h) community. (continued)

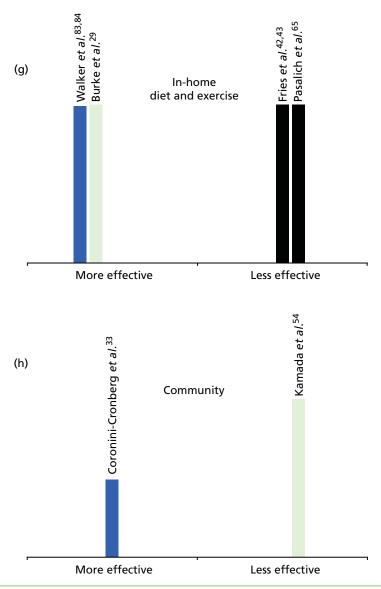


FIGURE 7 Harvest plots for A1/A2 intervention studies. Black, study with a control arm and measured data; dark green, study with multiple intervention arms only and measured data; light green, study with a control arm and self-report data; and blue, study with multiple intervention arms only and self-reported data. The height of the column indicates the strength of the study design. Studies in brackets have concerns regarding quality (see *Appendix 2* for full details). (a) Advice/counselling; (b) individual session; (c) group sessions; (d) in-home computer; (e) in-home pedometer; (f) in-home telephone; (g) in-home diet and exercise; and (h) community.

All but one³⁸ of the group interventions studies seemed to result in positive effects, thus indicating strength in terms of consistency. ^{30,31,37,39,40,44,48,49,55,74,87-90} Half of the studies had control-group designs^{37,38,44,48,74} and also two used objective measures^{37,48} indicating strength in terms of quality. The evidence for this typology comprised a total of seven studies and therefore suggests strength of evidence not only in terms of design but also in terms of number of studies for group interventions. One of the more effective studies³⁰ had a follow-up of more than 12 months, and all of the group had a follow-up period of at least 6 months, also suggesting the effectiveness of these interventions in terms of longer term change.

Most of the advice/counselling interventions also led to positive effects, although here there is less consistency, and only one study had a control group and measured outcomes.⁴⁷ Two of the three studies (three papers) suggesting less effectiveness also had greater risk of bias concerns.^{34,45,60} In terms of follow-up, one paper⁷⁰ had a follow-up of more than 12 months, and only one³⁴ had a brief follow-up period.

All but one of the six studies evaluating individual session interventions were effective, ^{35,39,50,52,69} although only one effective study had a control arm. ⁷⁰ The single study (reported in two papers) suggesting less effectiveness was of a lower quality study design, although had more than 12 months' follow-up. ^{63,64} One of the studies suggesting greater effectiveness ⁶⁹ also had more than 12 months' follow-up. All but one of the in-home interventions provided predominantly via the telephone also appeared to be effective, with three of these studies having longer follow-up periods. ^{32,62,78} The study indicating less effectiveness ⁷³ was of the highest quality, although it had only a brief follow-up period.

Small numbers of papers make it difficult to draw firm conclusions regarding the effectiveness of the other types of interventions (in-home computer interventions, programmes combining diet and exercise and community programmes). The evidence here was also inconsistent, with equal numbers of papers suggesting both greater and lesser effectiveness.

Although the Harvest plot method of presenting the data provides a useful visual summary of effectiveness, it is important to note the detail contained in the previous narrative summary. The interpretation of the evidence is complicated by several studies comparing different interventions and often similar variants of intervention elements. The typology that we have adopted is one way of grouping the studies, and we recognise that alternative groupings are possible, particularly for those interventions with multiple elements.

A wide range of outcomes were considered to provide evidence of effectiveness within the set of papers. These included measured physical activity outcomes, measured biophysical outcomes and self-reported activity and biophysical outcomes. Few studies included assessment of sedentary behaviour. The two^{29,55} that measured inactivity highlighted the effectiveness of the interventions on reducing time spent sitting watching television.

In terms of applicability to the retirement transition period, we have previously highlighted the dearth of evidence specifically referring to this significant period of life change. All the studies, with one exception, set wide age ranges for inclusion or included only populations of retired people. However, there is no indication in the data that these interventions within the proxy age range that we adopted for the retirement transition (55–69 years) would be unsuitable or not effective for our target population. In the body of work that we included, we were also unable to find any evidence that the transition to retirement period was, or was not, a significant point at which to provide these interventions.

What is the evidence regarding the impact of interventions in different populations and/or the potential for retirement to increase health inequalities?

Differences in outcome between population subgroups were rarely mentioned by authors. One⁵¹ described more calories as being expended by older participants, another⁸⁹ described older participants as achieving less improvement in physical activity than younger participants. This was described as potentially being associated with normal ageing in older adults, as with increasing age adults may have more health issues and less mobility. Another paper⁸⁰ reported that including environmentally tailored information in letters was effective in changing total physical activity in those aged 64 years and younger, whereas there was no significant effect on total physical activity in older adults. The authors report that apart from this association, no other demographic factors appeared to be linked to the effectiveness of the in-home tailored letter intervention.

There was little evidence in the intervention literature regarding differential impacts of interventions on advantaged versus disadvantaged populations. The paper referred to above which explored potential associations between effectiveness and participant characteristics⁸⁰ found no association between level of education and outcomes. A second paper⁶⁶ mentioned that the web-based intervention had reached both high- and low-SES groups, and the authors noted that participants with higher levels of education requested more in-depth information regarding the impact of physical activity on health.

We have further examined issues of applicability of the interventions to our target population in the meta-synthesis of the qualitative and quantitative evidence outlined in *Chapter 5*.

The A3 studies

As described above, we developed an applicability rating for the identified literature, with those with a proxy age range most applicable to the retirement transition rated as A1/A2. We have outlined these in detail above (see *What are the most effective interventions to maintain and/or increase physical activity in older people during and shortly after the transition to retirement?*). We identified 39 additional papers with participants with a mean age 70 years or older, which were graded as being of lower applicability (A3) to our target population. Owing to the potentially more limited applicability, we will not be providing a detailed narrative synthesis of these papers. However, we provide characteristics of this literature in *Tables 8* and 9 below, and we have summarised the effectiveness of these interventions via Harvest plots. We have provided additional detail for any studies of note and consider any similarities or differences between this group of studies and those in the A1/A2 category.

A3i papers (participants aged 70–75 years)

Reference to retirement/employment (as provided in paper)

As can be seen from *Table 8*, as with the A1/2 papers, the majority of studies did not provide any information regarding retirement status. Of the three that provide some indication, as might be expected by the age, high numbers of these participants were already retired, and therefore data may be of more limited applicability to the retirement transition period.

TABLE 8 Reference to retirement in the included A3i papers

Reference to retirement	Studies
Not reported	Anderson and Pullen (2013) ⁹¹
	Age UK (2012) ⁹²
	Bickmore <i>et al.</i> (2013) ⁹³
	Borschmann et al. (2010) ⁹⁴
	Brassington et al. (2002) ⁹⁵
	Brawley <i>et al.</i> (2000) ⁹⁶
	Croteau <i>et al.</i> (2007) ⁹⁷
	de Vreede <i>et al.</i> (2007) ⁹⁸
	Duru <i>et al.</i> (2010) ⁹⁹
	Elder <i>et al.</i> (1994) ¹⁰⁰
	lliffe et al. (2014) ¹⁰¹
	Jancey <i>et al.</i> (2008) ¹⁰²
	Kerse <i>et al.</i> (2005) ¹⁰³
	Kerse et al. (1999) ¹⁰⁴
	Kim and Glanz (2013) ¹⁰⁵
	Kim <i>et al.</i> (2011) ¹⁰⁶
	Kolt <i>et al.</i> (2006) ¹⁰⁷
	Marki <i>et al.</i> (2006) ¹⁰⁸
	Marki <i>et al.</i> (2006) ¹⁰⁹
	Mutrie <i>et al.</i> (2012) ¹¹⁰
	Pelssers <i>et al.</i> (2013) ¹¹¹
	Pfeiffer et al. (2001) ¹¹²
	Solberg <i>et al.</i> (2014) ¹¹³
	Stewart et al. (2001) ¹¹⁴
	Tan et al. (2006) ¹¹⁵
	Yamauchi <i>et al.</i> (2005) ¹¹⁶
85% retired	Kolt <i>et al.</i> (2007) ¹¹⁷
80% retired	Kolt <i>et al.</i> (2012) ¹¹⁸
50%/31% employed	Lee and King (2003) ¹¹⁹
77% retired	Resnick <i>et al.</i> (2008) ¹²⁰

Study design

Similar to the A1/A2 studies, there is a large number of RCTs indicating a reasonable study quality across the set of papers (*Table 9*).

TABLE 9 Study design A3i papers

Study design	Studies
RCT	Bickmore <i>et al.</i> (2013) ⁹³
	Borschmann et al. (2010) ⁹⁴
	Brawley <i>et al.</i> (2000) ⁹⁶
	Croteau <i>et al.</i> (2007) ⁹⁷
	de Vreede <i>et al.</i> (2007) ⁹⁸
	Duru <i>et al.</i> (2010) ⁹⁹
	lliffe et al. (2014) ¹⁰¹
	Kerse et al. (2005) ¹⁰³
	Kim and Glanz (2013), 105 Kim et al. (2011) 106
	Kolt et al. (2006), 107 (2007), 117 (2012) 118
	Lee and King (2003) ¹¹⁹
	Mutrie et al. (2006) ¹¹⁰
	Pelssers et al. (2013) ¹¹¹
	Pfeiffer et al. (2001) ¹¹²
	Resnick et al. (2008) ¹²⁰
	Solberg <i>et al.</i> (2014) ¹¹³
	Tan et al. (2006) ¹¹⁵
	Yamauchi et al. (2005) ¹¹⁶
Cluster RCT	Anderson and Pullen (2013) ⁹¹
	Kerse et al. (1999) ¹⁰⁴
CBA	Elder <i>et al.</i> (1994) ¹⁰⁰
	Jancey et al. (2008) ¹⁰²
	Stewart <i>et al.</i> (2001) ¹¹⁴
BA	Age UK (2012) ⁹²
	Brassington et al. (2002) ⁹⁵
	Marki <i>et al.</i> (2006) ¹⁰⁸
Cross sectional	Marki <i>et al.</i> (2006) ¹⁰⁹ Kolt <i>et al.</i> (2006) ¹⁰⁷
	before and after.

Country

As with the A1/A2 studies, the largest number of papers were from teams in the USA, closely followed by teams in Australia and New Zealand (*Table 10*). Three papers were from the UK, with one of these being grey literature (report).

TABLE 10 Country of origin A3i studies

Country of origin	Studies
UK	Age UK (2012) ⁹²
	lliffe <i>et al.</i> (2014) ¹⁰¹
	Mutrie <i>et al.</i> (2012) ¹¹⁰
USA	Anderson and Pullen (2013) ⁹¹
	Bickmore <i>et al.</i> (2013) ⁹³
	Brassington et al. (2002) ⁹⁵
	Croteau <i>et al.</i> (2007) ⁹⁷
	Duru <i>et al.</i> (2010) ⁹⁹
	Elder <i>et al.</i> (1994) ¹⁰⁰
	Kim and Glanz (2013) ¹⁰⁵
	Kim <i>et al.</i> (2013) ¹⁰⁶
	Lee and King (2003) ¹¹⁹
	Pfeiffer <i>et al.</i> (2001) ¹¹²
	Resnick <i>et al.</i> (2008) ¹²⁰
	Stewart et al. (2001) ¹¹⁴
	Tan <i>et al.</i> (2006) ¹¹⁵
Netherlands	de Vreede <i>et al.</i> (2007) ⁹⁸
Australia/New Zealand	Borschmann et al. (2010) ⁹⁴
	Jancey et al. (2008) ¹⁰²
	Kerse <i>et al.</i> (2005), ¹⁰² (1999) ¹⁰⁴
	Kolt et al. (2006), 107 (2007), 117 (2012) 118
Belgium	Pelssers et al. (2013) ¹¹¹
Canada	Brawley (2000) ⁹⁶
Switzerland	Marki <i>et al.</i> (2006), ¹⁰⁸ (2006) ¹⁰⁹
Norway	Solberg <i>et al.</i> (2014) ¹¹³
Japan	Yamauchi <i>et al.</i> (2005) ¹¹⁶

Sex

As with the A1/A2 studies a large proportion of studies were conducted in all female participants. There were no studies with all male samples (*Table 11*).

TABLE 11 Participant sex A3i studies

Participant sex	Studies
Predominantly female	Age UK (2012) ⁹²
	Anderson and Pullen (2013) ⁹¹
	Brassington et al. (2002) ⁹⁵
	Croteau <i>et al.</i> (2007) ⁹⁷
	de Vreede <i>et al.</i> (2007) ⁹⁸
	Duru <i>et al.</i> (2010) ⁹⁹
	Kim and Glanz (2013) ¹⁰⁵
	Lee and King (2003) ¹¹⁹
	Pfeiffer et al. (2001) ¹¹²
	Resnick (2008) ¹²⁰
	Stewart (2001) ¹¹⁴
	Tan <i>et al.</i> (2006) ¹¹⁵
Mixed	Bickmore <i>et al.</i> (2013) ⁹³
	Borschmann et al. (2010) ⁹⁴
	Brawley <i>et al.</i> (2000) ⁹⁶
	Elder <i>et al.</i> (1994) ¹⁰⁰
	lliffe <i>et al.</i> (2014) ¹⁰¹
	Jancey et al. (2008) ¹⁰²
	Kerse <i>et al.</i> (2005), ¹⁰³ (1999) ¹⁰⁴
	Kim and Glanz (2013) ¹⁰⁵
	Kolt et al. (2006), 107 (2012) 118
	Lee and King (2003) ¹¹⁹
	Marki et al. (2006), ¹⁰⁸ (2006) ¹⁰⁹
	Mutrie <i>et al.</i> (2012) ¹¹⁰
	Pelssers <i>et al.</i> (2013) ¹¹¹
	Solberg <i>et al.</i> (2014) ¹¹³
	Yamauchi et al. (2005) ¹¹⁶
Not reported	Kolt <i>et al.</i> (2006) ¹⁰⁷

Socioeconomic status and ethnicity

There is a slightly larger group of studies (seven) carried out in minority ethnic populations than the A1/A2 papers. All but one of these studies were carried out with African American older adults (*Table 12*). The other paper (Borschmann) provided an intervention to people of Macedonian or Polish origin living in Australia.

TABLE 12 Reference to ethnicity or SES in the A3i papers

Ethnicity or SES	Studies
Predominantly higher educated/higher income	Brassington et al. (2002) ⁹⁵
Predominantly minority ethnicity	Anderson and Pullen (2013) ⁹¹
	Borschmann et al. (2010) ⁹⁴
	Duru <i>et al.</i> (2010) ⁹⁹
	Kim and Glanz (2013), 105 Kim et al. (2011) 106
	Resnick et al. (2008) ¹²⁰ (72%)
	Tan et al. (2006) ¹¹⁵ (and 84% had annual income < US\$15,000
Not reported/unclear	Brawley <i>et al.</i> (2000) ⁹⁶
	Croteau <i>et al.</i> (2007) ⁹⁷
	de Vreede <i>et al.</i> (2007) ⁹⁸
	Kerse <i>et al.</i> (2005) ¹⁰³
	Kolt <i>et al.</i> (2006) ¹⁰⁷
	Marki <i>et al.</i> (2006), ¹⁰⁸ (2006) ¹⁰⁹
	Pfeiffer <i>et al.</i> (2001) ¹¹²
Mixed	Age UK (2012) ⁹²
	Bickmore <i>et al.</i> (2013) ⁹³
	Elder <i>et al.</i> (1994) ¹⁰⁰
	lliffe et al. (2014) ¹⁰¹
	Jancey <i>et al.</i> (2008) ¹⁰²
	Kerse <i>et al.</i> (2005) ¹⁰³
	Kolt et al. (2007), ¹¹⁷ (2012) ¹¹⁸
	Lee and King (2003) ¹¹⁹
	Mutrie <i>et al.</i> (2012) ¹¹⁰
	Pelssers <i>et al.</i> (2013) ¹¹¹
	Solberg <i>et al.</i> (2014) ¹¹³
	Stewart <i>et al.</i> (2001) ¹¹⁴
	Yamauchi et al. (2005) ¹¹⁶

Activity level

There is a similar mix in terms of recruiting predominantly inactive and mixed physical activity-level participants to studies in the A1/A2 group of papers (*Table 13*).

TABLE 13 Participant baseline activity levels A3i studies

Baseline activity	Studies
Predominantly inactive	Bickmore <i>et al.</i> (2013) ⁹³
	Brassington et al. (2002) ⁹⁵
	Brawley <i>et al.</i> (2000) ⁹⁶
	Duru <i>et al.</i> (2010) ⁹⁹
	Jancey et al. (2008) ¹⁰²
	Kolt et al. (2006), 107 (2007), 117 (2012) 118
	Lee and King (2003) ¹¹⁹
	Mutrie et al. (2012) ¹¹⁰
	Yamauchi <i>et al.</i> (2005) ¹¹⁶
Mixed physical activity levels/inactivity not described as inclusion criterion	Age UK (2012) ⁹²
	Anderson and Pullen (2013) ⁹¹
	Borschmann et al. (2010) ⁹⁴
	Croteau <i>et al.</i> (2007) ⁹⁷
	de Vreede <i>et al.</i> (2007) ⁹⁸
	Elder <i>et al.</i> (1994) ¹⁰⁰
	lliffe <i>et al.</i> (2014) ¹⁰¹
	Kerse et al. (2005), 103 (1999) 104
	Kim and Glanz (2013), 105 Kim et al. (2011) 106
	Marki et al. (2006), 108 (2006) 109
	Pelssers <i>et al.</i> (2013) ¹¹¹
	Pfeiffer <i>et al.</i> (2001) ¹¹²
	Resnick <i>et al.</i> (2008) ¹²⁰
	Solberg <i>et al.</i> (2014) ¹¹³
	Stewart <i>et al.</i> (2001) ¹¹⁴
	Tan <i>et al.</i> (2006) ¹¹⁵

A3ii (participants aged 50-55 years)

Reference to retirement/employment (as provided in paper)

The lower age of these participants would suggest a higher rate of employment in these studies. This was borne out by the four studies which report this population characteristic (*Table 14*).

Study design

Seven of the studies in this group used randomised controlled designs (Table 15).

Country

There is a similar grouping of country of origin to the other study categories, with spread across the USA, Australia/New Zealand and the UK (*Table 16*).

Sex

A single study in this group provided the intervention to male participants only, with nearly half of all studies targeting all female participants (*Table 17*).

TABLE 14 Reference to retirement in included A3ii studies

Reference to retirement	Studies
Not reported	Ammann <i>et al.</i> (2013) ¹²¹
	Ferney et al. (2009) ¹²²
	Lamb <i>et al.</i> (2002) ¹²³
	McAuley <i>et al.</i> (1994) ¹²⁴
	Marshall <i>et al.</i> (2005) ¹²⁵
29.8% retired, 69% employed	Sheeran <i>et al.</i> (2013) ¹²⁶
80% employed full time	Costanzo et al. (2006) ¹²⁷
All employed	Hughes et al. (2011) ¹²⁸
	Pfister <i>et al.</i> (2013) ¹²⁹

TABLE 15 Study design A3ii studies

Study design	Studies
RCT	Costanzo <i>et al.</i> (2006) ¹²⁷
	Ferney et al. (2009) ¹²²
	Hughes <i>et al.</i> (2011) ¹²⁸
	Lamb <i>et al.</i> (2002) ¹²³
	McAuley <i>et al.</i> (1994) ¹²⁴
	Marshall <i>et al.</i> (2005) ¹²⁵
	Sheeran <i>et al.</i> (2013) ¹²⁶
BA	Ammann et al. (2013) ¹²¹
	Pfister <i>et al.</i> (2013) ¹²⁹

TABLE 16 Country of origin A3ii studies

Country of origin	Studies
UK	Lamb <i>et al.</i> (2002) ¹²³
	Sheeran <i>et al.</i> (2013) ¹²⁶
USA	Costanzo <i>et al.</i> (2006) ¹²⁷
	Hughes <i>et al.</i> (2011) ¹²⁸
	McAuley <i>et al.</i> (1994) ¹²⁴
Australia/New Zealand	Ammann et al. (2013) ¹²¹
	Ferney et al. (2009) ¹²²
	Marshall <i>et al.</i> (2005) ¹²⁵
Switzerland	Pfister <i>et al.</i> (2013) ¹²⁹

TABLE 17 Sex of participants A3ii studies

Sex	Studies
Predominantly female	Costanzo <i>et al.</i> (2006) ¹²⁷
	Ferney <i>et al.</i> (2009) ¹²²
	Hughes <i>et al.</i> (2011) ¹²⁸
	Pfister <i>et al.</i> (2013) ¹²⁹
Predominantly male	Sheeran <i>et al.</i> (2013) ¹²⁶
Mixed	Ammann et al. (2013) ¹²¹
	Lamb <i>et al.</i> (2002) ¹²³
	Marshall <i>et al.</i> (2005) ¹²⁵
	McAuley et al. (1994) ¹²⁴

Socioeconomic status/ethnicity

The study providing the intervention to all male participants was also the only one targeting lower SES groups (*Table 18*). This paper, ¹²⁶ carried out in the UK with members of an angling club, evaluated a mental contrasting intervention, which we categorised as a form of counselling. The study found that at 7 months' follow-up, mental contrasting (encouraging participants to imagine elements of a positive future life and then imagining obstacles in the way) was effective in enhancing self-reported physical activity for the intervention group (p < 0.001; d = 0.87), compared with no significant change among control participants. The effect was maintained using an intention-to-treat analysis (d = 0.24 for mental contrasting group at 7 months). Participant-reported importance of being active was significantly associated with levels of physical activity in the intervention group at follow-up.

Activity level

The A3ii studies had a similar mix of participant baseline activity levels (Table 19).

TABLE 18 Reference to ethnicity or SES A3ii studies

Reference to ethnicity or SES	Studies
Predominantly more highly educated/higher income	Costanzo <i>et al.</i> (2006) ¹²⁷
	Hughes et al. (2011) ¹²⁸
Predominantly lower SES/basic education Not reported/unclear	Pfister <i>et al.</i> (2013) ¹²⁹ Sheeran <i>et al.</i> (2013) ¹²⁶ Ferney <i>et al.</i> (2009) ¹²²
	Lamb et al. (2002) ¹²³
	Marshall <i>et al.</i> (2005) ¹²⁵
	McAuley <i>et al.</i> (1994) ¹²⁴
Mixed	Ammann <i>et al.</i> (2013) ¹²¹

TABLE 19 Baseline activity levels A3ii studies

Baseline activity levels	Studies
Predominantly inactive	Costanzo <i>et al.</i> (2006) ¹²⁷
	Ferney et al. (2009) ¹²²
	Lamb et al. (2002) ¹²³
	Marshall <i>et al.</i> (2005) ¹²⁵
	McAuley et al. (1994) ¹²⁴
Mixed physical activity levels/inactivity not described as inclusion criterion	Sheeran <i>et al.</i> (2013) ¹²⁶ Ammann <i>et al.</i> (2013) ¹²¹
	Hughes et al. (2011) ¹²⁸
	Pfister <i>et al.</i> (2013) ¹²⁹

Summary of effectiveness evidence from A3 physical activity personal exercise referral schemes

Owing to the potentially more limited applicability of this work in middle aged and older adults in their seventies to our target population of adults at retirement transition, we have not completed a detailed narrative synthesis of these papers. However, we have provided an overview of evidence of effectiveness via visual summary (Harvest plots; *Figure 8*) and will briefly examine similarities and differences between this literature and that of the A1/A2 studies.

What are the most effective interventions to maintain and/or increase physical activity in older people?

The interventions delivered to these participants did not differ from those carried out in the A1/A2 studies. The lower age group (A3ii) interventions included a similar range to that found in the slightly older population and encompassed counselling/advice; exercise classes; group or individual walking programmes; individual jogging programmes; and website-based interventions and information. The older group (A3i) similarly contained the same mix of advice/counselling, individual programmes and group programmes to that found in the A1/A2 studies. The different age of these participants did not, therefore, seem to have led to different intervention types or different targeting of interventions by age group.

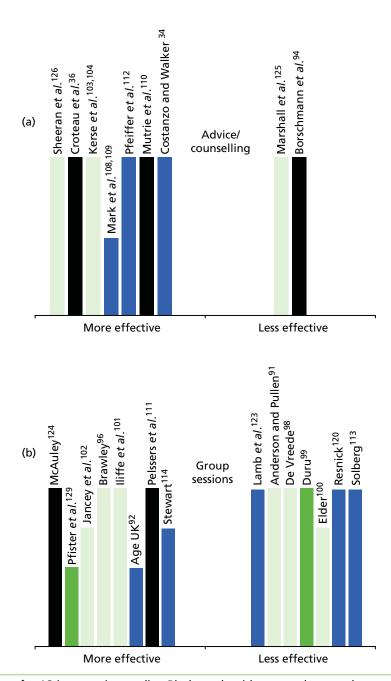


FIGURE 8 Harvest plots for A3 intervention studies. Black, study with a control arm and measured data; dark green, study with multiple intervention arms only and measured data; light green, study with a control arm and self-report data; and blue, study with intervention arms only and self-reported data. The height of the bar indicates the strength of the study design. (a) Advice/counselling; (b) individual session; (c) group sessions; and (d) in-home computer. (continued)

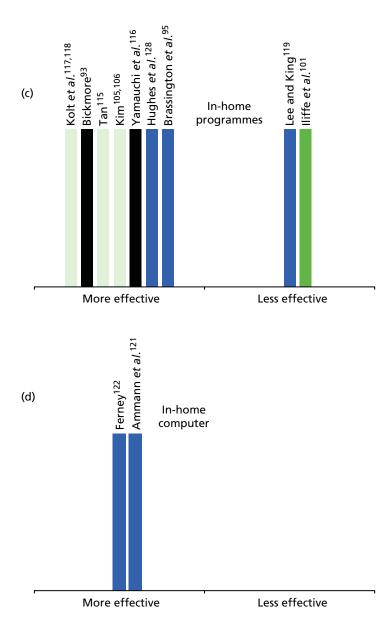


FIGURE 8 Harvest plots for A3 intervention studies. Black, study with a control arm and measured data; dark green, study with multiple intervention arms only and measured data; light green, study with a control arm and self-report data; and blue, study with intervention arms only and self-reported data. The height of the bar indicates the strength of the study design. (a) Advice/counselling; (b) individual session; (c) group sessions; and (d) in-home computer.

As can be seen from *Figure 8*, in this set of papers there is a larger proportion of group-based interventions (15), ^{91,92,96,98–102,112–115,120,124,129} perhaps reflecting the potential benefits of social interaction for elderly adults who may be living alone. In contrast with the A1/A2 studies, there are seven papers^{91,98–100,115,120,123} suggesting that these group programmes are less effectivene, and, therefore, there is less consistency in strength of evidence for group interventions in these populations. Apart from this difference, these studies with older/younger mean age participants echo the findings of the A1/A2 studies in tending to report positive outcomes for all intervention types. We have combined the in-home interventions that did not include computer-delivered programmes owing to small numbers and multiple elements. Most of these programmes included predominantly telephone advice/support; the Hughes *et al.*¹²⁸ paper included one intervention arm that consisted of web-based materials. There is strength of evidence for effectiveness of these in-home interventions in terms of volume of higher quality studies and in terms of consistency (all but two of nine studies indicated effectiveness). ^{93,95,105–107,116–118} Both studies ^{121,122} in the group evaluating computer-based interventions report effectiveness, although this evidence is from weaker design, no-control-arm studies, and with self-reported outcomes.

What is the evidence regarding the impact of interventions in different populations and/or the potential for retirement to increase health inequalities?

As with the A1/A2 studies, we found very little evidence regarding differential effects among participants. One of the A3 studies¹²⁶ was carried out in a wholly lower SES participant group and it found evidence of effectiveness for the mental contrasting intervention. The authors of this work highlighted an association between perceived importance of being active and physical activity outcomes. Seven of the A3 papers reported six studies carried out in a minority ethnic population.^{91,94,99,105,106,115,120} These papers examined a range of intervention types (group, individual and advice) and found mixed evidence regarding outcomes. Four papers reported more evidence of effectiveness^{94,105,106,115} and three found less evidence of effectiveness.^{91,99,120}

Chapter 4 Results of review of the qualitative studies

B efore outlining evidence from the qualitative studies, we will briefly summarise instances in which methods for the review of qualitative studies differed from review of the effectiveness literature.

Methods for the qualitative review

Inclusion and exclusion criteria

Population

The included population was adults approaching, transitioning or recently transitioned through retirement. However, as with the intervention studies we also included papers that did not mention retirement specifically but that included a sample aged over 50 years but under 70 years (unless the experiences being expressed were retrospective).

Intervention/activity

Included papers explored views and experiences about interventions to promote, or engage in, physical activity in whatever form this might take. We therefore excluded studies that explored views of retirement in relation to other activities that did not require such bodily movement, for example attending book groups or bridge clubs.

Study design

The review of qualitative studies included any study that was carried out using qualitative methods to obtain 'rich' data about experiences (interviews, focus groups, observations, etc.).

Search strategy

Searches for qualitative papers were carried out using the same strategies as described for the effectiveness review. Papers that used qualitative methods were coded as such in the citation database, and those retrieved in the initial searches were used to identify keywords for the following iteration. Citation searches and author searches were carried out using relevant papers from these searches. In addition, the reference lists of included papers were scrutinised for new citations. Methods for citation sifting and retrieval are described in the methodology chapter.

Data extraction and quality appraisal

Data extraction was carried out using a modified form to include the most relevant data (see *Appendix 7* for the extraction table). For qualitative papers this included summaries of the rich text from findings within each paper. We also noted the main theoretical underpinning of each study where this was discussed in the literature. Quality appraisal was carried out using an adapted version of the CASP tool for the assessment of qualitative studies (see *Chapter 2*). The reported details and methods of each paper were assessed for low or high concordance with items included in the quality appraisal tool.

Data synthesis

A large body of work was retrieved for the qualitative review, providing a challenge in terms of synthesising the data. We initially organised the studies according to age range/retirement status, specific physical activities, whether or not the activity was part of an intervention or a lifestyle choice, a focus on sex, ethnic issues or SES impact. As many studies focused on more than one of these aspects, we have, where necessary, included studies in more than one section of the findings. We were keen to highlight the impact of age, health, SES, ethnicity and sex with regard to physical activity. In order to identify potential

strategies that might reduce inequalities, findings from the included papers were coded on the basis of these factors where they were apparent and analysed separately to create an explanatory narrative around these interactions.

Quantity of evidence available

Searches for qualitative literature produced 24 papers from a combination of initial searching and a further iteration (see *Chapter 2* for details of the two searches). Five relevant papers were identified from citation searches and a further 26 from reference lists of included studies (see *Figures 1* and 2). Grey literature was searched by our information specialist to identify any qualitative evaluations carried out by credible sources that were not published in journals; however, none was identified.

We retrieved a total of 55 qualitative papers reporting 48 unique studies. Thirteen studies reported in 15 papers were carried out in the UK. 130–144 The USA provided the largest body of research, with 18 studies reported in 22 papers. 145–166 A total of 11 studies were carried out in Australia 167–175 or New Zealand, 176,177 four were carried out in Canada, 178–181 one in South Africa (producing two papers) and one in Chile 184 (*Figure 9*).

Quality of the evidence available

The quality of the included papers was generally variable, with 41 papers^{132,133,135–143,145–148,150–152,157,159–161,} ^{164,166–173,175–184} out of the included 55 at least partially meeting most of the eight quality criteria. There was a lack of reporting of the reasons for non-participation throughout the studies. However, many of the samples were small and purposive so this kind of information was not likely to be applicable. Ethical considerations were rarely addressed in a comprehensive way, with some papers reporting the details of ethical approval (where necessary) but not the considerations of ethical practice and vice versa. The third area in which reporting was often vague, brief or missing was the process of data analysis. Study authors may have been limited by journal word-count constraints. Limited detail meant that it was often difficult to assess how reported methods related to the actual implementation of the studies (see *Appendix 4* for a quality assessment table).

Type of evidence available

Age

The age range of the study samples was broad and spanned the range 50–70 years. Three papers recruited individuals over the age of 70 years who were recalling past experiences of physical activity (*Figure 10*). 149,176,178

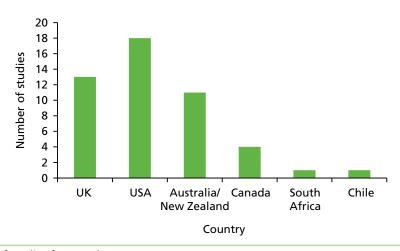


FIGURE 9 Number of studies from each country.

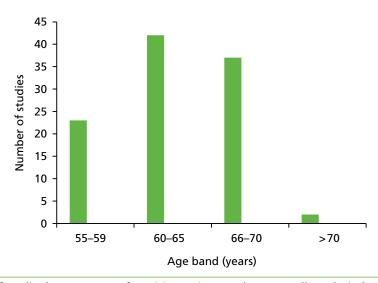


FIGURE 10 Number of studies by age range of participants in years (not mutually exclusive).

Retirement

A total of 16 studies reported in 20 papers referred to retirement in relation to physical activity. ^{130–134,138,145–152,155,157,169,173,177,178} Retirement was reported as recent, partial or full, or 'leaving paid work'. In total, 31 studies (34 papers) reported data from samples defined as 'young older', 'transition to old', 'older', 'later life', 'senior' and 'midlife'. ^{135–137,140–144,153,154,156,158–168,170–172,174–176,179–184} One study recruited physical activity trainers only. ¹³⁹

Study design

In terms of methods used within studies, 21 studies reported in 23 papers^{132,133,135–139,146–149,153,159–161,171,174,} 176–178,180,181,184 used interviews exclusively to collect data (*Figure 11*).

A further 13 studies used focus groups exclusively. ^{130,131,142,156,158,162–164,167,168,170,175,179} A total of five studies reported in eight papers ^{134,143–145,150,157,166,173} used a combination of interviews and focus groups. A further nine studies reported in 11 papers ^{140,141,151,152,154,155,165,169,172,182,183} used either interviews or focus groups and another qualitative method. In eight of these studies the additional method was participant observation. ^{140,141,151,152,154,155,169,172,182,183} The remaining study used focus groups and photo-voice. ¹⁶⁵

Just over half of the included studies identified a theoretical background which was used as an explanatory tool for analysing the data. One study was based on a sporting model¹³⁰ and five studies reported in six papers focused on sex/gender, with three studies (four papers)^{147,148,161,177} underpinned by feminist theory and two^{173,178} by masculinities theory. A further three studies that focused on ethnic minority experiences and views drew on theories of cultural sensitivity. ^{156,159,166} The most commonly identified theories were

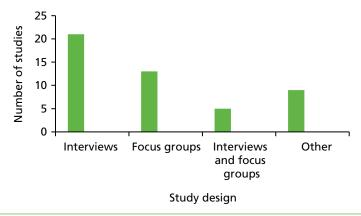


FIGURE 11 Number of studies by study design.

psychological/sociological theories, which were identified in 10 studies (13 papers)^{133,136,137,140,147,148,151,152,158,164,169,171,181} Ageing and life-course theories underpinned a further nine studies (11 papers). ^{135,141,145,146,149,150,155,157,172,174,180} Although the remaining studies (22 papers)^{131,132,134,138,139,142–144,154,160,162,163,165,167,168,175,176,179,182–184} did not explicitly mention any particular theory, a number drew on literature from ageing and sex/gender research when discussing the findings.

Sex

There was a predominance of female populations, with 18 studies reported in 22 papers^{136,137,145,147,148,153,154,} ^{156–161,163,165,166,169,172,177,181–183} recruiting all or mainly female participants. Four further studies^{155,173,175,178} as well as one paper from another study¹⁵⁰ reported findings from male participants. A total of 24 studies reported in 26 papers recruited a balance of female and male participants or a mixed sample, ^{130–135,138,140–144,146,149,} ^{151,152,164,167,168,170,171,174,176,179,180,184} and two studies did not report this detail^{139,162} (*Figure 12*).

Socioeconomic status

Ten included studies reported in 11 papers^{140,147–149,154,155,163,168,169,177,181} recruited samples with higher SES (defined by higher than average educational levels or income). Only two studies aimed to assess the physical activity experiences of older people from lower SES backgrounds.^{160,172} The remaining 36 studies (42 papers) included a mixed SES population, ^{130,132,134,141,142,145,150,157–159,161,164–166,170,174–176,180,184} or did not report SES characteristics^{131,133,135–139,143,144,146,151–153,156,162,167,171,173,178,179,182,183} (*Figure 13*).

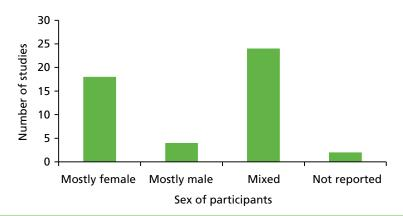


FIGURE 12 Number of studies including male/female participants.

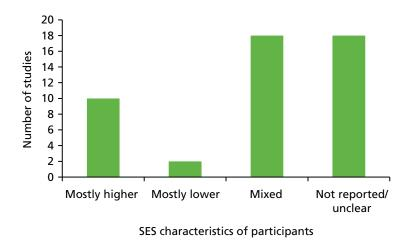


FIGURE 13 Number of studies by SES (education/income).

Ethnicity

Eleven studies reported in 15 papers^{133,145,147–152,154,157,161,168,169,178,181} included an all or mostly white population and seven included studies focused on ethnic populations, for example African American, ^{162–165} African American and Native American¹⁵⁹ or Latina. ^{160,166} Seven studies reported in nine papers recruited a mix of ethnic groups. ^{130,134,143,144,156,158,170,182,183} In the remaining 23 studies, reported in 24 papers, the ethnicity of the sample was not reported ^{131,132,135–142,146,153,155,167,171–177,179,180,184} (*Figure 14*).

Activity level

Three included studies focused on currently inactive older people. \(^{142,156,165}\) A total of 20 studies reported in 23 papers included individuals involved in or training others in a particular sport, activity or intervention, and therefore participants could be described as currently active. \(^{135-141,149,151-155,161,169,171-173,176,179,182-184}\) In the remaining 25 included studies (29 papers), the activity levels of participants were mixed or not reported \(^{130-134,143-148,150,157-160,162-164,166-168,170,174,175,177,178,180,181}\) (Figure 15).

Intervention types

Four included studies reported in five papers^{135–137,139,140} explored individually prescribed interventions such as exercise referral schemes (ERSs). Ten studies reported in 11 papers^{140,149,151–154,156,167–169,184} explored views about a range of community-based interventions such as shopping mall walking or resistance training. Another two studies reported population-wide interventions, ^{170,179} which in these cases were mass media campaigns. A further six studies reported in seven papers^{141,155,171,172,176,182,183} focused on a particular form of physical activity that the older research participants were regularly involved with. These were not health

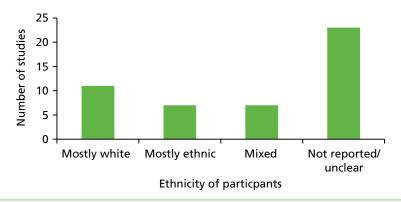


FIGURE 14 Number of studies by ethnicity.

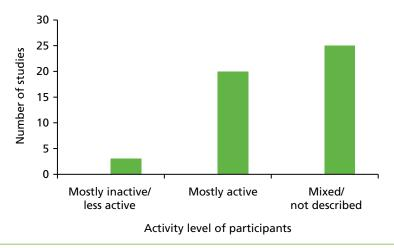


FIGURE 15 Number of studies by activity level.

promotion interventions but were typically a sport such as tennis or bowling, or a dance activity such as ballroom or line dancing. The remaining 26 studies reported in 30 papers^{130,132–134,142–150,157–166,173–175,177,178,180,181} did not focus on a particular sport, activity or specific intervention; rather, they sought the views of older people about physical activity in general or potential barriers to participating in an intervention (*Figure 16*).

Factors that may underpin the effectiveness or acceptability of interventions during and after the transition to retirement

Findings from the included studies have been synthesised to produce a narrative of how people about to retire, or in the early years of retirement, might experience continuities or changes that could impact their engagement with physical activity.

The findings are structured in two parts to distinguish between the forms of evidence available. First, we briefly discuss retirement as a process or experience and its potential impact on physical activity. Second, we discuss interventions and influences on involvement with physical activity around the retirement transition.

The experience of retirement in relation to physical activity

Eleven of the included qualitative studies (reported in 12 papers)^{130–134,145,147–150,178} focused on or referred to physical activity and retirement. Nine papers mentioned retirement in the discussion of findings, ^{138,146,151,152,155,157,169,173,177} although the aim of the study did not include a focus on retirement.

The importance of context and circumstances of retirement

It was suggested that the impact of full retirement required adjustment compared with partial retirement. ¹³⁰ Reported positive implications of retirement included increased freedom, a reduction in stress, ^{130,131} greater spontaneity ¹⁴⁵ and a time to focus on appealing ¹³¹ or new ¹⁴⁶ activities. The impact was contingent on health status, ¹⁷⁸ sex ^{147,148} and personal circumstances, for example whether the retired person had a partner or was widowed ¹³³ and whether or not partners shared similar interests. ¹³² Other factors included the support received from families, ¹³² as well as family requirements. ¹³³

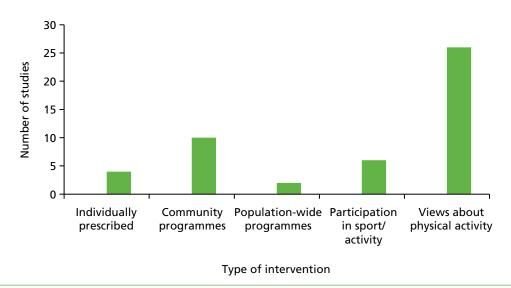


FIGURE 16 Number of studies by intervention type.

Physical activity, 'exercise' and health

There was a reported difference in the way that participants regarded 'physical activity' and 'exercise,' with the latter being defined as more structured (e.g. going to the gym). Finch Finch

Physical activity, 'daily living' activities and 'leisure activities'

A broad range of activities is currently open to retired people and not all of these are defined as 'physical activity'. There was a sense from included papers that retirement brought an increase in leisure time, although definitions of 'leisure' could include sedentary pursuits such as relaxing, reading, volunteering or visiting family as well as physical activity.¹⁴⁷ In the Arkenford study,¹³⁰ inactive participants were more likely to include everyday activities such as shopping or housework and generally being 'busy' in their definition.

Benefits beyond increased activity

Two studies^{133,147} reported that a sense of purpose was important to replace work-related goals. Another important reported feature of physical activity was a sense of challenge. Similarly to having a sense of purpose, participants needed to replace challenges faced at work once these had disappeared. These challenges may well be new activities that are sought on the basis of extended time and opportunity on the one hand and a sense of increased freedom from social and domestic responsibilities on the other.¹⁴⁵ Liechty and Genoe¹⁵⁰ found that men who had previously been bored or understimulated at work sought challenges to counteract this feeling once retired. Beck *et al.*¹³³ and Liechty *et al.*¹⁴⁵ found that challenges were not always sought through the route of physical activities; they were often academically stimulating or caring in nature. These less physical activities were more often reported by previously inactive participants. Liechty *et al.*¹⁴⁵ found that acquiring new interests and pursuits, whether involving physical activity or not, resulted in women reporting greater feelings of enjoyment, confidence and empowerment.

One study¹³³ reported that retired people sometimes spoke of developing a routine similar to that of the working day. This often involved walking or another physical activity, or having a set routine that ensured that a task would be carried out. In contrast, one retired person who did not report developing a routine found that he kept postponing involvement with physical activity because he could carry it out at any time of the week. Across studies, the importance of a social element of physical activity was apparent. Beck et al. ¹³³ found that being part of a physical activity group was a strong motivator, particularly for women.

There was a strong consensus across papers that participants understand the potential benefits of remaining physically active. For active participants it was perceived as particularly important to remain physically and mentally fit during retirement to prevent 'seizing up' and gaining weight or 'beer bellies' when an active work-life had ceased. ¹³¹ Some participants were exercising to ward off future ailments or to cope with existing conditions so that they could enjoy their retirement. Barnes *et al.* ¹³⁴ reported that remaining fit in retirement required regular stimulation that was not being accessed through work. For women, exercise classes were a popular way of maintaining health and fitness. However, Finch ¹³¹ found that retired women were more likely than men to remain active as a result of carrying out housework.

Negative views

Negative views about the effects of physical activity in retirement were also apparent, mainly owing to witnessing or hearing stories of events where retired people had become very ill or died following intense physical activity. These views were balanced with the awareness that engaging in insufficient physical activity in retirement was also a threat to health.¹³¹

Interventions to increase physical activity in retirement

This section presents a synthesis of qualitative findings from papers that examined views about interventions to promote physical activity, many of which did not have a specific focus on retirement but sampled participants within our proxy retirement age range. First, interventions that are prescribed for individuals, usually to improve health, are presented and, second, interventions at community level and population level or mass media campaigns are discussed.

Individually prescribed interventions

Three included UK studies reported in four papers^{135–138} explored the views of older participants enrolled in GP ERSs or 'Exercise on Prescription' schemes and a further study examined views of professionals delivering the scheme.¹³⁹ Evans and Sleap¹³⁵ explored the experiences of participants taking part in UK-based aquatic activities, many of whom had been referred to the intervention by their GP. Hardcastle and Taylor^{136,137} interviewed participants of a 10-week ERS for older women that had been in place for more than 10 years. Stathi *et al.*¹³⁸ interviewed a mixed-sex sample of ERS participants, each at different stages in one of three leisure centre-based programmes. Moore *et al.*¹³⁹ interviewed health professionals delivering a 16-week intervention based on motivational interviewing and goal-setting.

Participants relating their experiences of aquatic physical activity in one study¹³⁵ were aware of the benefits of physical activity, but their understanding of their bodies was mainly in relation to regular routine biomedical measurements carried out at their general practice. The participants were thus keenly aware of the fact that their bodies were ageing and of the effects that this was having on their appearance. Aquatic physical activity differs from many other forms of exercise in that it requires exposure of the body, which was an inhibiting factor for many of the participants, particularly women but also some men. The participants mentally compared their bodies with media images of younger, fitter individuals and were conscious of how they appeared in bathing attire and to their contemporaries.

'Exercise on Prescription' classes were targeted at people over the age of 40 years, with activities modified to reduce intensity and therefore physical risk to the participants. These factors enhanced the sense of being an outsider in respect of the general population, and, because of the modified programme, of being 'at risk' even in the absence of health problems. However, a sense of shared experience with the group was forged and new support networks established. For some, the sessions offered empowerment through increasing achievements; the sense of ownership led to participants using strategies to continue attending when the prescribed 12 sessions were completed.

A majority of the women in another study reported in two papers^{136,137} initiated the idea of participation in ERS with their GP, having been told about the scheme by friends and peers. Some GPs were reported to have shown little enthusiasm about referral when the topic was raised, stating only that it might do them good. This use of initiative by the women signifies a pre-existing desire for change prior to discussing exercise with the GP. In contrast, men and women interviewed by Stathi *et al.*¹³⁸ depended upon their GP's advice to encourage them to participate in and to continue with the programme. All but one health professional participating in one study¹³⁹ reported that participation as a result of the patient's own determination, rather than their GP's advice, was more predictive of continuation with the programme. One health professional held the view that patients were more likely to attend the programme on their GP's advice, as it was regarded as authoritative, compared with the advice of family. There was a suggestion that GPs target patients who were already motivated and that this might be a way to avoid

wasted effort and reduce high dropout rates. Health professionals also reported that patients with mental health problems are difficult to recruit, as depressed patients have low motivation and some patients feel nervous about being watched. Similarly, people with a lower SES were perceived by staff as not engaging with the service. This was viewed by staff as perhaps being attributable to a lower value placed on health in an economically depressed community, in which unemployment rates are high, or to the fact that GPs are not motivated to put patients forward in these areas.

Women in one study reported in two papers^{136,137} reported that they faced stigma in terms of exercising in older age. There were reported perceptions from others that the women were trying to act or appear younger when they merely wished to improve their health and well-being. The authors refer to perceptions generally that older people may injure themselves if they exercise, or that they cannot live up to the ideal of being an 'exerciser'. This potential anxiety was also raised in interviews with health professionals¹³⁹ who suggested that patients might be put off ERSs by the presence of 'fitter' people at the gym. One suggested for overcoming this was to make it clear that the programme would be held at a time when other gym members were absent, as well as being clear about what is expected of patients when they attend.

Women in one study outlined in two papers^{136,137} reported some initial ambiguity towards participation, with some perceiving the appointment in a similar way to going to the dentist – they attended only because they felt they needed to and because they wanted to keep to their appointment. There were reports of continuing the programme out of a sense of responsibility towards their GP and also towards their own self-care to improve health. They had typically allowed physical activity to decline while looking after a house and children. At this point in their life they would have felt guilt at taking time for themselves. The women were seeking to re-enter a new phase in their life following retirement, which meant not only being more physically active but also more mentally stimulated, as well as extending social networks. For some women this new take on life increased their sense of commitment to the scheme so that other priorities were not given precedence: 'Things are more important than doing housework and things like that'. One woman found it difficult to fit the programme into her week initially, because her priority was looking after her husband. However, later in the programme she reported that it was no longer difficult; she was focusing on her own health and well-being, and exercise had become a way of life. Another woman had low motivation to begin with, but later in the programme she reported that the positive impact that her swimming had had on her well-being influenced her decision to continue.

The gym was reported to be a new environment for many ERS participants in all three studies, with feelings of discomfort expressed during the initial stages of a programme. It was therefore important for participants to receive encouragement and support from the instructor, particularly at the beginning of the programme. Health professionals were aware that vulnerable older adults might require extended support to promote feelings of security and to promote attendance. The implications of training for health professionals to deal with patients' emotional issues and of the potential for patients to become dependent on this service were discussed. For women in one study, the gym evoked an association with 'exercisers' with whom they did not at first identify. It would be easy to have been demotivated at this stage; one woman noted that her instructor's ability: '... got me over the first hurdle'. 136

Although participants valued a secure environment in which to exercise, in one study¹³⁸ some were not keen on structured exercise, preferring a combination of lifestyle or home-based physical activity that was meaningful as well as fulfilling exercise guidance. One man stated that he found the exercise schedule boring and would prefer to play golf. This difference in views between the two studies may be gendered, because one study interviewed only women^{136,137} who appear (from data in other included studies) to prefer participating in group activities more than men, perhaps owing to the potential to expand social networks. Health professional participants in one study¹³⁹ also suggested that men may feel outnumbered by women, who tend to be referred more often, and that men benefit less from the social network. This would suggest that men have a different experience of ERSs to women.

Female participants in two studies^{136–138} were motivated to participate in ERSs for the social aspect. The participants in one study achieved this aim but Stathi *et al.*¹³⁸ reported that women did not meet new contacts at the gym, as they were attending only for a short period and participants often dropped out. For Hardcastle and Taylor^{136,137} social support and having somewhere to go were motivating factors, countering the sense of loneliness and not belonging that some had felt previously.

Women who committed to the scheme^{136,137} were reported to have adopted an 'exercise identity' which required habitual scheduling of exercise so that it became routine, reprioritising other tasks and developing a sense of achievement. This identity (which was reported to begin to develop from about 6 weeks into the programme) brought a sense of autonomy and control to women's lives. The 'exercise identity' differs from exercise that is motivated by guilt and is therefore not autonomous. Women spoke of eventually feeling in control of their lives through exercising. Reported benefits of participation included feeling more energised, so that tasks at home were performed with more vigour.^{136–138}

To summarise, the evidence from included studies suggests that motivation to participate in ERSs could be enhanced through supportive recommendation from a health-care professional. However, it appears that an important motivator in maintaining exercise is an internal commitment to health and/or physical activity that may or may not be evident prior to referral. Motivation to participate can also be experienced differently across gender and socioeconomic groups. For example, women enjoyed the social element of physical activity where it was encouraged, whereas men tended to prefer less structured ways of exercising and could feel outnumbered owing to the low ratio of men to women referred. For lower SES groups and for women, at first there were concerns about beginning an activity that was associated with 'exercisers' and 'fit' people. Facilitators to attendance would, therefore, ensure an environment that includes only the ERS participants, with trainers that can identify with the individual, as well as with the gendered and social needs of participants. Trainers with a positive attitude who could motivate participants, particularly in early weeks, were particularly valued.

Community interventions to increase physical activity in people of retirement age and older

This section presents a synthesis of qualitative findings from ten included studies reported in 11 papers that examined views about interventions to promote physical activity at community level. 140,149,151–154,156,167–169,184

These included walking interventions, weight or resistance training, and fitness/dance/aerobic classes.

Walking

No included study explored the views and experiences of participants of outdoor walking groups. One study reported in two papers explored the experiences of retired people participating in shopping mall walking.^{151,152}

Duncan¹⁵¹ and Duncan *et al.*¹⁵² observed and interviewed older people who regularly walked the local shopping mall as part of a US intervention for retired people. None of the participants had wanted to retire. This study highlights differing perceptions and policies regarding retirement across countries, as currently in the UK, retirement is not forced on people wishing to remain in work. The participants in the study continued to have a 'work ethic' that required structure and purpose to the day: 'it's just like going to work'. ¹⁵¹ Mall walking could be compared with work, in the sense that walkers start in the morning and had 'rules' and 'roles' by which they organised the walk. For example, walkers were asked to move in an anti-clockwise direction, and older walkers exerted authority over newer members. Many walkers moved in pairs (some with their spouse) or groups, although some walked alone as a result of their slow pace. For those advised to walk by a health-care practitioner, the social element became a motivation. For self-directed walkers, health benefits were the main trigger. Generally, a range of physical, social and psychological benefits were reported, including a sense of self-efficacy and belonging to a community. The mall also provided a relatively 'safe' environment in which to carry out physical activity compared with outdoors (the study was set in a mountainous region). Negative effects for some included a tendency for 'nosiness' by other participants during conversations that took place during coffee meetings after the walk.

Weight/resistance training

Three included papers explored the views and experiences of participants of resistance training programmes for older people. 153,167,184 Although this form of resistance and stretching intervention was outside the scope of our review, these papers provided information regarding perceptions of physical activity more generally so were included in the qualitative synthesis.

A wellness centre intervention was developed for women aged over 60 years in the USA as part of a health education scheme. The classes focused on closely supervised weight training involving work with dumbbells, benches and rowing machines. The authors described difficulties in convincing the target population that lifting weights was a suitable activity for them. There were perceptions that the activity was physically dangerous, that it would result in a 'masculinised' body that produces sweat, and that it is associated with 'lower classes'. Factors that led to overcoming these perceptions included: (1) holding classes in a non-threatening environment such as a converted house; (2) ensuring a gradual introduction to weights, using light weights to begin with as part of an aerobics class; and (3) emphasising that 'masculinised' bodies have to be worked at, they are not a usual consequence of weight training. Eventually, the women began to identify a range of physical benefits that helped their resistance to becoming 'dependant' in older age.

Henwood et al. 167 held focus groups with three mixed-sex groups, one of which included participants who had previous experience of resistance training, one which included individuals who were currently training and another of which included people who were contemplating training. The benefits of resistance training for older people were acknowledged, particularly on developing muscle mass and its association with preventing falls and generally improving physical ability. Some participants who had experienced training cited improved well-being and sleep patterns as additional benefits. The desire to remain strong into older age was a motivator, particularly as the population is living longer, and there is the prospect of caring for grandchildren. Those who were contemplating training cited more generally a desire to maintain functional ability as they age rather than specific benefits. Mental health benefits were also mentioned by all groups; it was acknowledged that training could benefit both the mind and the body. In terms of body image, participants who were contemplating training were less knowledgeable about how training could affect the body, citing particular aspects of the body that they would like to change rather than overall effects. Those who had experienced training mentioned the positive social aspect of classes, whereas this was not mentioned by participants who were contemplating training. There was an emphasis on the preference for carrying out the training with people of a similar age. One barrier that participants, particularly those contemplating training, cited was the timing of classes. However, the main motivator for those who had experienced training was: 'The tremendous sense of wellbeing'. 167

One of these papers reported findings relating to a RCT of resistance training. ¹⁸⁴ This intervention in Chile was part of a 2-year cluster trial comparing four arms: (1) 1 hour per week of resistance training; (2) nutritional education; (3) resistance training and nutritional education; and (4) no intervention. ¹⁸⁴ The population was described as low to medium in terms of SES, and the barriers to attendance included health problems, employment (for men), caring for relatives (for women) and unsafe pavements *en route* to the class. Depression was also apparent in the sample. Facilitators to attending included perceived physical benefits such as agility as well as independence and autonomy. The opportunity to socialise at classes was regularly mentioned.

Findings from the three papers suggest that resistance training can provide physical and mental benefits for older people. Barriers include the perception of training as a masculine pursuit, particularly by women, ¹⁵³ and for those who have not yet experienced training the timing of sessions could lead to participation being postponed. ¹⁶⁷ Employment and caring responsibilities took priority in one study. ¹⁸⁴ For one sample a non-threatening environment was influential in maintaining attendance, ¹⁵³ and in two studies the social aspect was a motivating factor. ^{167,184} However, for those who were contemplating training, the benefits of social interaction and support had not yet become apparent, ¹⁸⁴ suggesting that this aspect of the intervention could be emphasised more to promote resistance training classes.

An intervention that allayed initial fears and resistances of older people and particularly women to this form of physical activity in a non-threatening environment was reported to be valued by the participants.

Exercise/fitness/dance classes

The remaining five community-based interventions consisted of fitness and/or dance classes. ^{140,149,154,168,169} One study¹⁵⁴ observed participants in an exercise class held three times per week in a room within a residential building. The most regularly attending eight participants were white, middle-class women. Some individuals, described by the authors as 'non-exercisers', attended to observe but not to participate. Discussions with 'exercisers' identified that definitions of older age were not chronological but functional and related to mobility and leisure as well as to health. 'Non-exercisers' were reported to focus on their limitations rather than their abilities, whereas 'exercisers' incorporated transitional ailments and pain into their day and worked around them. The social aspect of exercising provided a forum of care in which concern was expressed by the group if an 'exerciser' did not attend class, and a sense of responsibility was reported to be felt by the individual to attend regularly. 'Exercisers', who generally did not consider themselves old, were reported to distinguish themselves from 'old' 'non-exercisers', at times pitying their observed behaviour. The authors concluded that participating in the classes enhanced the feeling of self-worth for older people, although this was not necessarily attributable to the physical activity alone but also to the community spirit generated by interacting with other like-minded people. This counteracted feelings of loneliness that might be felt at this stage of life.

Poole¹⁶⁹ observed and interviewed female fitness instructors who were themselves over the age of 50 years. The aim of the study was to identify factors relating to exercise commitment. There was a reported interest in bodily appearance and fitness, two personal attributes that were considered to decline with age, leading to a sense of dissatisfaction. Regular exercise was a way of resisting such decline and reclaiming an 'ideal' body shape and size, although some effects of ageing were acknowledged as irreversible. Improving health and overcoming illness were also considered motivators for attendance. The instructors reported that the women they taught accepted them because they were of a similar age. A core group of women was reported to have attended classes for some time, whereas others (mainly younger) joined for a while and then dropped out. Class attenders were encouraged by the trainers to extend their interests beyond the class; for example, some participated in modelling clothing for local retailers. There were also outings arranged, which supported the social network that was valued by the trainers and attenders, who turned to each other in times of need. Social interaction was also valued by women with retired partners who resisted shared activity. For the trainers and attenders, exercising brought benefits beyond the physical, such as increased feelings of empowerment and self-esteem.

Another public exercise facility was the setting for one study¹⁴⁹ which explored retrospective views of a mixed-sex sample of older participants. A shifting definition of physical activity was reported across the lifespan as 'formalised' activities at health clubs and gyms were uncommon when the participants were younger. Sex differences were also noted, in that women referred to housework and child care in terms of physical activity, whereas men defined physical activity as formalised or manual labour. Levels of participation differed by sex across the lifespan depending on commitments such as family responsibilities or military service. Historically, walking and sometimes cycling were the main methods of getting to places as car ownership was rare. Participants recalled dancing and bowling as the main recreational activities when they were younger. This changed to more formalised activity in middle age, and a few women reported becoming involved in fitness classes during child-rearing years.

A transition to formalised exercise occurred later in life, as retirement offered time to participate, and increased access to facilities presented more opportunities. There was mention of a continuity of attitude to physical activity from participation as a young person through to current activity, with the likelihood that low-level participation in the past would equate to similar levels in the present. For older people the main motivator for participation was maintaining health, prolonging life and generally desiring to 'feel good'. This feeling was expressed as a combination of physical, mental and cognitive well-being, with improved memory and alertness, enhanced self-worth, a sense of accomplishment and independence. The centre provided a forum for social interaction and new friendships were made.

Paulson¹⁴⁰ compared two types of physical activities, namely 'fitness' and 'dance', through observations and interviews with participants in the UK. The 'fitness' class participants were reported to hold a relatively individualistic view of movement and were concerned with their own achievements (although a few members of the group met after the class for coffee). There was an emphasis on the health benefits of physical activity and the effects on specific aspects of the body such as cardiac or muscular function (the main focus of fitness class benefits being health and physiology). The curriculum specified that benefits were optimised through a range of exercises including resistance training, circuit training and aerobics. Participants now realised that daily activities such as housework and gardening were inadequate on their own for all-over fitness, and they practised what they had learned when they were at home to enhance these effects. The curriculum draws on the popularity of walking, suggesting walking at different rates and with shopping to emulate a range of beneficial activity.

The experiences of the dance group contrasted with those of the fitness group in the references to psychosocial benefits and belonging to the group. The authors compare the individualistic stance of 'fitness' participants with the philosophy of 'togetherness' displayed by 'dance' participants. The dance classes demanded concentration to remember steps; the observed seriousness of this was tempered by humour when things went wrong. In further contrast to the 'fitness' class, discourses were around space, shape and direction, with other people using terms such as 'spatial awareness', 'dynamic awareness' and 'awareness of others'; there was little mention of physiology. Class togetherness continued outside the class environment with trips to the theatre and meetings over coffee, which reinforced a social element for the group. This aspect was particularly important for participants who were alone or facing difficulties. Class performances were also arranged which provided further opportunity to meet as well as to develop pride in their achievements.

Freene *et al.* ¹⁶⁸ held focus groups to compare the experiences of participants in an Australian home-based physiotherapist-led exercise programme with those of a traditional class, both designed for sedentary older adults. They also invited non-attenders to discuss reasons for their decisions. Those who expressed interest in the programme were concerned about health issues or believed that the programme would provide physical benefits. A personal invitation to participate had a strong influence on attendance. Having a no-cost intervention was another reported positive factor, as the expense incurred through gym membership meant that non-attendance resulted in feelings of guilt. Flexibility was the main enabler for the home-based programme; exercise could be carried out at any time, although some participants reported that having other commitments was still a barrier. Having a good relationship with the physiotherapist was important for some, but not all, home-based participants. Follow-up telephone calls were reported as encouraging and, for some, they motivated them to return to the programme. The instructions were reported to be simple to understand and the activities could be adapted around lifestyle.

In contrast, attendance at the group exercise programme was enabled by a tailored approach, enjoyment and a social element. It was important in group classes to maintain a good relationship with the instructor. A period of absence was a potential barrier to restarting the group exercise; the ability to come back at a slower pace without feeling embarrassed was valued by some. For non-attenders, time was a barrier, as other commitments such as travelling or caring for grandchildren took priority. Health problems were also a commonly reported issue, along with the fear of embarrassment at one's lack of ability and a perceived lack of fun. A few reported that sessions were not sufficiently frequent to be beneficial or that supervision and explanation of the exercises was poor. There were no preferences expressed for particular formats, although some participants reported that they would prefer a mix of home-based and group sessions. All participants carried out informal and/or individual physical activity such as walking in addition to the programme.

In summary, five included 'exercise' studies identified differences in the acceptability of exercise interventions by type of physical activity¹⁴⁰ as well as by delivery.¹⁶⁹ They also highlight differences in attitudes towards physical activity among 'exercisers' and 'non-exercisers',¹⁵⁴ men and women, and across historical cohorts.¹⁴⁹ Findings from the included studies suggest that motivation to begin exercise for those

who have no or little experience can be daunting, and that a personal invitation to attend can be encouraging.¹⁶⁸ Formal physical activity has recently become more popular through the development of gyms and health clubs, whereas historically these were rare. Retired people from progressive cohorts would therefore be expected to become more familiar with the gym environment and exercise protocols compared with some of the older people interviewed in older studies. The findings suggest that if the environment appears non-threatening,¹⁵⁴ with similar age groups attending and instructing,¹⁶⁹ and if the instructor is deemed capable and supportive,¹⁶⁸ classes can become a source of improved mental and physical well-being, enjoyment and social support.^{140,149,154,168,169}

The evidence suggests that interventions targeted at this age group are valued for far more than just physical effects and weight control; they can also become a source of increased self-worth, self-efficacy, self-esteem and independence. 140,149,154,168,169 This has been shown particularly for those who live alone or feel otherwise lonely and potentially for those participants who may feel that the consequences of ageing/retirement are necessarily negative. Participants and instructors in the included studies report resistance to ageing effects and a positive growth in development, comparing themselves positively with individuals who resist physical activity owing to perceived health-related barriers or fear.

Mass media campaigns

Two included studies reported participant views about population-wide health promotion campaigns that included the aim of increasing physical activity in older people.^{170,179}

The studies^{170,179} found that recall of a Canadian and an Australian mass media campaign, respectively, was very poor. An advertisement that formed part of the Canadian campaign featured the grim reaper as a warning of what might happen if a healthy lifestyle was not taken up. Focus-group participants reported that this was positive as it attracted attention to the message, but negative in aspects of its content and its reminder to older people that they are people closer to dying rather than people who should be making the most of life. Participants held mixed views about whether or not the advertisement appeared to be aimed at older people. There was no verbal aspect to the advertisement, raising the comment that many people cannot read the message and would need to hear it. The advertisements were promoted by the government, a fact that was noticed by some participants. This led to reports of mistrust regarding messages that were deemed political. However, government sources were trusted more than commercial companies. Medical personnel were the most trusted source of information. Images of well-known retired athletes were mentioned as having the ability to engage people, although it was also mentioned that athletes are 'not ordinary people' and that regular members of the public would provide more realistic role models. Use of websites as further sources of information were criticised because not everyone has a computer or access to the internet.¹⁷⁹ Participants reporting on the Australian campaign suggested that health promotion messages should not be broadcast on television during the advertisement break as people tend not to view at those times. The recommendations to walk on most days were not perceived by the participants as being strong enough, with most people already carrying out that amount of activity. Television was not perceived as the most fruitful means by which to reach older people, with GP surgeries and newsletters preferred by this group. 170

In summary, recall of mass media campaign messages can be poor,^{170,179} although messages that are striking may be better remembered providing they are appropriate to the target audience. Campaigns can have a negative effect if messages are delivered in a way that is perceived as scare-mongering or paternalistic, or no effect if the audience is not able to access follow-up information.¹⁷⁹

The following section explores the views and experiences of retirement-age study participants of their involvement with physical activities that did not form part of an intervention.

Engaging with physical activity at retirement age

Six included studies reported in seven papers^{141,155,171,172,176,182,183} focused on older participants and their engagement with a range of physical activities. Three papers explored experiences and views about physical activity in general^{155,171,176} and three studies reported in four papers focused on a particular activity including lawn bowling,¹⁷² ballroom and sequence dancing¹⁴¹ and line dancing.^{182,183}

Continuing physical activity at retirement age

Three studies^{155,171,176} reported views of older participants who had continued to engage with physical activity into retirement age. Participants in all three studies reported feeling pride in their continued engagement with sporting activities such as ball games and competitive running at ages that might be perceived to be inappropriate by some. In two of the studies all the participants were health conscious and physical activity was a part of their strategy for staying well and avoiding dependency in old age. 171,176 There was a philosophy that one had to 'use it or lose it' (p. 187), 171 although health promotion messages were reported in one study to be confusing, and there were reports of uncertainty over how long the level of activity could continue given the unpredictability of future health status with advancing age. 159 In all three studies, participants reported acknowledging potential or real changes in their own physical competence as they aged. 155,171,176 In two studies, active participants compared themselves favourably with their less active peers^{171,176} and physical activity was a way of distracting from worries that less active peers might dwell on. These imagined or real peers were described as having a different attitude to ageing than themselves, one in which slowing down is inevitable. 158 Active participants, in contrast, expressed the view that inactive older people were often more inactive than they needed to be and that when they were younger, they had also believed that engaging in sporting activities was not appropriate for older people and that retirement was associated with resting. This was partly attributable to the demands of housework and work historically involving more physical activity, as well as with the relatively shorter life expectancy of previous generations.¹⁷⁶ In contrast, competing in sport provided the participants with a vital and powerful identity in older age which proves to themselves and to others that such activity is still possible, resisting negative stereotypes of ageing.¹⁷¹ One participant stated, 'What us oldies are doing is recycling, keeping busy, and not thinking about slowing down. Once you believe you should give up being physically active then it's downhill until the end, and that will come too soon'. 176

Resuming physical activity following retirement

The advantages of resuming participation following a break to raise children and to work were mentioned in four studies. 141,155,171,176 Benefits included the relief of physical symptoms, the promotion of psychological health 176 and social interaction. 155,171,176

The participant in one case study cited being successful as a motivating force, whether it was in sport or at work. 155 However, it was acknowledged that returning to physical activity was not easy as the body had to adapt to a higher level of activity, there was every chance of being less successful at sport than when they were younger and there were reported feelings of embarrassment. In two studies, the participants reported that adaptations had to be made to physical movements to accommodate changes in bodily competence. 155,176 There was also a reported change from team sport participation in younger age to individual activities in older age, which did not rely on people to attend, particularly as many people have family commitments. Nevertheless, there was an expressed lack of understanding about why older people in general do not take advantage of the numerous opportunities available to be physically active. It was suggested that using softer health promotion methods with images of people that were not necessarily young and slim as well as charging reduced rates might assist in attracting older people to exercise. Older people also reported that partners and family members with expectations of how they should spend their time were not always supportive of their activities. 176

Cooper and Thomas¹⁴¹ observed older members of several dancing organisations which covered two dance styles, ballroom and sequence. Dancing had been a way of life for this cohort who grew up with dance as a form of entertainment and social activity. Music remained a draw for members as they aged, as did the social element, dress and the 'glamour'. Many had taken a break from dance to raise children. However,

some participants had continued to dance throughout their lives and had competed in championships. There was a sense from the authors that the atmosphere around the two styles of dancing differed, with sequence dance participants having a softer approach and using the space in the room in a more co-operative way than ballroom dancers. Sequence dancing was regarded as a progression for older participants who could no longer cope with the demands of ballroom dancing. Thus, participating in modern sequence dancing was a way of continuing to fulfil their love of dancing in a (changed) way that suited ageing minds and bodies.

Losing a partner could enforce a period of absence from dancing, although for many this was temporary, and women in particular would typically return with a female friend. In modern sequence dancing there was less dependence on a male to 'lead' the dance. This meant that women did not necessarily feel the need to have a male partner (although in ballroom dancing some women pair up together), but women also reported feeling empowered as their moves are not dictated by the male: 'men and women are equal'. Dancing in general provided older people with an opportunity to feel like teenagers again, as their enjoyment of the dance evoked the fun that participants had had when they were younger. The authors report a sense of 'communitas' which can be described as egalitarian community spirit or a feeling of collective understanding. Whatever status the participants might hold or have held outside the dance hall did not come into play inside. This phenomenon was more strongly observed among the modern sequence participants. However, in some venues, 'communitas' was contradicted by displays of territorial behaviours such as 'owning' a particular seat in the hall which impacted on new members who could not find a spare seat. The authors report that dancing allowed members to resist their age-related physical and mental deterioration:

People come with their aches and pains to me [and] they say, 'I shouldn't be here. I've got this wrong with me', and then they do two and a half hours of dancing and don't feel a thing. I've seen people in town with walking sticks, and two hours later I've seen them dancing away as if there's nothing wrong with them.¹⁴¹

In a similar way to reports in other included studies, this resistance also protected members from the fear that bodily decline will eventually lead to them having to give up dancing. However, in a similar way to other included studies described earlier, dance participants perceived themselves as 'not old' compared with other dancers who were in reality not much older than themselves. Some participants believed that dancing transcends age and can delay the onset of age-related problems and that age is irrelevant compared with being a 'good dancer'.¹⁴¹

Beginning new physical activities following retirement

Two studies reported in three papers^{172,182,183} explored the experiences of retired people who had taken up a new physical activity following retirement.

Heuser¹⁷² found that female participants had taken up bowling through invitations from friends or partners, to fill the space after retiring or losing a spouse, following children leaving home and/or as an alternative to more vigorous activities, particularly following an injury or because of increasing aches and pains during older age. Some participants had been involved in playing hockey, badminton, tennis, golf or ten-pin bowling when they were younger but reported that they could no longer perform these activities, in some cases owing to specific neck or back injuries. Continued engagement with the sport was motivated by 'entanglements' or relationships with other bowlers that increased their sense of commitment and led to being 'hooked'. Getting 'hooked' on bowling was a frequent comment from the women, and continuation was reported to be attributable to a combination of love of the sport, the opportunity to be outdoors and be physically active and the social element from which camaraderie developed between women members.

Wanting to win against other teams and to perform better than one's own standard was another element of getting 'hooked', so that the experience of a bad game would entice women back to do better next time, and a good game would also motivate women to return. The mental concentration required to play the game was also reported to be a positive aspect of the experience, as strategies were required to perform well. Some women took their involvement to the stage of competing in weekly pennants and/or championship games; these games were taken much more seriously and the author reports that the ambiance was more solemn. For some women these serious games had to be discontinued owing to medical or physical conditions, to be replaced by a return to the social games. Total retirement from the game was usually a gradual process, with women adapting around their physical problems in the meantime. Retirement from the activity of bowling was not always accompanied by retirement from the club, with women attending as organisers or to assist with peripheral activities, to observe the game or simply to meet up with other members.

In one study of older people who had taken up line dancing^{182,183} the initial motivation was enjoyment, but participants reported health benefits from the activity ranging from the physical to the cognitive. As well as having an impact on weight management, line dancing was reported to alleviate back pain and the effects of osteoporosis, as well as to improve diabetes control. As line dancing requires concentration to remember the sequence of steps, participants reported dancing as a contributing factor to their improved memory function, particularly compared with people they knew who did not exercise. In support of the findings of Cooper and Thomas,¹⁴¹ line dancing participants emphasised an attractive appearance and reportedly felt younger than their chronological age when they were dancing, thereby challenging ageist stereotypes. They also received social support from the group, particularly at difficult times such as losing a partner. The combined effects of enjoyment and social support were reported to have a positive effect on confidence and self-esteem. Supporting the findings of Grant, Participants were not always encouraged by their families and partners in leaving the house' until the positive effects of line dancing were recognised.

To summarise, six studies reported in seven papers that explored experiences of older people who engaged in long-term physical activity found similar motivators to beginning and maintaining the activity. For most of the participants, physical activity was not a new venture in older age; many had pursued the same or similar activities when younger and therefore were aware of the enjoyment and benefits that they could derive from the chosen activities. Participants were also motivated by more than a desire to be fit – they established friendships and camaraderie through their activities, which increased the sense of commitment, even beyond the specified number of sessions in some cases. Many participants, although not all, had temporarily given up physical activity in their middle years to concentrate on child care or work. Returning to physical activity in later years could be challenging, but once the health benefits were recognised and social networks reformed, motivation increased. There was evidence, as noted in previous sections, of a resistance to ageing stereotypes, which was lived out in 'communities' that encouraged the support and celebration of capabilities. On an individual level, activities were regarded as stimulating for the mind as well as physically advantageous in an era in which future health is unpredictable. Indeed, the activities were regarded as factors in delaying ageing at a physical and emotional level. Active older people often compared themselves with 'older' or 'inactive' peers with a sense of incredulity at their lack of a similar vision, sometimes even pitying them, as if this population do not know what they are missing.

Enabling and disabling factors for engaging with and maintaining involvement with physical activities at retirement age

The next section presents a synthesis of evidence from the included studies in respect of factors that impact access to and acceptability of carrying out physical activities at retirement age. (For a summary of these factors, see *Table 20*.)

Factors relating to equality of access

A number of factors that impacted on access to physical activity in retirement age were identified from the literature. These are discussed by theme and summarised along with components of interventions that might limit such impact in *Figure 17*.

Age

A total of 26 studies reported in 30 papers^{130–135,141,142,145,146,148,153–158,167–169,171–174,176,177,180–183} identified the ageing process as an influence on participation in physical activity. The effects of ageing could be either real or perceived, either by the participants or by society.

Perceptions of ageing

Two studies^{148,177} reported the uncertainty that people feel about their future health and physical capabilities when they retire. This uncertainty is related to an awareness that the ageing processes can constrain or limit physical activity over time and that expectations about, for example, strength and agility may decrease with age.^{132,173} However, Poole¹⁶⁹ reported that older female participants were conscious that health problems are not confined to older age groups, as many young women are now overweight. Nevertheless, the image of the ideal woman as slim and taut was pervasive in the way in which older women compared themselves with this.^{135,169} Participants in two studies^{133,176} compared the ways in which attitudes to ageing and mortality nowadays differ from previous generations, suggesting a greater awareness or desire to make the most of their retirement age years. Participants in another study¹⁵⁴ compared themselves as 'active' with 'inactive' individuals whom they regard as 'older'.

Seven studies^{131,142,145,146,155,180,181} reported that participants adapted the extent and type of physical activity that they engaged in as they aged and felt that this needed to be tailored to the individual. Two studies^{157,172} reported that perceptions of declining physical ability with age could lead to a particular activity being stopped or changed for a less strenuous pursuit owing to embarrassment or fear of injury. Some older women who remained active were more confident about their body image and attributed this

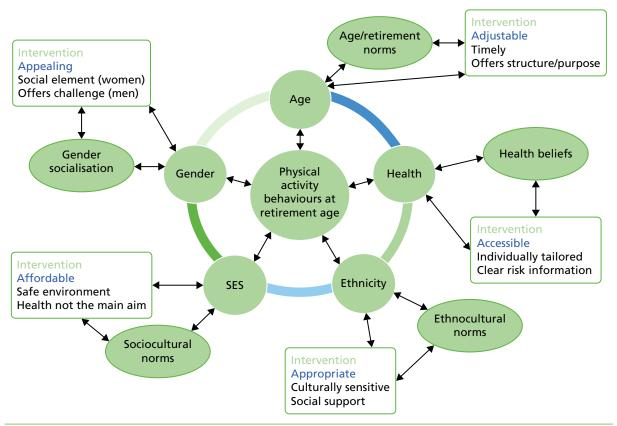


FIGURE 17 Factors impacting access to physical activity in retirement.

to the effects of physical activity. There was, therefore, a potential for increased physical activity to perpetuate positive effects on well-being and the body. Acceptance of the body could also be attributed to increased maturity.¹⁵⁷

Age appropriateness of physical activities

Differences in attitude to physical activity were also reported to be related to the age-appropriateness of particular activities. Five studies^{153,156,158,168,174} reported that participants could feel uncomfortable carrying out activities that they regarded as age inappropriate, and a further study¹³¹ found that retired people reported gentle exercise such as yoga and swimming to be more acceptable to their age group. Activities that might be described as 'sport' were deemed less acceptable as they may be dangerous, particularly for women.¹³⁰ A fitness instructor in one study¹⁶⁹ also reported that women were less intimidated by her because she was a similar age to them. There were perceptions from some older people that the promotion of physical activity and the provision of facilities had been geared towards the younger generation and that in this respect older people, particularly men, had been ignored.¹³⁰ In one study¹⁵⁷ a female participant reported feeling 'out of her league' when younger basketball players joined the team. Moore *et al.*¹³⁹ reported that exercise trainers in their study made a point of enrolling groups of a similar age to their activities.

Conversely, Diogini¹⁷¹ found that older athletes resisted ageist notions of unsuitability, and dancers in another study capitalised on their older age, creating a community comprising individuals with similar values.¹⁴¹ Similarly, Nadasen¹⁸² reported that participants in their study forgot their age while they were dancing.

Social support

Three studies reported findings relating age with social support. ^{136,143,167} Hardcastle and Taylor ¹³⁶ found that some participants who continued to carry out physical activity faced the judgement of others who perceive that they are trying to be 'young'. There were mixed reports regarding support from health professionals, with participants in one study ¹³⁶ reporting little support from their GPs when requesting referral on to a physical activity programme and those in another reporting that some health professionals were helpful, whereas others appeared to provide advice on the basis of the participants' age. ¹⁴³ Older participants valued activities that enrolled people of a similar age, because this provided a sense of security. ¹⁶⁷

The above findings identify age-related assumptions as a potential barrier to accessing physical activity. These assumptions include an individual's own perceptions of their age and related capabilities and/or appropriateness of particular activities with regard to age. The findings highlight the importance of adapting physical activities to suit individual and group requirements, for example allowing for adjustment to unfamiliar settings or activities over time. They also provide evidence that the perceptions of others and the influence of dominant social norms can impact on the availability of social support from health professionals, family and friends.

Health

Ageing, health physical function and physical activity

The majority of included studies^{130–136,138–149,151–164,167–172,174–184} reported on the interaction between physical activity and health or physical function in relation to ageing.

In one study,¹³⁰ South Asian participants were the most fearful in terms of ageing and the perceived negative impact that it could have on health. Other participants cited current or potential health issues as a barrier to carrying out physical activity.^{130,131,142,146–148,158,160,164,168,170,174,178,180,184} A decline in health could prevent older people from going out generally and thus lead to isolation.¹³⁴ Participants in one study¹⁵⁴ suggest that a positive attitude towards health and functionality can assist in maintaining activity, whereas a negative attitude is more likely to result in older people focusing on limitations to remaining active. For trainers working in one low SES area, mental health issues and the low priority given to health were reported barriers to older members of their community participating in physical activity.¹³⁹

An important motivation for older people engaging in physical activity was to prevent ill health, to cope with existing ailments and generally to increase strength and vigour. Remaining healthy through physical activity could delay some of the negative effects of ageing and help older people to remain independent. This motivation ('use it or lose it') is based on perceptions that mental and bodily decline are associated with ageing and that carrying out physical activity is an antidote to this. However, the term 'health' incorporates a broad range of meanings, including mental health and 'fitness'. The implication here is that some people perceive their ageing bodies and minds as 'at risk' from ill-health¹³⁵ and that involvement in physical activity can be a way of reducing this risk.

Studies that assessed the views of older people engaging in particular interventions or activities generally reported positive effects. For example, Stathi *et al.*¹³⁸ found that participants in an ERS enjoyed psychological and physical health benefits as well as general improved well-being. For Paulson, different activities emphasised varying aspects of health; for example, exercise classes may focus on 'fitness', whereas dance classes were based more on movement and grace.

There was also reported scepticism expressed about the health benefits of physical activity, as studies reported perceptions that physical activities carried out in older age can create problems with joints or lead to heart attacks. ^{131,132} For a Mexican American sample, health benefits were perceived as relevant only to people who already had a health condition. ¹⁵⁶ Berry *et al.* ¹⁷⁹ reported that some participants in their study were sceptical about health promotion messages that were included in a mass media campaign, as they originated from government sources. Other work reports that, although participants may be aware of the health benefits of physical activity, they lack the inclination to put it into practice. ^{133,181} This suggests a lack of clear and trusted information relating to how physical activity impacts on the health of the ageing body in both positive and negative ways.

These findings suggest a two-way interaction between health in its broadest sense and physical activity, with physical activity having a generally positive (although occasional negative) effect on health and functionality in older people, and health problems, as well as individual responses to those problems, creating potential barriers to carrying out physical activity. Inequalities could therefore arise where there are political, social, financial, psychological or physical barriers to accessing physical activity as a form of health promotion.

Ethnicity

A total of seven studies reported the views of older individuals from ethnic minorities as regards physical activity, ^{159,160,162–166} and a further eight studies reported in 10 papers compared the views of individuals from mixed ethnic groups. ^{130,131,134,143,144,156,158,170,182,183} However, not all these papers reported a cultural perspective with regard to engaging in physical activity.

Of the papers that did discuss cultural aspects of physical activity, Walcott-McQuigg and Prohaska¹⁶⁴ highlight a trend for the African American population in general to be less likely to engage in physical activity, suggesting a need to target activities that reduce the risk of morbidity in this population. Some of the potential barriers to engagement with physical activity in ethnic minority populations are discussed below.

Family comes first

Gonzales and Keller¹⁶⁶ identify a lack of individualistic concern in Latina women, who prioritise their time to care-giving over self-promoting activities, despite being aware of the potential health benefits that could indirectly impact on positive parenting. This 'conflict of desires'¹⁶⁶ is reported to have implications for those promoting physical activity interventions to this population. The authors suggest that uptake may be encouraged where benefits to the family as a whole are emphasised rather than individual gain. Similarly, Asian, Latina and African American women participating in a further five studies^{131,156,158,160,163} were also reported to prioritise family commitments, as did Asian males.^{130,144} Berg *et al.*¹⁵⁶ noted this family focus in Mexican American participants compared with the more individual focus of Anglo-Americans. In addition, African American and Latina women reported physical activity as something that would make them fatigued or tired^{160,163} or 'sweaty'.¹⁶³

Cultural sensitivity

Traditional Asian women were also reported to be deterred from engaging in physical activity by a lack of cultural sensitivity. Same-sex instructors delivering interventions to single-sex groups in a local hall, using the spoken language of the women and allowing activities to be carried out wearing clothing acceptable to the culture were suggestions for encouraging this population to increase physical activity levels. ¹³⁰ South Asian Ageing Well workers helped older Muslim women from India and Pakistan in another study to raise their confidence sufficiently to begin participating in physical activity. The workers facilitated participation in culturally sensitive interventions and translated where language barriers were apparent. The women, for whom physical activity had not been regarded as appropriate in their homeland, started to feel the benefits of activities and this motivated them to continue. The authors conclude that social support from the workers was also a factor in maintaining physical activity. ¹⁴⁴

For some rural African American women, exercise would not be contemplated unless it came from their community rather than 'white' culture.¹⁵⁸ For South Asian women, many forms of physical activity were considered unsuitable for women.¹³⁰ In contrast to some ethnic groups, Henderson and Ainsworth¹⁵⁹ identified a culture of walking among Native American participants, for example for prayer or for discovering herbs in the mountains. Walking was not taken for granted by Navajo participants, and the body provided cues as to when stretching would be beneficial. In comparison, African American women participating in the same study did not mention cultural influences. Horne *et al.*¹⁴⁴ reported a general lack of knowledge about physical activity in their South Asian participants. For some, the physical act of praying or 'namaz' was deemed sufficient.

These findings suggest that individuals identify with traditional norms and beliefs. For ethnic groups, therefore, the evidence suggests that social support is important to allow physical activity to be part of daily life. Cultural sensitivity in designing interventions to increase physical activities, which may include community workers, ensures that traditional norms and beliefs are taken into account and that communication channels are enhanced.

Socioeconomic status

Three included studies described their participants as coming from 160,172 or working within 139 a low socioeconomic environment. However, Heuser, 172 whose sample had a low level of education, do not discuss the implications of SES on involvement with physical activity. A further six papers 130,138,158,162,163,177 that sampled a mixed population in terms of SES commented on the impact for some of their participants of having a reduced income or of residing in less affluent neighbourhoods.

Retirement was reported to bring with it a reduction in funds,¹⁷⁷ which could present a barrier to participating in some forms of physical activity.^{130,138} However, providing concessions for retired people could be perceived as patronising.¹³⁸ Three studies^{158,160,163} found that the perceived cost of carrying out physical activity was consistently reported as a barrier for older African American women from less wealthy areas of the USA: 'If you don't have the money to pay the light bill then you don't have money to join the health club'.¹⁶³

The women suggested that the provision of free or low-cost activities might facilitate uptake. However, free provision was not the only consideration when attempting to increase uptake in deprived areas. Trainers involved in delivering exercise on prescription sessions (which were discounted to a £1 admission fee) in a deprived area of the UK stated that this population was more difficult to engage in the scheme. Suggested reasons for this included health promotion being assigned low priority for poorer people, or that people might not be aware of the discount or that, even if they were aware, they could not afford to maintain the activity following the promotion's expiry. Another suggested reason was that GPs in the area might not buy into the scheme because of the general negativity around self-help in an area of high unemployment.¹³⁹

Findings suggest that the environment might also impact on access to and the acceptability of carrying out physical activity outdoors. Participants in two studies^{160,162} were concerned about safety when outside in their neighbourhood.

In terms of inequalities, a small amount of included evidence suggests that older participants from deprived areas face constraints on their access to physical activity opportunities through low income that is likely to reduce further at retirement age, social norms that preclude the prioritisation of health promotion messages and poor neighbourhood environments that feel unpleasant or unsafe.

Sex/gender

Although only five included studies, reported in six papers, ^{147,148,161,173,177,178} stated a theoretical focus on sex/gender, 23 studies reported in 26 papers, ^{136,137,145,147,148,153–161,163,165,166,169,172,173,175,177,178,181–183} as well as one paper from another study, ¹⁵⁰ sampled a predominantly female or predominantly male population and explored sex/gender as part of their analysis. A further seven studies with mixed-sex samples included discussions of issues relating to sex/gender. ^{131,133,135,146,168,170,176}

Sex/gender appropriateness of activities

In terms of findings that relate particularly to being female, Berg *et al.*¹⁵⁶ found that some women felt uncomfortable about some types of physical activity that they deemed inappropriate for their sex, especially older women. Similarly, women involved in weightlifting classes were initially sceptical, as they did not want their bodies to become 'masculinised' or sweaty, nor did they wish to injure themselves. However, through a combination of support, gradual introduction of weights into an aerobics class and serendipity (the venue for weight-lifting classes was altered to a residential house), the women's misgivings were overcome.¹⁵³ African American women in another study were reluctant to mess up their hair and get 'sweaty'.¹⁶³ Heuser¹⁷² also describes how, over time, challenges to beliefs about the sex/gender appropriateness of certain activities can bring about change. In this study, women bowlers were interviewed about their involvement in women's bowls, which was a relatively recent addition to the club. Prior to the 1960s, women had attended only as supporters or to assist with scoring and to provide refreshments. Involvement in bowls had for some women provided a way of filling time following retirement or the death of a spouse. At the time of the publication, participants in the study were competing in pennants and championships.

Competing commitments

For Mexican American women in one study¹⁶⁶ and African American women in another,¹⁶³ physical activity was not a priority. These women had caring responsibilities and felt that these came before looking after the self or pursuing their own interests. The responsibilities of providing care for their husbands and grandchildren and fulfilling a domestic role in the home were also the most often-mentioned barriers to carrying out physical activity for Latina women. 166 Women reported that there was no time available to exercise and that their domestic role was in any event tiring and they very often felt fatigued or sluggish.¹⁶⁰ The belief that one's own interests are secondary to family responsibility or work was supported by two studies sampling women in the UK^{136,137} and the USA.¹⁶¹ There was a view in these studies that physical activity had declined since adolescence and particularly during the period of child care, although the memories of the enjoyment associated with the activities remained. For women in one study reported in two papers, ^{136,137} the notion of 'quilt' accompanied any decision to take time for the self. However, in both studies, women claimed this time, especially post retirement when there was more time to claim, and identified themselves as 'exercisers'. In this way, physical activity became part of daily life as well as a way of increasing independence. Juarbe et al. 160 found that once women had begun to participate in physical activities they continued to do so without the perception that this was negatively affecting their role as a mother, grandmother or wife. Indeed, the personal benefits of physical activity were reported to increase stamina and energy levels so that their roles could be carried out more effectively. In addition, the benefits were passed on to family members as the women encouraged their grandchildren to exercise.

Body image and function

For women, body image and appearance were important factors that could influence participation in physical activity. Liechty and Yarnal¹⁵⁷ and Poole¹⁶⁹ interviewed older women whose body image perceptions ranged from not having any concerns, or acceptance of changing shape with age, to dissatisfaction, or having always been concerned. This perception was mainly related to body size and for those more concerned about their image, it could constrain participation in all or certain activities in particular circumstances. For example, wearing a bathing suit may be considered for the relatively anonymous beach or water park but not in a local environment where there may be known (especially male) swimmers present. Women made adjustments where they were determined to attend, such as wearing a more expensive swimsuit.

Body image was reported to be a potential motivating or a demotivating factor for women. In two studies, ^{135,157} a number of women reported that they were reluctant to expose their bodies in order to swim or attend the gym, especially where they were likely to be seen by people they already knew. For some women in two studies, ^{157,169} even a perceived ageing body was not an issue, especially as physical activity was having a positive effect on their size and shape. A few women had overcome their misgivings about exposing their bodies by choosing flattering activity clothing. ¹⁵⁷

Latina women were motivated to exercise to maintain their physical appearance; this effort was reported to be mainly for their partners. ¹⁶⁶ However, for African American women in one study, reducing body size was not a motivator to exercise since 'curvy figures' were described as desirable in their community and losing weight was associated with 'thinness'. ¹⁶³

Drummond¹⁷³ reported that for men, the body was a functional asset rather than something to merely exhibit appearance. Work was an important aspect of their masculine identity and when this was taken away, their identity felt threatened: 'It wasn't about the money. It was a lot of things'.¹⁷³ A masculine identity was also defined through physical functionality, which included dexterity, flexibility and agility. A decline in these functions with age was reported to feel as though the body was letting them down. Physical strength brought with it a sense of control; when this waned or was reduced through illness or injury, the masculine identity was threatened and there was a reported sense of loss for tasks that used to be done relatively easily, and a feeling of being incomplete. However, it was acknowledged by the author that much of the negative association with ageing was socially constructed. The ageing male participants in this study were reclaiming their physicality and masculinity through exercise and some degree of competition. They reported that physical activity was synonymous with being alive. Men also perceived physical activity as beneficial to their mental health. Kleiber and Nimrod¹⁴⁶ found that men in particular often capitalised on their physical constraints to create a 'project' around the body, for example, studying nutrition and then physical activity in a formal way to achieve weight loss and to disseminate information to others through teaching.

Safety

One study¹⁶⁵ reported a greater concern with safety from women who might contemplate walking outdoors. Women felt safer walking in neighbourhoods in which there was a presence of other (non-threatening) individuals in the area. They felt threatened by the fear of crime or attack where there were vacant houses or visibility was poor. This contrasted to the views of two men in the study who did not identify safety as an inhibiting factor to walking. Women reporting on their walking behaviours supported the finding that women find walking in certain places, for example by the side of busy roads or in parks, less safe.¹⁷⁶ Another study also found that safety was a concern for women outdoors.¹⁶⁰

Social elements of physical activity

Although a social element was found to be an important motivator for older people carrying out physical activity in the majority of studies (see *Sex/gender comparisons* for details), three studies reported sex/gender differences in this respect. For women, the social element was found to be more important than for men. ^{133,170} Hall *et al.* ¹⁷⁵ enlarged on this by stating that older men did not connect with each other

in the same way that older women do, although some men in this study used physical activity as a way of avoiding loneliness following retirement. Sex/gender differences are not clear cut in the literature, since a male-only sample¹⁷³ found that engaging in physical activity improved social networks for participants. In addition, Berg *et al.*¹⁵⁶ found that some female participants were not attracted to the prospect of associating with groups of women.

Sex/gender comparisons

Two studies^{131,168} that included both men and women in their samples compared sex differences in relation to views about physical activity.

Brown *et al.*¹⁷⁰ compared male and female views about physical activity, supporting the finding from Drummond¹⁷³ that men viewed physical activity as beneficial to mental health, whereas women, as described above, were concerned with the social aspect. Older men in another mixed-sex study reported that they felt ignored by health-promotion messages.¹³¹

The evidence indicates sex/gender differences in the preferences of older people regarding physical activity. Differences exist between perceived 'appropriate' types of activity and perceptions about ageing body image and functionality (although both men and women are shown to express anxieties around their respective femininity/masculinity as well as around the impact of ageing). Aspects of physical activity, such as safety when outdoors, are more of a concern for women, and women are generally (although not always) more attracted to the social aspect of an activity. The apparent lower requirement of men for social contact may partly be attributable to the overwhelming presence of women compared with men attending classes and groups, perpetuating the situation by discouraging men from attending. The relative unwillingness of men to become involved in activities may exacerbate loneliness and impact on health in older age. Intervention design may attract men by appealing to a need for a challenge and for a structure that can fill the void after paid employment has ended. For women, a social element appears to be important, as well as sensitivity to women's perceptions about 'masculine' activities or about their ageing bodies.

Factors relating to the acceptability of activities and interventions

The included literature highlights the saliency of psychosocial factors in motivating participation in physical activity. The following section discusses the main factors that participants reported that they valued and that motivated them to continue participation.

Individual factors

Health benefits

A total of 34 studies in 38 papers^{130–136,138,140,142–145,147–151,156–164,167–171,174,176–178,181,184} reported that a motivation for participation in physical activity was mainly or partially its associated physical and/or mental health benefits. However, for some participants^{131,132,135,143,168} there was also perceived physical risk attached to carrying out exercise in older age, either from accidents or from the impact of increased exertion. In addition, physical activity trainers in one study suggested that health benefits were a poor motivator to take up physical activity for some members of low SES communities, because health was generally given low priority.¹³⁹

Three studies^{134,168,170} found that older individuals with existing medical conditions were most aware of the potential health benefits of participating in physical activity. Similarly, Liechty *et al.*¹⁴⁵ found that the historical experience of a potentially life-threatening condition was a motivator to improve health. Indeed, Horne *et al.*¹⁴³ found that health professionals tended to initiate the topic of the potential health benefits of physical exercise mainly with patients who had existing medical conditions. Berg *et al.*¹⁵⁶ found a

distinction between physical activity carried out for the prevention of ill health (reported in Anglo-Americans) and for medical reasons (reported in Mexican Americans). Hardcastle and Taylor¹³⁶ report that health professionals can emphasise the importance of health benefits when advising patients about physical activity. Participants in one study expressed a view that to gain health benefits, their physical activity levels needed to go beyond that of daily routine such as walking.¹⁶⁸ Paulson¹⁴⁰ highlighted the emphasis on 'health' and fitness as part of the discourse of exercise classes compared with a dance class, at which health issues were not discussed.

One study¹⁷⁰ found that male participants had been less concerned about their health when they were younger and that awareness had been apparent only in later years. Liechty and Yarnal¹⁵⁷ found a similar pattern for one of their female participants, suggesting that ageing can trigger a more urgent concern for health that was not apparent in earlier years. Barnett *et al.*¹³² support this 'trigger', finding that the experience of retirement for their participants prompted the necessity of maintaining good health, and physical activity played a part in achieving this. One study¹³³ also reported the acute awareness of the potential risk for ill-health in participants as they aged:

I wanted to obviously live longer than my parents did and I also realised that it was in my hands . . . So it was very important for me that I had a low fat diet, that I exercised and I used my brain as well, and that proved right. 133

Mall-walkers in another study¹⁵¹ had seized an opportunity to direct their own mental and physical health status by remaining active following retirement. Participants in two studies^{170,171} expressed fear that giving up physical activity might result in a decline in their health status, and participants in another study¹⁷⁰ were motivated to participate to avoid a decline in health as they aged, a situation that they reported having observed in other, less active, people. Other studies report that health benefits were an important motivator in carrying out physical activity in older age.^{138,142,144,148,149,158–161,164,167,169,176,177,184} However, health benefits were usually accompanied by other motivating factors, as discussed in the following sections.

The types of health benefits that could be gained from physical activity spanned a broad range, including general physiological (e.g. cardiac health) and psychological well-being, increased 'happiness', ¹⁶¹ improved body shape, weight management and 'looking good'. ^{131,135,157,162,174} African American women in one US study were keen to emphasise that physical activity 'ain't all about losing weight'. ¹⁶³ Participants in two studies identified the importance of staying healthy in order to help their families, ^{150,160} and in another the link was made between positive health and social interaction. ¹⁶² However, women in one study reported not being overly concerned with appearance as they aged compared with maintaining their general health. ¹⁵⁷

One study¹³⁰ reported that awareness of health benefits was evident across all their sampled groups (SES, ethnicity and active/sedentary). However, this knowledge alone did not necessarily encourage people to exercise. Awareness of benefits, accompanied by a lack of inclination to participate, was supported in other studies.^{131,133,181}

These views highlight the role of physical activity for participants in their perception of controlling their health (and therefore their mortality) as they age. Many of the participants appear to have internalised health promotion messages around healthy ageing and healthy living in general, which incorporates guidelines about optimal diet and physical activity behaviours in relation to the maintenance of health. However, the guidance is not always put into practice, particularly where risk is deemed to be low. Therefore, people who feel at higher risk as a result of existing medical conditions may feel more inclined to participate, particularly where additional incentives are present. In addition, some participants point out the risks of participation itself in terms of perceived potential injury or strain to the heart.

Time

Time was mentioned as a positive or a negative factor for carrying out physical activity in older age in 23 included papers. ^{131–133,136,137,141,145–148,150,156,158–161,163,164,166,169,172,178,180}

Having sufficient time to participate in physical activity

A commonly reported barrier to engaging with physical activity was a perceived lack of time, particularly for women, usually as a result of other commitments. ^{131,132,136,146,150,156,158–160,163,164,166,169,178,180} However, in one study, it was reported than spouses often assisted their partner in freeing up time for activities by carrying out chores or providing transport. ¹³⁷

From a lifespan perspective, having sufficient time to become involved in physical activity varied with different life-stages. For example, physical activity could be given a lower priority in the child-rearing years and be taken up again or engaged with more frequently in later years when more time was available. However, for some retired participants, time was once again taken up in looking after grandchildren. For others, there was an acknowledgement that sometimes lack of time can be cited as a barrier to participation rather than lack of motivation: We do not have the discipline to make time to exercise. It is not one of our priorities'; People say to me, "well I don't have time" and I think you just make the time. . . '. 150

Flexible time

After working and bringing up children, activities that required attention and structure, retirement offered many participants the opportunity to be flexible with their time; in other words, there was more choice about how to spend time. 147–149 Some couples took advantage of this opportunity and spent quality time together while walking or engaging in other activities. 132 Individuals also reported that retirement provided the opportunity to try out new activities. 133,148,161,172 However, for some, retirement altered the perception of time, 131,133 and extended free time resulted in procrastination. 133

Although retired people may appear to have more available time, there was a suggested need for activities that were organised at flexible times to improve accessibility. There was a particular aversion in one study to attending an activity in the evening. Home-based interventions allowed this flexibility, as participants could choose a time of day that was suitable. For those participating in physical activities outside the home, the development of relationships and commitments that are associated with the activity could result in an extensive amount of time and energy being taken up. 172

Personal time as a benefit of participation

One study¹³² reported that for retired couples, engaging in activities (physical or sedentary) was a way of achieving some space for the self, away from a spouse. For participants in four further studies, engaging in physical activity was, or had become, a way of controlling personal time during retirement, ^{144,145,150,176} although the extent of time spent on activities away from home could be challenged by a spouse. ¹⁷⁶ For others, taking time to participate in physical activity was reported to evoke feelings of control and autonomy¹³⁷ or, conversely, of guilt. ^{136,137} Guilt was associated in one paper with women, who felt that it was inappropriate to use time for the self. ¹³⁷

Making the most of remaining time

A commonly reported motivator for engaging in physical activity in older age was to maintain or improve physical, psychological and social health and function so that the years that remained would be fulfilling^{131,141,145,161,178} or to possibly extend life expectancy.¹³¹ There was also an awareness that much loved physical activity may have to be curtailed at some point in the future as a result of age-related conditions, ^{141,145} which evoked a sense of urgency around ensuring that desired activities were accessed before the opportunity was lost. ¹³²

Activity levels

A total of 16 studies, reported in 17 papers, ^{130,131,133,134,138,142,145,146,149,150,155,156,161,165,169,174,181} explored activity levels of their participants. This included how past activity levels might influence current motivation to engage with physical activity, differences in attitude to physical activity between those describing themselves as 'active' or 'inactive' and how perceptions of ageing might influence activity type and intensity.

Inactive populations

Three included studies examined the experiences of samples who declared themselves inactive or sedentary. ^{142,156,165} Latina women in one study often reported that they were inactive owing to competing commitments such as the family. ¹⁵⁶ Gallagher *et al.* ¹⁶⁵ focused on neighbourhood and environmental factors, such as safety, which might inhibit or facilitate physical activity. The study was carried out in Detroit, MI, USA, where the authors report that the general population are less physically active than the national average. Stead *et al.* ¹⁴² identified active and relatively inactive groups within their sample, reporting that these groups require different approaches when marketing interventions. The authors state that active older people may be forgotten, as they are not regarded as high priority, whereas inactive individuals will require messages that attract them to an activity, such as the social aspect rather than health benefits.

Active versus inactive

Four included studies compared the views of active and inactive participants, 130,131,133,181 although Finch 131 reported that how participants defined their own activity levels varied, with some 'inactive participants' later being found to be more active than they had declared. Walking was an activity that was particularly overlooked in self-reports. One study¹³⁰ reported that some inactive retired people, mainly men, had been active, and sometimes very active, when they were younger. Such activity was likely to be related to work or training while in the Armed Forces. Scanlon-Mogel and Roberto¹⁴⁹ also identified a continuity of activity generated from participation in the Armed Forces. Historically, the population generally walked more because there were fewer cars, so physical activity had not always been intentional. Type of employment could also have an influence on overall physical activity levels, with some jobs being more active than others. Women interviewed for three studies 130,149,181 were more likely to report being consistently active or inactive across their lifespan owing to housekeeping and child-care activities. Although more leisure time during retirement might trigger more activity, women who had remained active during their lifespan were habitual in their activity and were less likely to be deterred by negative influences. Conversely, semiactive women were more likely to cite reasons for not being active despite being aware of the health benefits. Indeed, some semiactive women expressed the belief that one needs to be healthy to exercise, and sedentary women appeared to bypass triggers and opportunities to become active, as it was afforded low priority. 181 Beck et al. 133 also found that for those who had been active for most of their lives, retirement allowed extra time for pursuits and physical activity could increase. For active participants, barriers that were often cited by inactive participants, such as cost, were overcome to allow physical activity to continue. Two studies 133,145 reported that physically active participants were more likely to continue to choose new physically active interests and challenges. Liechty et al. 145 attribute this commitment to the desire for continuity of an 'active' self-image.

Conversely, Beck *et al.*¹³³ found that for those who had remained inactive for most of their lives, retirement did not necessarily provide the motivation to begin. Health problems were more likely to trigger inactive participants to become active, either through their own determination¹⁴⁵ or through the advice of a health professional. Although some participants reported starting new activities that they had only dreamed of while working, for others, physical activity simply was not enjoyable: 'I'd rather pull my finger nails out than go to the gym'. Liechty and Genoe¹⁵⁰ also report that men who did not enjoy physical activity felt that value judgements compelled them to do it anyway out of guilt. It would appear from the literature that some individuals habitually exercise or engage in physical activity and continue to do so because they enjoy it or are committed to protecting their health. Others may begin physical activity at certain points in time owing to health or other triggers, whereas some semiactive or inactive individuals find it particularly difficult to become motivated, regardless of life triggers or the awareness of benefits. However, even active individuals reported changes in the extent and duration of activity as they age.

Changes in activity levels in response to the effects of ageing

Seven studies discussed changes in activity levels with advancing age, mainly from active to less active. ^{133,134,146,155,161,174,178} Three of these studies ^{133,134,174} found that inactivity could be forced upon those who would like to remain active but have suffered pain, injuries or physical disabilities, leading to feelings of frustration. Barnes *et al.* ¹³⁴ provide a case study of one participant who suffered a stroke, which had taken away his ability to continue line dancing and other enjoyable activities. Instead, he continued to participate as a spectator, maintaining social contact rather than physical engagement. Other changes in activity levels were more subtle and 'managed' in anticipation or in response to ageing. In one case study, ¹⁵⁵ the participant had been heavily involved in sport from a young age. As he became older he reported having had to make adjustments to his involvement which in practice meant that he shifted his focus from baseball and softball to tennis and swimming. Following retirement he stated that he had to lower his expectations owing to diminishing levels of strength and stamina: 'the ball just doesn't go as fast any more when I hit it'. ¹⁵⁵ However, he found that he needed to remain involved at some level as sport had given him a sense of not only purpose but also social identity; sport had been the root of much of his success in life and people would call on him to play. This aspect of involvement in activity would be missed if it were to cease.

Similarly, Kleiber and Nimrod¹⁴⁶ found that members of a 'learning in retirement' group pared down their activities, eliminating those with less meaning and those that were deemed too strenuous, and instead adapting ongoing activities around episodes of pain and illness. In some cases, as described above, less strenuous activities were substituted when previous activities were regarded as becoming too onerous: 'They're not the same, but pretty close'.¹⁴⁶ Male participants in another study¹⁷⁸ had participated in sports when they were younger and, although they acknowledged the benefits of continuing to participate in retirement, there were changes in the type of activities they perceived as feasible as they aged. Kluge¹⁶¹ similarly reported that older women had been active in their former years but had compromised leisure activities in their middle years owing to caring responsibilities. Nevertheless, they continued to identify themselves as active despite the barriers arising from the ageing process. The authors suggest that this identification was disrupted by gender acculturalisation and social norms that situated physical activity as lower priority in respect of caring roles and ageing identities. These papers identify the commitment to continue with physical activity beyond retirement, perhaps with even more determination, despite apparent constraints.

Intervention factors

Social element

A total of 33 papers^{130–134,136–142,144,145,151–154,156,158,162,167–173,175,176,182–184} concluded that a social element was an important factor for older people carrying out a physical activity. For retired participants, the social element provided within the workplace was no longer available, and leisure activities (whether physical or not) were cited as being an alternative to work in this respect.^{130,151,152,173} There was a reported sense that older people needed to ensure that they had social contacts as they aged, and physical activities could provide this opportunity as well as enhance psychosocial well-being.^{131,137} For retired couples who did not share similar interests, separate activities were a way of developing a social life with one's own sex.¹³² For some women in one study it was important to socialise with people of a similar age.¹⁶⁷ However, although some participants who felt isolated might contemplate joining an organisation in order to meet other like-minded people, this was not always acted upon because of barriers relating to transport or having to initiate an outing alone.¹³⁴ Cooper and Thomas¹⁴¹ reported that the death of a partner could leave the widow(er) wondering whether or not to continue a previously shared physical activity, such as dancing, alone.

In dancing, the social element was reinforced through special evening events and parties and the required dress codes.¹⁴¹ Diogini¹⁷¹ found that older athletes maintained their participation at least partly owing to the social connection, and in two papers the social element of a physical activity was reported to have a beneficial effect on mental health.^{170,171}

Nineteen studies, reported in 21 papers, ^{133,136–142,144,145,154,158,162,167–169,172,175,176,183,184} found that older participants in physical activities valued the social aspect of activities, being able to identify with a group and the support that accompanied this. The social element often developed over time and then became a motivator for continuing to participate. Particular activities might be chosen, for example an organised exercise class, because of their enhanced likelihood of having a social element, although two studies ^{138,168} found that exercise classes were not perceived as sufficiently social, as many of the participants did not stay around for long enough after the class to generate friendships or outside activities, and many left the class after a few weeks. Duncan ¹⁵¹ found that self-directed mall walking was less likely to be initiated for social reasons than participating in organised mall-walking groups in which friendship groups developed over time.

One study¹³³ found that the social element and group activities were generally less important for men who preferred less regimentation and the autonomy of walking alone or with a friend. Brown *et al.*¹⁷⁰ support the finding that the social element is more important to women than to men. However, there were some cases cited in which the sex distinction was not so clear. For example, Drummond¹⁷³ found that their male participants did find that physical activity was a good way of improving social networks. In addition, Berg *et al.*¹⁵⁶ found that, although a group might be motivating for some women, for others this might not be the case, and one participant stated that, although individual women might be wonderful, groups of women could be 'pretty awful'.¹⁵⁶ Physical activity trainers delivering exercise on prescription classes noted that the social element of attendance was less important for younger participants than for this age group, but that even for older participants they needed to provide support to allow them to adjust to a new group of people and to develop networks that would last beyond the time frame of the programme.¹³⁹

Enjoyment

A total of 30 papers^{130–134,137,138,140,141,144,145,148,150,154,156–159,161–163,168,171,172,176,180,182–184} discussed enjoyment and/or fun (or lack of enjoyment) as a factor in maintaining participation in a physical activity (often referred to as 'hooks').

Apart from the social element, the ability to derive fun and enjoyment from the activity was reported as a reason for continuing to participate, with some participants reporting a 'love' for the activity or particular elements of the activity such as competition, 157,172,173,176 music 140,141 or social interaction. 141,144,159,172,176,184 Enjoyment was usually associated with specific forms of physical activity so that some were enjoyed and others were not. Where participants reported enjoyment it had often first made itself apparent while engaging in the activity at a young age 132,133 or, conversely, could be found in participating in new activities. 138,145 Indeed, an important reported facilitator in exercise class participation was the element of enjoyment. 154,168 For some, physical activity contributed to an overall feeling of health, fitness and increased energy that in turn allowed retirement or life in general to be better enjoyed, 131,158,162,171 although for others, there needed to be sufficient time available to enjoy the activity. 148 Retirement from work offered time, freedom, choice and flexibility, which in turn enhanced enjoyment. 145,150 However, enjoyment might be contingent on adjusting the type of physical activity or certain aspects of the activity that are perceived to limit barriers, for example, choosing a different activity or wearing sportswear that feels more age-appropriate. 150,157

Conversely, lack of enjoyment was one rationale for giving up an activity. ¹³³ For others, enjoyment came only after perseverance with a new activity that at first was not enjoyable, ^{141,176} and an intervention that was prescribed by a doctor was reported by some to lack the element of enjoyment because it was not their own idea. ^{137,159} For some, engaging in physical activity was perceived as 'the right thing to do' rather than being enjoyable. ^{133,137} For yet others, organised physical activity lacked enjoyment owing to pain, ¹⁶⁷ fear of injury ¹⁸⁰ or the perception that exercise was punishing, ¹⁶³ too difficult, ¹⁶⁸ boring, ¹⁵⁸ or lacked meaning, interest, ¹³⁸ or a social element. ¹⁶⁸

Barriers and facilitators to carrying out physical activity at retirement age

The preceding sections have presented factors that impact on decisions to engage with and continue physical activity at retirement age within the context of different activities and conditions. *Table 20* presents a summary of the barriers and facilitators that have been covered by the sections, organised according to individual, intervention and interpersonal factors. Many of the factors cross cut and many are conditional on external influences such as interactions with partners and family.

The range of factors that might impact on participation in physical activity at this age suggests that a similarly broad range of interventions that take such factors into account may be required to encourage and maintain healthy activity levels. From the available literature, a particular challenge is encouraging initial participation for individuals who do not see themselves as 'active'. This identity is further compounded by the effects of ageing and fears of injury. Many participants began participating through the encouragement of other people, such as family, friends, partners or health professionals, or out of a need to socialise or obtain some personal space. These factors may be at least as important as the health promotion messages that aim to increase participation.

TABLE 20 Barriers and facilitators to successful physical activity outcomes

n Barriers	Facilitators
lual characteristics	
of retirement Living alone: lack of motivation to leave house Feelings of guilt at taking time for self Lack of funds (especially low SES)	Opportunity to take up new/preferred/advised 'healthy' activities Living alone: need to go out and meet people Increased time/freedom to focus on the self Perceived need to keep mind/body active Continuing a strong 'work ethic'
of older Having an 'inactive' identity (focus on barriers attributable to limitations) Existing physical/psychological conditions Low SES: lack of engagement Sense of duty rather than desire	Having an 'active' identity (focus on overcoming limitations) Understanding of health/psychological/ social benefits Desire for healthy/well-functioning/ attractive body/healthy mind
Lack of time Lack of familiarity with/scepticism regarding the gym environment	Resistance to negative ageing stereotypes
Poor understanding of/recall of/identification with mass media messages Witnessed/perceived negative consequences of exercise Preference for unstructured physical activity (mainly men) Timing of classes (not flexible) 'Unsafe' environment	'Softer' (trusted) health promotion messages Personal invitation to participate Provides routine/structure/challenge/ competition as substitute for work Free or low cost Flexibility of schedule (home-based intervention) 'Safe'/non-threatening environment Opportunity to be outdoors

TABLE 20 Barriers and facilitators to successful physical activity outcomes (continued)

Domain	Barriers	Facilitators
Impact on maintenance	Outnumbered by/feeling less competent than opposite sex (mainly men) or younger participants	Intervention designed and organised for older age group
	Intervention perceived as age/sex/culture inappropriate	Gradual introduction to difficult tasks
	Intervention perceived as boring	Experience of health/psychological benefits
	Need to expose the ageing body/body image issues	Empowerment through successful achievements
	Stigma attributable to age	
		Provides a social element (mainly women)
	Embarrassment attributable to lack of capability	Cultural sensitivity
	Lack of fun	Sense of 'communitas'; relationship 'entanglements'
		Enjoyment
		Sense of ownership
		Getting 'hooked'
Interpersonal/social fa	octors	
Professional characteristics	GP lacks interest in ERS	GP discusses benefits of ERSs
characteristics		Instructor:
		 of similar age to participants identifies with participants and their needs provides encouragement, particularly during initial sessions facilitates a social element facilitates cultural sensitivity and language translation
Social support	'Nagging' from spouse	Encouragement from spouse/family/friends
	Prioritising partner's preferred activities/non-activity	Shared physical activity experiences and concerns/support from similar age group
	Prioritising caring responsibilities (mainly women and some ethnic groups)	concerns support from similar age group
	Lack of encouragement from family members	
	Perceived 'nosiness' of other participants	

Chapter 5 Meta-synthesis of qualitative and quantitative evidence and exploration of applicability

Meta-synthesis of qualitative and quantitative data

We used the qualitative findings to examine the content and delivery of the interventions reported in *Chapter 3*. We intended to use this process to further explore the applicability of the programmes that we had identified, as well as the evidence of their effectiveness to our recently retired or about to retire population, given the lack of interventions reported specifically for this group. We also aimed to use this process to address another of our research objectives, namely the impact of interventions in different populations and any potential influence on inequalities.

We identified and tabulated the elements of programmes that had been highlighted in the qualitative studies as being facilitators or barriers to intervention delivery and outcomes. We then re-examined the A1/A2 quantitative studies in light of these factors, to explore whether or not they had been a feature of the interventions. *Figure 18* summarises the data, and *Table 21* provides detail regarding each study.

There were many studies in which limited information regarding the intervention delivery process resulted in a rating of 'unclear'. None of the interventions contained all eight perceived optimal elements and only two achieved a total of seven. For the interventions that scored very low for inclusion of the elements, this was often attributable to a lack of reporting. Areas in which the interventions most often tended to include facilitative elements related to individual tailoring of programmes and sessions being offered in the daytime.

Areas in which the interventions performed less strongly in terms of facilitative elements were a consideration of an individual's point in life (readiness for change) and the inclusion of a social element. With regard to an optimal point in time, this may be related to the need for sufficient study sample size recruitment, although a minority of studies (such as Ackermann *et al.*²⁷) did use readiness for change

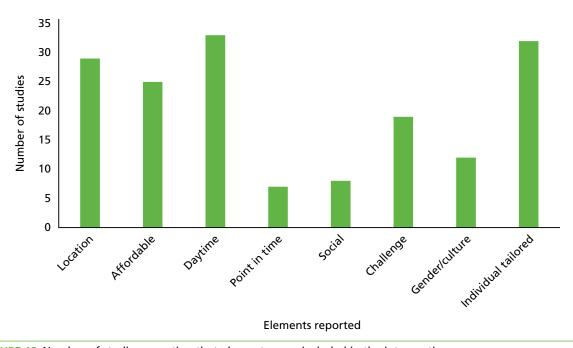


FIGURE 18 Number of studies reporting that elements were included in the intervention.

TABLE 21 Interventions containing positive elements reported in qualitative studies

Paper reference	Accessible location	Affordable	Offered during daytime	Offered at appropriate point in time for individual	Provides social element	Offers a challenge/ goal-setting	Modifiable for sex/culture	Individual tailored	Total	Comments
^a Ackermann <i>et al.</i> (2005) ²⁷	>-	>-	>-	>-	Z	Z	>-	>-	9	Training of PCPs
Armit <i>et al.</i> (2005) ²⁸	>-	>-	>-	>-	z	>	>	>-	7	Counselling
Burke <i>et al.</i> (2013) ³⁰	>-	>-	>-	>-	z	>	>	>-	7	Diet and exercise
Coronini-Cronberg et al. (2012) ³³	>-	>-	>-	>-	Z	Z	>-	>-	9	Community
Elley <i>et al.</i> (2003) ⁴⁰	>-	>-	>-	Unclear	z	>	>	>-	9	Counselling
^a Goldstein e <i>t al.</i> (1999), ⁴⁵ Marcus e <i>t al.</i> (1997) ⁶⁰	>-	>	>-	Unclear	z	>-	> -	>	9	Counselling
Petrella <i>et al.</i> $(2010)^{70}$	>	>-	>	Unclear	z	>-	>	>-	9	Counselling
Pinto et al. $(2005)^{71}$	Unclear	>-	>	>-	z	>-	>	>-	9	Counselling
Hekler <i>et al.</i> (2012) ⁵⁰	>	>-	>-	Unclear	Z	Unclear	>-	>-	2	Individual exercise
Irvine <i>et al.</i> (2013) ⁵³	>-	Unclear	>-	Unclear	z	>	>	>-	2	
Koizumi <i>et al.</i> (2009) ⁵⁸	>	>-	>	Unclear	z	Z	>	>-	2	Pedometer
Martinson <i>et al.</i> (2010), ⁶¹ (2008) ⁶²	>	Unclear	>-	Unclear	Z	>	>-	>-	22	Telephone
Prabu <i>et al.</i> (2012) ⁷²	>	>-	>	Unclear	z	>-	Unclear	>-	2	Telephone
^a Purath e <i>t al.</i> (2013) ⁷³	>-	>-	>-	Unclear	z	>	Unclear	>	22	Telephone

Paper reference	Accessible location	Affordable	Offered during daytime	Offered at appropriate point in time for individual	Provides social element	Offers a challenge/ goal-setting	Modifiable for sex/culture	Individual tailored	Total	Comments
van Stralen <i>et al.</i> (2009), ⁷⁹ (2010), ⁸⁰ (2011), ⁸¹ (2009) ⁸²	>	>-	>-	Unclear	Y/N (one study arm)	z	z	>-	72	Computer
Peels <i>et al.</i> (2012), ⁶⁶ (2012), ⁶⁷ (2013) ⁶⁸										
Walker <i>et al.</i> (2009), ⁸³ (2010) ⁸⁴	>-	>-	>-	Unclear	z	Y (for one study arm)	Unclear	Y (for one study arm)	72	Diet and exercise
³Werkman <i>et al.</i> (2010) ⁸⁵	>-	>-	>-	>-	Z	Z	Unclear	>-	2	Computer
Wilcox <i>et al.</i> (2008), ⁸⁷ (2009), ⁸⁸ (2009), ⁸⁹ (2006) ⁹⁰	N >	N >	>-	Unclear	≿ Z	z	Unclear	N.	ī.	Group
Castro <i>et al.</i> $(2001)^{32}$	>-	>-	>-	Unclear	Z	Unclear	z	>-	4	Telephone
^a Fries (1993), ⁴² (1993) ⁴³	>-	>-	>	Unclear	Z	Z	z	>-	4	Diet and exercise
³Hageman <i>et al.</i> (2005) ⁴⁶	>-	>	>-	Unclear	Z	Z	Z	Y (limited)	4	Computer
King e <i>t al.</i> (2007) ⁵⁷	>	>	>	Unclear	Z	>	z	Unclear	4	Telephone
^a Pasalich e <i>t al.</i> (2013) ⁶⁵	>-	Unclear	>	Unclear	Z	>	z	>	4	Pedometer
van Keulen <i>et al.</i> (2011) ⁷⁸	>-	>	>	Unclear	Z	Z	Unclear	>	4	Telephone
Wijsman e <i>t al.</i> (2013) ⁸⁶	>	Unclear	>	Unclear	Z	>	Unclear	>	4	Computer
Pereira <i>et al.</i> (1998) ⁶⁹	>-	>-	>-	Y (optional)	Unclear	Unclear	Unclear	Unclear	4	Individual exercise
Burman e <i>t al.</i> (2011) ²⁹	Unclear	Unclear	Unclear	Unclear	>	*	Z	Y (limited)	m	Group
										continued

TABLE 21 Interventions containing positive elements reported in qualitative studies (continued)

Comments	Counselling	Telephone	Counselling	Individual exercise		Group	Counselling	Pedometer	Community	Telephone	Pedometer	Counselling	Group	Individual exercise	Group
Total	м	m	m	m	m	2	2	2	2	2	2	2	—	—	1
Individual tailored	>	>-	Unclear	N/	>-	Z	>-	>-	z	z	Unclear	>-	Z	Z	Z
Modifiable for sex/culture	z	Unclear	Unclear	Unclear	Unclear	Z	Unclear	Z	Z	z	Unclear	Unclear	Z	Z	Z
Offers a challenge/ goal-setting	>-	>	Unclear	z	Y (for some study arms)	Z	Unclear	>	Unclear	z	z	z	Z	Z	Z
Provides social element	Y (one study arm only)	>-	Z	z	z	>-	Z	Z	Unclear	Z	Z	Z	>-	>-	>
Offered at appropriate point in time for individual	Undear	Undear	Unclear	Unclear	>-	Unclear	Unclear	Undear	Z	Unclear	Unclear	Unclear	Undear	Undear	Undear
Offered during daytime	Unclear	Unclear	>-	Y/unclear	Unclear	>-	>-	Unclear	>	>-	>-	Unclear	Unclear	Unclear	Unclear
Affordable	Unclear	Unclear	>-	Unclear	Unclear	Unclear	Unclear	Unclear	Unclear	Unclear	>-	Unclear	Unclear	Unclear	Unclear
Accessible location	Unclear	Unclear	>	N/A	Unclear	Unclear	Unclear	Unclear	>	>	Unclear	Yes	Unclear	Unclear	Unclear
Paper reference	Croteau <i>et al.</i> (2014) ³⁶	Hooker <i>et al.</i> (2005) ⁵¹	Lawton <i>et al.</i> (2008) ⁵⁹	^a Opdenacker <i>et al.</i> (2011), ⁶³ (2008) ⁶⁴	Strath <i>et al.</i> (2011) ⁷⁷	Caperchione and Mummery (2006)³¹	^a Costanzo <i>et al.</i> (2008) ³⁴	Finkelstein <i>et al.</i> (2008) ⁴¹	^a Kamada <i>et al.</i> (2013) ⁵⁴	King et al. (2002) ⁵⁵	Sawchuk <i>et al.</i> (2008) ⁷⁵	Stevens <i>et al.</i> (1998) ⁷⁶	de Jong <i>et al.</i> (2006), ³⁷ (2007) ³⁸	Dorgo <i>et al.</i> (2009) ³⁹	Fujita <i>et al.</i> (2003) ⁴⁴

Comments	Counselling	Individual exercise	Group	Individual exercise	Group	Group			
Total	—	0	0	0	0	0			
Individual tailored	>	z	z	z	Z	Z	Individual tailored	32	
Modifiable for sex/culture	z	Z	Z	z	Z	z	Sex/gender/ culture sensitive	12	
Offers a challenge/ goal-setting	Unclear	Unclear	Z	Z	z	Z	Offers a challenge/ goal-setting	19	
Provides social element	z	Unclear	Unclear	Unclear	Unclear	Unclear	Provides social element	∞	
Offered at appropriate point in time for individual	Undear	Undear	Undear	Unclear	Undear	Undear	Offered at appropriate point in time	7	
Offered during daytime	Unclear	Unclear	Unclear	Unclear	Unclear	Unclear	Offered during daytime	33	
Affordable	Unclear	Unclear	Unclear	Unclear	Unclear	Unclear	Affordable	25	
Accessible location	Unclear	Unclear	Unclear	Unclear	Unclear	Unclear	Accessible in terms of location	29	provider: Y ves
Paper reference	Halbert <i>et al.</i> (2000) ⁴⁷	Cox <i>et al.</i> (2008) ³⁵	Hamdorf <i>et al.</i> (1992), ⁴⁸ (1993) ⁴⁹	Hughes <i>et al.</i> (2009) ⁵²	King <i>et al.</i> (2002) ⁵⁵	Rowland <i>et al.</i> (1994) ⁷⁴	Totals		N no. PCP primary care provider: Y ves

N, NO, PCF, primary care provider, T, ye a Weaker evidence of effect.

evaluation tools in order to identify potential participants. In our evaluation of interventions, we strictly used the criteria of a social element to refer to programmes in which this was described as a designated part. We did not assume group programmes to include automatically a social aspect (as attending a group session does not automatically lead to interaction with others). These strict criteria may have underestimated the social element of some of the programmes.

We considered whether or not the inclusion of the perceived optimal elements was associated with greater effectiveness. We examined the 10 studies for which there was weaker evidence of effect (marked with superscript a in *Table 21*). As can be seen, these studies are spread throughout the table, with no clustering towards the bottom, which might be expected if the optimal elements had a significant effect on outcome. Indeed, there are none of these studies in the bottom 10 and two studies in the top 10. The only element that seemed to be missing from all these less effective interventions was the provision of a social element (although this was also missing in other successful interventions).

In terms of social inequalities, we had to presume rather than rely on reported information that the programme was free of costs for participants. Where advice/counselling was delivered as part of routine health care this was clear; for other studies, payment was not mentioned for the provision of materials or for attendance at classes or group sessions. Whether or not this was a result of participants taking part in a research study, and whether or not payment would be required if the intervention was rolled out as routine care, was unclear. The interventions seemed generally to be provided in a local area, although, again, for some studies it was not possible to ascertain from the information provided how accessible the location was for participants.

Exploration of applicability

Following completion of the review, we carried out a series of sessions with people who had retired, and a separate session for staff who work with older adults, in order to explore how far our findings might be applicable to the retirement transition period. During these sessions we presented an overview of the work, encompassing background, methods and a summary of the effectiveness study findings. We then asked attenders to complete a feedback and discussion activity based around considering the applicability of the review findings to people in the retirement transition phase of life. We provided a worksheet which asked for feedback on to three main areas: first, whether or not any of the types of interventions that we had identified for older people would not be suitable for those around retirement age; second, whether or not factors described in the qualitative literature as influencing the amount of physical activity that older adults engage in would be important or unimportant for people around retirement; and third, whether or not factors described in the qualitative literature as influencing older people's participation in an intervention would be important for people around retirement.

We carried out sessions with retired adults living in both more affluent and less affluent areas of Sheffield, a large English city with significant socioeconomic inequalities. Sessions were attended by 18 staff and 54 retired people. Not all of those who were at the sessions opted to complete the feedback forms; some preferred to take part only in the discussions. We received written responses from 13 staff and 37 retired people. Some of those attending had experienced pre-retirement sessions provided by employers. These sessions had consisted of financial planning and none described by participants had included health advice.

Appropriateness of programme types

Programmes delivered in the home were most frequently identified by session participants as less relevant to people about to retire or recently retired. The types of programme that were perceived to be most preferred were group classes or individual training sessions (*Figure 19*). There was discussion around the importance of interacting with other people after retirement, particularly for those living on their own.

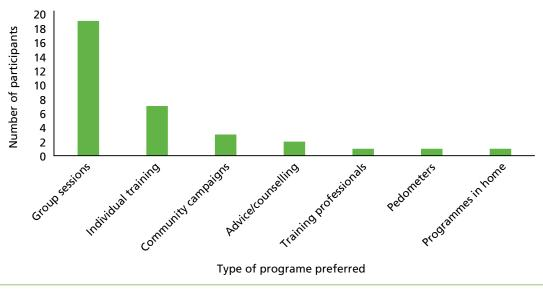


FIGURE 19 Number of participants who identified a programme as preferred.

Factors influencing the amount of physical activity

Participants were asked to provide their opinion on whether or not each of the following factors (which were described in the qualitative literature) were important influences on the amount of physical activity that people participate in around the time of retirement (*Table 22*). As some respondents did not answer all the items, the numbers indicating positive and negative responses are provided for comparison.

TABLE 22 Number of participants identifying an element as an important influence on the amount of physical activity undertaken around retirement age

Element	Number of responses
1. Increased time or freedom to focus on yourself	✓ = 29; X = 2
2. A lack of time	√ = 7; x = 27
3. The need to keep mind and/or body active	✓ = 33; X = 0
4. The need to continue a strong 'work ethic'	✓ = 17; X = 14
5. A lack of engagement with activity in general	✓ = 12; X = 19
6. A lack of familiarity with or scepticism regarding gyms	✓ = 17; X = 13
7. A desire for a healthy/well-functioning/attractive body/healthy mind	✓ = 28; X = 4
8. A desire to resist negative ageing stereotypes	✓ = 16; X = 16
9. A lack of motivation to leave the house	✓ = 14; X = 12
10. The opportunity to take up new 'healthy' activities	✓ = 22; X = 3
11. A need or wish to go out and meet people	✓ = 32; X = 2
12. Feelings of guilt in taking time for yourself	✓ = 11; x = 24
13. A lack of funds	✓ = 16; X = 21
14. Seeing yourself as an active person	✓ = 28; X = 4
15. Having a good understanding of the health, psychological and social benefits	✓ = 26; $X = 4$
16. Prioritising a partner's preferred activities or non-activity rather than your own	✓ = 12; X = 14
17. Caring responsibilities (e.g. grandchildren or a partner) taking priority over activities	✓ = 14; X = 7
✓, important; X, not important.	

Participants were also asked to identify the five most important factors influencing the amount of physical activity that people do around retirement, and the five least important influencing factors (*Figures 20* and *21*).

There was considerable individual variation in views regarding the importance of the various factors. The elements more frequently identified as important related to keeping the mind and body healthy/active and meeting people. A feeling of guilt and lack of time were reported to be the least important influences on the amount of physical activity that people do around retirement age.

Factors influencing whether or not someone around retirement age would take part in a physical activity programme

The final area for input related to factors that might influence someone's decision to take part in a physical activity programme. As above, some respondents answered only some of the items, so the positive and negative responses are provided for comparison (*Table 23*).

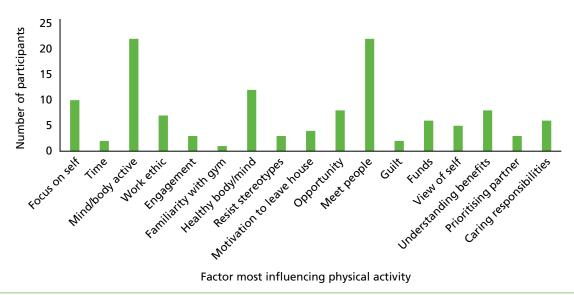


FIGURE 20 Number of participants identifying a factor as an important influence.

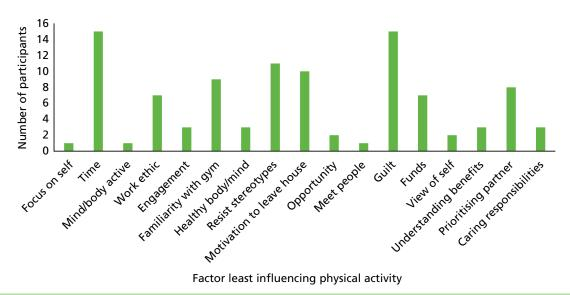


FIGURE 21 Number of participants identifying a factor as an unimportant influence.

TABLE 23 Number of participants identifying an element as an important or not important influence on taking part in an activity programme around retirement age

 Worries about negative consequences of exercise (e.g. injury) Sessions are seen as too structured Sessions are free or have a low cost 	\checkmark = 13; x = 10 \checkmark = 9; x = 17 \checkmark = 11; x = 17 \checkmark = 24; x = 4 \checkmark = 21; x = 4 \checkmark = 17; x = 12
3. Sessions are seen as too structured 4. Sessions are free or have a low cost	\checkmark = 11; x = 17 \checkmark = 24; x = 4 \checkmark = 21; x = 4
4. Sessions are free or have a low cost	√ = 24; x = 4 $ √ = 21; x = 4$
	✓ = 21; X = 4
5. Sessions are flexibly scheduled	
	✓ = 17; X = 12
A feeling of being outnumbered by or less competent than the opposite sex or younger participants	
7. The intervention is seen as appropriate to one's sex or culture	✓ = 13; X = 12
8. Worries about exposing the ageing body or body image issues	√ = 11; x = 16
9. Stigma related to age	✓ = 10; X = 13
10. Embarrassment as a result of lack of capability	✓ = 13; X = 13
11. The sessions provide enjoyment, fun	√ = 24; x = 2
12. The sessions provide a social element	√ = 25; x = 2
13. 'Nagging' from spouse	√ = 6; x = 20
14. The health promotion message has come from a trusted source (such as a GP)	✓ = 20; X = 4
15. A personal invitation to take part has been received	✓ = 21; X = 4
16. The sessions provides routine or structure	✓=21; X =8
17. The sessions provide a challenge/competition	✓ = 16; X = 8
18. The activity takes place in a non-threatening environment	√ = 23; x = 5
19. Gives the opportunity to be outdoors	✓ = 15; X = 8
20. The intervention is designed and organised for the right age group	✓ = 22; X = 7
21. There is a gradual introduction to difficult tasks	✓ = 21; X = 4
22. Health/psychological benefits have been experienced from physical activity	✓ = 25; X = 3
23. You have a sense of 'communitas', or a sense of ownership	√ = 8; X = 13
24. Your GP has discussed the benefits of an exercise programme	✓ = 16; X = 12
25. The instructor is a similar age to participants	✓ = 15; X = 13
26. The instructor identifies with participants and their needs	✓ = 20; X = 5
27. The instructor provides encouragement, particularly during initial sessions	√ = 22; x = 2
28. There is encouragement from spouse/family/friends to take part	✓ = 26; X = 4
29. There is an opportunity to share experiences and concerns or receive support from others of a similar age group	✓ = 24; X = 2

Most important and least important factors

As regards the most important perceived factors, the majority of items were selected by one to three participants, indicating a spread of views. Only the following elements were not selected by anyone: appropriateness to sex/gender or culture; stigma related to age; and GP has discussed the benefits. The most frequently selected items were: a wish to go out and meet people (n = 22); sessions providing a social element (n = 20); and free or low cost (n = 18).

There was little consensus regarding the least important elements, with many participants not selecting all five. Most items across the group were selected by at least one to three participants. The elements that were not selected by anyone (and therefore not considered least important) were: flexibly scheduled activities; embarrassment; enjoyment/fun; a social element; outdoors; gradual introduction; experienced benefits; instructor provides encouragement; and encouragement from others.

These sessions were carried out with only a small sample of participants, all of whom were already retired and were being asked to recall their views and experiences from an earlier time. The sessions also had the aim of further exploring the findings of the review rather than carrying out a primary research study. Similarly to the interventions studies, the sex ratio of respondents was uneven, with more women attending the clubs and groups than men. Given these limitations, the data provide further support for the findings of the review. The individual variation in rating of factors among respondents echoes the review in concluding that a range of interventions may be effective. It highlights that there is no one type of intervention that would suit all. The importance of a social element in interventions was apparent throughout these data, echoing the findings from our review of the qualitative literature. Other elements that were described in our review of the qualitative literature and highlighted in these data as being important in the design of any interventions included: low-cost interventions; interventions perceived as fun and enjoyable; flexibly scheduled interventions, although the sessions should have structure; activities underpinned by health advice from a trusted source; encouragement by family and friends; and personal invitations to take part could be beneficial.

Chapter 6 Discussion and conclusions

This wide-ranging review of the literature on interventions for older adults identified a sizeable body of work and included 158 papers in the evidence synthesis, encompassing both quantitative data relating to the effectiveness of interventions and qualitative data outlining views and perceptions of older adults and service providers. Before further discussion of the review findings, we shall highlight challenges encountered in the identification and analysis of this literature.

The challenge of defining 'retirement transition'

We searched for empirical work reporting the effectiveness of interventions for those about to retire or recently retired and views of older people regarding physical activity at or around the age of retirement. We were challenged by the scarcity of papers that included mention of retirement or ending work in the intervention studies or that focused on the retirement transition period and physical activity in the qualitative work. Although this research was carried out in older adult populations, the lack of attention to retirement transition in the literature was surprising. In order to overcome this limitation, we used the age range 50–69 years as a broad proxy for retirement transition and included papers with a participant average age in this range.

The dearth of studies referring to the period around retirement seems to be a key gap in the literature. Although it marks a significant transitional life point for an individual, it may offer challenges to researchers, because it can occur within a broad range of ages and has changed over time. Historically in the UK, retirement typically took place at the age of 60 years for women and 65 years for men, although this has recently changed and is likely to change further in the future. Currently, there is a range of models for 'retirement', encouraged to some extent by recent changes by the UK government to the age at which state pension can be claimed (to 66 years) and by the removal of the default ages of retirement. This means that individuals can work for longer and phase their retirement. Conversely, many people who can afford to do so retire earlier and/or move into part-time employment.

The challenge of defining and measuring 'physical activity'

The included studies examined a wide range of outcomes relating to functional and recreational physical activities from walking and exercise classes to sport. Given that this review was exploring interventions with the aim of improving health and well-being, we included papers that discussed physical activity in its broadest sense. Some studies, for example, included physical activity such as housework, gardening and looking after children. In the qualitative literature the term 'exercise' was mainly perceived to be a structured form of physical activity carried out with the intention of becoming fitter or healthier. The term 'exercise' was therefore considered a subset of 'physical activity' (i.e. all exercise is physical activity but not all physical activity is exercise).

Although defining what precisely is meant by physical activity is challenging, the measurement of these outcomes also presents difficulties for researchers. Within the field there is a wealth of self-reported questionnaire measures available. Many of these have undergone extensive processes of validation and it is argued that they are accurate tools. However, there remains the potential for both over-reporting and under-reporting with these measures. We found a substantial range of different tools in use which evaluated different aspects of physical activity, including those assessing activity, physical outcomes and mental well-being. We found only two studies that included an assessment of sedentary behaviour. This relative lack of consideration of sedentary behaviour was surprising in view of the fact that there are a imitated number of hours available each day, and if physical activity time is increased, there is inevitably a reduction in time spent on other aspects of life. If this results in a reduction in sedentary behaviour such as sitting watching television, then this is a positive effect. However, if this reduction is in some other area such as food preparation time, socialising or resting, then this may be a less positive outcome.

An examination of the qualitative studies further indicates the challenge of identifying optimal outcomes. Older adults described a range of potential benefits of interventions which are much broader than activity-level outcomes. Engaging in physical activity could be important in terms of replacing aspects of working life such as having a routine, social interaction with colleagues, having a purpose to the day and contributing to a positive identity. The benefit of social interaction during or following activity sessions was suggested to be a key element, with increased well-being often perceived as the most important outcome.

Effectiveness of the interventions

Given the caveat that only one effectiveness study included in this review described its participants as being recently retired, we found that a range of interventions appeared to be effective for older adults of retirement age. Interventions delivered in the form of advice and counselling or via group/individual activity sessions all appeared to have the potential to increase physical activity levels in people around the age of retirement. There was also evidence that home-based interventions delivered via the telephone, via the internet or via post and including pedometers also could be effective in increasing physical activity levels. When considering the positive outcomes from all these types of intervention, the potential for publication bias (studies reporting positive outcomes are more likely to be published than those reporting no/negative outcomes) needs to be recognised. The stronger evidence in terms of number of studies, consistency, strength of design and objective measurement seemed to be for the group interventions and individual sessions.

Comparison of findings with other reviews in the area

We examined a number of potentially relevant existing reviews to explore how our findings resonated with this literature. We found two other review papers (by the same team) which specifically examined the retirement transition.^{1,12} One other review had an age band roughly within our A2 category.¹⁸⁵ Three other reviews examined relationships/associations between life changes more generally (including retirement) and physical activity.^{186–188} A third group of relevant reviews considered populations of older adults (without referring to retirement) using a range of age inclusion criteria,^{12,189–196} with one specifically focusing on the potential benefits of voluntary work.¹⁹⁰

The first of the two other reviews of the retirement transition¹ examined 19 longitudinal or cross-sectional studies comparing retired adults with those not retired or longitudinal studies across the retirement transition (with no age parameters for inclusion set). This review reports associations and predictors of physical activity at retirement transition rather than evidence of effectiveness. The authors concluded that exercise and leisure time physical activity increase in retirement, although it was unclear whether or not there is a total increase in physical activity in retirement. With regard to inequalities, the study found that low SES was associated with a decrease in physical activity and higher SES with an increase. The review thus supports the need to further investigate the potential for interventions in this population. A companion review of qualitative studies examined five papers that referred to the transition to retirement.¹² Synthesis of these qualitative papers identified differing concepts of physical activity, as well as differing motivations for, and challenges to, physical activity in retirement. The authors compared findings between their two reviews and highlighted that factors influencing levels of physical activity around retirement may include expected health benefits; lifelong physical activity patterns; opportunities for socialising and personal challenges; desire for new routine; lack of time; and low perceived value of recreational physical activity. The results of the present review therefore support these findings with regard to the complexity of the relationship between retirement and physical activity and the role of socialising as a motivation for physical activity.

A recent review of RCTs evaluating behavioural interventions (advice/counselling)¹⁸⁵ identified 32 papers (21 studies) reporting behavioural physical activity interventions in adults aged 55–70 years. They found that there was evidence of improvement in levels of physical activity for up to 12 months' follow-up (pooled ES 0.19), although the effect was unclear beyond this. As with our review, they found that the mode of delivery did not seem to be important. However, in contrast to our findings, they highlighted in particular the benefits of individual tailoring and suggested that the type of intervention (walking vs. exercise classes) may be significant.

Allender *et al.*¹⁸⁶ searched for studies of any design reporting 'life change events' and participation in physical activity. Three of the included papers related to a change in employment status with, perhaps surprisingly, none relating to retirement; therefore, the review was unable to offer further insight into our findings. Engberg *et al.*¹⁸⁷ reviewed 11 longitudinal or cross-sectional studies relating to change in employment status and change in physical activity at any age (seven of these related to retirement). The review reports associational data rather than considers effectiveness and found that retirement was associated with an increase in physical activity in six included studies and a decline in physical activity in one paper. One study reported that women have less increase in physical activity following retirement than men, another found that both males and females were more likely to engage in sports activities in groups rather than alone, and two studies provided conflicting evidence on whether or not physical demands at work prior to retirement impacted on physical activity change after retirement. This work further supports our finding that socialising is an important element in participation in physical activity and also supports the idea that the retirement transition marks a point of change from previous levels of physical activity.

A review including 20 papers of any design¹⁸⁸ explored health-promotion strategies implemented immediately before or following retirement. The review reports associations and predictors rather than effectiveness data and outlines age differences in the use of activity- or sports-related services (more use in those aged 65–74 years or older). This work supports the need for studies to differentiate between adults around the retirement transition and those who are considerably older when considering intervention design and effectiveness.

A number of other reviews considered populations of older adults. The most recent of these¹⁸⁹ reviewed 17 papers (16 RCTs/quasi-experimental studies) evaluating the effectiveness of non-face-to-face interventions for physical activity in adults over 50 years of age. Similar to our findings, they found that a range of interventions could be effective, with 14 of the 17 primary studies reporting a significant short-term increase in physical activity, and eight of nine being effective in the longer term.

Von Bonsdorff and Rantanen¹⁹⁰ examined 16 studies reporting voluntary work interventions in adults aged 60 years or over (only two described physical activity outcomes). This work supports the potential importance of sex/gender and cultural differences in the intervention design that we have suggested. The study found that men reported having more time for physical activity than women after retirement and that recreational physical activity was more socially acceptable among retired men than women. Accessibility and race barriers were reported, and those participating in wellness programmes before retirement were more likely to participate after.

Chase¹⁹¹ examined 20 studies of physical activity interventions in older adults aged 60 years and over. The review concluded that cognitive-only and combined cognitive-behavioural interventions were more successful in changing behaviour, with behavioural-only interventions leading to greater long-term changes in behaviour. A report from the Scottish Collaboration for Public Health Research and Policy¹⁹² provides an analysis of 15 reviews and one review of reviews of exercise and activity interventions in adults aged 50 years or over. Although only five of the studies included in this review are of direct relevance, the findings support our work in concluding that the most promising interventions are tailored to individuals and generate feelings of enjoyment and satisfaction.

A descriptive overview of physical activity intervention studies in older adults highlighted the importance of physical activity for well-being and that the elderly are particularly vulnerable to inequalities. A review by Conn et al., 193 analysed 17 RCT interventions in adults aged over 65 years. The authors of the review were unable to identify components or attributes of interventions linked to outcomes. In an earlier study, Conn et al. 194 reviewed 43 studies of physical activity interventions with control group designs in adults aged over 60 years. An analysis of the studies indicated an average ES across studies of 0.26 (CI 0.05) with larger ESs for patient populations, interventions without health education, those that focus specifically on activity, and studies with < 90 days' follow-up. In the same year, 195 another study reviewed 38 RCTs, with physical activity interventions in populations with an average age of 50 years or over (aged at least 40 years). They concluded that group-based and educational interventions were effective for physical activity in the short term and that there were limited data available for home-based interventions. They found that the effect for educational interventions may fade in the longer term and reported that the data were insufficient to make a judgement on the effectiveness of group-based interventions in the longer term. They found no evidence for behavioural reinforcement strategies (reminders) on effectiveness and that participation rates were comparable between group- and home-based interventions, although group-based interventions had higher participation in the long term. In the oldest of this group of papers, King et al. 196 examined 29 studies with a comparator group reporting physical activity interventions in adults aged over 50 years. This review highlighted gaps in evidence rather than evaluating effectiveness.

This group of reviews spanning nearly 15 years supports the findings of this review in providing evidence of the effectiveness of a range of interventions that aim to increase physical activity in older adults. The papers suggest that different types of interventions, including group-based and home-based interventions with behavioural/activity and/or educational/cognitive components may all be of benefit, although there may be variation in long-term effectiveness. These existing review studies included data from a wide age range of participants aged over 40 years, with no reviews specifically considering the effectiveness of interventions at the point of retirement transition. A number of papers echo the findings of the current review by highlighting sex/gender differences in patterns of physical activity following retirement, thus illustrating the need for a consideration of these variants in the design of optimal interventions.

Applicability to the UK

We found only three papers from the UK that met our A1/A2 inclusion criteria. A further four papers were in our A3 group. The largest proportion of studies originated from the USA and, thus, the applicability of this literature to the UK requires consideration. Although there may be differences between countries in terms of facilities available for older adults, there seem to be no factors in the reported interventions that would make them unsuitable or inapplicable to the UK context. Our applicability sessions, although carried out with only a small sample, support the findings of our review in that a range of interventions may be effective for people around retirement age, with group sessions and individual training often viewed as most preferable.

There were a larger number of UK papers in the qualitative literature. The views and perceptions in these papers were not at variance with papers that had participants from other countries. This suggests that there are no significant issues with applicability of the qualitative review findings to the UK. The applicability sessions that we carried out, although with small samples of participants, supported the results of the qualitative review in terms of the importance of social interaction and also highlighted individual variability in preferences.

Factors of implementation and acceptability and design of future interventions

Across the literature there was considerable variation in the reported uptake and retention of participants. Rates of uptake were typically in the region of 60–80% and follow-up rates ranged from 48% to 90%. Many studies recruited volunteer participants, which may have affected retention rates. The quality assessment table (see *Appendix 2*) reports studies in which these factors were of concern.

The qualitative papers outline factors of implementation and acceptability in detail and suggest factors that may be important in the content and implementation of interventions. The elements that are suggested as being particularly important to acceptability are: that the type of programme meets individual preferences; that it is in an accessible location; that it is low cost; and that it provides a social element.

Theoretical underpinnings of interventions

Just under two-thirds of the included intervention papers described a theoretical base for their study. These were mainly psychological theories such as stages of change, social cognitive theory, educational theories such as peer mentoring, or models specific to the motivation of active living. There was evidence from intervention studies for improvement in physical activity rates in older people participating in comparator conditions as well as interventions. It is therefore difficult to conclude how much impact was attributable to theoretical underpinning of interventions. Indeed, few included papers contained a discussion of how the chosen theory impacted on the results of their study. The impact of particular theoretical bases for interventions is an area that could be further assessed, although it was outside the scope of this review.

Issues of health inequalities

We found little intervention literature that provides insight into differential effects for advantaged versus disadvantaged populations. There was a very limited body of work carried out with participants who were described as being of low SES, lower education or ethnic minorities.

The qualitative literature provided a slightly larger number of papers with participants from minority ethnicity or low SES communities. The data highlight that physical activity interventions can be experienced differently across socioeconomic and ethnic groups. In some communities, there was a tension between time spent on oneself and prioritising the family. Findings suggested that motivation to begin exercise for those who have no or little experience can be daunting and that a personal invitation to attend can be encouraging. It was also suggested that trainers with a positive attitude who could motivate participants were particularly valued by those from communities in which taking part in physical activity activities was less familiar. Older participants from deprived areas were described as facing constraints on their access to physical activity opportunities owing to a number of factors including low income, which is likely to reduce further at retirement age; social norms that preclude the prioritisation of health promotion messages; and neighbourhood environments that feel unpleasant or unsafe.

Limitations

The most substantial limitation to the review was the lack of studies that identified their population as being about to retire or recently retired. Instead, the primary studies used age bands or average age to define populations, with few including any reference to employment/retirement characteristics, and, in those that did, this was often unclear. In view of this limitation in the primary studies, we developed an applicability rating which used these age ranges as a proxy for retirement age. Given the findings of the

initial consultation exercise (i.e. that retirement transition occurs over a period of time, rather than in a particular year), we believe that the adoption of these age bands as proxy retirement transition windows is an appropriate approach.

The adoption of an age range proxy for retirement transition enabled the inclusion of a sizeable literature with review findings based on data from a substantial number of published studies and encompassing both quantitative and qualitative evidence. The review excluded interventions targeted at clinical populations and those described as being delivered to participants who were elderly/frail/with limited mobility. Although we argue that these exclusions are valid, particularly within the context of a more general public health approach, it is possible that the review may have missed important relevant evidence and thus may have restricted its ability to comment on health or social inequalities which may be apparent and identifiable in clinical groups. In addition, the review may be limited by including only work with an abstract in English. The work was inclusive in terms of considering a range of study designs, encompassing both controlled and non-comparator studies. The body of work that we included encompassed studies that were of both higher and lower quality. We considered whether or not to use a quality criterion as a basis for rejection. However, this would have precluded analysis and reporting of a large quantity of literature and we intended to produce a comprehensive review of the area. In reporting the results, we have detailed and fully considered the quality of the studies.

We included studies that had the intention of either improving or maintaining physical activity, although this distinction tended to be unclear in the literature. Given the dearth of evidence regarding the retirement transition we were unable to explore whether or not physical activity levels were improved or maintained by interventions. The review also focused on physical activity rather than on interventions to reduce inactivity. We have commented on the few studies that used measures of sedentary behaviour as outcomes. A review specifically focusing on interventions to reduce sedentary behaviour may identify a different body of work.

We had intended to carry out a meta-analysis of the effectiveness data. The heterogeneous nature of the literature in terms of intervention types, limited number of studies with no-intervention comparator groups and variability in outcome reporting meant instead that a narrative synthesis was most appropriate. In addition, the lack of mixed-method designs and qualitative papers that described specific interventions precluded our planned meta-synthesis approach, which juxtaposes quantitative and qualitative results. Instead of using qualitative data to add further interpretation of intervention outcomes, we instead used the qualitative data to underpin our analysis of intervention content which we believe provided a useful approach to meta-synthesis across data types and aided understanding of the review findings.

Recommendations for research

- 1. Studies are needed that are carried out specifically in adults in the period immediately before or shortly after retirement. This work is needed in order to evaluate if existing interventions for older adults are most suitable and/or effective in adults who are about to retire or recently retired. Currently, it is not known whether or not the retirement transition provides a key opportunity for interventions to effect change in physical activity levels throughout older life.
- 2. Studies that are carried out in older adults should include reference to the retirement status of participants when reporting the characteristics of participants.
- 3. Future reviews may be needed to evaluate interventions in clinical groups and to explore the potential impact of these on health or social inequalities.
- 4. Future studies should include objective measures of activity and not be reliant on self-report data. Although it is recognised that the collection of daily activity levels presents challenges, technology such as pedometers is widely available which can collect objective data to supplement self-reported measures.

- 5. In addition to including measured as well as self-reported evaluation, there is a need for studies to include no-intervention rather than comparator-intervention control arms. The review found a large proportion of studies using several intervention arms rather than no-intervention control groups. There was evidence of a Hawthorne effect in some studies using no-intervention arms, and this potential bias towards underestimating the impact of interventions owing to behaviour change in the comparison group needs to be considered fully in the analysis and reporting of results.
- 6. There is currently a diverse range of outcome measures in use, including those that relate to levels of activity, levels of fitness, psychosocial elements and correlates of physical activity. If the effectiveness of different interventions is to be compared, there needs to be greater agreement among researchers regarding key measures of change. The Core Outcome Measures in Effectiveness Trials initiative¹⁹⁷ is aiming to develop agreed standardised sets of outcomes, known as a 'core outcome set', and our review supports the need for this work. There seems to be uncertainty regarding the central aim of physical activity for example, is the purpose to increase activity levels, to increase well-being, to reduce sedentary behaviour or to form part of a broader healthier lifestyle which would also include increasing social interaction and connectivity in retirement?
- 7. Future research should further consider the meaningfulness of outcome measures in use and consider inclusion of measures of sedentary behaviour in order to further investigate potential benefits and costs where increasing time for physical activity is replacing other activities (both active and sedentary).
- 8. Future research should consider the views and perceptions of the target population in the development and introduction of interventions. Although social elements were described as important (particularly for women), few studies outlined this as being a core aspect of interventions. A key theme in the qualitative data was the need for interventions to be viewed as attractive to potential participants and sensitive to sex/gender, age and culture. There was also a need also for programmes to be perceived to be enjoyable. Few interventions described these aspects as important in their design.
- 9. A large proportion of studies had been carried out with predominantly female participants. There is a gap in evidence regarding interventions for males. There was evidence that the different sexes may benefit from interventions tailored to them; for example, women enjoyed social aspects, whereas men may prefer individual programmes. Again, future interventions should explore the potential importance of tailoring interventions by sex/gender or by culture.

Implications for health care

- 1. There are currently few data available regarding the effectiveness of interventions that aim to maintain or enhance physical activity in adults around the time of retirement. It is, therefore, not possible to make conclusive recommendations beyond indicating that a range of interventions, including individual and group programmes, may be effective in this population.
- 2. Interventions that currently exist for older adults require robust evaluation in order to determine suitability for use in those around retirement transition.
- 3. Factors that may be associated with enhanced outcomes following intervention may be: inclusion of a social element; free or low cost; and being perceived as attractive to an individual. There was individual variation in preferences for type of activity, with a need to offer a range of options for individuals to select from rather than a 'one size fits all' approach.
- 4. There is currently a dearth of evidence to inform selection and implementation of interventions that may reduce differences in levels of physical activity following retirement and impact on health inequalities. Qualitative evidence suggests the importance of interventions being perceived as appropriate for sex/gender and culture. However, this aspect was examined to only a small extent in the identified literature.
- 5. There is currently uncertainty regarding the aims of physical activity and whether or not the principal intended outcomes relate to increased activity, reduced sedentary behaviour, health outcomes or enhanced well-being more broadly.

Acknowledgements

We wish to express our thanks to the members of our advisory group for their valuable expertise and input: Mrs Susan Battersby; Dr Amanda Daley; Dr Michael Hannon; Dr Myfanwy Lloyd Jones; Professor John Parker; Dr Toby Pavey; Dr Adrian Taylor. Dr Duncan Chambers provided assistance with exploring the potential for meta-analysis and the use of Harvest plots.

Contributions of authors

Susan Baxter (Research Fellow) was Principal Investigator from the seventh month to the end of the study, led the review of effectiveness in this time period and took the lead in drafting the report.

Lindsay Blank (Research Fellow) was Principal Investigator during the study development period and early phase, and led the review of effectiveness during the first 6 months.

Maxine Johnson (Research Fellow) led the review of qualitative evidence and drafted the qualitative chapter of the report.

Emma Everson-Hock (Research Fellow) was involved in writing the proposal and contributed to the effectiveness review in the early phases of the study.

Helen Buckley-Woods (Information Specialist) developed the search strategy and led the searching and identification of literature.

Elizabeth Goyder (Professor of Public Health) provided topic expertise in physical activity interventions and senior-level advisory input to study methodology.

Nick Payne (Honorary Professor of Public Health) provided senior-level advisory input to all aspects of the study.

Gail Mountain (Professor of Health Services Research) provided topic expertise in research on older adults.

Data sharing statement

This is an evidence synthesis and the data generated are largely described in the report. Further information can be obtained from the corresponding author.

References

- 1. Barnett I, Ogilvie D, Guell C. Physical activity and transitioning to retirement: a systematic review. Am J Prev Med 2012;43:329–36. http://dx.doi.org/10.1016/j.amepre.2012.05.026
- 2. Emmerson C, Heald K, Hood A. *The Changing Face of Retirement: Future Patterns Of Work, Health, Care and Income Among the Older Population*. London: Institute for Fiscal Studies; 2014.
- 3. Bélanger M, Townsend N, Foster C. Age-related differences in physical activity profiles of English adults. *Prev Med* 2011;**52**:247–9. http://dx.doi.org/10.1016/j.ypmed.2011.02.008
- 4. Demakakos P, Hamer M, Stamatakis E, Steptoe A. Low-intensity physical activity is associated with reduced risk of incident type 2 diabetes in older adults: evidence from the English Longitudinal Study of Ageing. *Diabetologia* 2010;**53**:1877–85. http://dx.doi.org/10.1007/s00125-010-1785-x
- 5. Warburton D, Nicol CW, Bredin S. Health benefits of physical activity: the evidence. *Can Med Assoc J* 2006;**174**:801–9. http://dx.doi.org/10.1503/cmaj.051351
- Stein C, Colditz G. Modifiable risk factors for cancer. Br J Cancer 2004;90:299–303. http://dx.doi.org/ 10.1038/sj.bjc.6601509
- Taylor A, Cable N, Faulkner G, Hillsdon M, Narici M, Van Der Bij A. Physical activity and older adults: a review of health benefits and the effectiveness of interventions. *J Sports Sci* 2004;22:703–25. http://dx.doi.org/10.1080/02640410410001712421
- 8. Acree LS, Longfors J, Fjeldstad AS, Fjeldstad C, Schank B, Nickel KJ, et al. Physical activity is related to quality of life in older adults. *Health Qual Life Out* 2006;**4**:37–43. http://dx.doi.org/10.1186/1477-7525-4-37
- Harris TJ, Owen CG, Victor CR, Adams R, Cook DG. What factors are associated with physical activity in older people, assessed objectively by accelerometry? Br J Sports Med 2009;43:442–50. http://dx.doi.org/10.1136/bjsm.2008.048033
- Troiano RP, Berrigan D, Dodd KW, M\u00e4sse LC, Tilert T, McDowell M. Physical activity in the United States measured by accelerometer. Med Sci Sports Exerc 2008;40:181–8. http://dx.doi.org/ 10.1249/mss.0b013e31815a51b3
- 11. Office for National Statistics. *ONS National Population Projections*. London: Office for National Statistics; 2013.
- 12. Barnett I, Guell C, Ogilvie D. The experience of physical activity and the transition to retirement: a systematic review and integrative synthesis of qualitative and quantitative evidence. *Int J Behav Nutr Phys Act* 2012;**9**:97. http://dx.doi.org/10.1186/1479-5868-9-97
- Grundy E, Sloggett A. Health inequalities in the older population: the role of personal capital, social resources and socio-economic circumstances. Soc Sci Med 2003;56:935–47. http://dx.doi.org/ 10.1016/S0277-9536(02)00093-X
- 14. Centre for Reviews and Dissemination. *Systematic Reviews CRD's Guidance for Undertaking Systematic Reviews in Healthcare*. York: Centre for Reviews and Dissemination, University of York; 2009.
- 15. Moher D, Liberati A, Tetzlaff J, Altmann D, the PRISMA Group. Preferred reporting items for systematic reviews and meta-analyses: the PRISMA guidelines. *BMJ* 2009;**339**:332–6. http://dx.doi.org/10.1136/bmj.b2535

- 16. Grant MJ, Brettle A, Long AF. *Developing a Review Question: A Spiral Approach to Literature Searching*. Poster presented at the 3rd Symposium on Systematic Reviews: Beyond the basics of systematic reviews, Oxford, July 2000.
- 17. Greenhalgh T, Peacock R. Effectiveness and efficiency of search methods in systematic reviews of complex evidence: audit of primary sources. *BMJ* 2005;**331**:1064. http://dx.doi.org/10.1136/bmj.38636.593461.68
- 18. Papaioannou D, Sutton A, Carroll C, Booth A, Wong R. Literature searching for social science systematic reviews: consideration of a range of search techniques. *Health Info Libr J* 2010;**27**:114–22. http://dx.doi.org/10.1111/j.1471-1842.2009.00863.x
- 19. World Health Organization. *Physical Activity, Fact Sheet Number 385 January 2015*. URL: www.who.int/mediacentre/factsheets/fs385/en/ (accessed 25 March 2015).
- 20. Organisation for Economic Co-operation and Development (OECD). *Pensions at a Glance: OECD and G20 Indicators*. OECD Publishing, 2013. URL: http://dx.doi.org/10.1787/pension_glance-2013-en (accessed 25 March 2015).
- 21. Cochrane Collaboration. Cochrane Handbook for Systematic Reviews of Interventions, Cochrane Collaboration, Version 5.1.0 March 2011. URL: www.cochrane-handbook.org (accessed 4 September 2012).
- 22. Critical Appraisal Skills Programme (CASP). *CASP Qualitative Checklist*. CASP UK; 2013. URL: http://media.wix.com/ugd/dded87_951541699e9edc71ce66c9bac4734c69.pdf (accessed 4 September 2012).
- 23. Ogilvie D, Fayter D, Petticrew M, Sowden A, Thomas S, Whitehead M, *et al.* The harvest plot: A method for synthesising evidence about the differential effects of interventions. *BMC Med Res Methodol* 2008;**8**:8. http://dx.doi.org/10.1186/1471-2288-8-8
- 24. Thomas J, Harden A. Methods for the thematic synthesis of qualitative research in systematic reviews. *BMC Med Res Methodol* 2008;**8**:45. http://dx.doi.org/10.1186/1471-2288-8-45
- 25. Oliver S, Harden A, Rees R, Shepherd J, Brunton G, Garcia J, *et al.* An emerging framework for including different types of evidence in systematic reviews for public policy. *Evaluation* 2005;**11**:428–46. http://dx.doi.org/10.1177/1356389005059383
- Thomas J, Harden A, Oakley A, Oliver S, Sutcliffe K, Rees R, et al. Integrating qualitative research with trials in systematic reviews. BMJ 2004;328:1010–12. http://dx.doi.org/10.1136/ bmj.328.7446.1010
- 27. Ackermann RT, Deyo RA, LoGerfo JP. Prompting primary providers to increase community exercise referrals for older adults: a randomized trial. *J Am Geriatr Soc* 2005;**53**:283–9. http://dx.doi.org/10.1111/j.1532-5415.2005.53115.x
- 28. Armit CM, Brown WJ, Ritchie CB, Trost SG. Promoting physical activity to older adults: a preliminary evaluation of three general practice-based strategies. *J Sci Med Sport* 2005;**8**:446–50. http://dx.doi.org/10.1016/S1440-2440(05)80060-X
- 29. Burman MP, Giacobbi PR, Dzierzewski JM, Morgan A, Aiken CS, McCrae BL, et al. Peer volunteers improve long-term maintenance of physical activity with older adults: a randomized controlled trial. *J Phys Act Health* 2011;**8**:S257–S266.
- 30. Burke L, Lee AH, Jancey J, Xiang L, Kerr DA, Howat PA, *et al.* Physical activity and nutrition behavioural outcomes of a home-based intervention program for seniors: a randomized controlled trial. *Int J Behav Nutr Phys Act* 2013;**10**:14. http://dx.doi.org/10.1186/1479-5868-10-14

- 31. Caperchione C, Mummery K. The utilisation of group process strategies as an intervention tool for the promotion of health-related physical activity in older adults. *Act Adapt Aging* 2006;**30**:29–45. http://dx.doi.org/10.1300/j016v30n04_03
- 32. Castro CM, King AC, Brassington GS. Telephone versus mail interventions for maintenance of physical activity in older adults. *Health Psychol* 2001;**20**:438. http://dx.doi.org/10.1037/0278-6133.20.6.438
- 33. Coronini-Cronberg S, Millett C, Laverty AA, Webb E. The impact of a free older persons' bus pass on active travel and regular walking in England. *Am J Public Health* 2012;**102**:2141–8. http://dx.doi.org/10.2105/AJPH.2012.300946
- 34. Costanzo C, Walker SN. Incorporating self-efficacy and interpersonal support in an intervention to increase physical activity in older women. *Women Health* 2008;**47**:91–108. http://dx.doi.org/10.1080/03630240802100747
- 35. Cox KL, Burke V, Beilin LJ, Derbyshire AJ, Grove JR, Blanksby BA, et al. Short and long-term adherence to swimming and walking programs in older women the Sedentary Women Exercise Adherence Trial (SWEAT 2). *Prev Med* 2008;**46**:511–17. http://dx.doi.org/10.1016/j.ypmed.2008.01.010
- 36. Croteau KA, Suresh V, Farnham E. Efficacy of using physical activity mentors to increase the daily steps of older adults in the primary care setting: a pilot study. *J Aging Phys Act* 2014;**22**:16–24. http://dx.doi.org/10.1123/JAPA.2012-0120
- 37. de Jong J, Lemmink KA, Stevens M, de Greef MH, Rispens P, King AC, *et al.* Six-month effects of the Groningen active living model (GALM) on physical activity, health and fitness outcomes in sedentary and underactive older adults aged 55–65. *Patient Educ Couns* 2006;**62**:132–41. http://dx.doi.org/10.1016/j.pec.2005.06.017
- 38. de Jong J, Lemmink KA, King AC, Huisman M, Stevens M. Twelve-month effects of the Groningen active living model (GALM) on physical activity, health and fitness outcomes in sedentary and underactive older adults aged 55–65. *Patient Educ Couns* 2007;**66**:167–76. http://dx.doi.org/10.1016/j.pec.2006.11.008
- 39. Dorgo SG, King AC, Brickey GD. The application of peer mentoring to improve fitness in older adults. *J Aging Phys Act* 2009;**17**:344–61.
- 40. Elley CR, Kerse N, Arroll B, Robinson E. Effectiveness of counselling patients on physical activity in general practice: cluster randomised controlled trial. *BMJ* 2003;**326**:793. http://dx.doi.org/10.1136/bmj.326.7393.793
- Finkelstein EA, Brown DS, Brown DR, Buchner DM. A randomized study of financial incentives to increase physical activity among sedentary older adults. *Prev Med* 2008;47:182–7. http://dx.doi.org/10.1016/j.ypmed.2008.05.002
- 42. Fries JF, Bloch DA, Harrington H, Richardson N, Beck R. Two year results of a randomized controlled trial of a health promotion program in a retiree population: the Bank of America study. *Am J Med* 1993;**94**:455–62. http://dx.doi.org/10.1016/0002-9343(93)90078-4
- 43. Fries JF, Tilton-Fries S, Percell CL, Harrington H. Health Risk Changes with a low-cost individual health promotion program: effects at up to 30 months. *Am J Health Promotion* 1993;**6**:363–71.
- 44. Fujita KR, Nagatomi A, Hozawa T, Ohkubo K, Sato Y, Anzai C, et al. Effects of exercise training on physical activity in older people: a randomized controlled trial. *J Epidemiol* 2003;**13**:120–6. http://dx.doi.org/10.2188/jea.13.120
- 45. Goldstein MG, Pinto BM, Marcus BM, Lynn H, Jette AM, Rakowski W, *et al.* Physician-based physical activity counseling for middle-aged and older adults: a randomized trial. *Ann Behav Med* 1999;**21**:40–7. http://dx.doi.org/10.1007/BF02895032

- 46. Hageman PA, Walker SN, Pullen CH. Tailored versus standard internet-delivered interventions to promote physical activity in older women. *J Geriatr Phys Ther* 2005;**28**:28–33. http://dx.doi.org/10.1519/00139143-200504000-00005
- 47. Halbert JA, Silagy CA, Finucane PM, Withers RT, Hamdorf PA. Physical activity and cardiovascular risk factors: effect of advice from an exercise specialist in Australian general practice. *Med J Austral* 2000;**173**:84–7.
- 48. Hamdorf PA, Withers RT, Penhall RK, Haslam MV. Physical training effects on the fitness and habitual activity patterns of elderly women. *Arch Phys Med Rehabil* 1992;**73**:603–8.
- 49. Hamdorf PA, Withers RT, Penhall RK, Plummer JL. A follow-up study on the effects of training on the fitness and habitual activity patterns of 60-to 70-year-old women. *Arch Phys Med Rehabil* 1993;**74**:473. http://dx.doi.org/10.1016/0003-9993(93)90108-M
- 50. Hekler EB, Castro CM, Buman MP, King AC. The CHOICE study: a 'taste-test' of utilitarian vs. leisure walking among older adults. *Health Psychol* 2012;**31**:126–9. http://dx.doi.org/10.1037/a0025567
- 51. Hooker SP, Seavey W, Weidmer CE, Harvey DJ, Stewart AL, Gillis DE, et al. The California active aging community grant program: translating science into practice to promote physical activity in older adults. *Ann Behav Med* 2005;**29**:155–65. http://dx.doi.org/10.1207/s15324796abm2903_1
- 52. Hughes SL, Seymour RB, Campbell RT, Whitelaw N, Bazzarre T. Best-practice physical activity programs for older adults: findings from the national impact study. *Am J Public Health* 2009;**99**:362–8. http://dx.doi.org/10.2105/AJPH.2007.131466
- 53. Irvine AB, Gelatt VA, Seeley JR, Macfarlane P, Gau JM. Web-based intervention to promote physical activity by sedentary older adults: randomized controlled trial. *J Med Internet Res* 2013;**15**:e19. http://dx.doi.org/10.2196/jmir.2158
- 54. Kamada MJ, Kitayuguchi J, Inoue S, Ishikawa Y, Nishiuchi H, Okada S, *et al.* A community-wide campaign to promote physical activity in middle-aged and elderly people: a cluster randomized controlled trial. *Int J Behav Nutr Phys Act* 2013;**10**:44. http://dx.doi.org/10.1186/1479-5868-10-44
- 55. King AC, Friedman R, Marcus B, Castro C, Forsyth L, Napolitano M, *et al.* Harnessing motivational forces in the promotion of physical activity: the Community Health Advice by Telephone (CHAT) project. *Health Educ Res* 2002;**17**:627–36. http://dx.doi.org/10.1093/her/17.5.627
- 56. King AC, Pruitt LA, Phillips W, Oka R, Rodenburg A, Haskell WL. Comparative effects of two physical activity programs on measured and perceived physical functioning and other health-related quality of life outcomes in older adults. *J Gerontol A Biol Sci Med Sci* 2000;**55**:M74–M83. http://dx.doi.org/10.1093/gerona/55.2.M74
- 57. King AC, Friedman R, Marcus M, Castro C, Napolitano M, Ahn D, *et al.* Ongoing physical activity advice by humans versus computers: the community health advice by telephone (CHAT) trial. *Health Psychol* 2007;**26**:718. http://dx.doi.org/10.1037/0278-6133.26.6.718
- 58. Koizumi D, Rogers NL, Rogers ME, Islam MM, Kusunoki M, Takeshima N. Efficacy of an accelerometer-guided physical activity intervention in community-dwelling older women. *J Phys Act Health* 2009;**6**:467–74.
- 59. Lawton BA, Rose SB, Elley CR, Dowell AC, Fenton F, Moyes SA, *et al.* Exercise on prescription for women aged 40–74 recruited through primary care: two year randomised controlled trial. *BMJ* 2008:**337**:a2509. http://dx.doi.org/10.1136/bmj.a2509
- 60. Marcus B, Goldstein M, Jette J, Simkin-Silverman L, Pinto B, Milan FB, et al. Training physicians to conduct physical activity counselling. *Prev Med* 1997;**26**:382–8. http://dx.doi.org/10.1006/pmed.1997.0158

- 61. Martinson BC, Sherwood NE, Crain AL, Hayes MG, King AC, Pronk NP, et al. Maintaining physical activity among older adults: 24-month outcomes of the keep active Minnesota randomized controlled trial. *Prev Med* 2010;**51**:37–44. http://dx.doi.org/10.1016/j.ypmed.2010.04.002
- 62. Martinson BC, Crain AL, Sherwood NE, Hayes M, Pronk NP, O'Connor PJ. Maintaining physical activity among older adults: six month outcomes of the keep active Minnesota randomized controlled trial. *Prev Med* 2008;**46**:111–19. http://dx.doi.org/10.1016/j.ypmed.2007.08.007
- 63. Opdenacker J, Delecluse C, Boen F. A 2-year follow-up of a lifestyle physical activity versus a structured exercise intervention in older adults. *J Am Geriatr Soc* 2011;**59**:1602–11. http://dx.doi.org/10.1111/j.1532-5415.2011.03551.x
- 64. Opdenacker J, Boen F, Coorevits N, Delecluse C. Effectiveness of a lifestyle intervention and a structured exercise intervention in older adults. *Prev Med* 2008;**46**:518–24. http://dx.doi.org/10.1016/j.ypmed.2008.02.017
- 65. Pasalich M, Lee AH, Jancey J, Burke L, Howat P. Sustainability of a physical activity and nutrition program for seniors. *J Nutr Health Aging* 2013;**17**:486–91. http://dx.doi.org/10.1007/s12603-012-0433-1
- Peels DA, van Stralen M, Bolman C, Golsteijn RH, de Vries H, Mudde AN, et al. Development of web-based computer-tailored advice to promote physical activity among people older than 50 years. J Med Internet Res 2012; 14:e39. http://dx.doi.org/10.2196/jmir.1742
- 67. Peels DA, Bolman C, Golsteijn RHJ, de Vries H, Mudde AN, van Stralen MM, *et al.* Differences in reach and attrition between web-based and print-delivered tailored interventions among adults over 50 years of age: clustered randomized trial. *J Med Internet Res* 2012;**14**:146–58. http://dx.doi.org/10.2196/jmir.2229
- 68. Peels DA, Bolman C, Golsteijn RHJ, de Vries H, Mudde AN, van Stralen MM, *et al.* Long-term efficacy of a printed or a web-based tailored physical activity intervention among older adults. *Int J Behav Nutr Phys Act* 2013;**10**:104. http://dx.doi.org/10.1186/1479-5868-10-104
- 69. Pereira MA, Kriska AM, Day RD, Cauley JA, LaPorte RE, Kuller LH. A randomized walking trial in postmenopausal women: effects on physical activity and health 10 years later. *Arch Intern Med* 1998;**158**:1695–701. http://dx.doi.org/10.1001/archinte.158.15.1695
- 70. Petrella RJ, Lattanzio CN, Shapiro S, Overend T. Improving aerobic fitness in older adults: effects of a physician-based exercise counseling and prescription program. *Can Fam Physician* 2010;**56**:e191–e200.
- Pinto BM, Goldstein MG, Ashba J, Sciamanna CN, Jette A. Randomized controlled trial of physical activity counseling for older primary care patients. *Am J Prev Med* 2005;**29**:247–55. http://dx.doi.org/10.1016/j.amepre.2005.06.016
- 72. Prabu D, Buckworth J, Pennell ML, Katz ML, DeGraffinreid CR, Paskett ED. A walking intervention for postmenopausal women using mobile phones and Interactive Voice Response. *J Telemed Telecare* 2012;**18**:20–5. http://dx.doi.org/10.1258/jtt.2011.110311
- 73. Purath J, Keller CS, McPherson S, Ainsworth B, Purath J, Keller CS, *et al.* A randomized controlled trial of an office-based physical activity and physical fitness intervention for older adults. *Geriatr Nurs* 2013;**34**:204–11. http://dx.doi.org/10.1016/j.gerinurse.2013.02.012
- 74. Rowland L, Dickinson EJ, Newman P, Ford D, Ebrahim S. Look after your heart programme: impact on health status, exercise knowledge, attitudes, and behaviour of retired women in England. *J Epidemiol Comm Health* 1994;**48**:123–8. http://dx.doi.org/10.1136/jech.48.2.123
- 75. Sawchuk CN, Charles S, Wen Y, Goldberg J, Forquera R, Roy-Byrne P, *et al.* A randomized trial to increase physical activity among native elders. *Prev Med* 2008;**47**:89–94. http://dx.doi.org/10.1016/j.ypmed.2008.03.011

- 76. Stevens W, Hillsdon M, Thorogood M, McArdle D. Cost-effectiveness of a primary care based physical activity intervention in 45–74 year old men and women: a randomised controlled trial. *Br J Sports Med* 1998;**32**:236–41. http://dx.doi.org/10.1136/bjsm.32.3.236
- 77. Strath SJ, Swartz AM, Parker SJ, Miller NE, Grimm EK, Cashin SE. A pilot randomized controlled trial evaluating motivationally matched pedometer feedback to increase physical activity behavior in older adults. *J Phys Act Health* 2011;**8**:S267–S274.
- 78. van Keulen HM, Mesters I, Ausems M, Van Breukelen G, Campbell M, Resnicow K, et al. Tailored print communication and telephone motivational interviewing are equally successful in improving multiple lifestyle behaviors in a randomized controlled trial. *Ann Behav Med* 2011;**41**:104–18. http://dx.doi.org/10.1007/s12160-010-9231-3
- 79. van Stralen M, de Vries H, Mudde AN, Bolman C, Lechner L. Efficacy of two tailored interventions promoting physical activity in older adults. *Am J Prev Med* 2009;**37**:405–17. http://dx.doi.org/10.1016/j.amepre.2009.07.009
- 80. van Stralen M, de Vries H, Bolman C, Mudde AN, Lechner L. Exploring the efficacy and moderators of two computer-tailored physical activity interventions for older adults: a randomized controlled trial. *Ann Behav Med* 2010;**39**:139–50. http://dx.doi.org/10.1007/s12160-010-9166-8
- 81. van Stralen M, de Vries H, Mudde AN, Bolma C, Lechner L. The long-term efficacy of two computer-tailored physical activity interventions for older adults: main effects and mediators. *Health Psychol* 2011;**30**:442–52. http://dx.doi.org/10.1037/a0023579
- 82. van Stralen M, de Vries H, Mudde AN, Bolman C, Lechner L. The working mechanisms of an environmentally tailored physical activity intervention for older adults: a randomized controlled trial. *Int J Behav Nutr Phys Act* 2009;**6**:83. http://dx.doi.org/10.1186/1479-5868-6-83
- 83. Walker SN, Pullen CH, Boeckner L, Hageman PA, Hertzog M, Oberdorfer MK, et al. Clinical trial of tailored activity and eating newsletters with older rural women. *Nurs Res* 2009;**58**:74–85. http://dx.doi.org/10.1097/NNR.0b013e31818fcee1
- 84. Walker SN, Pullen CH, Hageman PA, Boeckner LS, Hertzog M, Oberdorfer MK, *et al.* Maintenance of activity and eating change after a clinical trial of tailored newsletters with older rural women. *Nurs Res* 2010;**59**:311–21. http://dx.doi.org/10.1097/NNR.0b013e3181ed6695
- 85. Werkman A, Hulshof PJ, Stafleu A, Kremers SP, Kok FJ, Schouten EG, et al. Effect of an individually tailored one-year energy balance programme on body weight, body composition and lifestyle in recent retirees: a cluster randomised controlled trial. BMC Pub Health 2010;**10**:110. http://dx.doi.org/10.1186/1471-2458-10-110
- 86. Wijsman CA, Westendorp RG, Verhagen EA, Catt M, Slagboom PE, de Craen AJ, et al. Effects of a web-based intervention on physical activity and metabolism in older adults: randomized controlled trial. *J Med Internet Res* 2013;**15**:e233: http://dx.doi.org/10.2196/jmir.2843
- 87. Wilcox S, Dowda M, Leviton LC, Bartlett-Prescott J, Bazzarre T, Campbell-Voytal K, *et al.* Active for life final results from the translation of two physical activity programs. *Am J Prev Med* 2008;**35**:340–51. http://dx.doi.org/10.1016/j.amepre.2008.07.001
- 88. Wilcox S, Dowda M, Wegley S, Ory MG. Maintenance of change in the active-for-life initiative. *Am J Prev Med* 2009;**37**:501–4. http://dx.doi.org/10.1016/j.amepre.2009.07.016
- 89. Wilcox S, Dowda M, Dunn A, Ory MG, Rheaume C, King AC. Predictors of increased physical activity in the active for life program. *Prev Chronic Dis* 2009;**6**:A25.
- Wilcox S, Dowda M, Griffin SF, Rheaume C, Ory MG, Leviton L, et al. Results of the first year of active for life: translation of 2 evidence-based physical activity programs for older adults into community settings. Am J Public Health 2006;96:1201–9. http://dx.doi.org/10.2105/ AJPH.2005.074690

- 91. Anderson KJ, Pullen CH. Physical activity with spiritual strategies intervention. *Res Gerentol Nurs* 2013;**6**:11–21. http://dx.doi.org/10.3928/19404921-20121203-01
- 92. Age UK. Fit as a Fiddle. Final Evaluation Report. London: Age UK; 2012.
- 93. Bickmore TW, Silliman RA, Nelson K, Cheng DM, Winter M, Henault L, *et al.* A randomized controlled trial of an automated exercise coach for older adults. *J Am Geriatr Soc* 2013;**61**:1676–83. http://dx.doi.org/10.1111/jgs.12449
- 94. Borschmann K, Moore K, Russell M, Ledgerwood K, Renehan E, Lin X, et al. Overcoming barriers to physical activity among culturally and linguistically diverse older adults: a randomised controlled trial. *Australas J Ageing* 2010;**29**:77–80. http://dx.doi.org/10.1111/j.1741-6612.2009.00390.x
- 95. Brassington GS, Atienza A, Perczck RE, DiLorenzo TN, King AC. Intervention-related cognitive versus social mediators of exercise adherence in the elderly. *Am J Prev Med* 2002;**23**:80–6. http://dx.doi.org/10.1016/S0749-3797(02)00477-4
- Brawley LR, Rejeski WJ, Lutes L. A group-mediated cognitive-behavioral intervention for increasing adherence to physical activity in older adults. *J Appl Biobehav Res* 2000;**5**:47–65. http://dx.doi.org/10.1111/j.1751-9861.2000.tb00063.x
- Croteau KA, Richeson NE, Farmer BC, Jones DB. Effect of a pedometer-based intervention on daily step counts of community-dwelling older adults. Res Q Exerc Sport 2007;78:401–6. http://dx.doi.org/10.1080/02701367.2007.10599439
- de Vreede PL, van Meeteren NL, Samson MM, Wittink HM, Duursma SA, Verhaar HJ. The effect of functional tasks exercise and resistance exercise on health-related quality of life and physical activity – a randomised controlled trial. *Gerontology* 2007;53:12–20. http://dx.doi.org/ 10.1159/000095387
- 99. Duru OK, Sarkisian CA, Leng M, Mangione CM. Sisters in motion: a randomized controlled trial of a faith-based physical activity intervention. *J Am Geriatr Soc* 2010;**58**:1863–9. http://dx.doi.org/10.1111/j.1532-5415.2010.03082.x
- 100. Elder JP, Williams SJ, Drew JA, Wright BL, Boulan TE. Longitudinal effects of preventive services on health behaviors among an elderly cohort. *Am J Prev Med* 1994;**11**:354–9.
- 101. Iliffe S, Kendrick D, Morris R, Masud T, Gage H, Skelton D, et al. Multicentre cluster randomised trial comparing a community group exercise programme and home-based exercise with usual care for people aged 65 years and over in primary care. Health Technol Assess 2014;18(49). http://dx.doi.org/10.3310/hta18490
- 102. Jancey JM, Lee AH, Howat PA, Clarke A, Wang K, Shilton T. The effectiveness of a physical activity intervention for seniors. *Am J Health Promot* 2008;**22**:318–21. http://dx.doi.org/10.4278/ajhp.22.5.318
- 103. Kerse N, Elley CR, Robinson E, Arroll B. Is physical activity counseling effective for older people? A cluster randomized, controlled trial in primary care. *J Am Geriatr Soc* 2005;**53**:1951–6. http://dx.doi.org/10.1111/j.1532-5415.2005.00466.x
- 104. Kerse NM, Flicker L, Jolley D, Arroll B, Young D. Improving the health behaviours of elderly people: randomised controlled trial of a general practice education programme. *BMJ* 1999;**319**:683–7. http://dx.doi.org/10.1136/bmj.319.7211.683
- 105. Kim BH, Glanz K. Text messaging to motivate walking in older African Americans: a randomized controlled trial. *Am J Prev Med* 2013;**44**:71–5. http://dx.doi.org/10.1016/j.amepre.2012.09.050
- 106. Kim BH, Newton RA, Sachs ML, Giacobbi PR, Glutting JJ. The effect of guided relaxation and exercise imagery on self-reported leisure-time exercise behaviors in older adults. *J Aging Phys Act* 2011;**19**:137–46.

- 107. Kolt GS, Oliver M, Schofield GM, Kerse N, Garrett N, Latham NK. An overview and process evaluation of TeleWalk: a telephone-based counseling intervention to encourage walking in older adults. *Health Promot Int* 2006;**21**:201–8. http://dx.doi.org/10.1093/heapro/dal015
- 108. Marki A, Bauer GB, Angst F, Nigg CR, Gillmann G, Gehring TM. Systematic counselling by general practitioners for promoting physical activity in elderly patients: a feasibility study. *Swiss Med Wkly* 2006;**136**:482–8.
- 109. Marki A, Bauer GB, Angst F, Nigg CR, Gillmann G, Gehring TM. Transtheoretical model-based exercise counselling for older adults in Switzerland: quantitative results over a 1-year period. *Soz Praventiv Med* 2006;**51**:273–80. http://dx.doi.org/10.1007/s00038-006-5065-y
- 110. Mutrie N, Doolin O, Fitzsimons CF, Grant PM, Granat M, Grealy M. Increasing older adults' walking through primary care: results of a pilot randomized controlled trial. Fam Pract 2012;29:633–42. http://dx.doi.org/10.1093/fampra/cms038
- 111. Pelssers J, Delecluse C, Opdenacker J, Kennis E, van Roie E, Boen F. 'Every step counts!' Effects of a structured walking intervention in a community-based senior organization. *J Aging Phys Act* 2013;**21**:167–85.
- 112. Pfeiffer BA, Clay SW, Conatser RR. A green prescription study: does written exercise prescribed by a physician result in increased physical activity among older adults? *J Aging Health* 2001;**13**:527–38. http://dx.doi.org/10.1177/089826430101300405
- 113. Solberg PA, Halvari H, Ommundsen Y, Hopkins WG. A 1-year follow-up on effects of exercise programs on well-being in older adults. *J Aging Phys Act* 2014;**22**:52–64. http://dx.doi.org/10.1123/JAPA.2012-0181
- 114. Stewart AL, Verboncoeur CJ, McLellan BY, Gillis DE, Rush S, Mills KM, et al. Physical activity outcomes of CHAMPS II: A physical activity promotion program for older adults. *J Gerontol A Biol Sci Med Sci* 2001;**56**:M465–M470. http://dx.doi.org/10.1093/gerona/56.8.M465
- 115. Tan EJ, Xue QL, Li T, Carlson MC, Fried LP. Volunteering: a physical activity intervention for older adults the experience corps (r) program in Baltimore. J Urban Health 2006;83:954–69. http://dx.doi.org/10.1007/s11524-006-9060-7
- 116. Yamauchi T, Islam MM, Koizumi D, Rogers ME, Rogers NL, Takeshima N. Effect of home-based well-rounded exercise in community-dwelling older adults. *J Sports Sci Med* 2005;**4**:563–71.
- 117. Kolt GS, Schofield GM, Kerse N, Garrett N, Oliver M. Effect of telephone counseling on physical activity for low-active older people in primary care: a randomized, controlled trial. *J Am Geriatr Soc* 2007;**55**:986–92. http://dx.doi.org/10.1111/j.1532-5415.2007.01203.x
- 118. Kolt GS, Schofield GM, Kerse N, Garrett N, Ashton T, Patel A. Healthy Steps trial: pedometer-based advice and physical activity for low-active older adults. *Ann Fam Med* 2012;**10**:206–12. http://dx.doi.org/10.1370/afm.1345
- 119. Lee RL, King AC. Discretionary time among older adults: how do physical activity promotion interventions affect sedentary and active behaviors? *Ann Behav Med* 2003;**25**:112–19. http://dx.doi.org/10.1207/S15324796ABM2502_07
- 120. Resnick B, Luisi D, Vogel A. Testing the senior exercise self-efficacy project (SESEP) for use with urban dwelling minority older adults. *Pub Health Nurs* 2008;**25**:221–34. http://dx.doi.org/10.1111/j.1525-1446.2008.00699.x
- 121. Ammann R, Vandelanotte C, de Vries H, Mummery WK. Can a website-delivered computer-tailored physical activity intervention be acceptable, usable, and effective for older people? Health Ed Behav 2013;40:160–70. http://dx.doi.org/10.1177/1090198112461791

- 122. Ferney SL, Marshall AL, Eaki EG, Owen N. Randomized trial of a neighborhood environment-focused physical activity website intervention. *Prev Med* 2009;**48**:144–50. http://dx.doi.org/10.1016/j.ypmed.2008.10.022
- 123. Lamb SE, Bartlett HP, Ashley A, Bird W. Can lay-led walking programmes increase physical activity in middle aged adults? A randomised controlled trial. *J Epidemiol Comm Health* 2002;**56**:246–52. http://dx.doi.org/10.1136/jech.56.4.246
- McAuley E, Kerry S, Courneya KS, Rudolph DL, Lox CL. Enhancing exercise adherence in middle-aged males and females. *Prev Med* 1994;23:498–506. http://dx.doi.org/10.1006/ pmed.1994.1068
- 125. Marshall AL, Booth ML, Bauman AE. Promoting physical activity in Australian general practices: a randomised trial of health promotion advice versus hypertension management. *Pat Educ Counsel* 2005;**56**:283–90. http://dx.doi.org/10.1016/j.pec.2004.03.002
- 126. Sheeran P, Harris P, Vaughan J, Oettingen G, Gollwitzer PM. Gone exercising: mental contrasting promotes physical activity among overweight, middle-aged, low-SES fishermen. *Health Psychol* 2013;**32**:802–9. http://dx.doi.org/10.1037/a0029293
- 127. Costanzo C, Walker SN, Yates BC, McCabe B, Berg K. Physical activity counseling for older women. Western J Nurs Res 2006;**28**:786–801. http://dx.doi.org/10.1177/0193945906289495
- 128. Hughes S, Seymour R, Campbell R, Shaw J, Fabiyi C, Sokas R. Comparison of two health-promotion programs for older workers. *Am J Pub Health* 2011;**101**:883–90. http://dx.doi.org/10.2105/AJPH.2010.300082
- 129. Pfister PB, Niedermann K, Sidelnikov E, Bischoff-Ferrari HA. Active over 45: a step-up jogging programme for inactive female hospital staff members aged 45+. *Eur J Pub Health* 2013;**23**:817–22. http://dx.doi.org/10.1093/eurpub/ckt027
- 130. Arkenford Ltd. *Understanding Participation in Sport: What Determines Sports Participation Among Recently Retired People?* London: Sport England; 2006.
- 131. Finch H. *Physical Activity 'At Our Age': Qualitative Research Among People Over the Age of 50.* London: Health Education Authority; 1997.
- 132. Barnett I, Guell C, Ogilvie D. How do couples influence each other's physical activity behaviours in retirement? An exploratory qualitative study. *BMC Pub Health* 2013;**13**:1197. http://dx.doi.org/10.1186/1471-2458-13-1197
- 133. Beck F, Gillison F, Standage M. A theoretical investigation of the development of physical activity habits in retirement. *Br J Health Psychol* 2010;**15**:663–79. http://dx.doi.org/10.1348/135910709X479096
- 134. Barnes H, Lakey J, Parry J. Forging a New Future: the Experiences and Expectations of People Leaving Paid Work Over 50. Bristol: Policy Press; 2002.
- 135. Evans AB, Sleap M. 'You feel like people are looking at you and laughing': Older adult's perceptions of aquatic physical activity. *J Aging Stud* 2012;**26**:515–26. http://dx.doi.org/10.1016/j.jaging.2012.07.004
- 136. Hardcastle S, Taylor A. Looking for more than weight loss and fitness gain: psychological dimensions among older women in a primary-care exercise referral program. *J Aging Phys Act* 2001;**9**:313–28.
- 137. Hardcastle S, Taylor AH. Finding an exercise identity in an older body: 'It's redefining yourself and working out who you are'. *Psychol Sport Exercise* 2005;**6**:173–88. http://dx.doi.org/10.1016/j.psychsport.2003.12.002

- 138. Stathi A, McKenna J, Fox KR, Stathi A, McKenna J, Fox KR. The experiences of older people participating in exercise referral schemes. *J R Soc Promot Health* 2004;**124**:18–23. http://dx.doi.org/10.1177/146642400312400108
- 139. Moore GF, Moore L, Murphy S. Facilitating adherence to physical activity: exercise professionals' experiences of the national exercise referral scheme in Wales: a qualitative study. *BMC Pub Health* 2011;**11**:935. http://dx.doi.org/10.1186/1471-2458-11-935
- 140. Paulson S. How various 'cultures of fitness' shape subjective experiences of growing older. *Ageing Soc* 2005;**25**:229–44. http://dx.doi.org/10.1017/S0144686X04002971
- 141. Cooper L, Thomas H. Growing old gracefully: social dance in the third age. *Ageing Soc* 2002;**22**:689–708. http://dx.doi.org/10.1017/S0144686X02008929
- 142. Stead M, Wimbush E, Eadie D, Teer P. A qualitative study of older people's perceptions of ageing and exercise: the implications for health promotion. *Health Educ J* 1997;**56**:3–16. http://dx.doi.org/10.1177/001789699705600102
- 143. Horne M, Skelton D, Speed S, Todd C. The influence of primary health care professionals in encouraging exercise and physical activity uptake among white and south Asian older adults: experiences of young older adults *Pat Educ Counsel* 2010;**78**:97–103. http://dx.doi.org/10.1016/j.pec.2009.04.004
- 144. Horne M, Skelton DA, Speed S, Todd C. Attitudes and beliefs to the uptake and maintenance of physical activity among community-dwelling south Asians aged 60–70 years: a qualitative study. *Pub Health* 2012;**126**:417–23. http://dx.doi.org/10.1016/j.puhe.2012.02.002
- 145. Liechty T, Yarnal C, Kerstetter D. 'I want to do everything!': leisure innovation among retirement-age women. *Leisure Studies* 2012;**31**:389–408. http://dx.doi.org/10.1080/02614367.2011.573571
- 146. Kleiber DA, Nimrod G. 'I can't be very sad': constraint and adaptation in the leisure of a 'learning in retirement' group. *Leisure Studies* 2009;**28**:67–83. http://dx.doi.org/10.1080/02614360802260820
- 147. Gibson H, Ashton-Schaeffer C, Green J, Corbin J. Leisure and retirement: women's stories. Loisir Soc-Soc Leis 2002;**25**:257–84. http://dx.doi.org/10.1080/07053436.2002.10707589
- 148. Gibson H, Ashton-Schaeffer C, Green J, Autry C. Leisure in the lives of retirement-aged women: Conversations about leisure and life. *Leisure* 2003;**28**:203–30. http://dx.doi.org/10.1080/14927713.2003.9651313
- 149. Scanlon-Mogel J, Roberto K. Older adults' beliefs about physical activity and exercise: life course influences and transitions. *Qual Ageing Older Adults* 2004;**5**:33–44. http://dx.doi.org/10.1108/14717794200400017
- 150. Liechty T, Genoe MR. Older men's perceptions of leisure and aging. *Leisure Sci* 2013;**35**:438–54. http://dx.doi.org/10.1080/01490400.2013.831287
- 151. Duncan HH. An emergent theoretical model for interventions encouraging physical activity (mall walking) among older adults. *J App Gerontol* 1994;**14**:64–77. http://dx.doi.org/10.1177/073346489501400105
- 152. Duncan HH, Travis SS, McAuley WJ. The meaning of and motivation for mall walking among older adults. *Act Adapt Aging* 1995;**19**:37–52. http://dx.doi.org/10.1300/j016v19n01_03
- 153. Khoury-Murphy M and Murphy MD. Southern (bar) belles: the cultural problematics of implementing a weight training program among older Southern women. *Play Culture* 2014;**5**:409–19.
- 154. Fournier SM, Fine GA. Jumping grannies: exercise as a buffer against becoming 'old'. *Play Culture* 1990;**3**:337–42.

- 155. Langley D, Knight S. Continuity in sport participation as an adaptive strategy in the ageing process: a lifespan narrative. *J Aging Phys Activ* 1999;**7**:32–54.
- 156. Berg JA, Cromwell SL, Arnett M. Physical activity: perspectives of Mexican American and Anglo American midlife women. *Health Care Women Int* 2002;**23**:894–904. http://dx.doi.org/10.1080/07399330290112399
- 157. Liechty T, Yarnal CM. The role of body image in older women's leisure. J Leisure Res 2010;42:443–67.
- 158. Wilcox S, Oberrecht L, Bopp M, Kammermann SK, McElmurray CT. A qualitative study of exercise in older African American and white women in rural South Carolina: perceptions, barriers, and motivations. J Women Aging 2005;17:37–53. http://dx.doi.org/10.1300/J074v17n01_04
- 159. Henderson KA, Ainsworth BE. Enablers and constraints to walking for older African American and American Indian women: the cultural activity participation study. *Res Q Exercise Sport* 2000;**71**:313–21. http://dx.doi.org/10.1080/02701367.2000.10608914
- Juarbe T, Turok XP, Perez-Stable EJ. Perceived benefits and barriers to physical activity among older Latina women. Western J Nurs Res 2002;24:868–86. http://dx.doi.org/10.1177/ 019394502237699
- 161. Kluge MA. Understanding the essence of a physically active lifestyle: a phenomenological study of women 65 and older. *J Aging Phys Activ* 2002;**10**:4–27.
- 162. Lavizzo-Mourey R, Cox C, Strumpf N, Edwards WF, Lavizzo-Mourey R, Stineman M, et al. Attitudes and beliefs about exercise among elderly African Americans in an urban community. J Nat Med Assoc 2001;93:475–80.
- 163. Pekmezi D, Marcus B, Meneses K, Baskin ML, Ard JD, Martin MY, et al. Developing an intervention to address physical activity barriers for African–American women in the deep south. Women's Health 2013;9:301–12. http://dx.doi.org/10.2217/whe.13.20
- 164. Walcott-McQuigg JA, Prohaska TR. Factors influencing participation of African American elders in exercise behavior. *Pub Health Nurs* 2001;**18**:194–203. http://dx.doi.org/10.1046/j.1525-1446.2001.00194.x
- 165. Gallagher NA, Gretebeck KA, Robinson JC, Torres ER, Murphy SL, Martyn KK. neighborhood factors relevant for walking in older, urban, African American adults. *J Aging Phys Act* 2010;**18**:99–115.
- 166. Gonzales A, Keller C. Mi familia viene primero (My family comes first): physical activity issues in older Mexican American women. *Southern Online J Nurs Res* 2004;**5**:21.
- 167. Henwood T, Tuckett A, Edelstein O, Bartlett H. Exercise in later life: the older adults' perspective about resistance training. *Ageing Soc* 2011;**31**:1330–49. http://dx.doi.org/10.1017/ S0144686X10001406
- 168. Freene N, Waddington G, Chesworth W, Davey R, Cochrane T. Community group exercise versus physiotherapist-led home-based physical activity program: barriers, enablers and preferences in middle-aged adults. *Physio Theory Pract* 2014;30:85–93. http://dx.doi.org/10.3109/09593985.2013.816894
- 169. Poole M. Fit for life: older women's commitment to exercise. J Aging Phys Activ 2001;9:300–12.
- 170. Brown WJ, Fuller B, Lee C, Cockburn J, Adamson L. Never too late: older people's perceptions of physical activity. *Health Prom J Austral* 1999;**9**:55–63.
- 171. Dionigi RA. Competitive sport as leisure in later life: negotiations, discourse and aging. *Leisure Sci* 2006;**28**:181–96. http://dx.doi.org/10.1080/01490400500484081

- 172. Heuser L. We're not too old to play sports: the career of women lawn bowlers. *Leisure Studies* 2005;**24**:45–60. http://dx.doi.org/10.1080/0201436042000250131
- 173. Drummond MJ. Retired men, retired bodies. *Int J Men Health* 2003;**2**:183–99. http://dx.doi.org/10.3149/jmh.0203.183
- 174. Jancey JM, Clarke A, Howat P, Maycock B, Lee AH. Perceptions of physical activity by older adults: a qualitative study. *Health Educ J* 2009;**68**:196–206. http://dx.doi.org/10.1177/0017896909339531
- 175. Hall C, Brown A, Gleeson S, Zinn J. Keeping the thread: older men's social networks in Sydney, Australia. *Qual Ageing* 2007;**8**:10–17. http://dx.doi.org/10.1108/14717794200700023
- 176. Grant BC. 'You are never too old': beliefs about physical activity and playing sport in later life. *Ageing Soc* 2001;**21**:777–98. http://dx.doi.org/10.1017/S0144686X01008492
- 177. Winston NA, Barnes J. Anticipation of retirement among baby boomers. *J Women Aging* 2007;**19**:137–59. http://dx.doi.org/10.1300/J074v19n03_10
- 178. Genoe MR, Singleton JF. Older men's leisure experiences across their lifespan. *Topics Geriatric Rehabil* 2006;**22**:348–56. http://dx.doi.org/10.1097/00013614-200610000-00009
- 179. Berry TR, Spence JC, Plotnikoff RC, Bauman A, McCargar L, Witcher C, et al. A mixed methods evaluation of televised health promotion advertisements targeted at older adults. *Eval Program Plann* 2009;**32**:278–88. http://dx.doi.org/10.1016/j.evalprogplan.2009.05.001
- 180. Weeks LE, Profit S, Campbell B, Graham H, Chircop A, Sheppard-LeMoine D. Participation in physical activity: influences reported by seniors in the community and in long-term care facilities. *J Gerontol Nurs* 2008;**34**:36–43. http://dx.doi.org/10.3928/00989134-20080701-11
- 181. O'Brien Cousins S. Thinking out loud: what older adults say about triggers for physical activity. *J Aging Phys Act* 2001;**9**:347–63.
- 182. Nadasen K. 'Life without line dancing and other activities would be too dreadful to imagine': an increase in social activity for older women. *J Women Aging* 2008;**20**:329–42. http://dx.doi.org/10.1080/08952840801985060
- 183. Nadasen K. 'We are too busy being active and enjoying ourselves to feel the aches and pains': accounts of perceived health benefits of line dancing for older women. *Qual Ageing* 2007;**8**:4–14. http://dx.doi.org/10.1108/14717794200700016
- 184. Garmendia ML, Dangour AD, Albala C, Eguiguren P, Allen E, Uauy R. Adherence to a physical activity intervention among older adults in a post-transitional middle income country: a quantitative and qualitative analysis. *J Nutr Health Aging* 2013;**17**:466–71. http://dx.doi.org/10.1007/s12603-012-0417-1
- 185. Hobbs N, Godfrey A, Lara J, Errington L, Meyer TD, Rochester L, *et al.* Are behavioral interventions effective in increasing physical activity at 12 to 36 months in adults aged 55 to 70 years? A systematic review and meta-analysis. *BMC Medicine* 2013;**11**:75. http://dx.doi.org/10.1186/1741-7015-11-75
- 186. Allender S, Hutchinson L, Foster C. Life-change events and participation in physical activity: a systematic review. *Health Promot Int* 2008;**23**:160–72. http://dx.doi.org/10.1093/heapro/dan012
- 187. Engberg E, Alen M, Kukkonen-Harjula K, Peltonen JE, Tikkanen HO, Pekkarinen H. Life events and change in leisure time physical activity: a systematic review. *Sports Med* 2012;**42**:433–47. http://dx.doi.org/10.2165/11597610-000000000-00000
- 188. Wilson DM, Palha P. A Systematic review of published research articles on health promotion at retirement. *J Nurs Scholar* 2007;**4**:330–7. http://dx.doi.org/10.1111/j.1547-5069.2007.00189.x

- 189. Muller AM, Khoo S. Non-face-to-face physical activity interventions in older adults: a systematic review. *Int J Behav Nutr Phys Act* 2014;**11**:35 http://dx.doi.org/10.1186/1479-5868-11-35
- 190. Von Bonsdorff M, Rantanen T. Benefits of formal voluntary work among older people. A review. *Aging Clin Exp Res* 2011;**23**:162–9. http://dx.doi.org/10.1007/BF03337746
- 191. Chase JA. Physical activity interventions among older adults: a literature review. *Res Theory Nurs Pract* 2013;**27**:53–80. http://dx.doi.org/10.1891/1541-6577.27.1.53
- 192. Frost H, Haw S, Frank J. *Promoting Health and Wellbeing in Later Life: Interventions in Primary Care and Community Settings*. Edinburgh: Scottish Collaboration for Public Health Research and Policy; 2010. URL: www.scphrp.ac.uk/wp-content/uploads/2014/03/promoting_health_and_wellbeing_in_later_life.pdf (accessed 2 September 2015).
- 193. Conn VS, Minor MA, Burks KJ, Rantz MJ, Pomeroy SH. Integrative review of physical activity intervention research with aging adults. *J Am Geriatr Soc* 2003;**51**:1159–68. http://dx.doi.org/10.1046/j.1532-5415.2003.51365.x
- 194. Conn VS, Valentine JC, Cooper HM. Interventions to increase physical activity among aging adults: a meta-analysis. *Ann Behav Med* 2002;**2**:190–200. http://dx.doi.org/10.1207/ S15324796ABM2403 04
- 195. Van der Bij AK, Laurant MGH, Wensing M. Effectiveness of physical activity interventions for older adults – a review. Am J Prev Med 2002;22:120–33. http://dx.doi.org/10.1016/S0749-3797(01) 00413-5
- 196. King AC, Rejeski WJ, Buchner DM. Physical activity interventions targeting older adults. A critical review and recommendations. *Am J Prev Med* 1998;**15**:316–33. http://dx.doi.org/10.1016/S0749-3797(98)00085-3
- 197. The COMET Initiative. URL: www.comet-initiative.org/ (accessed 2 September 2015).
- 198. Deci E, Ryan R. Self-determination theory: a macrotheory of human motivation, development, and health. *Can Psychol* 2008;**49**:182–85. http://dx.doi.org/10.1037/a0012801
- 199. Miles M, Huberman M. Qualitative Data Analysis: An Expanded Sourcebook. London: Sage; 1994.
- 200. Strauss A, Corbin J. Basics of Qualitative Research: Techniques and Procedures for Developing Grounded Theory. 2nd edn. London: Sage; 1998.
- 201. Van Manen M. Modalities of body experience in illness and health. *Qual Health Res* 1998;**8**:7–24. http://dx.doi.org/10.1177/104973239800800102
- 202. Glaser BG, Strauss AL. *The Discovery of Grounded Theory: Strategies for Qualitative Research*. Chicago, IL: Aldine; 1967.
- 203. Aitchison A. Poststructural feminist theories of representing Others: a response to the 'crisis' in leisure studies' discourse. *Leisure Stud* 2000; **19**:127–44. http://dx.doi.org/10.1080/02614360050023044
- 204. Stebbins RA. Volunteering: a serious leisure perspective. *Nonprofit Volunt Sect Q* 1996;**25**:211–24. http://dx.doi.org/10.1177/0899764096252005
- 205. Baltes PB, Baltes MM. Psychological Perspectives on Successful Aging: The Model of Selective Optimization with Compensation. In Baltes PB, Baltes MM, editors. *Successful Aging: Perspectives from the Behavioral Sciences*. New York, NY: Cambridge University Press; 1990. http://dx.doi.org/10.1017/CBO9780511665684.003
- 206. Moustakis CE. Phenomenological Research Methods. Thousand Oaks, CA: Sage; 1994.
- 207. Atchley RC. Continuity Theory and the Evolution of Activity in Later Adulthood. In Kelly J, editor. *Activity and Aging*. Newbury Park, CA: Sage; 1993.

- 208. Atchley RC. Activities and Lifestyles. In Atchley RC, editor. *Social Forces and Aging: An Introduction to Social Gerontology.* 8th edn. New York, NY: Wadsworth; 1997.
- 209. Cash TH. Body image past present and future. *Body Image* 2004;**1**:1–5. http://dx.doi.org/10.1016/ \$1740-1445(03)00011-1
- 210. Grogan S. *Body Image: Understanding Body Dissatisfaction in Men Women and Children*. London and New York, NY: Routledge; 2008.
- 211. Nimrod G. In support of innovation theory: innovation in activity patterns and life satisfaction among recently retired individuals. *Ageing Soc* 2008;**28**:831–46. http://dx.doi.org/10.1017/S0144686X0800706X
- 212. Elder GH Jr. Perspectives on the Life Course. In Elder Jr GH, editor. *Life Course Dynamics: Trajectories and Transitions, 1968–1980.* Ithaca, NY: Cornell University Press; 1985.
- 213. Bengston V, Allen KR. The Life Course Perspective Applied to Families over Time. In Boss PG, Doherty WJ, LaRossa R, Schumm WR, Steinmetz SK, editors. *Sourcebook of Family Theories and Methods: A Contextual Approach*. New York, NY: Plenum Press; 1993.
- 214. Pate R, Pratt M, Blair SN, Haskell W, Macera CA, Bouchard C, et al. Physical activity and public health a recommendation from the centers for disease control and prevention and the American College of Sports Medicine. *JAMA* 1995;**273**:402–7. http://dx.doi.org/10.1001/jama.1995.03520290054029

Appendix 1 Search strategy

- 1. (physical\$ activ\$ or exercise or fitness or leisure activ\$).ti,ab. (252,826)
- 2. exp exercise/ or Leisure Activities/ or Motor Activity/ or sports/ or recreation/ or physical fitness/ or fitness centers/ (226,493)
- 3. exp running/ or Swimming/ or walking/ or baseball/ or basketball/ or bicycling/ or boxing/ or football/ or golf/ or gymnastics/ or hockey/ or yoga/ or Tai Ji/ or dancing/ or gardening/ or hobbies/ or leisure activities/ (71,240)
- 4. ((promot\$ or uptake\$ or encourag\$ or increas\$ or start\$ or adher\$) adj2 (physical activ\$ or aerobic\$ or circuit\$ or swim\$ or aqua or tai chi or tai ji or jog\$ or run\$ or bicycling or biking or yoga or pilates or football or walk\$ or sport\$ or gym\$ or dancing or dance or garden\$)).ti,ab. (15,951)
- 5. ((barrier\$ or hinder\$ or block\$ or obstacle\$ or restrict\$ or restrain\$ or inhibit\$ or impede\$ or delay\$ or constrain\$ or hindrance or refus\$) adj2 (physical activ\$ or aerobic\$ or circuit\$ or swim\$ or aqua or tai chi or tai ji or jog\$ or run\$ or bicycling or biking or yoga or pilates or football or walk\$ or sport\$ or gym\$ or dancing or dance or garden\$)).ti,ab. (4496)
- 6. ((sport\$ or fitness or leisure) adj2 (centre\$ or center\$ or facilit\$)).ti,ab. (869)
- 7. ((promot\$ or uptake\$ or encourag\$ or increas\$ or start\$ or adher\$) adj2 stair\$).ti,ab. (153)
- 8. (Keep\$ fit or fitness class\$).ti,ab. (151)
- 9. ((Fitness or sport\$) adj2 (class\$ or session\$ or lesson\$)).ti,ab. (411)
- 10. ((decreas\$ or reduc\$ or discourag\$) adj2 (sedentary or deskbound)).ti,ab. (447)
- 11. or/1-10 (411,060)
- 12. *aged/ or *middle aged/ (20,875)
- 13. *Aging/ (113,700)
- 14. (older\$ or senior\$ or elder\$ or ageing or aging).ti. (189,039)
- 15. 12 or 13 or 14 (265,157)
- 16. 11 and 15 (18,587)
- 17. randomized controlled trial.pt. (371,686)
- 18. exp case control studies/ (653,591)
- 19. exp cohort studies/ (1,338,222)
- 20. Case control.ti,ab. (77,272)
- 21. (cohort adj (study or studies)).ti,ab. (86,689)
- 22. Cohort analy\$.ti,ab. (3697)
- 23. (Follow up adj (study or studies)).ti,ab. (37,272)
- 24. (observational adj (study or studies)).ti,ab. (44,804)
- 25. Longitudinal.ti,ab. (140,897)
- 26. Retrospective.ti,ab. (274,456)
- 27. Cross sectional.ti, ab. (168,934)
- 28. Cross-sectional studies/ (173,354)
- 29. or/17-28 (2,141,892)
- 30. 16 and 29 (6369)
- 31. limit 30 to yr = '1990 -Current' (6218)

Appendix 2 Evaluation of study quality: intervention papers

TABLE 24 Evaluation of study quality: intervention papers

Author/year	1. Selection bias: method used to generate the allocation sequence, method used to conceal the allocation sequence	measures used to blind participants and personnel and outcome assessors, presence of other potential threats to validity	3. Attrition bias: incomplete outcome data, high level of withdrawals from the study	4. Detection bias: accuracy of measurement of outcomes, length of follow-up	5. Reporting bias: selective reporting, accuracy of reporting	Details
>		Undear	z	>	z	Kandomised at level of PCPs, 66% takeup. No detail of randomisation process. Some baseline differences control/intervention patients, characteristics of PCPs included vs. excluded not provided. Analysis carried out only on patients considering or trying exercise. 4-month follow-up. Self-report data only
Uncle	Unclear/not fully random	Undear	z	>	Z	No information regarding randomisation process. A total of 33% of those eligible agreed to take part; however, there were no demographic differences between them. 9/37 dropouts. Self-report survey data only. Intended to be pilot/feasibility study only. 12-week follow-up
Unclear	sar	Undear	≻	≻	z	Participants drawn from a university community. No detail regarding size of sampling pool vs. takeup. No detail of randomisation process, high dropout (48% at 18 months), although there appeared to be no difference between groups. Two interventions, no control. Self-report measures for all, other measures for sample only. Multiple component interventions with overlap in content, differences between mentors

Author/year	1. Selection bias: method used to generate the allocation sequence, method used to conceal the allocation sequence	2. Performance bias: measures used to blind participants and personnel and outcome assessors, presence of other potential threats to validity	3. Attrition bias: incomplete outcome data, high level of withdrawals from the study	4. Detection bias: accuracy of measurement of outcomes, length of follow-up	5. Reporting bias: selective reporting, accuracy of reporting	Details
Burke <i>et al.</i> (2013)³ ³⁰	Unclear	Undear	z	>	z	Selected from electoral role, no detail regarding exact process. Take up: 2196 of 2949 eligible (64%). Immediate post data only, 78% completion. Self-report data only, exercise outcomes binary yes/no only.
Caperchione and Mummery (2006) ³¹	>	>	z	>	z	No detail of sampling pool, interested participants contacted researcher. 120 of 153 recruited. No detail of allocation process. Self-report data only. Multiple elements in both interventions with overlap of elements. Two interventions, no control group. 49/60 and 51/62 completed to 18 months
Castro <i>et al.</i> (2001) ³²	Unclear	Z	>	>	z	Recruited by random telephone call/advertising, no detail of takeup rate or sampling pool. This paper reports analysis of longer term maintenance with participant re-randomised to two of the four conditions. 39/179 dropout from original sample. Outcome self-reported adherence only. Influence of original intervention, no control condition
Coronini-Cronberg et al. (2012)³³	Z	Z	>	>-	z	Data from National Travel Survey, stratified random sample of households, 60% response. Interview and travel diary self-report data
						continued

TABLE 24 Evaluation of study quality: intervention papers (continued)

Author/year	1. Selection bias: method used to generate the allocation sequence, method used to conceal the allocation sequence	2. Performance bias: measures used to blind participants and personnel and outcome assessors, presence of other potential threats to validity	3. Attrition bias: incomplete outcome data, high level of withdrawals from the study	4. Detection bias: accuracy of measurement of outcomes, length of follow-up	5. Reporting bias: selective reporting, accuracy of reporting	Details
Costanzo and Walker (2008) ³⁴	>	z	>	> -	>	Described as convenience sample from an urban community. 110 people responded to adverts, 67 screened, 60 eligible, 46 completed. Follow-up immediately post intervention, self-report scaled data. Authors conclude behavioural counselling effective; however, no control condition and outcome predominantly maintained rather than effective
Cox <i>et al.</i> (2008) ³⁵	>	z	>	>	z	No detail on sampling pool: recruited by advert from a community, 1312 responded, 1204 ineligible. Self-report exercise logs main measure (heart rate/perceived exertion measured but not reported). 84/116 completed to 12 months, 36% of those identified as being in 'preparation' stage withdrew compared with 11/12% of those in 'contemplation'. Paper primarily focuses on adherence
Croteau <i>et al.</i> (2014)³ ⁶	> -	Z	>	z	z	HCPs selected patients during routine visits, no detail of allocation process or number identified by HCPs of those seen. No detail of those identified vs. recruited. 22% dropout by 6 months. Pedometer measured outcome. Described as pilot study, small sample size (28). Two similar interventions, no control group

Author/year	1. Selection bias: method used to generate the allocation sequence, method used to conceal the allocation sequence	2. Performance bias: measures used to blind participants and personnel and outcome assessors, presence of other potential threats to validity	3. Attrition bias: incomplete outcome data, high level of withdrawals from the study	4. Detection bias: accuracy of measurement of outcomes, length of follow-up	5. Reporting bias: selective reporting, accuracy of reporting	Details
de Jong et al. (2006) ³⁷	Unclear	Undear	≻	Z	>	Cluster RCT randomisation at level of neighbourhood, no detail of recruitment beyond participants sent letter, wait-list control, no detail, dropout rate of 43%, higher number control than intervention (102 vs. 79) 80% attendance at sessions, self-report and fitness measures, 6 months' follow-up. Reporting of significant effects intervention group plays down little between group difference
de Jong et <i>al.</i> (2007)³³	Unclear	Undear	>	z	>	Longer follow-up of above study, 37 intervention and 54 control retained. As above, lack of main effects for group underemphasised
Dorgo <i>et al.</i> (2009) ³⁹	Unclear	Undear	Z	Unclear	>	No detail regarding how participants were recruited apart from that they were volunteers. 50 of 60 completed intervention. Unclear who carried out functional fitness assessments. Retention differed between groups. Authors conclude peer mentoring is effective; however, no control group and no difference between interventions
						continued

TABLE 24 Evaluation of study quality: intervention papers (continued)

Details	Randomised by practice, no details on allocation: 74% recruited. Patients who attended for an appointment approached by researcher. 66% of those eligible recruited, 85% completed. Retrospective recall and objective measures, only self-report measures significantly different intervention vs. control. Possible overstating of intervention effect	Participants responded to adverts, 70 of 86 eligible, 52 recruited. Randomisation by random number. Immediate follow-up, combination of self-report and pedometer evaluation	58% participation, no detail of randomisation process, 47% completion. Self-report data with health claim data. Programme include variety of health promotion elements not just physical activity	As above	Volunteers recruited from a city, no detail of allocation, 144 of 208 excluded, 62 of 5 completed and all but one intervention participant followed for 6 months. Self-report diary, interviewed to confirm diary
5. Reporting bias: selective reporting, accuracy of reporting	Z	Z	Z	z	z
4. Detection bias: accuracy of measurement of outcomes, length of follow-up	z	z	z	z	>
3. Attrition bias: incomplete outcome data, high level of withdrawals from the study	z	z	>-	>-	z
2. Performance bias: measures used to blind participants and personnel and outcome assessors, presence of other potential threats to validity	Z	Z	Z	Z	Z
1. Selection bias: method used to generate the allocation sequence, method used to conceal the allocation sequence				_	
1 r t Author/year	Elley <i>et al.</i> (2003)⁴0 Y	Finkelstein <i>et al.</i> Y (2008) ⁴¹	Fries <i>et al.</i> (1993) ⁴² Y	Fries <i>et al.</i> (1993) ⁴³ Y	Fujita <i>et al.</i> (2003) ⁴⁴ Y

-ν	No detail of randomisation process, patients were those with appointments in recruitment window. 80% of those eligible recruited. Complete data for 158 of 181 intervention participants. Self-report measures collected via telephone	Participants responded to advert; no detail regarding how many responded, only how many enrolled. No detail of allocation process. Combination of fitness measures and self-report. 30 of 31 completed, 1-month follow-up. Two similar intervention arms, no control	Recruited via general practices, 2878 invited, 913 responded, 351 eligible. Allocation process unclear, 88% followed up at 12 months. Self-report data and clinical measures for all, accelerometer for 87	Participants responded to advertising. No detail of andomisation. Data for 66 of 80 recruited, unclear regarding attrition. Self-report and clinical measures. 90% adherence. Immediate follow-up on completion of programme	continued
y Details	No detail copations was appointments window. 8 recruited. (181 interverself-report telephone	Participant no detail ru responded enrolled. No process. Completed Two similan no control no control	Recruit 2878 i eligible 88% f Self-re measu for 87	Partici advert randor recruit attritic measu Immec of pro	
5. Reporting bias: selective reporting, accuracy of reporting	z	Z	z	z	
4. Detection bias: accuracy of measurement of outcomes, length of follow-up	>	Z	z	>	
3. Attrition bias: incomplete outcome data, high level of withdrawals from the study	z	Z	z	>	
2. Performance bias: measures used to blind participants and personnel and outcome assessors, presence of other potential threats to validity	z	Z	Z	Undear	
1. Selection bias: method used to generate the allocation sequence, method used to conceal the allocation sequence	>	≻	Unclear	>	
Author/year	Goldstein <i>et al.</i> (1999) ⁴⁵	Hageman <i>et al.</i> (2005) ⁴⁶	Halbert e <i>t al.</i> (2000) ⁴⁷	Hamdorf <i>et al.</i> (1992) ⁴⁸	

TABLE 24 Evaluation of study quality: intervention papers (continued)

Author/year	1. Selection bias: method used to generate the allocation sequence, method used to conceal the allocation sequence	2. Performance bias: measures used to blind participants and personnel and outcome assessors, presence of other potential threats to validity	3. Attrition bias: incomplete outcome data, high level of withdrawals from the study	4. Detection bias: accuracy of measurement of outcomes, length of follow-up	5. <i>Reporting bias:</i> selective reporting, accuracy of reporting	Details
Hamdorf <i>et al.</i> (1993) ⁴⁹	>	Undear	Z	z	Z	Follow-up data from previous study, 27 intervention and 31 control retained, self-report and clinical measures
Hekler <i>et al.</i> (2012) ⁵⁰	>	>	Z	z	Z	Participants responded to advert, 32 responded, 16 recruited and all completed intervention. Self-report and pedometer outcomes. Crossover design after 2 weeks of intervention and immediate follow-up with potential for contamination across two interventions. Small sample described as pilot study
Hooker <i>et al.</i> (2005) ⁵¹	>	>	Z	>	Z	Recruited at different sites; process varied between them. Intervention content also varied. No control group. 82% retention. Calories expended estimated from self-report questionnaire data
Hughes <i>et al.</i> (2009) ⁵²	>	z	>	z	Z	Purposive sampling of three study sites on pre-defined criteria. Volunteers recruited via adverts. 995 responded, 544 were recruited, with 21% dropout at 10 months in intervention group. Self-report and objective measures. Follow-up immediately post intervention
Irvine <i>et al.</i> (2013) ⁵³	>	Z	>	z	Z	Participants recruited via adverts. Allocation process unclear. Significantly higher attrition rate for the intervention group (30% vs. 7%). Self-report measures only

Author/year	1. Selection bias: method used to generate the allocation sequence, method used to conceal the allocation sequence	2. Performance bias: measures used to blind participants and personnel and outcome assessors, presence of other potential threats to validity	3. Attrition bias: incomplete outcome data, high level of withdrawals from the study	4. Detection bias: accuracy of measurement of outcomes, length of follow-up	5. Reporting bias: selective reporting, accuracy of reporting	Details
Kamada <i>et al.</i> (2013) ⁵⁴	Z	Z	Z	>	z	Randomised by community, 12 of 32 randomly sampled. Random sampling of participants in each, recruited via postal questionnaire. Self-report data only. Potential for control communities to be aware of campaign
King <i>et al.</i> (2002) ⁵⁵	≻	Z	z	z	Z	Recruited via random telephone survey and advertising. 103 of 1347 recruited. 38% of those eligible declined to participate, differences between these and participants. Self-report and physical measures. Two intervention arms, no control
King et al. (2000) ⁵⁶	Z	Z	Z	z	z	Recruitment via advertising. 307 eligible, 228 recruited, 189 completed and followed up. Self-report measures for all, and accelerometer outcomes with sample
King et al. (2007) ⁵⁷	Unclear	Z	z	>-	z	No details of recruitment, 10% missing data. Self-report questionnaire only, immediate follow-up, no control
Koizumi <i>et al.</i> (2009) ⁵⁸	Unclear	Z	Unclear	z	z	Recruited via advertising. No details of response vs. recruitment. Accelerometer and physical outcomes. Immediate 12-week follow-up, unclear if all completed
						continued

TABLE 24 Evaluation of study quality: intervention papers (continued)

Author/year	1. Selection bias: method used to generate the allocation sequence, method used to conceal the allocation sequence	2. Performance bias: measures used to blind participants and personnel and outcome assessors, presence of other potential threats to validity	3. Attrition bias: incomplete outcome data, high level of withdrawals from the study	4. Detection bias: accuracy of measurement of outcomes, length of follow-up	5. Reporting bias: selective reporting, accuracy of reporting	Details
Lawton <i>et al.</i> (2008) ⁵⁹	>-	z	z	z	z	Recruited from general practices, 19.5% participation. Allocation process unclear. 93% retained at 12 months and 89% at 2 years. Self-report physical activity outcomes but also some clinical measures
Marcus <i>et al.</i> (1997) ⁶⁰	>	>	>	>	>	Pilot of Goldstein study. ⁴⁵ Recruited were those with GP appointments, no details of allocation process, 70% completion, self-reported data collected via telephone, 6-week follow-up. Effect may be overstated
Martinson <i>et al.</i> (2010) ⁶¹	Z	Z	z	>	z	Recruitment via health data and mailing. 92% retention at 2 years. Self-report physical activity data collected via telephone interview by researchers blinded to condition
Martinson <i>et al.</i> (2008) ⁶²	>	>	>	z	z	Participants were volunteers recruited via advert and direct mailing to retired staff. Consecutive allocation. Control group was recruited separately. 45/186 dropped out. Accelerometer outcomes and self-report
Opdenacker <i>et al.</i> (2011) ⁶³	>	> -	>-	Z	Z	2-year follow-up of above study

Author/year	1. Selection bias: method used to generate the allocation sequence, method used to conceal the allocation sequence	2. Performance bias: measures used to blind participants and personnel and outcome assessors, presence of other potential threats to validity	3. Attrition bias: incomplete outcome data, high level of withdrawals from the study	4. Detection bias: accuracy of measurement of outcomes, length of follow-up	5. <i>Reporting bias:</i> selective reporting, accuracy of reporting	Details
Opdenacker <i>et al.</i> (2008) ⁶⁴	>	z	z	>	z	Participants randomly selected from one suburb, no details regarding response rate. No comparator arm. All self-report measures. 93% completed
Pasalich <i>et al.</i> (2013) ⁶⁵	Unclear	Undear	V V	NA V	Z	This paper reports process evaluation and development of intervention
Peels <i>et al.</i> (2012) ⁶⁶ Unclear	Unclear	Undear	٧V	NA V	Z	This paper reports participant characteristics and fidelity of intervention
Peels <i>et al.</i> (2012) ⁶⁷	Unclear	Undear	>	>	Z	Effectiveness data from Active Plus trial; 59% retention at 12 months. Randomisation at region and neighbourhood levels. Allocation process unclear, two similar interventions, no control. Participants randomly selected and approached via mailing. Response rates 10–22% across study arms. Self-report questionnaire data
Peels e <i>t al.</i> (2013) ⁶⁸ Unclear	Unclear	Z	Z	>	Z	Follow-up data from earlier 1980s study. 86% of participants recontacted 10 years later. Self-report data via telephone interview
						continued

TABLE 24 Evaluation of study quality: intervention papers (continued)

Details	Randomised at level of physician/ practice. No detail regarding response rate of physicians or allocation process. Patients with appointments at these practices were approached. 426 screened (number approached not provided). 84% completed. Self-report and physical measures	Patients approached in waiting room; 62% of those screened were ineligible. No details of randomisation, two intervention groups, no control. 90% retention. Self-report and accelerometer outcomes. 6-months' follow-up	Volunteer recruitment via advertising and within a university, no detail of randomisation, two intervention arms, no control group. Fitness measures and self-report, immediate follow-up. 45% dropout	Physical activity intervention compared with nutrition, no control. Recruited by letter/flyers in waiting room. Self-report plus exercise measures, more dropouts from exercise group; 6-month follow-up
5. Reporting bias: selective reporting, accuracy of reporting	Z	Z	z	z
4. Detection bias: accuracy of measurement of outcomes, length of follow-up	z	z	z	z
3. Attrition bias: incomplete outcome data, high level of withdrawals from the study	z	z	>	>
2. Performance bias: measures used to blind participants and personnel and outcome assessors, presence of other potential threats to validity	Undear	Undear	Z	Z
1. Selection bias: method used to generate the allocation sequence, method used to conceal the allocation sequence	Unclear	>	>	Z
Author/year	Pereira <i>et al.</i> (1998) ⁶⁹	Petrella <i>et al.</i> (2010) ⁷⁰	Pinto <i>et al.</i> (2005) ⁷¹	Prabu e <i>t al.</i> (2012) ⁷²

Author/year	1. Selection bias: method used to generate the allocation sequence, method used to conceal the allocation sequence	2. Performance bias: measures used to blind participants and personnel and outcome assessors, presence of other potential threats to validity	3. Attrition bias: incomplete outcome data, high level of withdrawals from the study	4. Detection bias: accuracy of measurement of outcomes, length of follow-up	5. Reporting bias: selective reporting, accuracy of reporting	Details
Purath <i>et al.</i> (2013) ⁷³	>	Z	z	>	z	Participants from a retirement group, those who had taken part in an intervention compared with those not, no allocation. 90% response rate. Self-report data only
Rowland <i>et al.</i> (1994) ⁷⁴	>	Undear	z	>	z	Recruited by advertising and word of mouth. No details of randomisation process. Two similar intervention arms, no control, self-report outcomes plus walk test. Immediate follow-up
Sawchuk <i>et al.</i> (2008) ⁷⁵	≻	Undear	>	>	z	Questionnaire sent to all on a surgery list, 57% return rate, these then randomised (no detail of process). 25% completed intervention, self-report only measures
Stevens <i>et al.</i> (1998) ⁷⁶	≻	Z	Z	z	z	Recruited via advertising at senior centres, internet, university links. Four study arms, three interventions. Pedometer plus self-report measures, immediate follow-up
Strath <i>et al.</i> (2011) ⁷⁷	Z	Z	>	>	z	Recruited via general practices, four study arms, three interventions focusing on healthy lifestyle not just physical activity. 73% completed all follow-ups. Self-reported activity related to physical activity and fruit and vegetable consumption
						continued

TABLE 24 Evaluation of study quality: intervention papers (continued)

Author/year	1. Selection bias: method used to generate the allocation sequence, method used to conceal the allocation sequence	2. Performance bias: measures used to blind participants and personnel and outcome assessors, presence of other potential threats to validity	3. Attrition bias: incomplete outcome data, high level of withdrawals from the study	4. Detection bias: accuracy of measurement of outcomes, length of follow-up	5. <i>Reporting bias:</i> selective reporting, accuracy of reporting	Details
van Keulen <i>et al.</i> (2011) ⁷⁸	z	z	z	>	Z	The paper reports 12-month data and subgroup analysis
van Stralen <i>et al.</i> (2009) ⁷⁹	z	Z	>	>	z	12-month follow-up data. 73% completed all follow-ups. Self-reported activity, followed for 73 weeks
van Stralen <i>et al.</i> (2010) ⁸⁰	z	Z	> -	>-	z	This paper explores mechanisms of change in study
van Stralen <i>et al.</i> (2011) ⁸¹	z	z	≻	>	Z	Randomisation at level of health council. Recruited via general practices, four study arms, three interventions. Two interventions and control arm, self-report data, some baseline differences. Retention rate 68%, intervention participants more likely to drop out
van Stralen <i>et al.</i> (2009) ⁸²	z	z	Z	>	Z	Randomised by area, recruited by random dialling, 4% attrition, some difference in dropout between arms. Nutrition and physical activity intervention in two forms, no control. Self-report data, immediate follow-up
Walker e <i>t al.</i> (2009) ⁸³	z	z	z	z	z	12- and 24-month follow-up data, healthy lifestyle programme. Two similar intervention arms, no control

Author/year	1. Selection bias: method used to generate the allocation sequence, method used to conceal the allocation sequence	2. Performance bias: measures used to blind participants and personnel and outcome assessors, presence of other potential threats to validity	3. Attrition bias: incomplete outcome data, high level of withdrawals from the study	4. Detection bias: accuracy of measurement of outcomes, length of follow-up	5. Reporting bias: selective reporting, accuracy of reporting	Details
Walker e <i>t al.</i> (2010) ⁸⁴	Z	z	Z	z	z	Recruited from pre-retirement workshops, 84% follow-up at 24 months. Self-report and physical measurement
Werkman <i>et al.</i> (2010) ⁸⁵	>	z	Z	>-	z	Recruited via advertising, 97% completion, accelerometer and physical measurement, immediate follow-up
Wijsman <i>et al.</i> (2013) ⁸⁶	Unclear	≻	>	>	Z	Recruited by site, process unclear. Two intervention arms, no control group. Data from nine sites recruited during first year of programme, 72% follow-up data (immediate post programme). Self-report data
Wilcox et al. (2008) ⁸⁷	Unclear	≻	>	>	Z	This paper reports years 1, 3 and 4 of the programme in 12 sites. Different participants enrolled in each year of programme, 6-month 20-week interventions, 6-month follow-up. Year 4 a shortened version. 65% return rate self-report data
Wilcox et al. (2009) ⁸⁸	Unclear	>	>	>	z	Paper reports 6-month follow-up data from seven sites enrolled later in the programme. 46% returned data. 50% provided follow-up data. Self-report data
						continued

TABLE 24 Evaluation of study quality: intervention papers (continued)

Author/year	1. Selection bias: method used to generate the allocation sequence, method used to conceal the allocation sequence	2. Performance bias: measures used to blind participants and personnel and outcome assessors, presence of other potential threats to validity	3. Attrition bias: incomplete outcome data, high level of withdrawals from the study	4. Detection bias: accuracy of measurement of outcomes, length of follow-up	5. Reporting bias: selective reporting, accuracy of reporting Details	Details
Wilcox <i>et al.</i> (2009) ⁸⁹	Unclear	> -	>-	>	Z	Further paper from same team
Wilcox <i>et al.</i> (2006) ⁹⁰	NA	NA	>	NA A	NA	This paper examines predictors of outcome from the programme. Data from 65% of participants

HCP, health-care professional; N, no; NA, not applicable; PCP, primary care provider; Y, yes.

Appendix 3 Tables detailing studies by their characteristics

Papers by study design

TABLE 25 Papers by study design

Design (number of studies)	Studies
RCT (36)	Armit <i>et al.</i> (2005) ²⁸
	Burman <i>et al.</i> (2011) ²⁹
	Burke <i>et al.</i> (2013) ³⁰
	Caperchione and Mummery (2006) ³¹
	Castro <i>et al.</i> (2001) ³²
	Costanzo and Walker (2008) ³⁴
	Cox et al. (2008) ³⁵
	Croteau <i>et al.</i> (2014) ³⁶
	Dorgo <i>et al.</i> (2009) ³⁹
	Finkelstein <i>et al.</i> (2008) ⁴¹
	Fujita <i>et al.</i> (2003) ⁴⁴
	Hageman <i>et al.</i> (2005) ⁴⁶
	Halbert <i>et al.</i> (2000) ⁴⁷
	Hamdorf <i>et al.</i> (1992), ⁴⁸ (1993) ⁴⁹
	Hekler <i>et al.</i> (2012) ⁵⁰
	Hughes <i>et al.</i> (2009) ⁵²
	Irvine <i>et al.</i> (2013) ⁵³
	King et al. (2002), ⁵⁵ (2000), ⁵⁶ (2007) ⁵⁷
	Koizumi <i>et al.</i> (2009) ⁵⁸
	Lawton <i>et al.</i> (2008) ⁵⁹
	Martinson <i>et al.</i> (2010), ⁶¹ (2008) ⁶²
	Pereira <i>et al.</i> (1998) ⁶⁹
	Pinto <i>et al.</i> (2005) ⁷¹
	Purath <i>et al.</i> (2013) ⁷³
	Rowland <i>et al.</i> (1994) ⁷⁴
	Sawchuk <i>et al.</i> (2008) ⁷⁵

continued

TABLE 25 Papers by study design (continued)

Design (number of studies)	Studies
	Stevens <i>et al.</i> (1998) ⁷⁶
	Strath <i>et al.</i> (2011) ⁷⁷
	van Keulen <i>et al.</i> (2011) ⁷⁸
	Walker <i>et al.</i> (2009), ⁸³ (2010) ⁸⁴
	Wijsman <i>et al.</i> (2013) ⁸⁶
Cluster RCT (17)	Ackermann et al. (2005) ²⁷
	de Jong <i>et al.</i> (2006), ³⁷ (2007) ³⁸
	Elley et al. (2003) ⁴⁰
	Fries et al. (1993), ⁴² (1993) ⁴³
	Goldstein <i>et al.</i> (1999) ⁴⁵
	Kamada <i>et al.</i> (2013) ⁵⁴
	Peels <i>et al.</i> (2012), ⁶⁶ (2012), ⁶⁷ (2013) ⁶⁸
	Petrella <i>et al.</i> (2010) ⁷⁰
	van Stralen <i>et al.</i> (2009), ⁷⁹ (2010), ⁸⁰ (2011), ⁸¹ (2009) ⁸²
	Werkman <i>et al.</i> (2010) ⁸⁵
CBA (4)	Marcus <i>et al.</i> (1997) ⁶⁰
	Opdenacker <i>et al.</i> (2011), ⁶³ (2008) ⁶⁴
	Pasalich <i>et al.</i> (2013) ⁶⁵
BA (6)	Coronini-Cronberg et al. (2012) ³³
	Hooker <i>et al.</i> (2005) ⁵¹
	Prabu <i>et al.</i> (2012) ⁷²
	Wilcox et al. (2008), ⁸⁷ (2009), ⁸⁸ (2006) ⁹⁰
Cross-sectional (1)	Wilcox et al. (2009) ⁸⁹ (follow-up data only)
CBA, controlled before and after.	

Studies by country of origin

TABLE 26 Studies by country of origin

Country of origin (number of studies)	Studies
UK (3)	Coronini-Cronberg et al. (2012) ³³
	Rowland <i>et al.</i> (1994) ⁷⁴
	Stevens <i>et al.</i> (1998) ⁷⁶
JSA (33)	Ackermann <i>et al.</i> (2005) ²⁷
	Burman <i>et al.</i> (2011) ²⁹
	Castro <i>et al.</i> (2001) ³²
	Costanzo and Walker (2008) ³⁴
	Croteau <i>et al.</i> (2014) ³⁶
	Dorgo <i>et al.</i> (2009) ³⁹
	Finkelstein et al. (2008) ⁴¹
	Fries et al. (1993), ⁴² (1993) ⁴³
	Goldstein <i>et al.</i> (1999) ⁴⁵
	Hageman <i>et al.</i> (2005) ⁴⁶
	Hekler <i>et al.</i> (2012) ⁵⁰
	Hooker <i>et al.</i> (2005) ⁵¹
	Hughes <i>et al.</i> (2009) ⁵²
	Irvine <i>et al.</i> (2013) ⁵³
	King et al. (2002), ⁵⁵ (2000), ⁵⁶ (2007) ⁵⁷
	Marcus <i>et al.</i> (1997) ⁶⁰
	Martinson <i>et al.</i> (2010), ⁶¹ (2008) ⁶²
	Pereira <i>et al.</i> (1998) ⁶⁹
	Pinto <i>et al.</i> (2005) ⁷¹
	Prabu <i>et al.</i> (2012) ⁷²
	Purath <i>et al.</i> (2013) ⁷³
	Sawchuk <i>et al.</i> (2008) ⁷⁵
	Strath <i>et al.</i> (2011) ⁷⁷
	Walker et al. (2009),83 (2010)84
	Wilcox et al. (2008),87 (2009),88 (2009),89 (2006)90

TABLE 26 Studies by country of origin (continued)

Country of origin (number of studies)	Studies
The Netherlands (12)	de Jong <i>et al.</i> (2006), ³⁷ (2007) ³⁸
	Peels et al. (2012), ⁶⁶ (2012), ⁶⁷ (2013) ⁶⁸
	van Keulen <i>et al.</i> (2011) ⁷⁸
	van Stralen <i>et al.</i> (2009), ⁷⁹ (2010), ⁸⁰ (2011), ⁸¹ (2009) ⁸²
	Werkman <i>et al.</i> (2010) ⁸⁵
	Wijsman <i>et al.</i> (2013) ⁸⁶
Australia/New Zealand (10)	Armit <i>et al.</i> (2005) ²⁸
	Burke <i>et al.</i> (2013) ³⁰
	Caperchione and Mummery (2006) ³¹
	Cox et al. (2008) ³⁵
	Elley <i>et al.</i> (2003) ⁴⁰
	Halbert <i>et al.</i> (2000) ⁴⁷
	Hamdorf et al. (1992), ⁴⁸ (1993) ⁴⁹
	Lawton <i>et al.</i> (2008) ⁵⁹
	Pasalich <i>et al.</i> (2013) ⁶⁵
Japan (3)	Fujita <i>et al.</i> (2003) ⁴⁴
	Kamada et al. (2013) ⁵⁴
	Koizumi <i>et al.</i> (2009) ⁵⁸
Belgium (2)	Opdenacker <i>et al.</i> (2011), ⁶³ (2008) ⁶⁴
Canada	Petrella <i>et al.</i> (2010) ⁷⁰

Sex of study participants

TABLE 27 Sex of study participants

Sex (number of studies)	Studies
Predominantly female (34)	Armit et al. (2005) ²⁸
	Burman <i>et al</i> (2011) ²⁹
	Caperchione and Mummery (2006) ³¹
	Costanzo and Walker (2008) ³⁴
	Cox et al. (2008) ³⁵
	Croteau <i>et al.</i> (2014) ³⁶
	Elley <i>et al.</i> (2003) ⁴⁰
	Finkelstein et al. (2008) ⁴¹
	Hageman <i>et al.</i> (2005) ⁴⁶
	Hamdorf <i>et al.</i> (1992), ⁴⁸ (1993) ⁴⁹
	Hekler <i>et al.</i> (2012) ⁵⁰
	Hooker <i>et al.</i> (2005) ⁵¹
	Hughes et al. (2009) ⁵²
	Irvine <i>et al.</i> (2013) ⁵³
	King et al. (2002), ⁵⁵ (2000), ⁵⁶ (2007) ⁵⁷
	Koizumi <i>et al.</i> (2009) ⁵⁸
	Lawton et al. (2008) ⁵⁹
	Martinson (2010), ⁶¹ (2008) ⁶²
	Pereira <i>et al.</i> (1998) ⁶⁹
	Prabu <i>et al.</i> (2012) ⁷²
	Purath <i>et al.</i> (2013) ⁷³
	Rowland <i>et al.</i> (1994) ⁷⁴
	Sawchuk <i>et al.</i> (2008) ⁷⁵
	Strath <i>et al.</i> (2011) ⁷⁷
	Walker <i>et al.</i> (2009), ⁸³ (2010) ⁸⁴
	Wilcox et al. (2008),87 (2009),88 (2009),89 (2006)90
Predominantly male (2)	Ackermann <i>et al.</i> (2005) ²⁷
	Werkman <i>et al.</i> (2010) ⁸⁵

TABLE 27 Sex of study participants (continued)

Sex (number of studies)	Studies
Mixed (27)	Burke <i>et al.</i> (2013) ³⁰
	Castro <i>et al.</i> (2001) ³²
	de Jong <i>et al.</i> (2006), ³⁷ (2007) ³⁸
	Dorgo <i>et al.</i> (2009) ³⁹
	Fries <i>et al.</i> (1993), ⁴² (1993) ⁴³
	Fujita <i>et al.</i> (2003) ⁴⁴
	Goldstein <i>et al.</i> (1999) ⁴⁵
	Halbert <i>et al.</i> (2000) ⁴⁷
	Kamada <i>et al.</i> (2013) ⁵⁴
	Marcus <i>et al.</i> (1997) ⁶⁰
	Opdenacker <i>et al.</i> (2011), ⁶³ (2008) ⁶⁴
	Pasalich <i>et al.</i> (2013) ⁶⁵
	Peels <i>et al.</i> (2012), ⁶⁶ (2012), ⁶⁷ (2013) ⁶⁸
	Petrella <i>et al.</i> (2010) ⁷⁰
	Pinto <i>et al.</i> (2005) ⁷¹
	Stevens <i>et al.</i> (1998) ⁷⁶
	van Keulen <i>et al.</i> (2011) ⁷⁸
	van Stralen <i>et al.</i> (2009), ⁷⁹ (2010), ⁸⁰ (2011), ⁸¹ (2009) ⁸²
	Wijsman <i>et al.</i> (2013) ⁸⁶
Not reported/unclear (1)	Coronini-Cronberg et al. (2012) ³³

Studies categorised by activity level of participants

TABLE 28 Studies categorised by activity level of participants

Activity level (number of studies)	Studies
Predominantly inactive (34)	Ackermann <i>et al.</i> (2005) ²⁷
	Armit <i>et al.</i> (2005) ²⁸
	Burman <i>et al.</i> (2011) ²⁹
	Burke <i>et al.</i> (2013) ³⁰
	Caperchione and Mummery (2006) ³¹
	Costanzo and Walker (2008) ³⁴
	Cox <i>et al.</i> (2008) ³⁵
	Croteau <i>et al.</i> (2014) ³⁶
	Elley <i>et al.</i> (2003) ⁴⁰
	Finkelstein et al. (2008) ⁴¹
	Hageman <i>et al.</i> (2005) ⁴⁶
	Hekler <i>et al.</i> (2012) ⁵⁰
	Hughes et al. (2009) ⁵² (overweight/obese)
	Irvine <i>et al.</i> (2013) ⁵³
	King et al. (2002), ⁵⁵ (2000), ⁵⁶ (2007) ⁵⁷
	Lawton <i>et al.</i> (2008) ⁵⁹
	Marcus <i>et al.</i> (1997) ⁶⁰
	Martinson (2010), 61 (2008) 62
	Opdenacker <i>et al.</i> (2011), ⁶³ (2008) ⁶⁴
	Pasalich <i>et al.</i> (2013) ⁶⁵
	Petrella <i>et al.</i> (2010) ⁷⁰
	Pinto <i>et al.</i> (2005) ⁷¹
	Purath <i>et al.</i> (2013) ⁷³
	Sawchuk <i>et al.</i> (2008) ⁷⁵
	Strath <i>et al.</i> (2011) ⁷⁷
	Wijsman <i>et al.</i> (2013) ⁸⁶
	Wilcox et al. (2008),87 (2009),88 (2009),89 (2006)90

TABLE 28 Studies categorised by activity level of participants (continued)

Activity level (number of studies)	Studies
Mixed physical activity levels/inactivity not described as inclusion	Castro <i>et al.</i> (2001) ³²
criterion (30)	Coronini-Cronberg ³³
	de Jong <i>et al.</i> (2006), ³⁷ (2007) ³⁸
	Dorgo <i>et al.</i> (2009) ³⁹
	Fries <i>et al.</i> (1993), ⁴² (1993) ⁴³
	Fujita <i>et al.</i> (2003) ⁴⁴
	Goldstein <i>et al.</i> (1999) ⁴⁵
	Halbert <i>et al.</i> (2000) ⁴⁷
	Hamdorf <i>et al.</i> (1992), ⁴⁸ (1993) ⁴⁹
	Hooker <i>et al.</i> (2005) ⁵¹
	Kamada <i>et al.</i> (2013) ⁵⁴
	Koizumi <i>et al.</i> (2009) ⁵⁸
	Peels et al. (2012), ⁶⁶ (2012), ⁶⁷ (2013) ⁶⁸
	Prabu <i>et al.</i> (2012) ⁷²
	Pereira <i>et al.</i> (1998) ⁶⁹
	Rowland <i>et al.</i> (1994) ⁷⁴
	Stevens <i>et al.</i> (1998) ⁷⁶
	van Keulen <i>et al.</i> (2011) ⁷⁸ (diagnosed hypertension)
	van Stralen <i>et al.</i> (2009), ⁷⁹ (2010), ⁸⁰ (2011), ⁸¹ (2009) ⁸²
	Walker <i>et al.</i> (2009), ⁸³ (2010) ⁸⁴
	Werkman <i>et al.</i> (2010) ⁸⁵

Studies categorised by socioeconomic status

TABLE 29 Studies categorised by SES

SES (number of studies)	Studies
Predominantly more highly educated/higher income (16)	Burman <i>et al.</i> (2011) ²⁹
	Castro <i>et al.</i> (2001) ³²
	Costanzo and Walker (2008) ³⁴
	Cox et al. (2008) ³⁵
	Croteau <i>et al.</i> (2014) ³⁶
	Finkelstein <i>et al.</i> (2008) ⁴¹
	Hageman <i>et al.</i> (2005) ⁴⁶
	Hekler <i>et al.</i> (2012) ⁵⁰
	Hughes <i>et al.</i> (2009) ⁵²
	Irvine et al. (2013) ⁵³
	Martinson (2010), ⁶¹ (2008) ⁶²
	Pasalich <i>et al.</i> (2013) ⁶⁵
	Pereira <i>et al.</i> (1998) ⁶⁹
	Purath <i>et al.</i> (2013) ⁷³
	Strath <i>et al.</i> (2011) ⁷⁷
Predominantly lower SES/basic education (1)	Burke <i>et al.</i> (2013) ³⁰
Predominantly minority ethnicity (1)	Sawchuk et al. (2008) ⁷⁵ (Native American)
Not reported/unclear (20)	Ackermann <i>et al.</i> (2005) ²⁷
	Armit <i>et al.</i> (2005) ²⁸
	Caperchione and Mummery (2006) ³¹
	de Jong <i>et al.</i> (2007) ³⁸
	Dorgo et al. (2009) ³⁹
	Elley <i>et al.</i> (2003) ⁴⁰
	Fries <i>et al.</i> (1993), ⁴² (1993) ⁴³
	Fujita <i>et al.</i> (2003) ⁴⁴
	Halbert <i>et al.</i> (2000) ⁴⁷
	Hamdorf <i>et al.</i> (1992), ⁴⁸ (1993) ⁴⁹
	Kamada et al. (2013) ⁵⁴
	King <i>et al.</i> (2002), ⁵⁵ (2000) ⁵⁶
	Koizumi <i>et al.</i> (2009) ⁵⁸

TABLE 29 Studies categorised by SES (continued)

SES (number of studies)	Studies
	Lawton <i>et al.</i> (2008) ⁵⁹
	Marcus <i>et al.</i> (1997) ⁶⁰
	Petrella <i>et al.</i> (2010) ⁷⁰
	Walker <i>et al.</i> (2009) ⁸³
Mixed (25)	Coronini-Cronberg <i>et al.</i> (2012) ³³
	de Jong <i>et al.</i> (2007) ³⁸
	Goldstein <i>et al.</i> (1999) ⁴⁵
	Hooker <i>et al.</i> (2005) ⁵¹
	King <i>et al.</i> (2007) ⁵⁷
	Opdenacker <i>et al.</i> (2011), ⁶³ (2008) ⁶⁴
	Peels <i>et al.</i> (2012), ⁶⁶ (2012), ⁶⁷ (2013) ⁶⁸
	Pinto <i>et al.</i> (2005) ⁷¹
	Prabu <i>et al.</i> (2012) ⁷²
	Rowland <i>et al.</i> (1994) ⁷⁴
	Stevens <i>et al.</i> (1998) ⁷⁶
	van Keulen <i>et al.</i> (2011) ⁷⁸
	van Stralen <i>et al.</i> (2009), ⁷⁹ (2010), ⁸⁰ (2011), ⁸¹ (2009) ⁸²
	Werkman <i>et al.</i> (2010) ⁸⁵
	Wijsman <i>et al.</i> (2013) ⁸⁶
	Wilcox et al. (2008), ⁸⁷ (2009), ⁸⁸ (2009), ⁸⁹ (2006) ⁹⁰

Appendix 4 Quality appraisal of qualitative studies

TABLE 30 Quality appraisal of qualitative studies

Author/year	1. Was there a clear statement of the aim of the research?	2. Is a qualitative methodology appropriate to address the aims of the research?	3. Was the recruitment strategy appropriate to the aims of the research?	4. Were the data collected in a way that addressed the research issue?	5. Has the relationship between researcher and participant been adequately considered?	6. Have ethical issues been taken into account?	7. Was the data analysis sufficiently rigorous?	8. Is there a clear statement of findings?	Overall risk based on concordance with criteria (lower/higher risk)	Details
Concordance wit	Concordance with criteria? Yes, No or Unclear	ır Unclear								
Arkenford (2006) ¹³⁰	>	>-	ם	>	ם	z	D	>	Higher	No discussion of why people did not participate. Data analysis methods were not reported. Ethical issues not reported
Barnes <i>et al.</i> (2002) ¹³⁴	>-	>	>	>	z	z	D	>	Higher	No discussion of relationship between researcher and participant. Data analysis methods not reported in detail. Ethical issues not reported
Barnett <i>et al.</i> (2013) ¹³²	>-	>	>	>	>	>-	>-	>	Lower	All criteria addressed to some extent
Beck <i>et al.</i> (2010) ¹³³	>-	>-	>-	>-	z	>-	>-	>	Lower	No discussion of relationship between researcher and participant
Berg <i>et al.</i> (2002) ¹⁵⁶	>-	>-	>	>	>	>-	n	>	Lower	Data analysis details were brief
Berry <i>et al.</i> (2009) ⁷⁷⁹	>	>-	>	>-	z	>	ے ت	>	Lower	No discussion of relationship between researcher and participant. Ethics approval sought but ethical issues not discussed
Brown <i>et al.</i> (1999) ¹⁷⁰	>-	>-	>-	>-	> -	z	D	> -	Lower	Ethical issues not reported. Reporting on data analysis is brief
Cooper and Thomas (2002) ¹⁴¹	>	>-	>-	>-	>	Z	ے ت	>	Lower	Data collection methods reported only briefly. Data analysis details not reported. Ethical issues not discussed
Dionigi (2006) ¹⁷¹	>-	> -	D	>-	> -	Z	> -	> -	Lower	Recruitment strategy not detailed and ethical issues not discussed

Author/year	1. Was there a clear statement of the aim of the research?	2. Is a qualitative methodology appropriate to address the aims of the research?	3. Was the recruitment strategy appropriate to the aims of the research?	4. Were the data collected in a way that addressed the research issue?	5. Has the relationship between researcher and participant been adequately considered?	6. Have ethical issues been taken into account?	7. Was the data analysis sufficiently rigorous?	8. Is there a clear statement of findings?	Overall risk based on concordance with criteria (lower/higher risk)	Details
Drummond (2003) ¹⁷³	>-	> -	ם	>	> -	z	>	>-	Lower	Recruitment strategy not detailed and ethical issues not discussed
Duncan (1994) ¹⁵¹	>-	>-	D.	>	>	z	>	>-	Lower	Recruitment strategy not detailed and ethical issues not discussed
Duncan e <i>t al.</i> (1995) ¹⁵²	>	>-	D.	>	>-	z	>	>	Lower	As above
Evans and Sleap (2012) ¹³⁵	>	>	>	>	z	ם	>	>	Lower	No discussion of relationship between researcher and participant. Ethics approval sought but ethical issues not discussed
Finch (1997) ¹³¹	>	>	D	>	z	z	>	D	Higher	Recruitment details brief. No discussion of relationship between researcher and participant. Ethical issues not discussed
Fournier and Fine (1990) ¹⁵⁴	>	>	z	>	>	z	z	ח	Higher	Recruitment, data analysis methods and ethical issues not reported. Findings clear but discussion brief
Freene <i>et al.</i> (2014) ¹⁶⁸	>-	>-	>	>	>	⊐	z	> -	Lower	Ethical approval sought, no other factors discussed. No details of data analysis
Gallagher e <i>t al.</i> (2010) ¹⁶⁵	>	>	n	>	٦	z	>	>	Higher	Recruitment details brief. No discussion of relationship between researcher and participant. Ethical issues not discussed
Garmendia <i>et al.</i> (2013) ¹⁸⁴	>	>	>	>	z	ם	n n	>	Lower	Recruitment details brief. No discussion of relationship between researcher and participant. Ethical approval sought, ethical issues not discussed
										continued

TABLE 30 Quality appraisal of qualitative studies (continued)

Author/year	1. Was there a clear statement of the aim of the research?	2. Is a qualitative methodology appropriate to address the aims of the research?	3. Was the recruitment strategy appropriate to the aims of the research?	4. Were the data collected in a way that addressed the research issue?	5. Has the relationship between researcher and participant been adequately considered?	6. Have ethical issues been taken into account?	7. Was the data analysis sufficiently rigorous?	8. Is there a clear statement of findings?	Overall risk based on concordance with criteria (lower/higher risk)	Details
Genoe and Singleton (2006) ¹⁷⁸	>	>	>	>	>	z	>	>	Lower	Ethical issues not discussed
Gibson <i>et al.</i> (2002) ¹⁴⁷	>	>-	>	>	D	z	>	>	Lower	Ethical issues not discussed
Gibson <i>et al.</i> (2003) (same study as above) ¹⁴⁸	>	>-	>	>	⊃.	z	>-	>	Lower	Ethical issues not discussed
Gonzales and Keller (2004) ¹⁶⁶	>	>-	D	>	>	>	z	>	Lower	Data analysis methods not reported
Grant (2001) ¹⁷⁶	>	>	D	>	D	>-	>-	>	Lower	Recruitment details brief. No discussion of relationship between researcher and participant
Hall <i>et al.</i> (2007) ¹⁷⁵	>-	>-	>-	>	⊃	>	>-	>	Lower	No discussion of relationship between researcher and participant
Hardcastle and Taylor (2001) ¹³⁶	>	>-	Z	>	> -	>	>-	>	Lower	No details of recruitment strategy or sample characteristics
Hardcastle and Taylor (2005) ¹³⁷	> -	>-	D	>	>	z	>-	>	Lower	No details of recruitment strategy or discussion of ethical issues
Henderson and Ainsworth (2000) ¹⁵⁹	>-	>-	>-	>-	>-	>	>-	>	Lower	No comment
Henwood <i>et al.</i> (2011) ¹⁶⁷	>	>	D.	>	>	z	>-	>	Lower	Relationship between researcher and participant and ethical issues not discussed
Heuser (2007) ¹⁷²	>	>-	D.	>	>	z	>-	>	Lower	Brief details of recruitment strategy. No discussion of ethical issues

Author/year	1. Was there a clear statement of the aim of the research?	2. Is a qualitative methodology appropriate to address the aims of the research?	3. Was the recruitment strategy appropriate to the aims of the research?	4. Were the data collected in a way that addressed the research issue?	5. Has the relationship between researcher and participant been adequately considered?	6. Have ethical issues been taken into account?	7. Was the data analysis sufficiently rigorous?	8. Is there a clear statement of findings?	Overall risk based on concordance with criteria (lower/higher risk)	Details
Horne <i>et al.</i> (2010) ¹⁴³	>-	>-	n	>-	n	>	>-	>	Lower	No discussion of researcher position
Horne <i>et al.</i> (2012) ¹⁴⁴	>-	> -	D.	>	n n	z	>	>-	Higher	The reader is referred to other publications for more detail
Jancey <i>et al.</i> (2009) ¹⁷⁴	>	>-	>	D	z	z	> -	>	Higher	Brief details of recruitment strategy. No discussion of researcher position or ethical issues
Juarbe <i>et al.</i> (2002) ¹⁶⁰	>-	>-	>-	>-	Z	>	>-	>	Lower	No discussion of researcher position
Khoury-Murphy and Murphy (1992) ¹⁵³	>-	>	n	n	>	z	⊃	>-	Higher	No details of how data were collected or analysed
Kleiber (2009) ¹⁴⁶	>	>-	>	>	z	z	>-	>	Lower	No discussion of researcher position or ethical issues
Kluge (2002) ¹⁶¹	>-	>-	>-	>-	>-	⊃	>-	>	Lower	Ethical issues partially addressed
Langley and Knight (1999) ¹⁵⁵	>-	>-	n	>-	n	z	>-	>-	Higher	No discussion of researcher position or ethical issues
Lavisso Mourey et al. (2001) ¹⁶²	>	>	>	>	Z	D.	D	>	Higher	No discussion of researcher position. Ethical issues and data analysis partially addressed
Leichty and Yarnal (2010) ¹⁵⁷	>-	>-	>	>-	>-	\supset	>	>-	Lower	No discussion of ethical issues
Leichty <i>et al.</i> (2012) ¹⁴⁵	>-	>-	>-	>-	>-	\supset	>-	>-	Lower	No discussion of ethical issues
Liechty and Genoe (2013) ¹⁵⁰	>-	>-	>-	>-	>-	\supset	>-	>-	Lower	No discussion of ethical issues
Moore <i>et al.</i> (2011) ¹³⁹	> -	>-	>-	>	n	>	>	>	Lower	No discussion of researcher position
Nadasen (2007) ¹⁸²	>	>	>-	>-	>-	D	>-	>-	Lower	No discussion of ethical issues
										continued

TABLE 30 Quality appraisal of qualitative studies (continued)

Author/year	1. Was there a clear statement of the aim of the research?	2. Is a qualitative methodology appropriate to address the aims of the research?	3. Was the recruitment strategy appropriate to the aims of the research?	4. Were the data collected in a way that addressed the research issue?	5. Has the relationship between researcher and participant been adequately considered?	6. Have ethical issues been taken into account?	7. Was the data analysis sufficiently rigorous?	8. Is there a clear statement of findings?	Overall risk based on concordance with criteria (lower/higher risk)	Details
Nadasen (2008) ¹⁸³	>	>	>	>	>-	ח	>	>	Lower	No discussion of ethical issues
O'Brien Cousins (2001) ¹⁸¹	>-	>-	>	>-	>-	>-	>	>-	Lower	No comment
Paulson (2005) ¹⁴⁰	>-	>	>-	>-	>-	>-	>-	>-	Lower	No comment
Pekmezi <i>et al.</i> (2013) ¹⁶³	>	>	ח	>	ח	z	>-	>	Higher	No discussion of recruitment strategy, researcher position or ethical issues
Poole (2001) ¹⁶⁹	>	>	>	>	>-	Z	z	>	Lower	Data analysis ethical issues are not reported
Scanlon-Mogel and Roberto (2004) ¹⁴⁹	>-	>-	⊃	>-	n n	Z	>-	>	Higher	Limited generalisability outside sample
Stathi <i>et al.</i> (2004) ¹³⁸	>	>	>	>	z	D	>-	>	Lower	No discussion of researcher position or ethical issues
Stead <i>et al.</i> (1997) ¹⁴²	>-	>	ח	>-	z	z	z	>	Higher	Recruitment strategy, researcher position, ethical issues and data analysis details not reported
Walcott-McQuigg and Prohaska (2001)¹ ⁶⁴	> -	>-	> -	>-	>-	>	D D	>	Lower	Requires more detail in some sections
Weeks <i>et al.</i> (2008) ¹⁸⁰	>	>	D	>	>-	D	>	>-	Lower	Requires more detail in some sections
Wilcox et al. (2005) ¹⁵⁸	> -	>-	⊃	>	z	n n	>	>	Higher	Recruitment strategy, researcher position, some ethical issues not reported
Winston <i>et al.</i> (2007) ⁷⁷	>-	>-	>	>-	>-	D	D	> -	Lower	Ethical issues and data analysis details only briefly reported

N, no; U, unclear; Y, yes. Higher N= 14; lower N=41.

Appendix 5 Studies excluded at full-paper review

Excluded first search

TABLE 31 Studies excluded at full-paper review

Study	Reason
Mowlam A, Bridges S, Gill V, MacGregor A, Ranasinghe J, Tideswell E. <i>Active at 60: Local Evaluation Research: Final Report: Research Summary.</i> London: Crown Copyright, 2012	Very limited 'anecodatal' physical activity evidence
Agmon M, Perry CK, Phelan E, Demiris G, Nguyen HQ, Agmon M, et al. A pilot study of Wii Fit exergames to improve balance in older adults. <i>J Geriatr Phys Ther</i> 2011; 34 :161–7	Elderly (mean age 84 years) measures balance
Alburquerque-Sendin F, Mariano EB, Brandao-Santana N, Rebelatto DAN, Rebelatto JR. Effects of an adapted physical activity program on the physical condition of elderly women: an analysis of efficiency. <i>Revista Brasileira de Fisioterapia</i> 2012; 16 :328–36	Association between activity and health, not about the programme
An S, Lee Y, Kim JT. The effect of the public exercise environment on the physical activity for the active ageing of the elderly. <i>Indoor Built Environ</i> 2013; 22 :319–31	Association data physical activity and environment
Anderson, R. Exercise and Dietary Behaviour Change in a Sample of Midlife Australian Women. PhD by publication. Brisbane, QLD, Australia: Queensland University of Technology; 2008	Unable to source thesis, paper from same study identified
Angevaren M, Aufdemkampe G, Verhaar H, Aleman A, Vanhees L. Physical activity and enhanced fitness to improve cognitive function in older people without known cognitive impairment. <i>Cochrane Database Syst Rev</i> 2008; 16 :CD005381	Measures cognitive function
Atienza AA, Oliveira B, Fogg BJ, King AC. Using electronic diaries to examine physical activity and other health behaviors of adults age 50+. <i>J Aging Phys Activity</i> 2006; 14 :192–202	Acceptability of electronic exercise diaries
Babazono A, Kame C, Ishihara R, Yamamoto E, Hillman AL. Patient motivated prevention of lifestyle-related disease in Japan. A randomized controlled clinical trial. <i>Dis Manage Health Outcomes</i> 2007; 15 :119–26	Not relevant
Baker MK, Kennedy DJ, Bohle PL, Campbell DS, Knapman L, Grady J, et al. Efficacy and feasibility of a novel tri-modal robust exercise prescription in a retirement community: a randomized, controlled trial. <i>J Am Geriatr Soc</i> 2007; 55 :1–10	Exclude age (mean 76.6 years)
Berger U, Der G, Mutrie N, Hannah MK. The impact of retirement on physical activity. <i>Ageing Soc</i> 2005; 25 :181–95	Association data
Bird M, Hill KD, Ball M, Hetherington S, Williams AD. The long-term benefits of a multi-component exercise intervention to balance and mobility in healthy older adults. <i>Arch Gerontol Geriat</i> 2011; 52 ;211–16	Strength and resistance rather than physical activity
Bjornsdottir G, Arnadottir SA, Halldorsdottir S, Bjornsdottir G, Arnadottir SA, Halldorsdottir S. Facilitators of and barriers to physical activity in retirement communities: experiences of older women in urban areas. <i>Phys Ther</i> 2012; 92 :551–62	Elderly (age 72–97 years; mean age 84 years)
Boyette LW, Sharon BF, Brandon LJ. Exercise adherence for a strength training program in older adults. <i>J Nutrition Health Aging</i> 1997; 1 :93–7	Not qualitative
Bratvata DM, Smith-Spangler C, Sundaram V, Gienger AL, Lin N, Lewis R, <i>et al.</i> Using pedometers to increase physical activity and improve health: a systematic review. JAMA 2007; 298 :2296–304	Review
Brawley LR, Rejeski WJ, King AC. Promoting physical activity for older adults – the challenges for changing behavior. <i>Am J Prev Med</i> 2003; 25 :172–83	Discussion paper

continued

TABLE 31 Studies excluded at full-paper review (continued)

Study	Reason
Brown AK, Liu-Ambrose T, Tate R, Lord SR, Brown AK, Liu-Ambrose T, et al. The effect of group-based exercise on cognitive performance and mood in seniors residing in intermediate care and self-care retirement facilities: a randomised controlled trial. BJSM Online 2009; 43 :608–14	Measures mood not physical activity
Brown WJ, Heesch KC, Miller YD. Life events and changing physical activity patterns in women at different life stages. <i>Ann Behav Med</i> 2009; 37 :294–305	Association data
Bryant E, Trew M, Bruce A, Bryant E, Trew M, Bruce A. Case report: activity after retirement. <i>Physiother Res Int</i> 2006; 11 :51–5	Single case study discussion paper
Fitzpatrick TR, Vinick BH, Bushfield S. Anticipated and experienced changes in activities after husbands retire. <i>J Gerontol Soc Work</i> 2005; 46 :69–84	Questionnaire data
Calder CG, Mannion J, Metcalf PA. Low-intensity whole-body vibration training to reduce fall risk in active, elderly residents of a retirement village. <i>J Am Geriatr Soc</i> 2013; 61 :1424–6	Elderly (mean age 80.1 years)
Carlson JA, Sallis JF, Conway TL, Saelens BE, Frank LD, Kerr J, et al. Interactions between psychosocial and built environment factors in explaining older adults' physical activity. Prev Med 2012; 54 :68–73	Association data
Carral JMC, Perez CA. Effects of high-intensity combined training on women over 65. <i>Gerontology</i> 2007; 53 :340–6	Measures balance/flexibility not physical activity
Caudroit J, Stephan Y, Le SC, Caudroit J, Stephan Y, Le Scanff C. Social cognitive determinants of physical activity among retired older individuals: an application of the health action process approach. <i>Br J Health Psychol</i> 2011; 16 :404–17	Association data
Cheadle A, Egger R, LoGerfo JP, Schwartz S, Harris JR. Promoting sustainable community change in support of older adult physical activity: evaluation findings from the Southeast Seattle Senior Physical Activity Network (SESphysical activityN). <i>J Urban Health Bull New York Acad Med</i> 2010; 87 :67–75	No measure of physical activity
Cheng SP, Tsai TI, Lii YK, Yu S, Chou CL, Chen IJ. The effects of a 12-week walking program on community-dwelling older adults. <i>Res Q Exerc Sport</i> 2009; 80 :524–32	Not trying to increase physical activity
Chung S, Domino ME, Stearns SC, Popkin BM. Retirement and physical activity: analyses by occupation and wealth. <i>Am J Prev Med</i> 2009; 36 :422–8	Association data
Clifton J. Ageing and Well-Being in an International Context. Politics of ageing working paper no 3; 2009. URL: www.ippr.org/files/images/media/files/publication/2011/05/getting_on_1744.pdf?noredirect=1 (accessed 19 April 2016)	Discussion paper
Cohen-Mansfield J, Dakheel-Ali M, Frank JK, Cohen-Mansfield J, Dakheel-Ali M, Frank JK. The impact of a Naturally Occurring Retirement Communities service program in Maryland, USA. <i>Health Promot Int</i> 2010; 25 :210–20	Mean age 80 years, not physical activity
Collins T. Managing widowhood in later life: the challenges encountered. <i>Int J Ther Rehabil</i> 2014; 21 :69–76	Not physical activity (impact of widowhood)
Conn VS, Tripp-Reimer T, Maas ML. Older women and exercise: Theory of planned behavior beliefs. <i>Public Health Nurs</i> 2003; 20 :153–63	Scales, not qualitative
Crombie IK, Irvine L, Williams B, McGinnis AR, Slane PW, Alder EM <i>et al.</i> Why older people do not participate in leisure time physical activity: a survey of activity levels, beliefs and deterrents. <i>Age Ageing</i> 2004; 33 :287–92	Association data
Cunningham DA, Howard JH, Rechnitzer physical activity, Donner AP. Exercise training of men at retirement: a clinical trial. <i>J Gerontology</i> 1987; 42 :17–23	Exclude 1987
Curfman Janssen MA. The effects of a leisure education program on perceptions of quality of life in older adults. <i>Dissertation Abstracts International: Section B: The Sciences and Engineering</i> 2000; 60 (10-B)	Not within scope
Cyarto EV, Brown WJ, Marshall AL, Cyarto EV, Brown WJ, Marshall AL. Retention, adherence and compliance: important considerations for home- and group-based resistance training programs for older adults. <i>J Sci Med Sport</i> 2006; 9 :402–12	Elderly (mean age 80 ± 6 years)

TABLE 31 Studies excluded at full-paper review (continued)

Study	Reason
Darling CA, Darling CA. Women in midlife: Stress, health and life satisfaction. <i>Stress Health</i> 2012; 28 :31–40	Association data
De Greef KP, Deforche BI, Ruige JB, Bouckaert JJ, Tudor-Locke CE, Kaufman JM, et al. The effects of a pedometer-based behavioral modification program with telephone support on physical activity and sedentary behavior in type 2 diabetes patients. <i>Patient Educ Couns</i> 2011; 84 :275–9	Diabetic adults, all ages
Delecluse C, Colman V, Roelants M, Verschueren S, Derave W, Ceux T, <i>et al.</i> Exercise programs for older men: mode and intensity to induce the highest possible health-related benefits. <i>Prev Med</i> 2004; 39 :823–33	Comparison of different exercise methods on clinical/ sport outcomes
Dubbert PM, Morey MC, Kirchner KA, Meydrech EF, Grothe K. Counseling for home-based walking and strength exercise in older primary care patients. <i>Arch Intern Med</i> 2008; 168 :979–86	Elderly frail (physical function limitations)
Dwyer GB, Dwyer ES, Dwyer GB, Dwyer ES. Participation and psychological changes among retirees in a corporate fitness program. <i>Am J Health Promot</i> 236; 6 :167–8	Measures disease risk, not physical activity
Evenson KR, Rosamond WD, Cai J, Diez-Roux AV, Brancati FL. Influence of retirement on leisure-time physical activity: the Atherosclerosis Risk in Communities study. <i>Am J Epidemiol</i> 2002; 155 :692–9	Association data
Farquhar JC, Wrosch C, Pushkar D, Li KZ, Farquhar JC, Wrosch C, et al. The value of adaptive regret management in retirement. Int J Aging Hum Dev 2013; 76 :99–121	Association data
Farran CJ, Staffileno BA, Gilley DW, Mccann JJ, Li Y, Castro CM, et al. A lifestyle physical activity intervention for caregivers of persons with Alzheimer's disease. <i>Am J Alzheimers Disease Other Dementias</i> 2008; 23 :132–42	Adults over 21 years of age
Feinglass J, Thompson JA, He XZ, Witt W, Chang RW, Baker DW, et al. Effect of physical activity on functional status among older middle-age adults with arthritis. <i>Arthritis Rheum</i> 2005; 53 :879–85	Study protocol only
Fitzpatrick TR, Vinick BH, Bushfield S. Anticipated and experienced changes in activities after husbands retire. <i>J Gerontol Soc Work</i> 2005: 46 :69–84	Not qualitative
Floyd FJ, Haynes SN, Doll ER, Winemiller D, Lemsky C, Burgy TM, et al. Assessing retirement satisfaction and perceptions of retirement experiences. <i>Psychol Aging</i> 1992; 7 :609–21	Not intervention or qualitative
Fonseca AM, Paúl C. Health and aging: does retirement transition make any difference? Rev Clin Gerontol 2003; 13 :257–60	Association data
Frändin K, Johannesson K, Grimby G. Physical activity as part of an intervention program for elderly persons in Göteborg. <i>Scand J Med Sci Sports</i> 1992; 2 :218–24	Exclude age (76 years)
Frank J, Frost H, Haw S. <i>Promoting Health and Wellbeing in Later Life: Interventions in Primary Care and Community Settings</i> . Scottish Collaboration for Public Health Research and Policy, Edinburgh: Scottish Collaboration for Public Health Research and Policy; 2010	Exclude review, reference list checked
Gibson HJE. Leisure and later life: Past, present and future. <i>Leisure Studies</i> 2006; 25 :397–401	Discussion paper
Grimby A, Johansson AK, Sundh V, Grimby G, Grimby A, Johansson AK, et al. Walking habits in elderly widows. <i>Am J Hosp Palliat Care</i> 2008; 25 :81–7	Associational data
Grove NC. Motivating the well elderly to exercise. <i>J Community Health Nursing</i> 1999; 16 :179–89	Evaluates methods of recruitment
Gunnarsson E. 'I think I have had a good life': the everyday lives of older women and men from a lifecourse perspective. <i>Ageing Soc</i> 2009; 29 :33–48	Elderly (aged 75–90 years), not physical activity
Gusi N, Reyes MC, Gonzalez-Guerrero JL, Herrera E, Garcia JM. Cost-utility of a walking programme for moderately depressed, obese, or overweight elderly women in primary care: a randomised controlled trial. <i>BMC Public Health</i> 2008; 8 :231	Only cost-effectiveness outcomes, nothing about increasing physical activity

TABLE 31 Studies excluded at full-paper review (continued)

Study	Reason
Hagiwara A, Hayashi Y, Nakamura Y, Muraoka I. Effects of group- versus home-based walking intervention on lifestyle activity. <i>Japanese J Phys Fitness Sports Med</i> 2000; 49 :571–9	Japanese, no English abstract
Harris T, Kerry S, Victor C, Ekelund U, Woodcock A, Iliffe S, et al. Randomised controlled trial of a complex intervention by primary care nurses to increase walking in patients aged 60–74 years: protocol of the physical activity CE-Lift (Pedometer Accelerometer Consultation Evaluation – Lift) trial. <i>BMC Public Health</i> 2013; 13 :5	Protocol paper
Harris T, Kerry SM, Victor CR, Shah SM, Iliffe S, Ussher M <i>et al.</i> PACE-UP (Pedometer and consultation evaluation – UP) – a pedometer-based walking intervention with and without practice nurse support in primary care patients aged 45–75 years: study protocol for a randomised controlled trial. <i>Trials</i> 2013; 14 :418	Study protocol
Hembree LD. Exercise and its effect on hopelessness and depression in an aging female population in eastern Oklahoma. Dissertation Abstracts International Section A: Humanities and Social Sciences 2001; 61 (9-A)	Exclude out of scope
Henkens K, van SH, Gallo W, Henkens K, van Solinge H, Gallo W. Re: 'Aging, retirement, and changes in physical activity: prospective cohort findings from the GLOBE study'. <i>Am J Epidemiol</i> 2007; 166 :616–17	Comment only
Henkens K, van Solinge H, Gallo WT. Effects of retirement voluntariness on changes in smoking, drinking and physical activity among Dutch older workers. <i>Eur J Public Health</i> 2008; 18 :644–9	Association data
Hertogh EM, Vergouwe Y, Schuit AJ, Peeters PH, Monninkhof EM. Behavioral changes after a 1-yr exercise program and predictors of maintenance. <i>Med Sci Sports Exerc</i> 2010; 42 :886–92	Population
Higgs P, Nazroo J, Scherger S. Leisure activities and retirement: do structures of inequality change in old age? <i>Ageing Soc</i> 2011; 31 :146–72	Association data
Hildebrand M, Neufeld P, Hildebrand M, Neufeld P. Recruiting older adults into a physical activity promotion program: Active Living Every Day offered in a naturally occurring retirement community. <i>Gerontologist</i> 2009; 49 :702–10	Reviews methods of recruitment
Hill K, Choi W, Smith R, Condron J. Tai Chi in Australia: acceptable and effective approach to improve balance and mobility in older people? <i>Australas J Ageing</i> 2005; 24 :9–13	Outcome measure balance (not physical activity)
Hill K, Smith R, Fearn M, Rydberg M, Oliphant R. Physical and psychological outcomes of a supported physical activity program for older carers. <i>J Aging Physical Activity</i> 2007; 15 :257–71	Population older carers
Hirvensalo M, Heikkinen E, Lintunen T, Rantanen T. The effect of advice by health care professionals on increasing physical activity of older people. <i>Scand J Med Sci Sports</i> 2003; 13 :231–236	Not qualitative
Howard JH, Rechnitzer PA, Cunningham DA, Donner AP. Change in Type A behaviour a year after retirement. <i>Gerontologist</i> 1986; 26 :643–9	Exclude 1986
Hudson K. Active ageing. Health Club Management 1949; Nov/Dec 2011: 49–51	Promotional material
Im EO, Ko Y, Hwang H, Chee W, Stuifbergen A, Lee H, <i>et al</i> . Asian American Midlife Women's Attitudes Toward Physical Activity. <i>JOGNN</i> 2012; 41 :650–8	Mean age 49 years
Jette AM, Harris BE, Sleeper L, Lachman ME, Heislein D, Giorgetti M, et al. A home-based exercise program for nondisabled older adults. <i>J Am Geriatr Soc</i> 1996; 44 :644–9	Measures muscle strength, psychological well-being
Johnson JA, McIlroy WE, Roy E, Papaioannou A, Thabane L, Giangregorio L, et al. Feasibility study of walking for exercise in individuals living in assisted living settings. J Geriatr Phys Ther 2013; 36 :175–81	Pilot study focusing on feasibility of recruitment
Jonsson H, Jonsson H. The first steps into the third age: the retirement process from a Swedish perspective. <i>Occup Ther Int</i> 2011; 18 :32–8	No data on physical activity

TABLE 31 Studies excluded at full-paper review (continued)

Study	Reason
Kerr J, Rosenberg DE, Nathan A, Millstein RA, Carlson JA, Crist K, et al. Applying the ecological model of behavior change to a physical activity trial in retirement	Exclude
communities: description of the study protocol. <i>Contemp Clin Trials</i> 2012; 33 :1180–8	Study protocol
King AC, Haskell WL, Taylor CB, Kraemer HC, DeBusk RF. Group-versus home-based exercise training in healthy older men and women: A community-based clinical trial. J Am Med Assoc 1991; 266 :1535–42	Review
King AC, Haskell WL, Young DR, Oka RK, Stefanick ML. Long-term effects of varying intensities and formats of physical activity on participation rates, fitness, and lipoproteins lipoproteins in men and women aged 50 to 65 years. <i>Circulation</i> 1995; 91 :2596–604	Measures treadmill performance and heart disease risk factors
Kowal J, Fortier MS. Physical activity behavior change in middle-aged and older women: the role of barriers and of environmental characteristics. <i>J Behav Med</i> 2007; 30 :233–42	Not qualitative
Krahe LME-MA, Krahe LM. Leisure participation and the life, health, leisure and retirement satisfaction of retirees: A case study of Port Macquarie, Australia. <i>Int J Disability Human Develop</i> 2011; 10 :109–15	Association data
Krampe J, Musterman K. Shall We Skype Dance? Connecting Nursing Students With Older Adults Via Skype for Dance-Based Therapy. <i>Cin-Computers Inform Nurs</i> 2013; 31 :151–4	Discussion paper
Kuvaja-Kollner V, Valtonen H, Komulainen P, Hassinen M, Rauramaa R, Kuvaja-Kollner V, et al. The impact of time cost of physical exercise on health outcomes by older adults: the DR's EXTRA Study. Eur J Health Econ 2013; 14 :471–9	Association data
Lalonde B, Hooyman N, Blumhagen J. Long-term outcome effectiveness of a health promoting program for the elderly: The Wallingford Wellness Project. <i>J Gerontol Soc Work</i> 1998; 13 :95–112	General health not physical activity
Li FZ, Fisher KJ, Bauman A, Ory MG, Chodzko-Zajko W, Harmer P, et al. Neighborhood influences on physical activity in middle-aged and older adults: A multilevel perspective. J Aging Phys Activ 2005; 13 :87–114	Review of built environment influences
Lindström J, Eriksson JG, Valle TT, Aunola S, Cepaitis Z, Hakumäki M, et al. Prevention of diabetes mellitus in subjects with impaired glucose tolerance in the Finnish diabetes prevention study: results from a randomized clinical trial. J Am Soc Nephrol 2003; 14 :S108–S113	Lifestyle intervention for diabetes
Lindström J, Louheranta A, Mannelin M, Rastas M, Salminen V, Eriksson J, et al. The Finnish Diabetes Prevention Study (DPS). <i>Diabetes Care</i> 2003; 26 :3230–6	Lifestyle intervention for diabetes
Lindström J, Absetz P, Hemio K, Peltomaki P, Peltonen M. Reducing the risk of type 2 diabetes with nutrition and physical activity – efficacy and implementation of lifestyle interventions in Finland. <i>Public Health Nutr</i> 2010; 13 :993–9	Lifestyle intervention for diabetes
Liptak JJ. Preretirement counseling: Integrating the leisure planning component. Career Development Q 1990; 38 :360–7	Discussion paper.
Lord SR, Castell S, Corcoran J, Dayhew J, Matters B, Shan A, <i>et al.</i> The effect of group exercise on physical functioning and falls in frail older people living in retirement villages: a randomized, controlled trial. <i>J Am Geriatr Soc</i> 2003; 51 :1685–92	Elderly falls (age 79.5 ± 6.4 years)
Lord SR, Ward JA, Williams P, Strudwick M. The effect of a 12-month exercise trial on balance, strength, and falls in older women: a randomized controlled trial. <i>J Am Geriatr Soc</i> 2005; 43 :1198–206	Outcome related to falls, no measure of physical activity
MacRae PG, Asplund LA, Schnell JF, Ouslander JG, Abrahamse A. Walking program for nursing home residents: Effects on walk endurance, physical activity, mobility, and quality of life. <i>J Am Geriatrics Soc</i> 1996; 44 :175–80	Exclude > 80 years of age living in residential care
Matteson MA: Effects of a cognitive behavioral approach and positive reinforcement on exercise for older adults. <i>Educ Gerontol</i> 1989, 5 :497–513	Exclude 1989
McMahon S, Fleury J. External validity of physical activity interventions for community-dwelling older adults with fall risk: a quantitative systematic literature review. J Adv Nurs 2012; 68 :2140–54	Review of intervention validity

continued

TABLE 31 Studies excluded at full-paper review (continued)

Study	Reason
Mein GK, Shipley MJ, Hillsdon M, Ellison GT, Marmot MG. Work, retirement and physical activity: cross-sectional analyses from the Whitehall II study. <i>Eur J Public Health</i> 2005; 15 :317–22	Exclude association data
Merom D, Cumming R, Mathieu E, Anstey KJ, Rissel C, Simpson JM, et al. Can social dancing prevent falls in older adults? a protocol of the Dance, Aging, Cognition, Economics (DAnCE) fall prevention randomised controlled trial. BMC Public Health 2013; 13 :477	Measures falls not physical activity (elderly)
Midanik LT, Soghikian K, Ransom LJ, Tekawa IS. The effect of retirement on mental-health and health behaviors – the Kaiser Permanent Retirement Study. <i>J Gerontol B Psychol Sci Soc Sci</i> 1995; 50 :S59–S61	Exclude association data
Mitros M. Evaluation of the stay in balance wellness program: an interdisciplinary, multi-component falls prevention program. <i>Dissertation Abstracts International: Section B: The Sciences and Engineering</i> 6021; 71 (10-B)	Falls
Modra AK, Black DR: Peer-led minimal intervention: An exercise approach for elderly women. <i>Am J Health Behavior</i> 1999, 23 :52–60	Elderly: over 75 years of age
Morey MC, Cowper PA, Feussner JR, DiPasquale RC, Crowley GM, Sullivan RJ Jr. Two-year trends in physical performance following supervised exercise among community-dwelling older veterans. <i>J Am Geriatrics Soc</i> 1991; 39 :986–92	Flexibility and strength outcomes only
Muller AM, Khoo S. Non-face-to-face physical activity interventions in older adults: a systematic review. <i>Int J Behav Nut Phys Activity</i> 2014; 11 :35	Review, checked references
Navarro FM, Rabelo JF, Faria ST, Lopes MC, Marcon SS, Navarro FM, et al. [Perceptions of a group of elderly people regarding the influence of physical activity on their lives.] Rev Gaucha Enferm 2008;29:596–603	Association data
Nicolaisen M, Thorsen K, Eriksen SH, Nicolaisen M, Thorsen K, Eriksen SH. Jump into the void? Factors related to a preferred retirement age: gender, social interests, and leisure activities. <i>Int J Aging Hum Dev</i> 2012; 75 :239–71	Association data (from abstract)
Oakley C, Pratt J. Voluntary work in the lives of post-retirement adults. <i>Brit J Occupation Ther</i> 1997; 60 :273–6	Association data
Oneill K, Reid G. Perceived barriers to physical-activity by older adults. <i>Can J Public Health</i> 1991; 82 :392–6	Questionnaire data
Patterson I. Participation in leisure activities by older adults after a stressful life event: the loss of a spouse. <i>Int J Aging Hum Dev</i> 1996; 42 :123–42	Not physical activity (impact of widowhood)
Petkoska J, Earl JK, Petkoska J, Earl JK. Understanding the influence of demographic and psychological variables on retirement planning. <i>Psychol Aging</i> 2009; 24 :245–51	Association data, not about physical activity
Plachy JK, Kovách M, Bognár J. Improving flexibility and endurance of elderly women through a six-month training programme. <i>Human Movement</i> 2012; 13 :22–7	Measures flexibility not physical activity
Pomeroy SLH. <i>Increasing Physical Activity in Rural Elderly</i> . PhD thesis. Columbia, MO: University of Missouri; 2003	Out of scope
Price CA, Nesteruk O, Price CA, Nesteruk O. Creating retirement paths: examples from the lives of women. <i>J Women Aging</i> 2010; 22 :136–49	Not about physical activity
Rejeski WJ, Marsh AP, Chmelo E, Prescott AJ, Dobrosielski M, Walkup MP, et al. The Lifestyle Interventions and Independence for Elders Pilot (LIFE-P): 2-year follow-up. J Gerontology Series A-Biol Sci Med Sci 2009; 64 :462–7	70+ years frail ('compromised function')
Resnick B, Resnick B. A seven step approach to starting an exercise program for older adults. <i>Patient Educ Couns</i> 2000; 39 :243–52	Measures adherence, population > 80 years
Richardson CR, Newton TL, Abraham JJ, Sen A, Jimbo M, Swartz AM. A meta-analysis of pedometer-based walking interventions and weight loss. <i>Ann Family Med</i> 2008; 6 :1	Review
Richter DL. Disincentives to participation in planned exercise activities among older adults. <i>J Health Behav Educ Promotion</i> 1000; 17 :95–103	Questionnaire data

TABLE 31 Studies excluded at full-paper review (continued)

Study	Reason
Ritchie DM. Comparison of two doses of an exercise intervention on mobility and function in older adults. Dissertation Abstracts International Section A: Humanities and Social Sciences 1000; 71 (6-A)	Out of scope
Romero N, Sturm J, Bekker T, de Valk L, Kruitwagen S. Playful persuasion to support older adults' social and physical activities. <i>Interact Comp</i> 2010; 22 :485–95	Not qualitative
Rosenberg D, Kerr J, Sallis JF, Patrick K, Moore DJ, King A, <i>et al.</i> Feasibility and outcomes of a multilevel place-based walking intervention for seniors: a pilot study. <i>Health Place</i> 2009; 15 :173–9	Mean age 81.79 years
Rosenberg DE, Kerr J, Sallis JF, Norman GJ, Calfas K, Patrick K, et al. Promoting walking among older adults living in retirement communities. <i>J Aging Phys Activ</i> 2012; 20 :379–94	Age 74–92 years
Rosenberg DE. Outcomes of a multilevel walking intervention for older adults living in retirement communities. Dissertation Abstracts International: Section B: The Sciences and Engineering 5143; 71 (8-B)	Exclude age
Rowe J, Kahn R. Successful aging. <i>Gerontologist</i> 1997; 37 :433–40	Discussion paper
Saltychev M, Laimi K, Oksanen T, Pentti J, Virtanen M, Kivimaki M, <i>et al.</i> Effect of a multidisciplinary rehabilitation programme on perceived health among employees at increased risk of incapacity for work: a controlled study. <i>Clin Rehabil</i> 2012; 26 :513–22	Out of scope
Sarkisian CA, Prohaska TR, Davis C, Weiner B, Pilot test of an attribution retraining intervention to raise walking levels in sedentary older adults. <i>J Am Geriatr Soc</i> 2007; 55 :1842–6	Mean age 77 years
Siegenthaler KL, Vaughan J. Older women in retirement communities: perceptions of recreation and leisure. <i>Leis Sci</i> 1998: 20 :53–66	No relevant physical activity data (leisure focus)
Sims J, Smith F, Duffy A, Hilton S. Can practice nurses increase physical activity in the over 65s? <i>Br J Gen Pract</i> 1998; 48 :1249–50	Methodological considerations from a pilot study
Slingerland AS, van Lenthe FJ, Jukema J, Kamphuis CB, Looman C, Giskes K, <i>et al.</i> Aging, retirement, and changes in physical activity: prospective cohort findings from the GLOBE study. <i>Am J Epidemiol</i> 2007; 165 :1356–63	Association data
Stanziano DC, Roos BA, Perry AC, Lai S, Signorile JF, Stanziano DC, et al. The effects of an active-assisted stretching program on functional performance in elderly persons: a pilot study. <i>Clin Interv Aging</i> 2009; 4 :115–20	Mean age 88.8 years
Stevens M, Lemmink KAPM, van Heuvelen MJG, de Jong J, Rispens P. Groningen Active Living Model (GALM): stimulating physical activity in sedentary older adults; validation of the behavioral change model. <i>Prev Med</i> 2003; 37 :561–70	Association data
Stewart AL, Verboncoeur CJ, McLellan BY, Gillis DE, Rush S, Mills KM <i>et al.</i> Physical Activity Outcomes of CHAMPS II: A Physical Activity Promotion Program for Older Adults. <i>J Gerontol A Biol Sci Med Sci</i> 2001; 56 :M465–M470	Duplicate
Stiggelbout M, Hopman-Rock M, van Mechelen W. Entry correlates and motivations of older adults participating in organized exercise programs. <i>J Aging Phys Activity</i> 2008; 16 :342–54	Association data
Stoddard AM, Palombo R, Troped PJ, Sorensen G, Will JC. Cardiovascular disease risk reduction: the Massachusetts WISEWOMAN project. <i>J Womens Health</i> 2004; 13 :539–46	Population: women part of breast and cervical cancer initiative
Tan E, Fried L, Li T. Volunteerism as a physical activity intervention for retired Americans. <i>Gerontologist</i> 2005; 45 :229	Conference abstract
Taylor AH, Cable NT, Faulkner G, Hillsdon M, Narici M, Van der Bij AK. Physical activity and older adults: a review of health benefits and the effectiveness of interventions. J Sports Sci 2004;22:703–25	Discursive review, not older adults
Thogersen-Ntoumani C, Cumming J, Ntoumanis N, Nikitaras N. Exercise imagery and its correlates in older adults. <i>Psychol Sport Exerc</i> 2012; 13 :19–25	Association data

TABLE 31 Studies excluded at full-paper review (continued)

Study	Reason
Tiedemann A, Sherrington C, Lord SR. Predictors of exercise adherence in older people living in retirement villages. <i>Prev Med</i> 2011; 52 :480–1	Association data
Touvier M, Bertrais S, Charreire H, Vergnaud AC, Hercberg S, Oppert JM. Changes in leisure-time physical activity and sedentary behaviour at retirement: a prospective study in middle-aged French subjects. <i>Int J Behav Nutr Phys Act</i> 2010; 7 :1–14	Association data
Triado C, Villar F, Sole C, Celdran M, Osuna MJ, Triado C, et al. Daily activity and life satisfaction in older people living in rural contexts. <i>Span J Psychol</i> 2009; 12 :236–45	Association data
van Gool CH, Penninx BWJH, Kempen GIJM, Miller GD, van Eijk JTM, Pahor M, et al. Determinants of high and low attendance to diet and exercise interventions among overweight and obese older adults – Results from the arthritis, diet, and activity promotion trial. <i>Contemp Clin Trials</i> 2006; 27 :227–37	Association data on intervention attendance
van Stralen MM, Kok G, de Vries H, Mudde AN, Bolman C, Lechner L. The Active plus protocol: systematic development of two theory- and evidence-based tailored physical activity interventions for the over-fifties. <i>BMC Public Health</i> 2008; 8 :399	Protocol only
Villar F, Triado C, Sole C, Osuna MJ, Villar F, Triado C, et al. [Daily life activity patterns among the elderly: is what they claim to do what they wish to do?] <i>Psicothema</i> 2006; 18 :149–55	Association data
Wallace JI, Buchner DM, Grothaus L, Leveille S, Tyll L, LaCroix AZ, et al. Implementation and effectiveness of a community based health promotion program for older adults. J Gerontol A Biol Sci Med Sci 1998;53:M30I–M306	Lifestyle intervention measuring SF-36 and depression not physical activity
Webb E, Netuveli G, Millett C. Free bus passes, use of public transport and obesity among older people in England. <i>J Epidemiol Community Health</i> 2012; 66 :176–80	Measures public transport use and obesity (not physical activity)
Wells YD, Kendig HL. Psychological resources and successful retirement. <i>Aust Psychol</i> 1999; 34 :111–15	Association data
Werkman A, Schuit AJ, Kwak L, Kremers SP, Visscher TL, Kok FJ, et al. Study protocol of a cluster randomised controlled trial investigating the effectiveness of a tailored energy balance programme for recent retirees. <i>BMC Public Health</i> 2006; 6 :293	Study protocol
Westhoff MH, Hopman-Rock M. Dissemination and implementation of 'aging well and healthily': a health-education and exercise program for older adults. <i>J Aging Phys Activity</i> 2002; 10 :382–95	No outcomes relating to physical activity
Wister A. The effects of socioeconomic status on exercise and smoking: age-related differences. <i>J Aging Health</i> 1996; 8 :467–88	Association data
Wong DG, Rechnitzer physical activity, Cunningham DA, Howard JH, Wong DG, Rechnitzer physical activity, <i>et al.</i> Effect of an exercise program on the perception of exertion in males at retirement. <i>Can J Sport Sci</i> 1990; 15 :249–53	Measures change in VO₂ max, not physical activity
Wright TJ. Principal barriers to health promotion program participation by older adults. Dissertation Abstracts International Section A: Humanities and Social Sciences 3872; 69 (10-A)	Unable to source
Yates T, Davies M, Gorely T, Bull F, Khunti K. Effectiveness of a pragmatic education program designed to promote walking activity in individuals with impaired glucose tolerance. <i>Diabetes Care</i> 2009; 32 :1404–10	Lifestyle intervention for diabetes
Yoshiuchi K, Inada S, Nakahara R, Togo F, Watanabe E, Yasunaga A, et al. Stressful life events and habitual physical activity in older adults: 1 year of pedometer/accelerometer data from the Nakanojo Study. 7th World Congress on Aging and Physical Activity. J Aging Phys Activ 2008; 16 :S183	Association data
Zettergren KK, Lubeski JM, Viverito JM, Zettergren KK, Lubeski JM, Viverito JM. Effects of a yoga program on postural control, mobility, and gait speed in community-living older adults: a pilot study. <i>J Geriatr Phys Ther</i> 2011; 34 :88–94	Elderly (mean age 83 years) measures balance/gait

SF-36, Short Form questionnaire-36 items; VO₂ max, maximal oxygen uptake.

Excluded second search

TABLE 32 Excluded second search

Study	Reason
Anderson R, Anderson DJ. Psychology of exercise among midlife Australian women. In Columbus AM, editor. <i>Advances in Psychology Research</i> . New York, NY: Nova Science Publishers, Inc., Hauppauge New York; 2012	Book
Atay E, Toraman NF, Yaman H. Exercise prescription by primary care doctors: effect on physical activity level and functional abilities in elderly. <i>Turk Geriatri Dergisi</i> 2014; 17 :77–85	Outcomes not in scope
Atienza AA. Home-based physical activity programs for middle-aged and older adults: summary of empirical research. <i>J Aging Physical Activity</i> 2001; 9 :S38–S58	Review
Audette JF, Jin YS, Newcomer R, Stein L, Duncan G, Frontera WR, <i>et al.</i> Tai Chi versus brisk walking in elderly women. <i>Age Ageing</i> 2006; 35 :388–93	Clinical outcomes
Baruth M, Wilcox S. Predictors of physical activity 6 months postintervention in the active for life initiative. <i>J Phys Act Health</i> 2014; 11 :256–65	Associations
Beaudreau SA. Qualitative variables associated with older adults' compliance in a tai chi group. <i>Clin Gerontol</i> 2006; 30 :99–107	Not qualitative
Bird M, Hill KD, Ball M, Hetherington S, Williams AD. The long-term benefits of a multi-component exercise intervention to balance and mobility in healthy older adults. <i>Arch Gerontol Geriatrics</i> 2011; 52 :211–16	Outcomes
Brown AK, Liu-Ambrose T, Tate R, Lord SR, Brown AK, Liu-Ambrose T, et al. The effect of group-based exercise on cognitive performance and mood in seniors residing in intermediate care and self-care retirement facilities: a randomised controlled trial. <i>BJSM Online</i> 2009; 43 :608–14	Outcomes
Brown DS, Finkelstein EA, Brown DR, Buchner DM, Johnson FR. Estimating older adults' preferences for walking programs via conjoint analysis. <i>Am J Prev Med</i> 2009; 36 :201–7	No intervention
Bunout D, Barrera G, Avendaño M, de la Maza P, Gattas V, Leiva L, <i>et al.</i> Results of a community-based weight-bearing resistance training programme for healthy Chilean elderly subjects. <i>Age Ageing</i> 2005; 34 :80–3	Clinical outcomes
Carvalho MJ, Marques E, Mota J, Carvalho MJ, Marques E, Mota J. Training and detraining effects on functional fitness after a multicomponent training in older women. <i>Gerontology</i> 2009; 55 :41–8	Clinical outcomes
Chen I, Chou C, Yu S, Cheng S. Health services utilization and cost utility analysis of a walking program for residential community elderly. <i>Nursing Economics</i> 2008; 26 :263–9	Clinical outcomes
Chen KM, Chen MH, Hong SM, Chao HC, Lin HS, Li CH, et al. Physical fitness of older adults in senior activity centres after 24-week silver yoga exercises. <i>J Clin Nurs</i> 2008; 17 :2634–46	Clinical outcomes
Clark DO, Stump TE, Damush TM. Outcomes of an exercise program for older women recruited through primary care. <i>J Aging Health</i> 2003; 15 :567–85	Outcomes
Conn VS, Burks KJ, Minor MA, Mehr DR, Conn VS, Burks KJ, et al. Randomized trial of 2 interventions to increase older women's exercise. <i>Am J Health Behav</i> 2003; 27 :380–8	Age (mean 75 years)
Denison HJ, Syddall HE, Dodds R, Martin HJ, Finucane FM, Griffin SJ, et al. Effects of aerobic exercise on muscle strength and physical performance in community-dwelling older people from the Hertfordshire cohort study: a randomized controlled trial. <i>J Am Geriatr Soc</i> 2013; 61 :1034–6	Clinical outcomes
Diehr P, Hirsch C, Diehr P, Hirsch C. Health benefits of increased walking for sedentary, generally healthy older adults: using longitudinal data to approximate an intervention trial. J Gerontol A Biol Sci Med Sci 2010; 65 :982–9	Clinical outcomes
Drowatzky JN, Greninger LO, Wolfe Sr WW, Armstrong CW, Ashby B, Campbell BM, et al. Effects of a six-week exercise and education program on older adults ages 65 to 85 years. Clinical Kinesiol 2003; 57 :49–65	Clinical outcomes

continued

TABLE 32 Excluded second search (continued)

C+udv	Poscon
Study	Reason
Ecclestone NA, Myers AM, Paterson DH. Tracking older participants of twelve physical activity classes over a three-year period. <i>J Ageing Phys Activ</i> 1998; 6 :70–82	Not qualitative
Emery CF, Blumenthal JA, Emery CF, Blumenthal JA. Perceived change among participants in an exercise program for older adults. <i>Gerontologist</i> 1990; 30 :516–21	Clinical outcomes
Farooqui MA, Tan YT, Bilger M, Finkelstein EA. Effects of financial incentives on motivating physical activity among older adults: results from a discrete choice experiment. <i>BMC Public Health</i> 2014; 14 :141	Clinical outcomes
Feinglass J, Thompson JA, He XXZ, Witt W, Chang RW, Baker DW. Effect of physical activity on functional status among older middle-age adults with arthritis. <i>Arthritis Rheum</i> 2005; 53 :879–85	Clinical population
Feinglass J, Lin S, Thompson J, Sudano J, Dunlop D, Song J, et al. Baseline health, socioeconomic status, and 10-year mortality among older middle-aged Americans: findings from the Health and Retirement Study, 1992–2002. <i>J Gerontol B Psychol Sci Soc Sci</i> 2007; 62 :S209–S217	No intervention
Figueira HA, Figueira AA, Cader SA, Guimaraes AC, de Oliveira RJ, Figueira JA, <i>et al.</i> Effects of a physical activity governmental health programme on the quality of life of elderly people. <i>Scand J Public Health</i> 2012; 40 :418–22	Clinical outcomes
Finger JD, Tylleskar T, Lampert T, Mensink GB. Dietary behaviour and socioeconomic position: the role of physical activity patterns. <i>PLOS ONE</i> 2013; 8 :e78390	No intervention
Fitzpatrick SE, Reddy S, Lommel TS, Fischer JG, Speer EM, Stephens H, et al. Physical activity and physical function improved following a community-based intervention in older adults in Georgia senior centers. <i>J Nutr Elder</i> 2008; 27 :135–54	Age (mean 75 years)
Godfrey A, Lord S, Galna B, Mathers JC, Burn DJ, Rochester L, et al. The association between retirement and age on physical activity in older adults. <i>Age Ageing</i> 2014; 43 :386–93	Associations
Greaney ML, Riebe D, Ewing GC, Rossi JS, Lees FD, Burbank physical activity, et al. Long-term effects of a stage-based intervention for changing exercise intentions and behavior in older adults. <i>Gerontologist</i> 2008; 48 :358–67	Age (over 75 years)
Haber D, Lacy MG. Evaluation of a socio-behavioral intervention for changing health behaviors of older adults. Behavior, Health & Aging 1993; 3 :73–85	Outcomes
Hagiwara Y. The study of the elderly volunteer. J Soc Policy Soc Work 1997;1:41–50	Not relevant
Hamar B, Coberley CR, Pope JE, Rula EY. Impact of a senior fitness program on measures of physical and emotional health and functioning. <i>Popul Health Manag</i> 2013; 16 :364–72	Clinical outcomes
Harting J, van Assema P, van Limpt P, Gorgels T, van Ree J, Ruland E, et al. Cardiovascular prevention in the Hartslag Limburg project: effects of a high-risk approach on behavioral risk factors in a general practice population. <i>Prev Med</i> 2006; 43 :372–8	Not relevant
Heisler M, Cole I, Weir D, Kerr EA, Hayward RA. Does physician communication influence older patients' diabetes self-management and glycemic control? Results from the Health and Retirement Study (HRS). <i>J Gerontol A Biol Sci Med Sci</i> 2007; 62 :1435–42	Populations
Hernandes NA, Probst VS, Da Silva RAJ, Januario RS, Pitta F, Teixeira DC, <i>et al.</i> Physical activity in daily life in physically independent elderly participating in community-based exercise program. <i>Braz J Phys Ther</i> 2013; 17 :57–63	Not OECD country
Heydarnejad S, Dehkordi AH, Heydarnejad S, Dehkordi AH. The effect of an exercise program on the health-quality of life in older adults. A randomized controlled trial. Dan Med Bull 2010;57:A4113	Outcomes
Hind D, Scott EJ, Copeland R, Breckon JD, Crank H, Walters SJ, et al. A randomised controlled trial and cost-effectiveness evaluation of 'booster' interventions to sustain increases in physical activity in middle-aged adults in deprived urban neighbourhoods. BMC Public Health 2010; 10	Discussion paper

TABLE 32 Excluded second search (continued)

Study	Reason
Hirosaki M, Ohira T, Kajiura M, Kiyama M, Kitamura A, Sato S, <i>et al.</i> Effects of a laughter and exercise program on physiological and psychological health among community-dwelling elderly in Japan: randomized controlled trial. <i>Geriatr Gerontol Int</i> 2013; 13 :152–60	Clinical outcomes
Hozawa A, Tsuji I, Tamagawa A, Nagotomi R, Irie N, Ohkubo T, <i>et al.</i> Randomized controlled trial of exercise training for older people (Sendai Silver Center Trial; SSCT): 6 months follow up. <i>Japanese J Phys Fitness Sports Med</i> 2001; 50 :71–2	Clinical outcomes
Hsu H, Wang C, Chen Y, Chang M, Wang J. Evaluation of a community-based aging intervention program. <i>Educ Gerontol</i> 2010; 36 :547–72	Population age
ljuin M, Sugiyama M, Sakuma N, Inagaki H, Miyamae F, Ito K, et al. Walking exercise and cognitive functions in community-dwelling older adults: preliminary results of a randomized controlled trial. Int J Geriatric Psychiatry 2013; 28 :109–10	Clinical outcomes
Justine M, Azizan A, Hassan V, Salleh Z, Manaf H. Barriers to participation in physical activity and exercise among middle-aged and elderly individuals. <i>Singapore Med J</i> 2013: 54 :581–6	Not qualitative
Kamioka H, Nakamura Y, Yazaki T, Uebaba K, Mutoh Y, Okada S, <i>et al.</i> Comprehensive health education combining hot spa bathing and lifestyle education in middle-aged and elderly women: one-year follow-up on randomized controlled trial of three- and six-month interventions. <i>J Epidemiol</i> 2006; 16 :35–44	Outcomes not physical activity
Kimura M, Moriyasu A, Kumagai S, Furuna T, Akita S, Kimura S, <i>et al.</i> Community-based intervention to improve dietary habits and promote physical activity among older adults: a cluster randomized trial. <i>BMC Geriatr</i> 2013; 13 :8	Population age
Kochevar AJ, Smith KL, Bernard MA, Kochevar AJ, Smith KL, Bernard MA. Effects of a community-based intervention to increase activity in American Indian elders. <i>J Okla State Med Assoc</i> 2001; 94 :455–60	Population age
Kutner NG, Barnhart H, Wolf SL, McNeely E, Xu T, Kutner NG, et al. Self-report benefits of Tai Chi practice by older adults. <i>J Gerontol B Psychol Sci Soc Sci</i> 1997; 52 :242–6	Mean age 76 years
Layne JE, Sampson SE, Mallio CJ, Hibberd PL, Griffith JL, Das SK, <i>et al.</i> Successful dissemination of a community-based strength training program for older adults by peer and professional leaders: the people exercising program. <i>J Am Ger Soc</i> 2008: 56 :2323–9	Delivery model, not qualitative
Lin SF, Lee J, Modeste N, Johnson E. Attitudes and beliefs predicting Taiwanese older adults intentions to attend strength and balance training programs. <i>J Applied Gerontology</i> 2012; 31 :260–81	Clinical outcomes
Lubans DR, Mundey C, Lubans NJ, Lonsdale C. Testing physical activity mediators in an intervention for sedentary older adults. <i>Int J Sport Psychol</i> 2013; 44 :252–62	No relevant outcomes
Lubans DR, Mundey CM, Lubans NJ, Lonsdale CC. Pilot randomized controlled trial: elastic-resistance-training and lifestyle-activity intervention for sedentary older adults. J Aging Phys Act 2013;21:20–32	No relevant outcomes
Matheson EM, King DE, Everett CJ. Healthy lifestyle habits and mortality in overweight and obese individuals. <i>J Am Board Fam Med</i> 2012; 25 :9–15	No relevant outcomes
McMurdo ME, Burnett L, McMurdo ME, Burnett L. Randomised controlled trial of exercise in the elderly. <i>Gerontology</i> 1992; 38 :292–8	No relevant outcomes
Moschny A, Platen P, Klaassen-Mielke R, Trampisch U, Hinrichs T. Barriers to physical activity in older adults in Germany: a cross-sectional study. <i>Int J Behav Nutr Phys Activ</i> 2011; 8 :121	Mean age over 75 years
Mouton CP, Calmbach WL, Dhanda R, Espino DV, Hazuda H, et al. Barriers and benefits to leisure-time physical activity among older Mexican Americans. <i>Archives Fam Med</i> 2000; 9 :892–7	Associations, not qualitative
Nakagawa K, Inomata N, Nakazawa R, Sakamoto M. The effect of a health promotion program consisting of easy and simple exercises for community living elderly people. J Phys Ther Sci 2007; 19 :235–42	Clinical outcomes
Oka RK, King AC, Young DR. Sources of social support as predictors of exercise adherence in women and men ages 50 to 65 years. <i>Womens Health</i> 1995; 1 :161–75	Not qualitative
	continued

TABLE 32 Excluded second search (continued)

Study	Reason
Pahor M, Blair SN, Espeland M, Fielding R, Gill TM, Guralnik JM, et al. Effects of a physical activity intervention on measures of physical performance: results of the Lifestyle Interventions and Independence for Elders Pilot (LIFE-P) study. <i>J Gerontol A Biol Sci Med Sci</i> 2006; 61 :1157–65	Clinical outcomes
Paivi M, Mirja H, Terrtu P. Changes in physical activity involvement and attitude to physical activity in a 16-year follow-up study among the elderly. <i>J Ageing Res</i> 2010; 2010 :74290	Not qualitative
Parrett CB. Evaluation of Nutrition Education and Exercise in a Health Promotion and Wellness Program for Older Adults. In Coward RT, Davis LA, Gold CH, Smiciklas-Wright H, Thorndyke LE, Vondracek FW, editors. <i>Rural Women's Health: Mental, Behavioral, and Physical Issues</i> . New York, NY: Springer Publishing; 2006. pp. 217–34	Associations
Petry NM, Andrade LF, Barry D, Byrne S. A randomized study of reinforcing ambulatory exercise in older adults. <i>Psychol Aging</i> 2013; 28 :1164–73	Population
Pollock ML, Carroll JF, Graves JE, Leggett SH, Braith RW, Limacher M, et al. Injuries and adherence to walk/jog and resistance training programs in the elderly. <i>Med Sci Sports Exerc</i> 1991; 23 :1194–200	Clinical outcomes
Pomeroy SLH. <i>Increasing Physical Activity in Rural Elderly</i> . PhD thesis. Columbia, MO: University of Missouri; 2003	General discussion
Porter MM, Nelson ME, Singh MAF, Layne JE, Morganti CM, Trice I, et al. Effects of long-term resistance training and detraining on strength and physical activity in older women. J Age Phy Activ 2002; 10 :260–70	Outcomes
Puggaard L. Effects of training on functional performance in 65, 75 and 85 year-old women: experiences deriving from community based studies in Odense, Denmark. <i>Scand J Med Sci Sports</i> 2003; 13 :70–6	Clinical outcomes
Rasinaho M, Hirvensalo M, Tormakangas T, Leinonen R, Lintunen T, Rantanen T, et al. Effect of physical activity counseling on physical activity of older people in Finland. <i>Health Promot Int</i> 2012; 27 :463–74	Mean age 77 years
Resnick B. A seven step approach to starting an exercise program for older adults. <i>Patient Educ Couns</i> 2000; 39 :243–52	Mean age over 80 years
Rooks DS, Kiel DP, Hayes WC. A randomized controlled trial of self-paced exercise in community dwelling older adults. <i>J Am Geriatr Soc</i> 1996; 44 :1317–24	Mean age 74 years
Ruoti RG, Troup JT, Berger RA. The effects of nonswimming water exercises on older adults. J Orthop Sports Phys Ther 1994; 19 :140–5	Clinical outcomes
Sarkisian C, Trejo L, Mangione C, Wang PC, Frank J, Prohaska T. A randomized controlled trial of a behavioral intervention to increase walking among older Latinos. <i>J Gen Intern Med</i> 2010; 25 :212–13	Meeting abstract
Schneider JK, Mercer GT, Herning M, Smith CA, Prysak MD, Schneider JK, et al. Promoting exercise behavior in older adults: using a cognitive behavioral intervention. <i>J Gerontol Nurs</i> 2004; 30 :45–53	Mean age 76 years
Schneider JK, Cook JH, Luke DA. Cognitive-behavioral therapy, exercise, and older adults' quality of life. Western J Nurs Res 2008; 30 :704–23	Exclude: does not measure physical activity
Seaman P. Time for my life now: early boomer women's anticipation of volunteering in retirement. <i>Gerontologist</i> 2012; 52 :245–54	Not physical activity
Sharpe physical activity, Jackson KL, White C, et al. Effects of a one-year physical activity intervention for older adults at congregate nutrition sites. <i>Gerontologist</i> 1997; 37 :208–15	Measures not physical activity
Simonsick EM, Guralnik JM, Volpato S, Balfour J, Fried LP. Just get out the door! Importance of walking outside the home for maintaining mobility: findings from the Women's Health and Aging Study. <i>J Am Geriatr Soc</i> 2005; 53 :198–203	Association data
Shaw KL, Page C. A pilot community-based walking-for-exercise program for senior women. Top Geriatr Rehabil 2008; 24 :315–24	Age above 85 years

TABLE 32 Excluded second search (continued)

Study	Reason
Siddarth D, Siddarth P, Lavretsky H, Siddarth D, Siddarth P, Lavretsky H. An observational study of the health benefits of yoga or tai chi compared with aerobic exercise in community-dwelling middle-aged and older adults. <i>Am J Geriatr Psychiatry</i> 2014; 22 :272–3	No relevant outcomes
Sims-Gould J, Miran-Khan K, Haggis C, Liu-Ambrose T. Timing, experience, benefits, and barriers: older women's uptake and adherence to an exercise program activities. <i>Adaptation Ageing</i> 2012; 36 :280–296	Clinical outcomes
Snyder A, Colvin B, Gammack JK, Snyder A, Colvin B, Gammack JK. Pedometer use increases daily steps and functional status in older adults. <i>J Am Med Dir Assoc</i> 2011; 12 :590–4	Age above 80 years
Stevens Z, Carpenter H, Gawler S, Belcher C, Haworth D, Kendrick D, et al. Lessons learnt during a complex, multicentre cluster randomised controlled trial: the ProAct65 + trial. <i>Trials</i> 2013; 14 :192	Clinical population
Stoddard AM, Palombo R, Troped PJ, Sorensen G, Will JC. Cardiovascular disease risk reduction: the Massachusetts WISEWOMAN project. <i>J Womens Health</i> 2004; 13 :539–46	Population
Thomas GN, Macfarlane DJ, Guo B, Cheung BM, McGhee SM, Chou KL, <i>et al.</i> Health promotion in older Chinese: a 12–month cluster randomized controlled trial of pedometry and 'peer support'. <i>Med Sci Sports Exerc</i> 2012; 446 :1157–66	Outcomes
Tiedemann A, Sherrington C, Lord SR, Tiedemann A, Sherrington C, Lord SR. Predictors of exercise adherence in older people living in retirement villages. <i>Prev Med</i> 2011; 52 :480–1	Associations
Toraman F, Sahin G, Toraman F, Sahin G. Age responses to multicomponent training programme in older adults. <i>Disabil Rehabil</i> 2004; 22 :448–54	Not relevant
Tsuji I, Tamagawa A, Nagatomi R, Irie N, Ohkubo T, Saito M, et al. Randomized controlled trial of exercise training for older people (Sendai Silver Center Trial; SSCT): study design and primary outcome. <i>J Epidemiol</i> 2000; 10 :55–64	Clinical outcomes
Tuomi K, Ilmarinen J, Seitsamo J, Huuhtanen P, Martikainen R, Nygard CH, <i>et al.</i> Summary of the Finnish research project (1981–1992) to promote the health and work ability of aging workers. <i>Scand J Work Env Health</i> 1997; 23 :66–71	Not qualitative; not physical activity
Tuomilehto J, Lindström J, Eriksson JG, Valle TT, Hämäläinen H, Ilanne-Parikka P, et al. Prevention of type 2 diabetes mellitus by changes in lifestyle among subjects with impaired glucose tolerance. <i>N Engl J Med</i> 2001; 344 :1343–50	Lifestyle intervention for diabetes
Van Roie E, Delecluse C, Opdenacker J, De Bock K, Kennis E, Boen F. Effectiveness of a Lifestyle Physical Activity Versus a Structured Exercise Intervention in Older Adults. <i>J Age Phys Activ</i> 2010; 18 :335–52	Clinical outcomes
Van Nes NF, Jonsson H, Abma T, Deeg D. Changing everyday activities of couples in late life: converging and keeping up. <i>J Aging Stud</i> 2013; 1 :82–91	Mean age 79 years
Van Roe E, Delecluse C, Opdenacker J, De Bock K, Kennis E, Boen F, et al. Effectiveness of a lifestyle physical activity versus a structured exercise intervention in older adults. J Age Phys Activ 2010; 18:335–52	No relevant outcomes
Vogler J, O'Hara L, Gregg J, Burnell F. The impact of a short-term iyengar yoga program on the health and well-being of physically inactive older adults. <i>Int J Yoga Therapy</i> 2011; 21 :61–72	No relevant outcomes
Vrdoljak D, Markovic BB, Puljak L, Lalic DI, Kranjcevic K, Vucak J. Lifestyle intervention in general practice for physical activity, smoking, alcohol consumption and diet in elderly: a randomized controlled trial. <i>Arch Gerontol Geriatr</i> 2014; 58 :160–9	Not OECD country
Umstattd MR, Hallam J. Older adults exercise behavior: roles of selected constructs of social-cognitive theory. <i>J Aging Phys Activ</i> 2007; 15 :206–18	Association data
van den Berg TI, Elders LA, Burdorf A. Influence of health and work on early retirement. J Occup Environ Med 2010; 52 :576–583	Conference abstract
Van der Bij AK, Laurant MGH, Wensing M. Effectiveness of physical activity interventions for older adults – A review. <i>Am J Prev Med</i> 2002; 22 :120–33	Review, checked references
Wythes AJ, Lyons M. Leaving the land: an exploratory study of retirement for a small group of Australian me. <i>Rural Remote Health</i> 2006; 6 :1–13	Not physical activity

Appendix 6 Extraction tables A1/2 intervention studies

Study details	Population and setting	Methods	Findings
Ackermann <i>et al.</i> (2005) ²⁷ Country: USA Study design: cluster RCT	Number of participants: 31 physicians and nurse practitioners; 336 patients Age: patients aged 50 years and older (mean age 66 years)	Intervention aims and content if applicable: intervention PCPs were trained to offer referrals to community exercise programmes for patients who reported before their clinic visit that they were 'contemplative' about regular exercise	Main results relevant to research question (author analysis): at baseline, 172 intervention patients and 164 controls were similar with respect to sex, age, comorbidity score and exercise motivation level. A total of 45% of all
Length of follow-up: 4 months	Retirement: NR	At visits with enrolled patients, intervention PCPs received a prompt that identified whether	intervention patients and 35% of controls reported receiving exercise advice ($p = 0.07$). Intervention patients who were contemplative
Aim: to determine whether or not a clinic-based physical activity promotion intervention can lead to more community-based exercise referrals by providers and higher exercise motivation in patients	Sex: 99% male Education: NR Ethnicity: NR	patients were pre-contemplative, contemplative or active with respect to regular physical activity. Attached to every prompt was an eight-page community exercise resource guide and a pre-printed prescription to reinforce any PCP advice	about exercise were even more likely to receive exercise advice than contemplative controls (59% vs. 38%; $p = 0.02$). After 4 months, 35% of all intervention patients reported regular exercise, compared with 28% of controls ($p = 0.06$)
Recruitment: all patients aged 50 years and over visiting a study provider were invited	Other inclusion/exclusion criteria: 63% not regularly exercising Service setting: health-care patients	The resource guide provided contact information for senior centres, parks and recreation departments, and walking resources within about 25 miles of the Seattle Veterans Association. In addition, the guide reviewed benefits of regular	PCPs are more likely to offer exercise advice when informed about whether or not patients are contemplative about exercise
Funding: Department of Veterans Affairs		exercise, hints for how to safely start new exercises, and a list of warning signs to warrant stopping new activities until consulting further with a health-care provider	
		Control condition if applicable: randomised to a physical activity counselling intervention or control condition (counselling about tobacco cessation)	
		Data collection methods: interviews – physical activity community exercise questionnaire (physician-based assessment and counselling for exercise)	
		Outcome measures: exercise stage-of-change, proportion of participants reporting regular physical activity	
		Response and/or attrition rate: 66% agreed to participate. 158 (92%) at 4-month follow-up	
		Data analysis: regression modelling	

Study details	Population and setting	Methods	Findings
Armit et al. (2005) ²⁸	Number of participants: $n = 28$	Intervention aims and content if applicable: three intervention arms – (1) advice from GP only	Main results relevant to research question
Country: Australia		(written physical activity prescription, booklet and	intervention but no statistical difference
Study design: RCT described as feasibility	Age: 55–70 years (mean 64 years; SD 4.8 years)	brief advice); (2) 15- to 20-minute counseiling session, same booklet as group 1, diary for	between groups (attnough descriptive statistics indicated no effect in group 1). At
study	Retirement: 81% retired	goal-setting and monitoring and three telephone calls from exercise scientist over 12 weeks; and	12 weeks, overall increase of 116 weighted minutes of physical activity per week
Length of follow-up: 24 weeks	Sev: 35% male	(3) counselling and support plus pedometer and	(<i>p</i> < 0.001)
Aim: to evaluate the feasibility of an exercise scientist working in GP practices	Education: NR	Control condition if applicable: none –	Decrease from end of intervention to 6-month follow-up with average decrease of
		three intervention arms	60 weighted minutes. However, the decrease
Recruitment: waiting rooms of GP practices	Ethnicity: NR Other inclusion/exclusion criteria:	Data collection methods: self-report physical activity survey	was predominantly in group 1. No precise detail of the 12-month data but assumed not to be statistically significantly different from baseline
ימומוש: ואפמומו ספובום ומומ	Service setting: GP surgery/home	Outcome measures: total minutes of physical activity calculated using time spent in walking, moderate and vigorous activities	סמסנוו ב
		Response and/or attrition rate: 33% of eligible patients recruited, 9 withdrew, 22 of 28 completed	
		Data analysis: ANOVA, ITT	
Burman <i>et al.</i> (2011) ²⁹	Number of participants: $n = 69$	Intervention aims and content if applicable: two	Main results relevant to research question
Country: USA	Age: 50 years or older (mean 63.42	Programme 16 weeks, a peer-lad advice and	(autilo) analysis, at the end of the intervention (16 weeks) both groups reported
Study design: RCT	years, 3D 0.02 years), 33%, 30–04 years, 42%, 65 years or older	support group intervention, or (z) standard community group intervention. Both had	significantly from activity that at baseline 1.38 ; $p < 0.001$). No difference between the 1.38 ; $p < 0.001$). No difference between
Length of follow-up: 18 months	Retirement: NR	access to all exercise facility and were given pedometers. Format, staff time and attention was the came for both ordine.	the MAMP intervention group reported cinnificantly more moderate to vincents
Aim: to evaluate the use of peer mentors	Sex: 82% female	the same for both groups, takin group session had 3-7 participants and a peer mentor, however, retignment discussion and partice	significantly more moverage to vigorous activity minutes per week than the usual introduction arm (CC 0.22, ~ 0.04)
to improve forig-term maintenance	Education: 'primarily college educated'	nottework assignments, discussion and plaise and reinforcement	intervention affit (ES 0.52, $p = 0.04$)
Recruitment: from a university community via adverts, flyers, older adult renistry	Ethnicity: 91% white	AAMP sessions included sessions on trust and rannort building within the groun followed by	Both groups improved equally on cardiorespiratory fitness (ES 0.63; $p = 0.06$)
Funding: University of Florida	Other inclusion/exclusion criteria: currently inactive, free of medical factors	self-management skills sessions in which participants were encouraged to take part in	

Study details	Population and setting	Methods	Findings
	prohibiting exercise or any other factors affecting study compliance or assessment Service setting: university/community	physical activity using encouragement, feedback, goal-setting, supportive social support system, problem-solving, mental imagery, relapse prevention skills, plan development. Based on	Exercise-related self-efficacy was not significantly different pre-post for either group
	church	social cognitive theory and self-determination theory	Self-determination improved, with the AAMP intervention significantly more effective than the usual intervention (FS 0.46; p = 0.045)
		Standard care sessions comprised education about the benefits of physical activity and basic health education delivered by peer mentors	
		Control condition if applicable: two intervention arms	
		Data collection methods: questionnaires, treadmill assessment	
		Outcome measures: Leisure Time Exercise Questionnaire, a subsample used an accelerometer, cardiorespiratory fitness, barriers self-efficacy and exercise self-efficacy, Exercise Motivation Scale	
		Response and/or attrition rate: 85% completed all elements	
		Data analysis: R-ANOVA	

Study details	Population and setting	Methods	Findings
Burke <i>et al.</i> (2013)³ ³⁰	Number of participants: $n = 375$	Intervention aims and content if applicable: physical activity and nutrition for seniors 6-month	Main results relevant to research question (author analysis): 74%, used the exercise
Country: Australia	Age: 60–70 years (mean 65 years;	programme, Based on social cognitive theory and the Prepared—Programme and the Prepared model Flexible	charifor an any 2007. The accommended exercises 40% used the recommended exercises 40% used the redometer 63%
Study design: RCT	Setirement: 43 8%/40 2% working	home-based, set own goals and partly tailor own intervention Comprised a booklet with	used the resistance band. Significant innovaments baseline to nost programme
Length of follow-up: immediate	Sex: male 52 %/50%	recommendations which encouraged noa-setting also an exercise chart calendar	for intervention group with regard to strength exercise (n < 0.001) walking
Aim: to evaluate a physical activity and nutrition programme	Education: university 21%/176%	programming the programming th	(pergent) moderate activity (pergent) vicorous activity (p = 0.042), vicorous activity (p = 0.044) sitting time mean
Recruitment: selected from electoral roll	Ethnicity: NR	according to participant request. Included both activity and dietary elements	per week ($p < 0.001$). These improvements were significant compared with control for
with sampling by suburb	Other inclusion/exclusion criteria:	Control condition if applicable: completed	strength (ρ < 0.001), walking (ρ = 0.0029), vigorous activity (ρ = 0.0015) and mean sitting
Funding: Australian National Health and Medical Research Council	classified as low or medium SES, insufficiently active (<30 minutes of	questionnaires only and received small financial reward	time ($p = 0.0001$)
	moderate-intensity physical activity on at least 5 days per week), not at risk from participating in physical activity, not on special diet	Data collection methods: self-completed questionnaires	
	Service setting: home	Outcome measures: International Physical Activity Questionnaire Short Form	
		Response and/or attrition rate: 78.5% response rate	
		Data analysis: general estimating equation models	

			i
Study details	Population and setting	Wethods	Findings
Caperchione and Mummery (2006) ³¹	Number of participants: $n = 122$	Intervention aims and content if applicable: 12-week lifestyle intervention. Five enhanced	Main results relevant to research question (author analysis): significant increase in
Country: Australia	Age: above 50 years (mean age 58/59 years)	groups and five standard groups met once a week for 90 minutes over a 12-week period.	physical activity behaviour (as measured by calorific expenditure) over time for both
Study design: RCT		Instructor-led group walk and group education	groups ($p < 0.05$). However, no significant
Length of follow-up: 12 months	Retirement: 38% retired, 50% employed	sessions incorporating cognitive—behavioural strategies and health-related information.	difference between standard and enhanced intervention
	Sex: 82% and 66% female	Enhanced package included education sessions	
Aim: to evaluate group process strategies as an intervention tool	Education: NR	on group process. Resource manual provided to all and talks by professionals such as sports	Group cohesion measure decreased over time with no difference between the groups
		psychologists	(was moderate to high across time points)
Recruitment: via GP curreries health	Ethnicity: NR	Control condition if annicable: two intervention	
professionals and older adult	Other inclusion/exclusion criteria: history	arms only	
organisations, brochures and media	of inactivity (<15 minutes of physical		
Funding: NR	activity), able to walk unassisted for 10 minutes	Data collection methods: questionnaires	
)		Outcome measures: CHAMPS records energy	
	Service setting: unclear	expenditure of moderate activities, energy expenditure of total activities, frequency of	
		moderate activities, frequency of total activities. Total expenditure of all activities (measured by	
		calorific expenditure) chosen as the measure for	
		this study	
		Physical Activity Group Environment Questionnaire assessed perceptions of group	
		Response and/or attrition rate: 140 recruited	
		Data analysis: ANOVA, ITT	

Study details	Population and setting	Methods	Findings
Castro <i>et al.</i> (2001) ³²	Number of participants: $n = 179$ (140 in second year)	Intervention aims and content if applicable: randomised to 1 year of telephone counselling to	Main results relevant to research question (author analysis): during year 1, participants in
Country: USA	Ane: 50–65 vears (mean 56 3 vears:	adopt higher (more vigorous) or lower intensity physical activity. After 1 year randomised to	the higher condition had an average exercise adherence of 88% (2.64 sessions per week)
Study design: RCT	SD 4.3 years)	persond search formation of contact via telephone/mail or mostly mail only	whereas the low condition averaged 81% (4.05 sessions per week)
Length of follow-up: 2 years	Retirement: NR (74% employed)		-
(post intervention)		Control condition if applicable: two intervention	During year 2, the higher condition had
	Sex: 57% male	conditions	an average exercise adherence of 73%
Aim: compare telephone vs. mail			(2.19 sessions per week), whereas the low
interventions for physical activity	Education: 9–22 years (mean 15.6 years;	Data collection methods: unclear	condition averaged 57% (2.85 sessions per
	SD 2.7 years)		week)
Recruitment: telephone		Outcome measures: self-reported exercise	
	Ethnicity: 93% white	adherence rate	The year 2 exercise adherence rates were
Funding: US government			significantly below those of year 1.
	Other inclusion/exclusion criteria:	Response and/or attrition rate: 39 participants did	F(1, 139) = 89.84; $p < 0.001$
		not participate in second year	
	Service setting: community		When controlling for year 1 adherence rates,
		Data analysis: chi-squared test, <i>t</i> -tests	participants in the lower intensity programme did not differ from the higher intensity
			programme in their year 2 adherence rate
			F(1, 63) = 0.07; $p > 0.7$

Study details	Population and setting	Methods	Findings
Coronini-Cronberg <i>et al.</i> (2012) ³³	Number of participants: $n = 16911$	Intervention aims and content if applicable: introduction of free bus pass to over 60 year olds	Main results relevant to research question (author analysis):
Country: UK	Age: 60 years and older (eligible for bus	Ald selections 2: assistance of selections o	[
Study design: hefore/after	pass)	Control condition if applicable: IVA	Having a free pass was significantly associated with greater active travel among both
(repeated cross-sectional survey)	Retirement: NR	Data collection methods: 2005–2008 National Travel Survey. Interview. and a 1-week travel diary	disadvantaged (AOR 4.06, 95% CI 3.35 to 4.86: p < 0.001) and advantaged groups (AOR
Length of follow-up: NA	Sex: NR		4.72, 95% CI 3.99 to 5.59; $p < 0.001$);
Aim: assessed the potential public health	Education: NR	Cutcome measures: active travel (walking, cycling, and use of public transport), use of buses	greater bus use In both disadvantaged and advantaged groups (AOR 7.03, 95% CI 5.53 ومام 204 عبراً محمل المحروب
מפוופוור כו תופ ואמרוכוומו מכא ו מאא	Ethnicity: NR	and walking times of more times per week	5.65 to 8.94; p < 0.001, respectively); and
recruitment: National survey data Funding: NIHR	Other inclusion/exclusion criteria:	kesponse and/or attrition rate: response rates are around 60% each year	greater likelinood or walking more frequently in the whole cohort (AOR 1.15, 95% CI 1.07 to 1.12; p < 0.001)
	Service setting: community	Data analysis: logistic regression	
Costanzo and Walker (2008) ³⁴	Number of participants: $n = 51$	Intervention aims and content if applicable: habayiour counselling using 5As (ask advice	Main results relevant to research question
Country: USA	Age: 50–65 years (mean 54/55.08 years; SD 4.01/3.87 years)	assist, arrange, agree). Five sessions over 12 weeks (full details of intervention in	No data on physical activity levels
Study design: RCT		Costanzo et al. 127)	
Length of follow-up:	Retirement: 1 individual not employed Sex: 100% female	Control condition if applicable: one session received	'The intervention did not directly affect physical activity but indirectly influenced it via self-efficacy'
Aim: to compare five- vs. one-session delivery of a programme	Education: 52% degree educated in intervention 90% control	Data collection methods: questionnaires	Significant difference between groups over time for calf-afficacy for physical activity
Recruitment: web adverts, bulletins, flyers	Ethnicity: 100% white non-Hispanic in intervention group (96% control)	Outcome measures: Barriers to Self-Efficacy Scale, Social Support and Exercise Survey (family support subscale and friend support subscale),	(p=0.002), a large ES of 0.19. This was attributable to a decrease in control group with intervention group unchanged
Funding: none (PhD study)	Other inclusion/exclusion criteria: screened using Stage of Exercise Behaviour Questionnaire eligible if at contemplation or preparation stage, English speaking, answered no to all questions on Physical Activity Readiness Questionnaire, able to walk without walker/crutches	modified 7-day activity recall Response and/or attrition rate: 46 completed Data analysis: t-tests, ANOVA and path analysis	Family support for physical activity and friend support increased significantly in intervention group (ES 0.10 and ρ = 0.019) and was unchanged in controls. Increase in family support was, however, associated with less physical activity
	Service setting: unclear		

Study details	Population and setting	Methods	Findings
Cox et al. (2008) ³⁵	Number of participants: $n = 116$	Intervention aims and content if applicable: SWEAT behavioural intervention based on	Main results relevant to research question (author analysis): after 6 months. 83% of
Country: Australia	Age: 50–70 years, mean 55 years	Transtheoretical model. Consisted of 12 workshop reptre-based sessions over 6 months	symmetric and 86% of walkers had moved to action state of states of chance. After
Study design: RCT	Retirement: 52–80% employed	working control based acceptants over a monthly worksheets to complete at home followed by an exercise session. This internentian followed	with the state of swimmers and 72% of wilders had moved to maintenance state.
Length of follow-up: 12 months	Sex: 100% female	a 6-month supervised swimming or walking programme for three sessions per week of	Similar in control and intervention groups
Aim: to evaluate whether a behavioural intervention increases adherence to a	Education: 13–15 years education	30 minutes. Participants asked to continue their programme unsupervised for a further 6 months	Benefits in terms of fitness (walk time or swim distance) found for both groups at 6 months;
supervised swimming or walking programme	Ethnicity: described as predominantly well-educated Caucasian women, with	Control condition if applicable: the same walking	these were maintained at 12 months compared with baseline ($p < 0.05$)
Recruitment: via media advertising	no volunteering of those from minority groups despite extensive recruitment	or swimming programme as intervention group for 6 months supervised and then 6 months unsupervised followed by usual care	Similar retention and adherence for swimming vs. walking and in intervention vs. control
Funding: Western Australia Health Foundation	Other inclusion/exclusion criteria: non-smokers, < 30 minutes of activity per week, BMI < 34 kg/m². Those unable to float in deep water, with musculo-skeletal disorders, mental	Four study arms: swimming and usual care, swimming and SWEAT, walking and usual care, walking and SWEAT	groups at 6 months and 12 months (ρ < 0.001). Steady decline in adherence over first 24 weeks for both types of exercise and intervention vs. controls. The additional intervention thus had no impact on retention or adherence
	incapacity, non-English speakers, with diabetes, cardiac, respiratory or other chronic illness were excluded	Data collection methods: baseline measures and reassessment at 6 and 12 months	
	Service setting: centre-based	Outcome measures: Stage of Change Instrument, exercise history questionnaire, 1.6-km walk, 12-minute swim, record of illness and injury	
		Response and/or attrition rate: 86% retained at 6 months and 74% retained at 12 months. Reasons for withdrawal were most frequently medical followed by pre-existing injury, then having no time. Older participants had better retention (age 55.91 years vs. age 53.13 years)	
		Data analysis: ANOVA, GLM, ITT	

Study details	Population and setting	Methods	Findings
Croteau <i>et al.</i> (2014) ³⁶	Number of participants: $n = 36$	Intervention aims and content if applicable:	Main results relevant to research question
Country: USA	(z r completeu)	social cognitive theory. Uses a manual, individual	steps, significant intervention effect (ES 0.611;
Study design: RCT (described as pilot)	Age: 51–81 years (mean 64 years; SD 8.8 years)	counselling sessions, pedometer, self-monitoring. Daily step goals set, tips, brainstorm strategies	p = 0.015). Both groups had significant increase at 6 months with no significant difference between groups $(n - 0.151)$
Length of follow-up: 12 months	Retirement: 16 employed	each day and worn during all waking hours,	Standard group increase of 18% and plus
Aim: to evaluate the use of physical activity mentors	Sex: 21 female (of 28 completers)	steps recorded on calendar daily and calculated by participant each week. Following initial session further meeting at 3 and 6 months with fitness	group increase of 55 % at 0 inditions, 14% at 12 months for standard group and 40% at 12 months for plus group. Fading of effect for
	Education: 16 completed some college	professional	standard group, effect significant only for plus
Recruitment: health-care providers referred to study	education	Also 'plus' programme where participants	group baseline to 12-month tollow-up (ES 0.606)
Finding: NR	Ethnicity: 27 white	attended group meetings each month for first	
	Other inclusion/exclusion criteria: patients		
	that professionals considered were inactive and would benefit	Control condition if applicable: two intervention arms only; no control	
	Service setting: unclear	Data collection methods: steps recorded based on pedometer readings	
		Outcome measures: daily steps	
		Response and/or attrition rate: 22% dropout, lack of interest, time constraints, injury or illness	
		Data analysis: t-tests, ANOVA, ITT	

Study details	Population and setting	Methods	Findings
de Jong <i>et al.</i> (2006) ³⁷	Number of participants: $n = 315$	Intervention aims and content if applicable: GAI M programme – 30 once-a-week 1-hour	Main results relevant to research question
Country: the Netherlands	Age: 55–65 years (mean 59.6 years, intervention: 58 8 years, control)	sessions emphasising moderate a vecentricon sessions emphasising moderate intensity recreational enorth activities enth as dance	reaction analysis, boar groups agricularly increased on virtually all measures; however, and difference between grouns for most
Study design: cluster RCT	illerverigori, 50.0 years, correror)	self-defence, swimming. Session comprised	including energy expenditure ($p = 0.68$),
:	Retirement: NR	groups of 15–24 held in a gymnasium scheduled	leisure time physical activity ($p = 0.8$) and
Length of follow-up: 6 months	Sex: 55% female	at different times and days. Led by a professional sports instructor	walking $(p = 0.78)$. Only significant difference between groups related to improved reach.
Aim: to evaluate an active living			ITT analysis of perceived fitness showed
programme	Education: 43%/33% elementary only	Control condition if applicable: waiting list for 6 months	between group differences ($\rho < 0.01$), also diastolic blood pressure ($\rho < 0.05$)
Recruitment: three municipalities	Ethnicity: NR		-
selected, four neighbourhoods in each.		Data collection methods: questionnaire,	
All older adults invited by letter and	Other inclusion/exclusion criteria: NR	fitness-testing session	
	Service setting: community	Outcome measures: physical activity	
Funding: Zorg Onderzoek Nederland		questionnaires used to estimate energy expenditure, Vitality Plus Scale, quality of life, perceived fitness score, comparative fitness rating, physical activity readiness, blood pressure, body fat	
		Response and/or attrition rate: 181 of 357 completed follow-up measures	
		Data analysis: ANOVA, ANCOVA, chi-squared test, ITT	

Study details	Population and setting	Methods	Findings
de Jong <i>et al.</i> (2007)³ ⁸	Number of participants: $n = 181$ (79 intervention)	Intervention aims and content if applicable: as above – GALM	Main results relevant to research question (author analysis):
Country: the Netherlands			
	Age: 55–65 years (no detail of this	Control condition if applicable: as above	Substantial number of missing data
Study design: cluster RCT	sample only baseline characteristics)		(up to 49%)
		Data collection methods: as above	
Length of follow-up: 12 months	Retirement: NR		Average attendance at sessions was 80% for
		Outcome measures: as above	first 6 months and 71% for second 6 months
Aim: longer term follow-up of above	Sex: baseline data only, no detail for this		
study	sample	Response and/or attrition rate: 181 of the	Energy expenditure for sport and total energy
		original 315	expenditure significantly increased over time –
Recruitment: NA	Education: as above		12 months from baseline ($p < 0.01$); however,
		Data analysis: multivariate model, ITT	this was not significant when compared by
Funding: as above	Ethnicity: as above		group. For energy expenditure leisure time
			activity, the intervention group, despite
	Other inclusion/exclusion criteria:		increasing to 6 months, decreased from 6 to
	as above		12 months. BMI and walking also had a
			significant effect by time but not group. For
	Service setting: community		other indicators, there were no significant
			differences by time or group

Study details	Population and setting	Methods	Findings
Dorgo <i>et al.</i> (2009) ³⁹	Number of participants: 60 older adults	Intervention aims and content if applicable: 30	Main results relevant to research question
Country: USA	Age: 68.7 + 6.1 years (60–82 years)	older addition (Treat) age 06.4 + 5.5 years) trained as peer mentors. 30 weeks of peer mentor	(author analysis, both gloups improved their fitness significantly with no post-test
Study design: RCT	Retirement: NR	preparation. The programme focused on physical fitness, exposure to a variety of exercises and	differences between the groups in most fitness measures or programme perception
Length of follow-up: 14 weeks	Sex: 31 men, 29 women	training techniques, and improving participants' image as a positive role model of health	rates
-		(weeks 1–14), plus developing and practising	Compared with baseline values the 14-week
Aim: to investigate the effectiveness of a peer or student mentored exercise	Education: NR	mentoring skills (weeks 15–30)	training programme produced significant improvements (ES 0.2–1.6; ρ < 0.007) in all
programme	Ethnicity: NR	Then identical 14-week fitness programme	measures of fitness for the peer-mentor
Roccinitmont: NR	Other inclusion/avelusion criteria.	delivered by peer mentors or student mentors	group. The same was true for the
אפרן טונון ופווני. ואף	Other inclusion/exclusion criteria.		student-mentol group (ES 0.2-1.4, かく 0.5 l)
14 1 1 1 1 1 1 1 1 1 1 1 1 1 1 1 1 1 1		Control condition if applicable: student mentors:	With the exception of upper body flexibility
runding: Paso del Norte Realth Foundation	service setting: unclear	kinesiology students supervised the peer training sessions and received 3 weeks of training to	(b = 0.76)
		work with older adults	There were no significant differences between
			groups for the 6-minute walk, 30-second arm
		Data collection methods: unclear	curl, forward reach, handgrip strength, chair
			sit and reach, and back scratch tests (ES
		Outcome measures: physical improvement,	0.08-0.58; $p > 0.27$) but the student-mentor
		programme perception, retention and	group scored significantly higher than the
		participation	peer-mentor group for the 30-second chair stand (ES 0.56; $p = 0.034$) and the 8-feet up
		Response and/or attrition rate: 93% of mentors completed. Participant retention 76.6% SM and 90% PM	and go (ES = 0.06; $p = 0.045$)
		Data analysis: ANOVA, t-tests	

Study details	Population and setting	Methods	Findings
Elley <i>et al.</i> (2003) ⁴⁰	Number of participants: NR	Intervention aims and content if applicable: GPs were promoted by the patient to give oral and	Main results relevant to research question (author analysis): mean total energy
Country: New Zealand	Age: 40–79 years (mean 57.2 years; SD 10.8 vears)	writen advice on physical activity during usual consultations. Exercise specialists continued	expenditure increased by 9.4 kcal/kg/week $(p = 0.001)$ and leisure exercise by 2.7 kcal/kg/
Study design: cluster RCT	Betirement: NR	support by telephone and post	week $(p = 0.02)$ or 34 minutes/week more in the intervention group than in the control
Length of follow-up: 12 months	Sex: 301 (67%) female	In the consultation, the PCP discussed increasing physical activity and decided on appropriate	group ($p = 0.04$)
Aim: to assess the long-term effectiveness of the 'green prescription' programme, a clinician-based initiative in	Education: 106 (24%) post-high school qualification	goals with the patient. These goals, usually home-based physical activity or walking, are written on a standard green prescription and	The proportion of the intervention group undertaking 2.5 hours/week of leisure exercise increased by 9.72% ($p = 0.003$) more
general practice that provides counselling on physical activity	Ethnicity: 354 (78%) European origin	given to the patient	than in the control group (number needed to treat = 10.3)
Recruitment: 42 rural and urban general practices	Other inclusion/exclusion criteria: sedentary	Exercise specialists from the sports foundation make at least three telephone calls (lasting 10–20 minutes) to the patients over the next 2 months to open man and cumost them	SF-36 measures of self-rated 'general health,' 'role physical,' 'vitality,' and 'bodily pain'
Funding: National Heart Foundation of New Zealand	Service setting: general practice	Motivational interviewing techniques are used. Specific advice about exercise or community groups is provided if appropriate	intervention group ($\rho < 0.05$) A trend towards decreasing blood pressure
		Control condition if applicable: control patients received usual care	became apparent but no significant difference in 4-year risk of coronary heart disease
		Data collection methods: self-reported questionnaire	
		Outcome measures: change in physical activity, quality of life (SF-36 cardiovascular risk blood pressure)	
		Response and/or attrition rate: 74% (117/159) of GPs and 66% (878/1322) of screened eligible patients participated in the study. The follow-up rate was 85% (750/878)	
		Data analysis: random-effects model, ITT	

Study details			
	Population and setting	Methods	Findings
Finkelstein <i>et al.</i> (2008) ⁴¹	Number of participants: $n = 70$	Intervention aims and content if applicable: attended initial meeting wore nedometer for	Main results relevant to research question (author analysis): adjusted treatment effect
Country: USA	Age: mean 59.4 years intervention and 61.2 years control (minimum 50 years)	4 weeks, given US\$50 initial payment and subsequent any asymetric depending on pumper of	just over 16 more aerobic minutes in intervention group (n > 0.001) Small
Study design: RCT	maximum 85 years)	subsequent paymens depending of manager of aerobic minutes per day – nothing if < 15, US\$10 if 15–24. US\$15 if 25–39, and US\$25 if 40 or	difference between full-time employees and retirees (retired: more minutes) but this was
Length of follow-up: immediate	Retirement: 28.6% intervention and 43.3% control retired and not working	more. Daily use capped at 75 minutes	not significant
Aim: to evaluate the use of financial		Control condition if applicable: participants	Control group average 20 minutes per day,
incentives as part of a physical activity programme	Sex: 23.8%/26.7% male	attended an initial meeting and wore the pedometer, given US\$75 payment for taking	slight decrease over the 4 weeks. Intervention group average 35 minutes per day (1.8 hours
n -	Education: 85%/70% college degree	part, wearing the pedometer daily and returning	per week more than controls) with little
Recruitment: newspaper advert, online advertising website	or higher, 40% household income > US\$50,000	all study materials	change over the 4 weeks
- - - (Data collection methods: pedometer and diary	Average pay out to intervention participants
Funding: Centers for Disease Control and	Ethnicity: non-white 4.8% intervention		was US\$17.50 per week. This would total
Prevention	6.7% control	Outcome measures: aerobic minutes as measured by a pedometer and self-report log	US\$910 per year
	Other inclusion/exclusion criteria: at least		
	aged 50, < 2 hours' exercise per week	Response and/or attrition rate: 51 completed	
	Service setting: unclear	Data analysis: linear regression	

Study details	Population and setting	Methods	Findings
Fries <i>et al.</i> (1992) ⁴²	Number of participants: $n = 4712$	Intervention aims and content if applicable:	Main results relevant to research question (author analysis) computed health-risk scores
Country: USA	Age: mean 68 years	questionnaire data every or mouths, individualised recommendation newsletters newsletters	decreased by 4.3% in curetionaire only
Study design: cluster RCT	Retirement: all retired	self-management and health promotion books, other materials all delivered by bost. Designed to	group
Length of follow-up: 1 year	Sex: 52% female	cost around US\$30 per year	Exercise minutes per week and exercise
Aim: to evaluate a health promotion programme	Education: NR	Control condition if applicable: two other conditions – auestionnaire only and no	programme attendance showed a non-significant difference from baseline to 12 months or difference intervention vs. controls
) -	Ethniaty: NR	intervention	
Recruitment: invited by letter			Other health-risk factors such as pounds over
Funding: Blue Shield health benefit	Other inclusion/exclusion criteria: members of bank retiree clubs	Data collection methods: health habits questionnaire, health benefit company data on	ideal weight, blood pressure and total health-risk score were significantly different
company		claims made	from baseline to post and between groups
	Service setting: home		
		Outcome measures: health claims data, risky health behaviours including exercise minutes/ week and health programme attendance, weight computed as health-risk score	
		Response and/or attrition rate: 1802 completed year 1	
		Data analysis: <i>t</i> -tests, McNemar's test, Mann–Whitney	

Study details	Population and setting	Methods	Findings
Fries <i>et al.</i> (1993) ⁴³	Number of participants: $n = 4712$	Intervention aims and content if applicable: as above	Main results relevant to research question (author analysis):
Country: USA Study design: cluster RCT	Age: mean 68 years Retirement: all retired	Control condition if applicable: as above	Computed health-risk scores decreased in intervention group compared with
Length of follow-up: 2 years	Sex: 52% female	Data collection methods: as above	questionnaire only group ($\rho < 0.001$)
Aim: to evaluate a health promotion programme	Education: NR Ethnicity: NR	Outcome measures: as above Response and/or attrition rate: 1452 2-year data	Exercise minutes per week and exercise programme attendance significant difference from baseline to 24 months (ρ < 0.05)
Recruitment: as above Funding: Blue Shield	Other inclusion/exclusion criteria: members of bank retiree clubs	Data analysis: as above	Between group differences reported for 12 months only, not reported at 24 months
	Service setting: home		
Fujita e <i>t al.</i> (2003) ⁴⁴	Number of participants: $n = 65$	Intervention aims and content if applicable:	Main results relevant to research question
Country: Japan	Age: 60–81 years (mean 67.1 years)	three 2-hour exercise group intervention consisting or three 2-hour exercise classes each week.	(autrior analysis): the total daily energy expenditure increased in the intervention around (from 40.0 to 42.5 [Joh] (10.0 to 70.0 to
Study design: RCT	Retirement: NR	were asked to attend at least twice a week. The classes consisted of endurance training using a biggred of endurance maintener of the company of the control	group (norm 40.5 to 45.1. Acainst per tag), and increase of 6.4% $p = 0.03$) and did not choose in the control around 7.7.7 $^{\circ}$ and $^{\circ}$ 20.3
Length of follow-up: 6 months	Sex: 30 male, 35 female	Dicycle ergometer for 107-20 fillingtes, sit ups and exercises using resistance bands	trialize in the control group (42.2 pie, 59.2 post; $p = 0.11$)
Aim: to evaluate an exercise training programme Recruitment: not detailed in this paper Funding: Ministry of Education and Culture, Ministry of Health and Welfare, Nakatomi Foundation	Education: NR Ethnicity: NR Other inclusion/exclusion criteria: Those with neurological deficits, CHD, high blood pressure, arthritis, recent falls, chronic disease, other heart problems or conditions affecting participation Service setting: a community health and welfare facility for older adults	Control condition if applicable: received two 2-hour classes per month consisting of a lecture on a non-physical activity topic and a recreational activity, asked to continue normal life activities. Received a 6-month exercise intervention post measurement Data collection methods: physical activity diary Outcome measures: total daily energy expenditure, with activities classified as light, moderate or strenuous Response and/or attrition rate: three participants did not complete data collection, one lost to follow-up	The light activity time in the intervention group decreased significantly $(\rho=0.049)$, whereas both moderate and strenuous activity increased (although not significantly different $\rho>0.05$) At follow-up there was some fading of effect (decrease of 1.2 kcal/kg per day); however, post-intervention values remained higher than at baseline $(\rho=0.05)$. Moderate activity rates remained significantly higher although strenuous activity had returned to pre-intervention level

:			:
Study details	Population and setting	Methods	Findings
Goldstein <i>et al.</i> (1999) ⁴⁵	Number of participants: $n = 34$ physicians, $n = 355$ patients	Pilot study reported in Marcus $etal.^{60}$ paper	Main results relevant to research question (author analysis):
Country: USA		Intervention aims and content if applicable:	Southing to book and then to you
Study design: cluster RCT	Age: 50 years and above (mean 65.6 years; SD 9.1 years)	Physically Active for Life Project (physical activityL), based on TTM of change, social-cognitive theory, health education theory.	99% or patients received a written prescription at initial appointment, 77% at follow-up
Length of follow-up: 6 weeks and	Retirement: 36% employed	session, physical activity counselling session	
8 months	Sex: 65% female	provided to patients with follow-up appointment 4 weeks later. After follow-up appointment	At 6 weeks, intervention group was more likely to be in advanced stages of motivational
Aim: to evaluate a physician-delivered		patients received five monthly newsletters.	readiness for physical activity than controls
intervention	Education: mean 12 education years	Financial reimbursement for physician participation Counselling used 5As approach, 5 minutes,	(Preparation or Action 89% vs. 74%; OR 3.56, 95% CI 1.79 to 7.08; p < 0.001). Effect
Recruitment: eligible patients with	Ethnicity: 97% white	written exercise prescription form completed.	not maintained, however, at 8 months
appoint and a	Other inclusion/exclusion criteria: too	counselling and new written prescription, patient	At 6 weeks, 27% of intervention aroup vs
Funding: NR	active, were not ambulatory, unable to	given poster with tips on adoption and	21% controls met recommended guidelines
	provide information on the telephone	mamtenance. Physicians received a manual	for physical activity (no significant group difference). At 8 months this was 28% for
	Service setting: primary care	Control condition if applicable: no physician training, no follow-up appointment, usual care	intervention vs. 23% controls (no significant group effect)
		Data collection methods: telephone interview with patients, questionnaire to physicians	No significant change in physical activity scale between groups at either 6 weeks or
		Outcome measures: stage of motivational readiness for physical activity, Physical Activity Scale for the Elderly	and decreased by 8 months
		Response and/or attrition rate: 1702 responded (2145 contacted), 400 did not meet criteria, 89 refused participation) giving 80% of eligible sample recruited	
		Data analysis: t-tests, linear mixed-effects model	

Study details	Population and setting	Methods	Findings
Hageman <i>et al.</i> (2005) ⁴⁶	Number of participants: $n = 31$	Intervention aims and content if applicable: three newsletters delivered via the internet at baseline	Main results relevant to research question
Country: USA	Age: 50–69 years (mean 56.1 years)	tailored to participants based on profine	any self-reported activity to perceived benefits of a strictly improved floxibility and another services.
Study design: RCT	Retirement: 6.7% retired, 73% full-time	canored to participants based on baseline assessments or standard	of activity: Improved flexibility pre-post $(p = 0.02)$ and body fat. Both groups declined in regard to perceived barriers $(n = 0.025)$
Length of follow-up: 3 months	Sex: 100% female	Control condition if applicable: standard	Self-efficacy increased for standard group but derressed for tailored droin $(n=0.510)$
Aim: to evaluate an internet-based		-	p = 0.018)
newsletter intervention	Education: 50% college graduate or higher	Data collection methods: questionnaire, physical measures	83% reported that they had read all the
Recruitment: newspaper advert	Ethnicity, 86% white	Outcome measures: Modified 7-day activity recall	newsletters, 63% that the newsletters were
Funding: none	Other inclusion/exclusion criteria: English speaking, answered no to all items on Physical Activity Readiness Ollestionnaire	corcoine incasures, whomica is any activity recain questionnaire, Rockport Walking Fitness Test, body composition, height, weight, flexibility, Benefits and Barriers Scales, Self-efficacy for Exercise Hahits Scale	terpide in making them more aware or ways to increase physical activity, 50% that they were helpful in them changing their physical activity
	 4.30 minutes physical activity on five or more days per week, have access to computer and internet in home 	Response and/or attrition rate: complete data for 28	
	Service setting: home	Data analysis: ANOVA	
Halbert <i>et al.</i> (2000) ⁴⁷	Number of participants: 299	Intervention aims and content if applicable:	Main results relevant to research question
Country: Australia	Age: 60 years or over (mean 67 years)	ZU-IIIIIULE SESSION WITH EXERCISE SPECIAIISE. Intervention group received individualised advice, namphlet and a plan. Potential harriers discussed	(autilor analysis), all sell-lepoir measures or physical activity increased pre-follow-up for hoth groups (n < 0.05). Significantly greater
Study design: RCT	Retirement:		physical activity in intervention group vs.
Length of follow-up: 12 months	Sex: 48% female	Control condition if applicable: received pamphlet on good nutrition during 20-minute session	controls on all measures except walking $(p < 0.05)$. Men reported higher rates and more vincential exercise
Aim: to evaluate advice provided by a	Education:		
specialist in general practice	Ethnicity:	Data collection methods: questionnaire, activity log, accelerometer for subsample	For the sample using accelerometer, no difference between intervention and controls
kecrutment: those meeting criteria invited to appointment	Other inclusion/exclusion criteria: sedentary adults	Outcome measures: exercise questionnaire, SF-36, blood pressure, weight, blood sample	on this physical activity data Difference between groups with regard to
Funding: National Health and Medical Research Council	Service setting: primary care	Response and/or attrition rate: 88% provided follow-up data	intention to exercise ($p < 0.001$)
		Data analysis: ANOVA, t-tests, chi-squared test, ITT	

11.00	1 1 1 1 1 1 1 1 1 1 1 1 1 1 1 1 1 1 1	A Mark Control	
study details	Population and setting	Wetnods	Findings
Hamdorf <i>et al.</i> (1992) ⁴⁸	Number of participants: $n = 66$	Intervention aims and content if applicable: 6-month (26-week) progressive walking	Main results relevant to research question (author analysis):
Country: Australia	Age: mean 64.8 years (SD 60 6–69 2 years)	programme. Two sessions per week supervised by fitness instructor. At completion of the	The maximum current activity score increased
Study design: RCT	Retirement: NR	programme subjects were encouraged to	significantly ($\rho = 0.01$) in the intervention group compared with the controls
Length of follow-up: 12 months		Contained programme activity	
Aim: evaluated a 6-month progressive walking programme	sex. remale Education: NR	Control containon ii applicable: Instructed to carry on with normal activities of daily living and not commence any new physical activity programmes	
Recruitment: previously randomised	Ethnicity: NR	Data collection methods: human activity profile,	
Funding: NR	Other inclusion/exclusion criteria:	maximum current acuvity and normative impairment index	
	Sought of the state of the stat	Outcome measures: activity, aerobic fitness	
	service setting: unclear	Response and/or attrition rate: 8 dropped out	
		Data analysis: ANCOVA, Wilcoxon signed rank	
Hamdorf <i>et al.</i> (1993) ⁴⁹	Number of participants: $n = 66$	Intervention aims and content if applicable:	Main results relevant to research question
Country: Australia	Age: 64.8 years (SD 60.6–69.2 years)	ornorm (zo-week) brogressive waking programme. Two sessions per week. At completion of the accordance children was	vacuo analysis, utiling the follow-up period 77 and 77 and with 27 and with an intrinsical lawar (2, 2, 0, 005).
Study design: RCT	Retirement: NR	completion of the programme subjects were encouraged to continue physical activity	exercise and maintained lower $(p < 0.005)$ exercise heart rates than the control group
Length of follow-up: 12 months	Sex: female	Control condition if applicable: instructed to carry	The training group had significantly higher
Aim: evaluated a 6-month progressive	Education: NR	on with noting activities of daily living and not commence any new physical activity programmes	controls at the end of the training period which
Walking programme	Ethnicity: NR	Data collection methods: human activity profile,	were maintained during the compound $(p > 0.005)$
Ned dittielli, previousiy rafidoffilsed	Other inclusion/exclusion criteria:	inaxiinan curen acuviy ana nomauve impairment index	
	Sederitary wormen	Outcome measures: activity, aerobic fitness	
	Service settilig. uliclear	Response and/or attrition rate: eight dropped out	
		Data analysis: ANCOVA, Wilcoxon signed rank	

Study details	Population and setting	Methods	Findings
Hekler <i>et al.</i> (2012) ⁵⁰	Number of participants: $n = 16$	Intervention aims and content if applicable: two intervention arms utilitarian walking (purpose of	Main results relevant to research question
Country: USA	Age: 50 years or older (mean 64 years;	intervention anno utilitarian wakning (purpose or getting somewhere or accomplishing errands) and laisura walking (purpose of fitnese health or	(autilo) atlaysis). Significant mean improvement in amount of
Study design: crossover RCT	Dotiromant: 56%, amalawa (na dataile af	recreation). 2 weeks of each intervention, free	valking for all 2-week phases (p < 0.05).
Length of follow-up: immediate	ketirement: 50% employed (no details of non-employed)	cnoice for a further 2 weeks. Five instructional sessions, contacted by health educators three times by telephone during each intervention.	significantly more mean steps per day during leisure intervention than utilitarian phase (p < 0.05). The order of instruction may
Aim: to explore preferences for utilitarian walking vs. leisure walking and evaluate	Sex: 81% female	Based on Stanford AC Intervention a behavioural intervention including goal-setting, behavioural	influence impact as those instructed in leisure walking first had greater difference in types of
an intervention	Education: 56% degree or higher	feedback, and problem-solving, information about national recommendations, and instructed	reported walking. All but two participarts preferred a mixture of walking types during the
Recruitment: local advertising	Ethnicity: NR	to engage in brisk walking	free choice phase
Funding: National Heart Lung and Blood Institute	Other inclusion/exclusion criteria: inactive (<60 minutes a week of activity)	Control condition if applicable: two intervention arms	Neighbourhood characteristics associated with walking type – more leisure walking if acress to walking naths, better painthourhood
	Service setting:	Data collection methods: pedometer, self-report of type during free choice	aesthetics, access to facilities, and access to services. More utilitarian walking reported by contriguous to who travalled to multiple locations.
		Outcome measures: number of steps per day	pariucharis viro navelleu to munple locations during a day
		Response and/or attrition rate: no dropouts, 31 screened	
		Data analysis: t-test, correlation	

Study details	Population and setting	Methods	Findings
Hooker <i>et al.</i> (2005) ⁵¹	Number of participants: $n = 447$	Intervention aims and content if applicable:	Main results relevant to research question (author analysis):
Country: USA	Age: 48–90 years [mean 67.9 years	Agency staff received 16 hours of training. Participants met with staff member to develor a	Significant improvement in total calorie
Study design: BA		physical activity plan with individual goals.	expenditure baseline to mid-point and end
Length of follow-up: 1 year	Ketirement: 49% retired no work, 17.7% retired, working, 20.9%	Received regular telephone calls over I year from a 'buddy' who were volunteers, health	point (ρ < 0.0001 median change 707 calories per week), a typical increase of 3.2% of
Aim: to evaluate a telephone assisted	employed	promoters, students, agency staff, they had received 4–8 hours of training. One call per week	calories expended per month Those with lower levels at baseline and older than
programme	Sex: 78% female	month 1, one call every 2 weeks months 2–4, then one call per month	65 years tended to increase more
Recruitment: 13 agencies selected as	Education: 13% below high school,	one of the second of the secon	Light and moderate activity levels showed
sites, advertising, difect illalling, leallets, varied by sites	7.9% III.COIIIe < 03⊅10,000	variation in other elements between sites, soffie newsletters, some group activities, some face to	Similar improvement $\langle \rho < 0.0001 \text{pre-post} \rangle$
	Ethnicity: 58% Caucasian, 25% Hispanic	face visits in addition to telephone support	Improvement in stage of readiness for all
Funding: NR	Other inclusion/exclusion criteria: NR	Control condition if applicable: none	stages
	Service setting: community/home	Data collection methods: questionnaires	
		Outcome measures: Physical Activity Readiness Questionnaire, calories, CHAMPS questionnaire	
		Response and/or attrition rate: loss to follow-up varied from 0–48% by sites, 82% of participants provided some data, 243 of 548 provided complete data. African Americans and those employed full time were less likely to provide complete data	
		Data analysis: Wilcoxon signed rank test, random-effects model	

Study details	Population and setting	Methods	Findings
Hughes <i>et al.</i> (2009) ⁵²	Number of participants: 544 older adults	Intervention aims and content if applicable: the treatment was a multiple-component physical	Main results relevant to research question
Country: USA	Age: 50 years or older (mean 66 years)	activity programme that provided flexibility	(autilor analysis).
Study design: RCT	Retirement: NR	activities, low-impact detroit exercise and resistance training for 60 minutes three times per work over the 10 months.	Adults Wild participated in a multiple- component physical activity programme chaved craticifically cigorificant banafits at
Length of follow-up: 10 months	Sex: 76.6% female		5 and 10 months with regard to self-efficacy
Aim: to assess the impact of existing	Education: 86.6% college education	Control condition if applicable: control group participants could enrol in any programmes	for exercise adherence over time (ρ < 0.001), adherence in the face of barriers (ρ = 0.01),
best-practice physical activity	[+h~::;+:: 0F F0/h;+	that the provider offered except for the	increased upper- and lower-body strength
programmes for older addits on prysical activity participation and health-related	Ethincity: 85.3% Willte	municomponent programme, and they could also participate in physical activity programmes other	(p = 0.02, p = 0.01), and exercise participation $(p = 0.01)$
outcomes	Other inclusion/exclusion criteria: 72% were overweight or obese	than those offered by the provider	
Recruitment: participants were recruited		Data collection methods: questionnaire and	
through notices in provider newsletters, flyers posted at the provider sites or	Service setting: community	clinical measures	
distributed at local events, and advertisements in newspapers		Outcome measures: self-efficacy for exercise adherence, exercise participation	
Funding: Robert Wood Johnson Foundation		Response and/or attrition rate: 384 participants at 10 months (70% of baseline)	
		Data analysis: logistic regression, random-effects model	

Study details	Population and setting	Methods	Findings
Irvine <i>et al.</i> (2013) ⁵³	Number of participants: 368 sedentary	Intervention aims and content if applicable: Active After 55 was a multiplayist internet	Main results relevant to research question
Country: USA	original trial $n = 878$)	programme to enhance functional ability,	indicated significant treatment effects at
Study design: RCT	Age: mean 60.3 years (SD 4.9 years)	mobility, and physical activity of older adults. Using text and video messages the intervention	post-test ($\rho = 0.001$; large ES) and at 6 months ($\rho = 0.001$; medium ES)
1 1 2 2 2 2 2 2 2 2 2 2 2 2 2 2 2 2 2 2		programme helped them select exercise activities	
Lengtn of follow-up: 6 months (assessed at pre-test, 12 weeks, and 6 months)	Ketirement: NK	in the areas of endurance, flexibility, strengthening, and balance enhancement. They returned to the	At post test, intervention participation showed significant improvement on 13 of 14 outcome
	Sex: 69% female	programme weekly for automated video and text	measures compared with the control
Aim: to evaluate the efficacy of a		support and education, with the option to change	participants
12-week internet intervention to help	Education: 82% had at least some	or increase their exercise plan. The programme also	
sedentary older adults over 55 years of	college education	included ongoing problem-solving to overcome	At 6 months, treatment participants
age adopt and maintain an exercise		user-identified barriers to exercise	maintained large gains compared with the
regimen	Ethnicity: 59% Caucasian		control participants on all 14 outcome
		Control condition if applicable: control group did	measures (data in appendix). The multivariate
Recruitment: recruited, screened, and	Other inclusion/exclusion criteria:	not have access to the intervention	model at follow-up was significant in which
assessed online supported by service	average BMI was 28.9 kg/m²		the text participants were found to maintain
agencies, senior centres, and worksites	$(SD 6.7 \text{ kg/m}^2)$	Data collection methods: self-rated measures	large gains compared with the control
		(questionnaire including SF-12)	participants, $F(14, 337) = 3.08$; $p < 0.001$;
Funding: NR	70% reported using the internet more		$\eta^2 = 0.11$
	than seven times per week	Outcome measures: frequency and duration of	
		intentional physical activities, fitness level, activity	The outcome measures with medium ESs
	Service setting: multiple	goals, and barriers to exercise	or larger include stretching exercises
			minutes/week $(\eta^2 = 0.06)$, balance exercise
		Kesponse and/or attrition rate: 368/405 at	minutes/week ($\eta^2 = 0.08$), behavioural
		6 months. A significantly higher attrition rate was	Intentions to exercise $(\eta^2 = 0.06)$, and
		obtained for the intervention condition compared	motivation to exercise ($\eta^2 = 0.06$)
		With controls (50 /8 Vs. 7 /8, p < 0.001)	
		Data analysis: multivariate	

Study details	Population and setting	Methods	Findings
Kamada <i>et al.</i> (2013)⁵⁴	Number of participants: residents targeted in 12 communities each with	Intervention aims and content if applicable: Community wide campaign to promote exercise	Main results relevant to research question (author analysis):
Country, Japan	4414 provided evaluation data	mainly walking behaviour (aerobic activity),	Process evaluation data: leaflets distributed
Study design: cluster RCT	Age: 40–79 vears sample providing data	mainly stretching exercises (flexibility and muscle strengthening), and the third group all activities	twice, activities carried out by professionals median 14 times for each community, approx
Length of follow-up: 1 year	mean age 60/61 years (SD 10 years)	promoted intervention used social marketing principles and draw on chance of channe model	7160 participants received encouragement by
Aim: to evaluate a community wide	Retirement: 64–71% employed	Included information via flyers and leaflets,	
campaign	Sex: 44–47% male	newsletters, banners also encouragement by health professionals during appointments and	baseline control group 64.6% of sample reported engaging in regular physical activity,
Recruitment: selection of communities		community events, and the use of community	intervention group 63.9%. Post-campaign
to target with campaign	Education: mean 11 years	leaders and lay workers to encourage and	control group decreased slightly to 60.3%, intervention group also decreased to 58.7%
Funding: Ministry of Health, Labour and	Ethnicity: NR	reflective vests. Materials delivered to households	ES not significant. No difference between
VVeilare	Other inclusion/exclusion criteria: all	ullecuy and radio/television producasts only on local networks	groups in relation to pain outcomes
	communities within a region (32) 12 of		73% of intervention group aware of at least
	these randomly selected stratifying for	Paper describes targeting women 60–79 years	one component of the campaign; however,
	population density (in each intervention	with low back or knee pain and the primary	58.7% of the control group were also aware.
	group one high, one moderate, one low	message of the campaign related to exercise in	Significant difference in awareness of
	population density). For survey those in	order to reduce knee and back pain, although	campaign at 1-year follow-up (OR 2.7;
	iorig-terrificate, of dirable to wark unaided excluded	the authors predicted a higher effect floir the targeted seament to the wider community	0.001)
			Belief and intention not significantly different
	Service setting: community	Control condition if applicable: nine communities	between control and intervention at 1 year
		in intervention, three in control condition. Control communities had no intervention	post campaign
			Significant difference in knowledge about
		Data collection methods: baseline and	physical activity benefit control vs.
		post-intervention survey	intervention participants 1-year follow-up
		Outcome measures: number engaging in regular	
		physical activity, daily and weekly reported	Authors suggest change in awareness and
		walking time, frequency of flexibility activity	knowledge short-term impacts, whereas belief
		Response and/or attrition rate: unable to determine as population-based intervention, response to survey 73.8% baseline and 58.5% followells	and intention are medium term
		Data analysis: chi-squared test, general linear mixed model	

Study details	Population and setting	Methods	Findings
King et al. (2000) ⁵⁵	Number of participants: 103 older adults	Intervention aims and content if applicable: randomised to 12 months of comminity-based	Main results relevant to research question
Country: USA	Age: 65+ years (mean 69 years;	moderate-intensity endurance and strengthening	Cor hoth conditions assessed adherence and
Study design: RCT	SD 4 years)	exercises (fit & fittil) of suetching and nexibility exercises (Stretch & Flex). A combination of class	rol both conditions, exercise adjected was significantly higher for the home-based
Length of follow-up: 1 year	Retirement: NR	and home-based exercise formats was used	portion of the exercise prescription (Fit & Firm: 92% \pm 50%; Stretch & Flex: 92% \pm 43%)
-	Sex: 67 women; 36 men	For both conditions, subjects were encouraged to	relative to the class-based portion of the
Aim: to evaluate the effects of two		participate in two exercise classes each week and	exercise prescription (Fit & Firm: 65% ± 27%;
unerent commuy-based physical activity regimens	Education, INR	to exercise official own at notine at least twice a week. Exercise classes lasted one hour built the	Suetch & Flex. 66% ± 29%). For home vs. class comparison:
	Ethnicity: 95% white	suggested duration of the home-based sessions	t-test = 5.2; p < 0.001, two-tailed test
Recruitment: telephone		was 40 minutes (attained in a progressive	
	Other inclusion/exclusion criteria:	fashion). Participants received individualised	Overall between-group differences on the two
Funding: National Institute on Aging	regularly active no more than twice a	instruction and information prior to beginning	measures constituting the self-rated physical
	week during the preceding 6 months	their exercise programme. The class size was	performance domain—including the three
	Service setting: community	limited to 10–15 people and was conducted at a	subscales contained in the Colorado Walking
		local YMCA. Classes were monitored regularly to	Impairment Scale and the four subscales
		assure quality and consistency of content	contained in the Self-Efficacy for Physical
		Control condition if applicable: two interventions	Ferrornality scale was significant $[R7, 99) = 2.46$; $p < 0.01$, one-tailed test]
		Data collection methods: exercise logs	
		Outcome measures: physical performance, perceived functioning and well-being (self-rated)	
		Response and/or attrition rate: 103 of 1357 eligible. 93% response rate at 12 months	
		Data analysis: MANCOVA	

Study details	Population and setting	Methods	Findings
King <i>et al.</i> (2007) ⁵⁶	Number of participants: $n = 218$	Intervention aims and content if applicable: (1) a	Main results relevant to research question
Country: USA	Age: 55 years and older	programme delivered primarily via a trained	(autiloi ailaiyais).
Study design: RCT	Retirement: NR	telephone counsellor (Human Advice arm); and (2) a home-based moderate-intensity physical	At 6 months, both the Human Advice and Automated Advice arms, although not
- 1		activity programme delivered primarily via an	significantly different from one another
Length of Tollow-up: 12 months	Sex. NK	automated, computer controlled interactive telephone system (Automated Advice arm)	(p=0.73), nad significantly greater mean energy expenditure in moderate-intensity
Aim: determined the 6- and 12-month effectiveness of telephone interventions delivered by health educators or by an	Education: NR Fthnicity: NR	Control condition if applicable: Health education control weekly health education classes that	physical activity than the control arm $[f(4, 217) 4.73, p = 0.01]$
automated computer system in		focused on a variety of non-physical activity	Similarly, both the Human Advice and
promoting physical activity	Other inclusion/exclusion criteria: not initially engaged in more than 60	topics of interest	Automated Advice arms, while not significantly different from one another
Recruitment: promotion in local media	minites ner wood of moderate intensity	Data collection methods: 7-day physical activity	(p=0.65), had significantly greater mean minites (week event in moderate intensity)
and brochures to local health clinics, bharmacies, senior centres, and other	or more vigorous physical activity over the previous 6 months	via accelerometer data	physical activity than the Control arm (K4, 217) 4.73: p = 0.01
community settings	-	Outcome measures: minutes of moderate to	
Finding: National Institute on Aging	Service setting: community	vigorous physical activity	These differences were generally maintained
ימימייש.		Response and/or attrition rate: 189 (86.7%) had	moderate-intensity physical activity for both
		ס-פוס וציווסוונון מפנפ	the number Advice and Adionated Advice arms, although not significantly different from
		Data analysis: ANCOVA, ITT	one another $(p = 0.60)$, remained significantly
			greater than the Control arm [<i>F</i> (4,217) 3.4,
			$\rho = 0.030j$. Similarly, median minutes week in moderate-intensity physical activity for both
			the Human Advice and Automated Advice
			arms, while not significantly different from
			one another (p = 0.56), remained greater than the Control arm [F(4, 217) 3.14; p = 0.045]
			At 12 months, a significantly greater percentage
			of subjects in the Human Advice arm (51.4%)
			achieved the Surgeon General's 150 or more
			Tillinutes per Week III filoderate=interisity priysical
			activity relative to control (50.0 %), [Az(z) 7.0, $p = 0.03$]. The Automated Advice arm (44.6%)
			was not significantly different from either the Human Advice arm ($\rho=0.51$) or the control
			arm $(p = 0.10)$

Study details	Population and setting	Methods	Findings
King e <i>t al.</i> (2013) ⁵⁷	Number of participants: $n = 68$	Intervention aims and content if applicable: three	Main results relevant to research question
Country: USA	Age: 45–81 years (mean 59 years; SD 9.7 years)	striation for a pays – one based on an arialytical motivational frame which included goal-setting, behavioural feedback problem-solving tips and	(autilior ariarysis). Significant increases in minutes of brisk
Study design: RCT	Retirement: 48 5% working full time	advice the second based on social motivational frame inclining social normative feedback social	walking or all groups pre-most p -value of ~ 0.0001 with no difference between groups
Length of follow-up: immediate	Sex: 73.5% female	support, interacting with other and group-based competition and collaboration and the third	(p > 0.73). Increase averaged 100.8 weekly minutes (SD 167 weekly minutes)
Aim: to evaluate apps for physical activity	Education: 66% college degree,	based on affective motivational frame including positive reinforcement, use of an avatar to	Similarly increase in moderate to vigorous
Rectutifient, unclear Finding: MR	51.4% Income US\$/U,000 OF More Francisty: 69% non-Hispanic white	proviue regulack, and game-like rewards for reaching milestones	priystcal activity for all groups $\langle p < 0.000 1 \rangle$ with no difference between groups $\langle p > 0.99 \rangle$
		All apps included an element to compile and	Decreases in reported sitting time, television
	Other inclusion/exclusion criteria: insufficiently inactive, using a mobile	analyse accelerometer data which provided just in time feedback	watching
	phone but not a smart phone		87% found the app easy to use, 77% that
	Service setting:	8-week intervention	the time spent using it was about right, 69% reported the app motivated them to be
		Control condition if applicable: three interventions	more active
		Data collection methods: questionnaire	A sample were invited to continue using after 8 weeks, 12 of 15 approached agreed to
		Outcome measures: CHAMPS questionnaire, measure of older adults sedentary behaviour, satisfaction survey	continue using. 53.5% said they would be willing to continue to use for 6 months or longer
		Response and/or attrition rate: 10% missing post data, dropouts younger	
		Data analysis: t-tests, chi-squared test	

Study details	Population and setting	Methods	Findings
Koizumi e <i>t al.</i> (2009) ⁵⁸	Number of participants: $n = 68$	Intervention aims and content if applicable:	Main results relevant to research question
Country: Japan	Age: mean 67 years (SD 4 years)	cirestyle priyated activity (Litt.) — acceleron leter given to all participants which records physical	(autiloi ailaiysis).
Study design: RCT	Retirement: NR	activity intensities and number of steps. Recommended participants accumulated 9000	First 2 weeks used as baseline data outcomes a combining of 11th and 12th week
Length of follow-up: immediate	Sex: all female	steps and 30 milliones of millionerate interiority participant for provided to participant for provider 2 works with	The intervention group increased steps
Aim: to evaluate an accelerometer intervention	Education: NR	recommendations made. Intervention over 12 weeks	processed by 53% (17.83% to 27.23%; $p < 0.01$). Moderate-intensity activity also increased by 53% (17.83% to 27.23%;
	Ethniaity: NR		ρ < 0.01). No change in control group. Walk
Recruitment: via senior centres and		Control condition if applicable: wore same device	time test also improved for intervention group
newspaper advertising	Other inclusion/exclusion criteria: excluded if any gait abnormality, taking	but was locked and collected no data	by 10% (<i>p</i> < 0.01)
Funding: NR	medication for stroke, HRT or hypertension, had CHD	Data collection methods: accelerometer recorded data	
	Service setting: unclear	Outcome measures: number of daily steps, moderate-intensity activity, 12-minute walk test	
		Response and/or attrition rate:	
		Data analysis: t-tests, ANOVA	

Study details	Population and setting	Methods	Findings
Lawton <i>et al.</i> (2008) ⁵⁹	Number of participants: $n = 1089$	Intervention aims and content if applicable: brief	Main results relevant to research question
Country: New Zealand	Age: 58.9 years (SD 7 years)	physical activity intervention led by hurse with 6-month follow-up visit and monthly telephone	(autror analysis):
Study design: RCT	Retirement: NR	support over nine months	At baseline, 10% of intervention participants and 11% of control participants were
Length of follow-up: 2 years	Sex: women	Control condition if applicable: no intervention	achieving 150 minutes of at least moderate-intensity physical activity a week
Aim: to assess the effectiveness of a	Education: NB	Data collection methods:	At 12 months rates increased to 43% and
primary care-based programme of		Outcome measures: physical activity (achieving	30% and at 24 months to 39.3% and 32.8%
exercise on prescription among relatively inactive women over a 2-year period	Ethnicity: NR	the recommended 150 minutes of at least moderate-intensity physical activity	(p < 0.001), respectively. SF-36 physical functioning $(p = 0.03)$ and mental health
	Other inclusion/exclusion criteria:		(p < 0.05) scores improved more in
Recruitment: 17 primary care practices	not undertaking	Response and/or attrition rate: retention rate	intervention compared with control
Funding: National Heart Foundation of		93% and 89% at 12 and 24 months	participants, but role physical scores were
New Zealand	30 minutes of moderate-intensity	Data analycic: radraccion modale ITT	significantly lower ($\rho < 0.01$)
	the week	רמים מומוליזים. וכפוריזיוטון ווסמרוז, וו	Mean physical activity levels, however, were
			higher $(p = 0.01)$ and a greater proportion
	Service setting: primary care		reached the target of physical activity in the
			intervention group compared with the control
			group at 12 months (233 (43%) v 165 (30%),
			(p < 0.001), with levels declining but still
			significantly different at Z years (Z14 (39%)
			(100.0 / 0), (0/ 00) 6/1 4

Study details	Population and setting	Methods	Findings
Marcus e <i>t al.</i> (1997) ⁶⁰	Number of participants: $n = 44$	Pilot study for Goldstein et al. paper ⁴⁵	Patients in intervention group recollected
Country: USA	Age: over 50 years, mean 67.1 years	Intervention aims and content if applicable:	S2% of controls recollected physician had
Study design: CBA	Retirement: 55% employed	activities on the ruger (physical activities) and physical activities on the physical activities the physical physical activities the physical phys	experimental group
Length of follow-up: 6 weeks	Sex: 72% female	Social-cognitive triedly, fleating education triedly. Thour physician training session, physical chains and commonling control of the contro	Physical activity SE scores increased mean 148
Aim: to test the feasibility of a physician counselling intervention	Education: NR	activity Conselling season provided to patients with follow-up appointment 4 weeks later. Counselling used 5As approach, 5 minutes,	(3D 67) to mean 134 (3D 70) at 0 weeks, while scores for controls remained little changed; however, no significant difference in change
Recruitment: patients who had	Ethnicity: NK	written exercise prescription form completed. At follow-up appointment physician provided	between groups ($t = 0.9$; $p > 0.005$)
appointments with GP	Other inclusion/exclusion criteria: active fewer than three times per week	counselling and new written prescription, patient given poster with tips on adoption and	Adjusting for baseline variables suggested a 17 6-point difference intervention vs. control in
Funding: National Institute on Ageing		maintenance. Physicians received a manual	physical activity SE scores ($p = 0.19 - \text{correct}$) value given) ES 0.70 (17.6/87.4) intervention vs
		Control condition if applicable: usual care	value giveri, to octo (17.000). Intervention vs. controls. Patients who received all counselling monerane many effort than there who did not
		Data collection methods: telephone interview with patients, questionnaire to physicians	receive any counselling ($p=0.05$)
		Outcome measures: stage of motivational readiness for physical activity, Physical Activity Scale for the Elderly, acceptability and feasibility of intervention	
		Response and/or attrition rate: 236 potential, 117 ineligible, 63 agreed to participate, 70% of these completed	
		Data analysis: t-tests, descriptive statistics, Pearson's r, multivariate model	

Study details	Population and setting	Methods	Findings
Martinson <i>et al.</i> (2010) ⁶¹	Number of participants: $n = 1049$	Intervention aims and content if applicable: Based on social cognitive theory and relapse prevention	Main results relevant to research question (author analysis):
Country: USA	Age: 50–70 years (mean 57.1 years;	theory. 2-year interactive telephone- and	
F) G	SE 0.2 years)	mail-based support programme. Included	35% were participating in another exercise
study design: KCI	Retirement: 77% employed	seir-management, goal-setting, identification of barriers and problem-solving, use of pedometers	schemes such as gym membership or personal trainers
Length of follow-up: 2 years		and log books, motivational campaigns, lending	
	Sex: 72% female	library of resources. The central element of the	Significantly more activity reported by
Aim: to evaluate a telephone- and		intervention was a seven-session course delivered	intervention group than controls at 6 and
mail-based intervention	Education: 67% 4-year degree or more	approximately biweekly over the telephone by	24 months ($p < 0.03$ and $p < 0.01$; ES $d = 10$
		exercise coaches, then monthly calls for I year	-0.17). The intervention led to an increase in
Recruitment: health plan members,	Ethnicity: 92% white intervention group	and then bimonthly for the second year	energy expenditure of around 200 kcal per
illalled difectly also advertishing	Other inclusion/exclusion criteria.	- area lensing if applicable inside a	ween extra equivalent to one nout per ween of moderate, intensity walking
Funding: National Institute on Aging	included those reporting at least	received information about the programme and	of incoding microsity walking
66.	30 minutes of moderate or vigorous	folir newsletters over the 2 years	More intervention than control participants
	physical activity at least 2 days per week		maintained ivivphysical activity at 6, 12 and
	and that they had increased their	Data collection methods: self-report data	24 months ($p < 0.003$, $p < 0.004$ and
	physical activity over previous 12 months.	collected via telephone using CHAMPS	p < 0.001). At 24 months, while the usual
	Excluded those with co-morbidity or CHD	questionnaire	care group dropped back to their 6 month
			level the intervention group continued to
	Service setting: home	Outcome measures: kilo calories expended per	increase $(p < 0.05)$
		week in physical activity specifically during	
		moderate to vigorous physical activity	Participants reported satisfaction with the
			intervention (40% exceeded expectations,
		Response and/or attrition rate: 92% at 2 years	58% that it met expectations; 64% completely eatisfied 35% eatisfied)
			יסיוקייטין שמייטיבע, טע יש יש ישייטיעי
		Data analysis: general linear mixed-model ragrassion	
		canoli	

Study details	Population and setting	Methods	Findinas
Martinson <i>et al.</i> (2008) ⁶²	Number of participants: $n = 1049$	Intervention aims and content if applicable:	Main results relevant to research question
Country: USA	Age: 50–70 years (mean 57.1 years;	keep Active Minnesota. Based on social cognitive theory and relapse prevention theory. 2-year	(autnor analysis):
Study design: RCT	SE 0.2 years)	interactive telephone- and mail-based support programme. Included self-management,	At 6 months' intervention vs. control higher $p = 0.03$ for all physical activity
Length of follow-up: 6-month outcomes	Retirement: 77% employed	goal-setting, identification of barriers and problem-solving, use of pedometers and log	For MV physical activity calorie expenditure
Aim: to evaluate a telephone- and	Sex: 72% female	books, motivational campaigns, lending library of resources. The central element of the intervention	intervention group higher ($\rho = 0.03$)
mail-based intervention	Education: 67% 4-year degree or more	was a seven-session course delivered approximately biweekly over the telephone by exercise coaches,	For physical activity maintenance intervention group higher $(\rho = 0.03)$
Recruitment: health plan members, mailed directly also advertising	Ethnicity: 92% white intervention group	then monthly calls for 1 year and then bimonthly for the second year	
	Other inclusion/exclusion criteria:		
Funding: National Institute on Aging	included those reporting at least	Control condition if applicable: usual care –	
	30 minutes of moderate or vigorous	received information about the programme and	
	priysical activity at least 2 days per week and that they had increased their	iour riewsietters over trie z years	
	physical activity over previous 12 months. Excluded those with co-morbidity or CHD	Data collection methods: self-report data collected via telephone using CHAMPS questionnaire	
	בארוממרט ווויסטר איוניו כם ווויסטר איוניו איני וויסטר איוניו איניין איין א	יום נינילים כיינים ליינים ליינ	
	Service setting: home	Outcome measures: kilocalories expended per week in physical activity specifically during	
		riodefate to vigorous priysical activity	
		Response and/or attrition rate:	
		Data analysis: general linear mixed-model regression	

Study details	Population and setting	Methods	Findings
Opdenacker <i>et al.</i> (2011) ⁶³	Number of participants: $n = 186$	Intervention aims and content if applicable:	Main results relevant to research question
Country: Belgium	Age: 60–83 years (mean 66 years)	as above, two intervention arms	(autilo) alialysis). This proof someth and hody
Study design: CBA	Retirement: all retired	Control condition II applicable: no intervention	rnis paper reports runess, strerigur and body composition outcomes only
Length of follow-up: 2 years	Sex: 50% male	Data collection interiors, as above	Improvements in cardiorespiratory fitness for
Aim: to report 2-year follow-up data	Education: average 12–13 years education	Response and/or attrition rate: 95 followed up	follow up all groups, nowever, pre-test to follow up all groups including control had improved with no significant difference
Recruitment: as above	Ethnicity: NR	Data analysis: ANOVA, chi-squared test, linear	Detween them
ruiluiig. as above	Other inclusion/exclusion criteria: not being physically active, no medical problems contra-indicating participation		improvements in muscular fitness whereas lifestyle group no significant effect baseline to follow-up; however, greater improvement
	Service setting: community		than structured group in functional performance in the longer term (structured group no difference from control)
Opdenacker <i>et al.</i> (2008) ⁶⁴	Number of participants: $n = 186$	Intervention aims and content if applicable:	Main results relevant to research question
Country: Belgium	Age: 60–83 years (mean 66 years)	as above, two intervention arms	(autilor arialysis).
Study design: CBA	Retirement: all retired	Control condition if applicable; no intervention	Both groups had significantly increased total physical activity compared with controls increased to the control of the control
Length of follow-up: 2 years	Sex: 50% male	Data collection methods: as above	group significantly larger increases in active
Aim: to report 2-year follow-up data from above study	Education: average 12–13 years education	Outcome measures, as above Response and/or attrition rate: 95 followed up	transportation and total steps compared with controls and the structured intervention arms at follow-up
Recruitment: as above	Ethnicity: NR	Data analysis: ANOVA, chi-squared test, linear	No significant difference between structured intervention and controls bounded for laisure
Funding: as above	Other inclusion/exclusion criteria: not being physically active, no medical problems contra-indicating participation		time physical activity, or total physical activity, or active transportation and total steps at follow-up. It was difficult for the structured
	Service setting: community		group to continue the programme after the programme ended
			Participants who dropped out were significantly older and less educated than those who completed follow-up

Study details	Population and setting	Methods	Findings
Pasalich et al. (2013) ⁶⁵	Number of participants: $n = 349$	Intervention aims and content if applicable: Physical Activity and Nutrition for Seniors	t-tests indicated significant improvement for
Country: Australia	Age: 60–70 years (mean 65 years)	injoinal Activity and National Johnson Personal	compared with little change in control group
Study design: follow-up survey as part of	Retirement: 42% still employed	received a booker containing into matter or received a booker containing into matter or received physical activity levels, dietary received and encouraged one leating. Also	control group had declined, while intervention aroun remained above baseline level although
Length of following: 6 months	Sex: 50% male	charts to newsletters, pedometers provided.	group remained above baseine rever amough no significant difference. No difference at following for controls or intervention around
Aim: to mont follow in data	Education: 95% high school and above	additional support	intervention group had significantly declined from immediately north programme.
Airri, to report rollow-up data	Ethnicity: NR	Control condition if applicable: no intervention	rom miniedately bost programme. Outcomes relating to diet were more positive
Funding: National Health and Medical	Other inclusion/exclusion criteria: insufficiently active older adults	Data collection methods: International Physical Activity Questionnaire	
הפשמוניו רסמוניו	Service setting: community	Outcome measures: days per week and minutes of walking and moderate-intensity activity	
		Response and/or attrition rate: 93% followed up	
		Data analysis: ANOVA, t-tests	
Peels <i>et al.</i> (2012) ⁶⁶	Links to the van Stralen papers –	Links to the van Stralen papers – describes development of intervention only	Main results relevant to research question
Country: the Netherlands	describes development of intervention only	development of intervention only	(מעווסן מומואָאוא).
Study design: process evaluation			Describes how the findings from the Active Plus intervention were used to develop a new
Length of follow-up:			web-based programme, rour mervenuon arms – basic print-delivered and
Aim: to describe the development of a web-based intervention			wed delivered, printed and environmental information
Recruitment: six municipal health council regions not participated in Active Plus. Within these regions, seven matched neighbourhoods were selected for each intervention condition. Councils provided sample of participants to whom to send invitations			
Funding:			

Study details	Population and setting	Methods	Findings
Peels <i>et al.</i> (2012) ⁶⁷	Number of participants: see other papers	Intervention aims and content if applicable:	Main results relevant to research question (author analysis):
Country: the Netherlands	Age: see other papers	Active Plus (see other Peels/van Stralen papers)	The printed intervention achieved a higher
Study design: cluster RCT	Retirement: NR	Data analysis: ANOVA, chi-squared test	participation rate than a web-based intervention (19% vs. 12%)
Length of follow-up: 4 months	Sex: see other papers		Dropout significantly higher in web-based
Aim: to examine delivery of an intervention	Education: see other papers		intervention (53% vs. 39%; <i>p</i> < 0.001)
	Ethnicity: see other papers		No specific user characteristics were
Recruitment: see other papers			associated with dropout for different
	Other inclusion/exclusion criteria:		interventions, with low intention to be
Funding: Netherlands Organisation for Health Research and Development	see other papers		physically active predicting dropout for both delivery modes ($\rho < 0.001$)
	Service setting:		

Study details	Population and setting	Methods	Findings
Peels <i>et al.</i> (2013) ⁶⁸	Number of participants: $n = 1248$	Links to the van Stralen papers and Peels et al. 66.67	Main results relevant to research question (author analysis):
Country: Netherlands	Age: over 50 years (mean 61.6 to	Intervention aims and content if applicable: Active	7
Study design: cluster RCT	64.1 years, 50 7.2–8.3 years)	Flus Intervention: Four Intervention arms – basic print-delivered and web-delivered, printed and	Data 101 12 Months Tollow-up
	Retirement: NR	environmental information, and web and	The four intervention conditions as a whole
Length of follow-up: 1 year	Sex: 43.7–51.8% male	environmental information	were effective in increasing weekly days of sufficient physical activity (ES 0.18;
Aim: to compare a printed vs.		Intervention aims to influence awareness,	p = 0.005) but ineffective in increasing weekly
web-delivered intervention	Education: 41.5–49.5% low education	initiation, and maintenance of physical activity. Participants received advice on three occasions	minutes of physical activity (ES 0.20); $\rho = 0.071$)
Recruitment: six municipal health council	Ethnicity: NR	which was tailored to them based on previous	
regions not participated in Active Plus.		responses. Advice included general benefits of	The two paper-based types were equally
Within these regions, seven matched	Other inclusion/exclusion criteria:	physical activity, feedback based on their stage of	effective in increasing total days and also total
neighbourhoods selected for each		change, advice regarding social support, practical	minutes of physical activity compared with
intervention condition. Councils provided	Service setting: unclear	possibilities and action plans. The additional	control, whereas the two internet types were
sample of participants to send invitations		environmental component consisted of local	not [printed basic $+ 0.6$ days $+ 57$ minutes,
to		possibilities and initiatives in their neighbourhood	ES $0.23~(p=0.002)$ and ES $0.21~(p=0.017)$
Funding: the Netherlands Organisation		Control condition if applicable: waiting list	114 minutes ES 0.38 ($\rho = 0.001$) and ES 0.32
ioi nealtii kesealtii alid Developiileiit		Data collection methods: questionnaire	(p = 0.00 l)), control, 36 minutes, web basic, 3 minutes; web environmental, 9 minutes
		Outcome measures: Dutch Short Questionnaire to Assess Health Enhancing Physical Activity	There were no significant associations between effect and participant characteristics
		Response and/or attrition rate: 59% completed follow-up questionnaire at 12 months	
		Data analysis: ANOVA, chi-squared test, regression	

Study details	Population and setting	Methods	Findings
Pereira <i>et al.</i> (1998) ⁶⁹	Number of participants: 196	Intervention aims and content if applicable: walking intervention (no details in this paper)	Main results relevant to research question (author analysis):
Country: USA Study design: RCT	Age: 50 to 65 years at baseline [mean 57.8 years (SD 4.29 years)]	Control condition if applicable: no details in this paper	The median values for both usual walking for exercise (1000 vs. 302 kcal/week) and total
Length of follow-up: 10 years	Retirement: NR	Data collection methods: telephone interview	walking (1344 vs. 924 kcal/week) were significantly higher for walkers compared with
Aim: 10-year follow-up of participants in a RCT walking intervention	Sex. worner Education: NR	Outcome measures: self-reported walking for exercise and other purposes, Paffenbarger sports	Compliers (walking at least 7 miles/week
Recruitment: telephone	Ethnicity: white	did exercise illuex	duffigure mervennon penod, reported significantly more walking that all other
Funding: charity funding	Other inclusion/exclusion criteria:	Nesponse anazor attition rate. 60 %, 190/229 at 10 years	groups at 10 years (b < 0.05)
	MRT, no restrictions that would preclude walking	Data analysis: <i>t</i> -test, Wilcoxon rank sum, Kruskal–Wallis, chi-squared test	
	Service setting: community		
Petrella <i>et al.</i> (2010) ⁷⁰	Number of participants: healthy,	Intervention aims and content if applicable:	Main results relevant to research question
Country: Canada		a tailored exercise prescription and a	(बंबराज बाबारुग्ज).
Study design: cluster RCT	Age: mean 64.9 years (SD 7.1 years) (range 55 to 85 years)	transtheoretical behaviour change counselling programme	Mean increase in pVO2max was significant for both the intervention [3.02 ml/kg/minute
Length of follow-up: 12 months	Retirement: 56% retired	Control condition if applicable: control physicians	(93% CL 2.40 to 5.03 ninkg/minute)) alid control [2.21 ml/kg/minute (95% Cl 1.27 to 3.15 ml/kg/min.re)] grouns at 12 months
Aim: to determine the effects of adding stages of change—based counselling to	Sex: 52% female	alone	(p < 0.001); however, there was no difference between around. Women in the intervention
an exercise prescription for older, sedentary adults in family practice	Education: 46% secondary, 17% college, 15% university	Data collection methods:	group improved their fitness significantly more than women in the control group did (3.20
Recruitment: GP	Ethniaty: NR	Outcome measures: cardiorespiratory fitness, energy expenditure (7-day physical activity recall)	vs. 1.23 ml/kg/minute). The intervention group had a 4-mm Hg reduction in systolic blood
Funding: Heart and Stroke Foundation of Canada	Other inclusion/exclusion criteria: inactive lifestyle	Response and/or attrition rate: two patients died and 29 patients withdrew	pressure, write the Control glody's mean reduction was 0.4 mm Hg (p < 0.001). The mean (SD) energy expended significantly increased and was bishor in the intervention.
	Service setting: 40 family practices in four regions of Canada	Data analysis: ANOVA, chi-squared test	group than in the control group [69.06 kcal/day (SD 169.87 kcal/day) vs. –6.96 kcal/day (SD 157.06 kcal/day); $p < 0.006$

Study details	Population and setting	Methods	Findings
Pinto <i>et al.</i> (2005) ⁷¹	Number of participants: 100 primary care patients	Intervention aims and content if applicable: participants randomised to the Extended Advice	Main results relevant to research question (author analysis):
Country: USA	Age: mean 68.5 years	group received (1) three face-to-face physical activity counselling sessions with a health	At 3 months, using the 7-day physical
Study design: RCT		educator at months 0, 1 and 3, lasting an	activityR data, the ExtAd group $(n = 49)$
lenath of follow-up: 6 months	Retirement: NR	average of 30–45 minutes; (2) physical activity prescriptions tailored to the participant's	reported an increase of 3.85 (SD 0.89) weekly kilocalorie expenditure in moderate-intensity
	Sex: 63.2% female	motivational readiness; (3) 12 physical activity	physical activity vs. an increase of 0.83
Aim: to compare the effects of brief	Education: college education 57.9%	counselling telephone calls, that is, weekly for	(SD 0.94) in the BriefAd group $(n = 44, E = 5.20; n = 0.03)$
supplemented by telephone-based		the second 3 months, lasting an average of 10 to	
counselling by health educators	Ethnicity: 14.7% minority	15 minutes; and (4) 12 physical activity tip sheets	At 6 months, the effects were sustained: the
(extended advice) to brief advice from a		sent by mail at the same time as the telephone	increase from baseline levels was 4.19 (SD 0.81)
clinician alone (brief advice)	Other inclusion/exclusion criteria:	counselling calls. All counselling was tailored to the patient's stage of readiness to increase	In the ExtAd group vs. 1.11 (SD 0.85) in the BriefAd aroup ($F = 6.62$; $p = 0.05$)
Recruitment: GP waiting rooms	Service setting: primary care	physical activity levels	-
Funding: National Institute on Aging		The Brief Advice group did not receive any	Analyses of 3-day activity counts via objective activity monitoring (adjusted for weight) at
		additional counselling apart from the advice	3 months, revealed an increase of 50.79
		given by their clinician	(SD 20.40) in the ExtAd group vs. a decrease of 11.11 (SD 21.13) in the BriefAd group
		Control condition if applicable: two interventions	(F=4.27, p=0.04). At 6 months, there was an increase of 42.39 (SD 16.28) from baseline
		Data collection methods: self-reported and objective measures of physical activity	values for the ExtAd group vs. a decrease of 24.18 (SD 16.86, $F=7.76$; $\rho<0.01$) in the BriefAd group
		Outcome measures: self-reported physical activity	
		instrument and objective activity monitoring using Biotrainers	
		Response and/or attrition rate: six dropouts plus four participants who did not provide complete data	
		Data analysis: t-tests, ANCOVA, ITT	

Study details	Population and setting	Methods	Findings
Prabu <i>et al.</i> (2012) ⁷²	Number of participants: $n = 85$	Intervention aims and content if applicable: Based	Main results relevant to research question
Country: USA	Age: average 57 years	12-week walking programs. Daily steps goal	(autilo) analysis).
Study design: BA	Retirement: NR	and wore pedometer, coals increased each week. Feedback regarding number of steps provided each week	66% of planned calls to system completed, 51% of calls from system answered
Length of follow-up: immediate	Sex: all female	No coach condition – each day for 12 weeks two	Significant decrease in one mile walk time pre-post $D = 0.001 d = 0.41$
Aim: to evaluate a walking intervention	Education: 75% had a college degree,	contacts with an interactive voice response	
Recruitment: advertising	more than half annual income greater than US\$75,000	system – first call from system to seek whether participant had walked or planned to walk that	Change in goal-setting, exercise planning, managing negative thoughts approximately
Funding: Breast Cancer Research	Ethnicity: 93% white	day, self-efficacy to achieve goal that day, whether good or bad day. In evening participant called the system to enter step count and receive	ES of 0.8. ESs for BMI, weight and waist measurement were small (range 0.07–0.14)
	Other inclusion/exclusion criteria:	a message. A theme for messages each week	No between-group differences
	post-menopausal women, BMI of 25–40 kg/m², access to mobile phone,	such as increasing knowledge, self-monitoring, awareness of barriers. Messages opened with	
	willing to walk 30 minutes per day	'did you know' and ended with a tip. Participant evaluated day and self-efficacy for next day	
	Service setting: home		
		Coach condition – a trained coach available, explained the intervention and offered step goals. Trained participant to use pedometer and interactive voice response system and offered	
		support during intervention. Participants called system and left message to ask for support	
		Control condition if applicable: two interventions	
		Data collection methods: baseline data collected at visit to a gym, pedometer, questionnaires	
		Outcome measures: exercise goal questionnaire, exercise planning questionnaire, exercise thoughts and barriers, social support, self-efficacy, waist and hip measurements, 1-mile walk	
		Response and/or attrition rate: 13% withdrew after randomisation, 32% did not complete post assessments	
		Data analysis: linear mixed models, ITT	

Study details	Population and setting	Methods	Findings
Purath <i>et al.</i> (2013) ⁷³	Number of participants: $n = 72$	Intervention aims and content if applicable: Based on the Adapted Physical Activity Model and the	Main results relevant to research question (author analysis):
Country: USA	Age: 60–80 years (mean 66.2 years;	Interaction Model of Client Health Behaviour	
Study desian: RCT	SD 5.2 years)	which proposes people are unique agents capable of change. Also drew on social cognitive	36% of participants reported family encouragement to do physical activity. 73%
	Retirement: NR	theory. Delivered by a nurse practitioner. Fitness	that their health-care provider encouraged
Length of follow-up: immediate		testing followed by discussion of results and	activity. Mean self-efficacy was mid-range
Aim: to eveluate a primary care delivered	Sex: 53 women and 19 men	completion of 'How ready are you to change	(44.6). Mean barrier scale score of 36.7 indicated few harriers to exercise
Aini. to evaluate a pinnary care delivered intervention	Education: mean 2 years post high	goals set for 2 weeks on a written prescription,	iliaicated levy balliels to exelcise
Recruitment: clinic letter cent to notential	school	asked to complete activity diary. Follow-up	Intervention group and control group both increased weekly actimated calorific
participants, flyer in clinic	Ethnicity: NR	6-month intervention period. Calls focused on	expenditure in all physical activity at 3 months
-		discussion of barriers and overcoming barriers	and 6 months. The intervention group had a
Funding: John A. Hartford Foundation,	Other inclusion/exclusion criteria:	and self-efficacy. 3-month review of fitness and	larger increase but this was not significant
Ciaire IVI. Fagin Tellowsnip, Arizona State University	excluded people wno were already active (more than 150 minutes of moderate	revision of goals	No significant change in weekly frequency of
	activity per week), had no telephone,	Control condition if applicable: received diet	activity or measures of physical fitness in
	had no serious medical or cognitive	intervention consisting of initial questionnaire,	either group. Also no change in self-efficacy
	conditions	goal-setting, telephone calls relating to healthy	or barriers. When controlled for baseline
		eating, fitness test results not discussed	co-variates, however (age, sex, income, BMI,
	Service setting: primary care nurse clinic		support), intervention participants significantly
		Data collection methods: questionnaires, fitness	increased frequency of all physical activity
		testing	compared with control (ρ < 0.05) indicating the intervention was effective for selected
		Outcome measures: CHAMPS questionnaire	participants
		(calorific expenditure/frequency of moderate	
		activity), Compendium of Physical Activity	Higher support associated with higher change
		Tracking Guide, a subgroup of participants wore	in calorific expenditure (ρ < 0.05), males
		accelerometers, Senior Fitness tests of muscle	significantly higher increase ($p < 0.05$)
		strength, endurance and balance, BMI	Intervention was rated positively
		Response and/or attrition rate: 11% dropout rate	-
		Data analysis: ANOVA, ANCOVA	

Study details	Population and setting	Methods	Findings
Rowland <i>et al.</i> (1994) ⁷⁴	Number of participants: 739 women	Intervention aims and content if applicable: the programme is taught for 2 hours a week by a	Main results relevant to research question (author analysis):
Country: UK	Age: mean 66 years	trained Health Education Authority teacher and lasts for 10 weeks. The course combines both	The intervention group had significantly better
Study design: RCT	Retirement: retired	exercise theory and practice. The programme consists of three parts: risk factors associated	self-perceived health, indicated by lower Nottingham Health Profile scores, more
Length of follow-up: mean 10 months (range 3–20 months)	Sex: female	with heart disease, how to exercise regularly in a safe way, and how to cope with stress	exercise knowledge, and positive exercise attitudes and more exercise than the controls
	Education: NR		
Aim: evaluate the impact of the Health		Control condition if applicable: no intervention	The mean number of hours spent on
Education Authority's 20 hour Look After	Ethnicity: NR		domestic activity and sport/recreational
Your Heart health promotion course on		Data collection methods: Nottingham Health	exercise per week were both greater in the
retired women	Other inclusion/exclusion criteria:	Profile questionnaire	intervention group (13.3 vs. 12.5 hours $F=2.1$; $p=0.11$; and 5.0 vs. 3.9 hours
Recruitment: recruited through employer retirement association	Service setting: 24 retirement groups established by a major national retail	Outcome measures: exercise knowledge, attitudes, and behaviour	F = 9.5; $p < 0.001$)
	company in England		Time since completion of the programme did
Funding: various charity and government funders		Response and/or attrition rate: 35/739 excluded owing to missing data	not have any effect on Nottingham Health Profile scores, exercise knowledge and
			behaviour
		Data analysis: ANOVA, chi-squared test	

Study details	Population and setting	Methods	Findings
Sawchuk <i>et al.</i> (2008) ⁷⁵	Number of participants: $n = 125$	Intervention aims and content if applicable: Two 6-week interventions. Baseline and final clinic visit	Main results relevant to research question (author analysis):
Country: USA	Age: 50–74 years (average 58 years)	with two ten minute telephone calls in week 2	The fractional of walking increased for hoth
Study design: RCT	Retirement: 27% intervention group 1 employed 16% group 2	and T. Coming telephone, can bring telephone progress but no specific feedback or goal-setting. Arrotry monitoring only group given daily	groups from baseline ($p < 0.01$). The addition of the nedometer therefore did not lead to
Length of follow-up: immediate	Sex: 74% female	monitoring sheets to complete and suggested activities and exercises and an educational hand	appreciable differences
Aim: to evaluate an intervention for		out on health benefits of exercise. The pedometer	No difference between groups on CHAMPS,
Native American Elders using basic instruction compared with pedometer	Education: NR	group given same instructions and also trained in the use of a pedometer	SF-36, BMI-adjusted mean distance travelled
	Ethnicity: Native American		for the two groups showed improved calorific
Recruitment: advertisement, fairs, word	•	Control condition if applicable: none	expenditure for all exercise-related activities
of mouth	Other inclusion/exclusion criteria: having		(p < 0.001) and frequency of moderate-
	a sedentary lifestyle, being able to	Data collection methods: questionnaires, walk	intensity exercise-related activities ($p < 0.001$)
Funding: Agency for Healthcare Research and Quality	walk without assistance, no medical contraindications, living within 2 hours	test, pedometer data, self-report booklet	
	of study site	Outcome measures: CHAMPS questionnaire,	
		SF-36, 6-minute walk test, total daily step counts,	
	Service setting: intervention mainly delivered at home	activity log	
		Response and/or attrition rate: eight participants did not complete the intervention	
		Data analysis: linear regression, t-tests, ITT	

Study details	Population and setting	Methods	Findings
Stevens <i>et al.</i> (1998) ⁷⁶	Number of participants: $n = 714$ inactive	Intervention aims and content if applicable:	Main results relevant to research question
Country: UK		consultation with an exercise development	(95% CI 4.5% to 16.9%) reduction in the
TO COCIOD ACT	Age: mean 59.1 years	officer, and offered a personalised 10 week	proportion of people classified as sedentary in
stady design. Not	Retirement: 55% economically active	programme to increase trien level or regular physical activity, combining leisure centre- and	control group, 8 months after the intervention
Length of follow-up: 8 months	Sex: 40% male	home-based activities	The intervention group also reported an
Aim: to assess the cost-effectiveness of a		Participants were made aware of the existing	increase in the mean number of episodes of
primary care-based intervention aimed at	Education: 28% degree, 36% no	recommendations on physical activity and health,	physical activity per week, compared with the
increasing levels of physical activity in inactive people aged 45–74 years	qualifications	but they were neither expected nor pressured into achieving these standards	control group [an additional 1.52 episodes (95% CL1 14 to 1 95 additional enisodes)]
	Ethnicity: 87% white		
Recruitment: two west London general	•	The exercise programme lasted for 10 weeks,	The cost of moving a person out of the
practices (self-assessment questionnaire	Other inclusion/exclusion criteria:	after which subjects were invited to return for a	sedentary group was shown to be $< £650$.
sent to all patients aged 45–74 years)	55% sedentary	second consultation to discuss their progress	The cost of moving someone to the now
Funding: West London Health Promotion Agency	Service setting: general practice	Control condition if applicable: Control subjects were sent information on local leisure centres	at almost £2500
		Data collection methods: questionnaires Outcome measures: physical activity, sedentary	
		Response and/or attrition rate: 25% returned for the second consultation at the end of the 10 week exercise programme	
		Data analysis: <i>t</i> -test, ITT	

Study details	Population and setting	Methods	Findings
Strath <i>et al.</i> (2011) ⁷⁷	Number of participants: $n = 81$	Intervention aims and content if applicable: four intervention arms, all 12 weeks – standard	Main results relevant to research question (author analysis):
Country: USA	Age: 55–80 years (mean 63.8 years; SD 6 years)	education consisting of educational physical activity material bitweekly by e-mail with six	Third and fourth intervention participants
Study design: pilot RCT	Setirament: NR	mailings received Second, standard education +	significantly greater number of daily steps than around one and two (n < 0.01) with no
Length of follow-up: immediate	Sov. 939/ fomalo	instructions on how to use and log daily steps	significant difference between these two
Aim: to compare pedometer-based	טלא. טט אט ופוומופ	basis. Third, pedometer + six individualised	(J. C.
interventions with standard education	Education: majority had completed a	two-page education booklet based on stages of	Those increasing their daily steps to target threshold of 2000 were: group 2,44%, group
Recruitment: mass media	more than US\$35,000	barriers and effective strategies to overcome	3 75%, group 4 79%. 25% group 2, 56%
announcements advertising, internet		these. Fourth, pedometer + individual education	group 3 and 64% group 4 increased to target
	Ethnicity: NR	+ telephone call biweekly (six telephone calls of	threshold of 3000 steps per day
Funding: Graduate School Fellowship		10 minutes)	
Grant, Centre for Urban Population and	Other inclusion/exclusion criteria:		No significant effect for any of the HRQoL
Health, National Institute on Ageing	potential participants screened using stage of change for physical activity,	Control condition if applicable: none	scales
	self-report engaging in activity < 30 minutes per dav 5 davs a week,	Data collection methods: pedometer data, SF-36	
	wore pedometer to test fewer than 7500 steps per day	Outcome measures: daily steps, health-related quality of life	
	Service setting: not clear	Response and/or attrition rate: 61 completed study	
		Data analysis: chi-squared test, regression	

Study details	Population and setting	Methods	Findings
van Keulen <i>et al.</i> (2011) ⁷⁸	Number of participants: $n = 1629$	Intervention aims and content if applicable:	Main results relevant to research question
Country: the Netherlands	Age: 57.15 years (SD 7.13 years)	print letters, four motivational lelephone calls, two	(autiloi ailaiysis). All throa intervantion arouns (teilorad latters
Study design: RCT	Retirement: NR	or each type of intervention, or no information	All times intervention groups (tailored fetters, motivational calls, and the combined version)
Length of follow-up: 73 weeks	Sex: 55% male	TPC: the letters, TPC1 and TPC2 (each three to six pages), were personalised with the participant's	were equally and significantly more effective than the control group in increasing physical
(baseline, 25, 47 and 73 weeks)	Education: 54% low, 23% intermediate	name and included the following elements: introduction, specific behavioural feedback on	activity (nours/day), intake of fruit (servings/ day), and consumption of vegetables (grams/
Aim: to compare computer tailoring and	education level	targeted behaviours, stage-matched advice to	day) from baseline to the intermediate
physical activity and fruit and vegetable	Ethnicity: NR	letters, TPC3 (two to four pages) and TPC4 (four to	(week 47) and 2 (week 73). ESS (Cohen's d)
consumption in middle-aged Dutch adults	Other inclusion/exclusion criteria:	six pages) were also personalised and reinforced tailored feedback on behavioural progress and	ranged from 0.15 to 0.18
Borriitmant: 23 ganars practicas	physically active with moderate intensity	stages of change based on the intermediate survey	
יילים מווייבוני. בט שליוינים מומלינילים	(SD 3.83 hours)	home addresses	
Funding: Netherlands Organisation for			
Health Research and Development	Service setting: general practice	Telephone Motivational Interviewing: motivational	
		interviewing counsellors received six 3-hour training sessions by two certified trainers. Interview	
		protocols were established to enhance treatment	
		integrity and reflect the principles of motivational	
		Interviewing: Introduction, assess current behaviours and progress, discuss the public health	
		guideline, assess and enhance motivation and	
		self-efficacy for behaviour change, assess readiness to change summarise and close session	
		Additional topics could be discussed	
		Control condition if applicable: no intervention	
		Data collection methods: telephone interviews/ postal questionnaire	
		Outcome measures: absolute change in self-reported physical activity and fruit and vegetable consumption	
		Response and/or attrition rate: 63% randomised. 73% completed all follow-ups	
		Data analysis: chi-squared fest ANOVA	

Study details	Population and setting	Methods	Findings
van Stralen <i>et al.</i> (2010) ⁷⁹	Number of participants: $n = 1971$	Intervention aims and content if applicable: See van Stralen 2011 (6474)	Main results relevant to research question (author analysis):
Same study as van Stralen et al. $(2011)^{81}$	Age: average 64 years (SD 8.6 years)		
Country: the Netherlands	Retirement: 47% employed	Control condition if applicable: no-intervention	A significant intervention effect was found for the environmentally tailored intervention, in
Study desian: cluster RCT	Sex: NR	Data collection methods: questionnaires	which the participants in the environmentally tailored intervention increased their total
Lenath of follow-up: 12 months	Education: 48% low level of education	Outcome measures: total weekly days and total weekly minutes of physical activity (self-reported)	weekly minutes of physical activity by 1 h/week more (Bl environment 62.0. 95% C17.4 to
Aim: examine the long-term efficacy of	Ethnicity: NR	Resnonse and/or attrition rate resnonse rate	116.6; $p < 0.05$) compared with the control condition. This similificant intervention effect
2 computer-tailored physical activity		23%, retention rate 68%	on total physical activity behaviour could
interventions for older adults and its psychosocial and environmental	Other inclusion/exclusion criteria: average BMI of 25.5 kg/m 2 (SD 3.8 kg/m 2)	Data analysis: ANOVA	mainly be assigned to a significant intervention effect on weekly minutes of leisure walking
mediators			(BI environment 21.9, 95% CI 1.0 to 42.9;
Recruitment: 0 Minicipal Health Councils	Service setting: community		p < 0.05) and leisure cycling (BI environment $365.05%$ Cl $4.849.05%$ Np
ited ditilierit: 9 ividilicipal Health Codilciis			solution intervention offects were found for
Funding: Netherlands Organisation for			the basic intervention condition compared
Health Research and Development			with the control group in weekly minutes
			per week of total physical activity or sub-behaviours
			Participants in the environmentally tailored
			intervention increased their physical activity
			behaviour by almost 50 minutes/week more
			than participants in the basic intervention
			(BI environment vs. I basic 48.5, 95% CI
			-6.3 to 103.3; $\rho = 0.08$). These differences in intervention offsets could mainly be assigned
			to borderline significant differences in weekly
			minutes of leisure cycling (BI environment vs.
			I basic = 18.6, 95% CI -3.4 to 40.5; $p = 0.09$)
			and participation in sports (Bl environment vs.
			Dasic = 14.3, 95% C 1 –2.2 to 30.7; p = 0.09)

Study details	Population and setting	Methods	Findings
van Stralen <i>et al.</i> (2009) ⁸⁰	Number of participants: $n = 1971$	Intervention aims and content if applicable: Interventions were developed using the	Main results relevant to research question
Country: the Netherlands	Age: average 64 years (SD 8.6 years)	interventions were developed aging the intervention mapping approach and consisted of	Donotte additional attendance total abusinal
Study design: further analysis of data	Retirement: 47% employed	s computer-tallored retrets delivered over 4 months:	Reports additional outcomes – total priyskal activity, walking, cycling and sports
Length of follow-up: 12 months	Sex: NR	(a) basic computer-tailored print intervention,	The intervention plus condition had a given intervention on excline compared with
Aim: to explore the mechanisms underlying a computer-based	Education: 48% low level of education	computer-tailored intervention participants (n = 654) received three computer-tailored letters	basic intervention ($p < 0.01$)
intervention	Ethnicity: NR	with personalised physical activity advice	Intervention plus condition (basic intervention not significant) had significant effect on
Recruitment: as above	Other inclusion/exclusion criteria: average	(b) plus environmentally computer-tailored print intervention terrating psychococial and	perceived physical activity possibilities (more
Funding: as above	(111/20 D.C D.C) 111/20 D.C. D. 10 11/10	miter vention), tangetining psychosocial and environmental mediators. Intervention-plus	than both controls and basic intervention $p < 0.05$). This change associated with change
	Service setting: community	participants ($n = 737$) received the same motivationally focused computer-tailored information but additionally received	in days of total physical activity (ρ < 0.05) and weekly minutes of sport (ρ < 0.001)
		environmentally focused computer-tailored	No association between physical activity
		information about physical activity opportunities in their neighbourhood combined with access to	possibilities and change in walking behaviour $(p=0.20)$, association with cycling at
		a forum and e-buddy system on a website	3 months but not 6 months follow-up
		Control condition if applicable: no-intervention	Intervention plus letters rated more highly than basic letters: however, this difference
		Data collection methods: questionnaires	was not significantly associated with physical activity behaviour change 94% reported
		Outcome measures: total weekly days and total weekly minutes of physical activity (self-reported)	reading the environmental information, 71% agreed it was interesting, 41% walked or
		Response and/or attrition rate: response rate 23%, retention rate 68%	exercises, 15% mapped out other routes in their neighbourhood, 11% visited the
		Data analysis: ANOVA	website, 2 % contacted a sports club

Study details	Population and setting	Methods	Findings
van Stralen e <i>t al.</i> (2009) ⁸²	Number of participants: $n = 1917$	Intervention aims and content if applicable:	Main results relevant to research question (author analysis):
Reports same study as van Stralen <i>et al.</i>	Age:	See other van Stralen papers for details	At the 6-month follow-up there was no
(2010) and 2011	Retirement:	Control condition if applicable:	significant effect on awareness for the intervention prolins as a whole or when
Study design: RCT	Sex:	Data collection methods: questionnaires	considering those who were aware or considering those considering
	Education:	Outcome measures: Dutch Short Ouestionnaire	intervention groups had enhanced awareness
Length of follow-up:		to Assess Health Enhancing Physical Activity,	of their activity levels compared with controls
	Ethnicity: NR	scale to evaluate process	(OR 1.67 intervention OR 1.64 intervention
Aim: to evaluate effects of two			plus; $\rho < 0.001$) with no significant difference
interventions on awareness and compliance with a guideline	Other inclusion/exclusion criteria:	Response and/or attrition rate:	between the intervention types
	Service setting:	Data analysis: ANOVA, regression analysis	At 3 months intervention participants were
Recruitment: as above			1.6 times more likely to comply with quidelines (basic OR 1.67, plus OR 1.57), at
Funding: as above			6 months intervention participants were 2.5 times more likely OR 2.4 basic OR 2.8 plus $(p < 0.001)$
			98% reported reading the tailored letters, 37% discussed them with others

Study details	Population and setting	Methods	Findings
van Stralen <i>et al.</i> (2011) ⁸¹	Number of participants: randomisation at the level of Municipal Health Councils	Intervention aims and content if applicable: two intervention arms basic computer which was a	Main results relevant to research question (author analysis):
Country: the Netherlands	n = 6. $n = 2000$ participants	motivational focused programme (three letters sent at 2 weeks and 2 months with nersonalised	Both grouns increased total weekly days of
Study design: cluster RCT	Age: over 50 years (mean 64 years;	physical activity advice), and intervention plus which targeted notativity advices.	physical activity from 2.3 days (SD 2.2 days) to
Length of follow-up: 6 months	Se o.c. years) Retirement: 17% emnloved	which enginees potential environmental and addition to the basic package (additional information about physical activity).	4.7 days (20 2.5 days). Control also signify increased (from 4.0 to 4.3 days). Significant effects for both intervention errorses (6.7 0.7 0.1)
Aim: to evaluate long-term follow-up of a computer-based intervention	Sex: 57% female	opportunities in neighbourhood such as walking and cycling routes and sports clubs, access to a force of the control of the co	compared with controls. Small ES (0.18 for both) with no difference between effect of
Recruitment: Dutch regional health councils invited to take part, individuals invited by letter	Education: 48% low level of education (baseline differences for this factor between groups)	the intervention mapping protocol – a six-step process for developing an intervention, drew on variety of theoretical models including I-Change,	ure dinerent conditions for total weekly days. Only the plus intervention had a significant effect on total minutes of physical activity per week compared with controls (ES 0.19)
Funding: Netherlands Organisation for	Ethniaity: NR	social cognitive, transtrieofetical, realtri action process, precaution adoption process,	Both interventions had a significant effect on
Health Kesearch and Development	Other inclusion/exclusion criteria: councils with at least 20,000 inhabitants	self-regulation theory, self-determination theory. Assumption that intervention effect achieved by changing underlying mediators	perception of social modelling ($\rho < 0.05$) awareness ($\rho < 0.01$). Basic in addition effect on self-efficacy ($\rho < 0.05$), and plus intervention effect on
	Service setting: delivered at home	Control condition if applicable: waiting list – received nothing during study period but one letter combining the three intervention letters after research period	environmental perceptions ($\rho < 0.01$) and commitment to physical activity behaviour ($\rho < 0.05$) compared with control group
		Data collection methods: questionnaires	Change in weekly days of physical activity predicted by change in awareness $(p < 0.001)$, shorts partner $(p < 0.01)$ self-efficacy
		Outcome measures: Dutch short questionnaire to assess health-enhancing physical activity measured self-report days and minutes of physical activity, also potential mediators –	(ρ < 0.01), changes in awareness (ρ < 0.01), strategic planning behaviour (ρ < 0.01) and intention (ρ < 0.05). The mediators explained 41% of the variance in days of physical
		awareness, attitude, social influences, motivation, self-efficacy, intention, commitment, perceived environment, strategic planning, action planning and coping planning	activity for the basic intervention and 37% of the total variance for the plus intervention. No significant mediators found for weekly minutes
		Response and/or attrition rate: 23% response	
		Data analysis: ANOVA, linear regression, product-of-coefficient tests, ITT	

Study details	Population and setting	Methods	Findings
Walker <i>et al.</i> (2009) ⁸³	Number of participants: $n = 225$	Intervention aims and content if applicable: Wellness for Women study. Women received	Main results relevant to research question (author analysis):
Country: USA	Age: 50–69 years (mean 57 years)	by mail either 18 generic newsletters or	
		18 newsletters computer-tailored. Intervention	All behavioural and biomarkers of physical
Study design: RCT	Retirement: 46% employed full time, 18% employed part time, 33% not	based on health promotion model – behaviour- specific cognitions (benefits, barriers, self-efficacy,	activity had significant main effects for time over the intervention period. Both groups
Length of follow-up: 12 months	employed	and interpersonal support). Feedback on data	improved significantly from baseline to
Aim: to compare tailored vs. generic	Sex: female	collected provided every montn. Pedometers provided	o montns on all measures. Only the tallored newsletter group improved on daily
newsletters on eating and physical			moderate- or high-intensity activity minutes.
activity	Education: 70% some college or higher,	Control condition if applicable: two intervention	However, the Time X Group interaction for
Recruitment: random digit dialling			minutes was not significant
	Ethnicity: 95% white	Data collection methods: questionnaires, physical	
Funding: NR		measures	There were no significant differences between
	Other inclusion/exclusion criteria:		the newsletter groups in achievement of
	English-speaking; able to use a computer	Outcome measures: 7-day recall questionnaire,	any target at 6 months. At 12 months, a
	with assistance to complete a survey;	cardiorespiratory fitness, body fat, blood pressure,	significantly higher proportion of the tailored
	access to a video recorder to view	Exercise Benefits/Barriers Scale, Healthy Eating	newsletter group had achieved the activity
	physical activity demonstration tapes;	Benefits/Barriers Scales, Self-Efficacy for Exercise	behavioural outcome target of at least
	able to answer no to all questions on the	Habits Scale; Self-Efficacy for Eating Habits Scale,	210 minutes of moderate- or high-intensity
	Physical Activity Readiness Questionnaire.	Family Support for Exercise Habits Scale, Friend	activity weekly (30 minutes daily on 7 days
	Not being in the maintenance stage for	Support for Exercise Habits Scale, Family Support	each week)
	all 3 components of readiness for change	for Healthy Eating Habits Scale, Friend Support for	
	in physical activity, unable to walk without an assistive device	Healthy Eating Habits Scale	
		Response and/or attrition rate: 7%	
	Service setting: community		
		Data analysis: chi-squared test, ANOVA	

Study details	Population and setting	Methods	Findings
Walker <i>et al.</i> (2010) ⁸⁴	Number of participants: $n = 225$	Intervention aims and content if applicable: The maior intervention components were failored	Main results relevant to research question (author analysis):
Country: USA	Age: 50–69 years	or general consolities mailed to the women's homer three work supplemental by a large of	Erom 12 months to 24 months hoth arouns
Study design: RCT	Retirement: 46% employed full time, 18% employed part time, 33% not	action (goal-setting) in the tailored group and by physical activity instructional videotapes provided	maintained levels of moderate or greater activity, stretching exercise, and flexibility, but
Length of follow-up: 24 months (12-month intervention plus 12-month	employed	to both groups	declined in cardiorespiratory fitness; only the tailored newsletter group maintained levels of
follow-up)	Sex: female	Control condition if applicable: NA (two intervention groups)	strength exercise and lower body strength, while the generic newsletter group showed a
Aim: to compare the maintenance of change in healthy eating and physical activity over 12 months following the	Education: 70% some college or higher, around 45% income above US\$40,000	Data collection methods: questionnaire (self-renorted)	decrease in strength exercise and lower body strength
tailored vs. generic mailed newsletter intervention	Ethnicity: 95% white	Outcome measures: physical activity and eating	For the entire period from 12 to 24 months, neither time by group interaction was
Recruitment: random digit dialling	Other inclusion/exclusion criteria: English-speaking; able to use a computer	Response and/or attrition rate: attrition rate was	significant, but the main effect for time was significant for the outcome of at least
Funding: National Institute of Nursing Research	with assistance to complete a survey, access to a video recorder to view physical activity demonstration tapes;	9 (7.8%) and 1 (1.8%), respectively, for the two groups	210 minutes of weekly moderate or greater activity
	able to answer no to all questions on the Physical Activity Readiness Questionnaire. Not being in the maintenance stage for all 3 components of readiness for change in physical activity, unable to walk without an assistive device	Data analysis: chi-squared test, ANOVA	Post hoc tests showed that the combined groups significantly increased from 12 months to 18 months on this outcome (ρ = 0.015) However, considered separately, there was no significant change within either group
	Service setting: community		

Study details	Population and setting	Methods	Findings
Werkman <i>et al.</i> (2010) ⁸⁵	Number of participants: $n = 413$	Intervention aims and content if applicable: five	Main results relevant to research question
Country: the Netherlands	Age: mean 59.5 years	increase awareness of the energy balance	(autilor alialysis). Dhuisa attivit and distant bahavisare
Study design: cluster RCT	Retirement: recent retirees (date of	concept and module 3 aimed to improve dietary and/or physical activity behaviour. Module 1	Physical activity and dietary benaviours improved in both the intervention and control
:	retirement maximum 6 months before or	(two weeks after the baseline measurement) was	group during the intervention period.
Length of follow-up: 2 years	after baseline measurement)	included an information leaflet and several energy balance tools. e.g. a pedometer and a	Although, these behaviours changed more favourably in the intervention group, these
Aim: to investigate the effect of a 1-year	Sex: mostly male (174 intervention,	waist tape. Module 2 (3 months after baseline)	between-group-differences were not
low-intensity computer-tailored energy	178 control)	was a CD-ROM providing individually computer	statistically significant. However, change in
balance programme among recent	Education: 25% low education level	tallored feedback on BIVII, its nealth	sport and recreational activities was nigner after 2 years in the intervention group
		module 3 (6 months) participants could receive	(74.5 minutes/week) than the control group
Recruitment: recruited from	Ethnicity: NR	computer-tailored feedback regarding: physical	(23.4 minutes/week; $p = 0.03$)
pre-retirement workshops as offered by		activity, fibre consumption, portion sizes of	
employers	Other inclusion/exclusion criteria:	energy dense foods and fat consumption.	Waist circumference, body weight and blood
Funding: Netherlands Heart Foundation	mean bivii oi 27 kg/m²	Modules 4 and 5 accessed via the study website which was available during the 2-year study	pressure decreased significantly in men of the intervention and control group but no
n	Service setting: unclear	period. After login, participants could find more	significant between-group-differences were
	1	information about diet and physical activity	observed at the 12- or 24-month follow-up.
		behaviour, participate in a forum and use links to	A significant effect of the programme was
		other websites (module 4) and an interactive	only observed on waist circumference
		weight maintenance programme that provided a	[-1.56 cm (95% CI -2.91 to -0.21cm)] at
		written tailored advice based on reported body	12-month follow-up among men with low
		weight, a food frequency questionnaire and a	education $(n = 85)$
		physical activity questionnaire (module 5) The	
		intervention group received newsletters every	
		2–3 months that contained study information,	
		information about diet and physical activity and encouragements to use the modules	
		Control condition if applicable: the control group	
		was provided with newsletters with general	
		information about the study, such as study	
		progress, and information about art exhibitions	
		and city trips for instance. They could not login to	
		the website and had access to the general	
		information about the study design only	
		Data collection methods: anthropometry,	
		bio-impedance, blood pressure measurement and questionnaires	

Study details	Population and setting	Methods	Findings
		Outcome measures: waist circumference, body weight and body composition, blood pressure, physical activity and dietary intake	
		Response and/or attrition rate: at 24 months' follow-up 84% of the participants returned for re-examination	
		Data analysis: mixed models	
Wijsman <i>et al.</i> (2013) ⁸⁶	Number of participants: $n = 235$	Intervention aims and content if applicable:	Main results relevant to research question
Country: the Netherlands	Age: 60–70 years [mean 64.7 years, intervention group (SD 3 years).	based on stages of change and Change models. Three elements—accelerance monitor work	la the intervention aroun ofter 12 weeks daily
Study design: RCT	64.9 years, control group (SD 2.8 years)]	continuously, personal website, personal e-coach. After 8 days of measuring participants given	physical activity as measured by the ankle acrelerometer increased by 46% ($p < 0.001$)
Length of follow-up: post intervention	Retirement: NR	individual goals with data used for feedback and e-mail coaching and advice	compared with control group increase of 12% $(0 < 0.001)$. There was a small increase in
Aim: to evaluate a web-based	Sex: 39.5%/42.2% female	for the first formal the formal and the formal and the formal for	moderate-vigorous activity in the intervention
ווופואפוווסוו	Education: 55.5%, high-level	Control condition II applicable. Waiting list for 3 months, no instructions on physical activity given	group (mean increase 11.1 minutes per day) compared with a mean decrease in the control
Recruitment: newspaper adverts and media notification directing people to the website	intervention group; 57.8, controls; low level, 5.9%/1.7%	Data collection methods: questionnaire, accelerometer data, body measurement	group ($p = 0.001$ relative difference)
	Ethnicity: NR		
Funding: Philips consumer lifestyle, Netherlands Genomics Initiative	Other inclusion/exclusion criteria: no history of diabetes, absence of disability.	Outcome measures: total activity count, body weight, body fat	
	usage of a computer with internet, <3 hours of walking/cycling per week	Response and/or attrition rate: nine did not complete the study. Of the 114 in the intervention aroun 100 etasted and 104 (of 2%) completed	
	Service setting: home	group 100 states and 104 (2.12.70) completed the intervention	
		Data analysis: t-tests, ITT	

Study details	Population and setting	Methods	Findings
Wilcox <i>et al.</i> (2006) ⁸⁷	Number of participants: $n = 838$	Intervention aims and content if applicable: Four community-based organisations implemented	Main results relevant to research question (author analysis)
Country: USA	Age: 68.4 ± 9.4 years	AC a 6-month, telephone-based programmes	Datticinants romouted a cirmificant increase
Study design: BA	Retirement: NR	ariu rive irripierrierreu ALEU, a 20-week, group- based programme. Both programmes emphasise hehavioural skills neressary to herome more	ranticipants reported a significant increase from pre test to post test in moderate-and vigorous-intensity physical activity
Length of follow-up: post intervention (6 months)	Sex: 80.6% women	physically active	(t10 = 11.67; $p < 0.001$) and total physical activity (t10 = 13.53; $p < 0.001$)
	Education: NR	AC is a 6-month programme delivered through	
Aim: evaluated the effects of two evidence-based physical activity	Ethnicity: 64.1% white	one face-to-face meeting followed by one-on- one telephone counselling. Participants receive	Participants reported improvements in satisfaction with body appearance
interventions on self-reported physical activity and related outcomes in midlife	Other inclusion/exclusion criteria:	biweekly telephone calls for the first 2 months and monthly telephone calls for the last	(t10 = 11.22; ρ < 0.001), body function (t10 = 10.39; ρ < 0.001), depressive symptoms
and older adults	Service cetting: unclear	4 months. Counselling is tailored to the person's readiness for change and emphasises key social	(t10 = -3.14 ; $p < 0.05$), and perceived stress (t10 = -2.90 : $p < 0.05$). Finally, RMI degrees
Recruitment: applicant sites chose which programme they wanted to implement		cognitive theory constructs	(110 = -5.19; p < 0.001)
Funding: local sponsors		ALED is a 20-week programme delivered in a group setting. Participants come together to learn behaviour-change principles consistent with social cognitive theory and the transtheoretical model. Participants are encouraged to provide support to one another and share successes and challenges	When analysed separately by programme, all effects remained statistically significant with 2 exceptions: depressive symptoms and perceived stress for AC participants
		Control condition if applicable: NA (two interventions)	
		Data collection methods: pre- and post-test surveys	
		Outcome measures: physical activity (moderate to vigorous and total physical activity)	
		Response and/or attrition rate: 72% returned post-test surveys	
		Data analysis: ANCOVA, ITT	

Study details	Population and setting	Methods	Findings
Wilcox <i>et al.</i> (2008) ⁸⁸	Number of participants:	Intervention aims and content if applicable:	Main results relevant to research question
Country: USA	AC, n = 2503ALED, n = 3388	Control condition if applicable: two intervention	Same pattern in years 3 and 4 as that for year 1
Study design: Tollow-up survey as part of above study	Age: 50 years or over; average 65.8 years, AC; 70.6 years, ALED	arms Data collection methods: questionnaire	reported in previous paper. ALED all outcomes significantly changed except for depressive symptoms (approached significance). AC all
Length of follow-up: 4 years Aim: to present 3- and 4-year follow-up	Retirement: NR	Outcome measures: CHAMPS physical activity	outcomes significantly changed except for perceived stress
data	Sex: 80% female AC and 83% ALED	Scale, body satisfaction	AC
Recruitment: as above	Education: less than high school 8/9%	Response and/or attrition rate: 78% returned questionnaires at 12 weeks in year 4, 62%	Moderate and vigorous physical activity $d = 0.62$ year 1, $d = 0.66$ year 3 and $d = 0.75$ year 4
Funding: as above	Ethniaty:	returned questionnaires 8 weeks after the programme ended. Active Choice withdrawal –	All physical activity $d=0.55$ year 1, 0.6 year 3.
	 AC 41% non-Hispanic white ALED 64% non-Hispanic white 	year 1: 7%; year 3: 7%; year 4: 8%. ALED year 1: 10%, year 3: 16% and year 4: 9%. Those	0.63 year 4
	Other inclusion/exclusion criteria: as	who withdrew significantly likely to be white, older and leaner. For AC programme those with	Depressive symptoms $d = -0.04$ year 1, $d = -0.03$ year 3, $d = 0.02$ year 4
	above	lower educational levels more likely to witndraw	Perceived stress $d = -0.01$ year 1, -0.07 year 3,
	Service setting: as above	Data analysis: chi-squared test, ANOVA, ANCOVA	0.00 year 4
			BMI $d=-0.05$ year 1, -0.07 year 3, -0.06 year 4
			ALED
			Moderate and vigorous physical activity d = 0.74 year 1, d = 0.66 year 3 and d = 0.58 year 4
			All physical activity $d = 0.79$ year 1, 0.56 year 3, 0.63 year 4
			Depressive symptoms $d = -0.17$ year 1, $d = -0.15$ year 3, $d = -0.11$ year 4
			Perceived stress $d = -0.29$ year 1, -0.23 year 3, -0.16 year 4
			BMI d=-0.06 year 1, -0.03 year 3, -0.04 year 4

Study details	Population and setting	Methods	Findings
			For both programmes the proportion of participants reaching exercise recommendations increased significantly
			AC year 1 $p = 0.001$, year 2 $p < 0.001$, and $p < 0.001$
			ALED year 1 p < 0.001, p < 0.001, and p < 0.001
Wilcox et al. (2009) ⁸⁹	Number of participants: $n = 1955$ provided data, all in year one and first	Intervention aims and content if applicable: Active for life programme – two interventions	Main results relevant to research question (author analysis):
Country. USA	follow-in data. The paper describes	Within this programme evaluated in this paper. AC – over 6 months one in-person orientation	Findings reported predominantly by predictors
Study design: BA	target recruitment of 8100, not clear total number receiving the intervention	sessions. Second intervention – ALED – 20-week	of greater or lesser change rather than effectiveness. ES of 0.8 for 55- to 64-year-olds
Length of follow-up: immediate		intervention delivered by weekly sessions in small	for AC and ES 0.87 for active living. Little
Aim: to examine predictors of programme outcomes	Age: 50 years or older, AC 43.7% aged 50–64 years and 35% 65–74 years, ALED 28.8% 50–64 years and 37.6% 65–74	groups. Programme based on social cognitive theory and the transtheoretical model	difference ethnicity (white 0.56 and 0.67 vs. black African American 0.62 and 0.72). Education – AC greater effect less than high
) -	years (mean 68.4 years; SD 9.4 years)	Control condition if applicable: none, two	school than high school or more than high
Recruitment: varied by the sites, Active Choice five geographic sites and ALED	Retirement: NR	intervention arms	school (0.79, 0.58, 0.64). ALED greatest effect more than high school (0.76), high school
seven sites.		Data collection methods: questionnaires	0.61, less than high school 0.57. Pre–post
	54.3%/46.7% < US\$30,000 annual		differences not significant
Funding: Robert Wood Johnson Foundation	income Sex: 79.1%/82.5% female	Outcome measures: Physical Activity Self-Efficacy Scale, a social support scale, Center for Epidemiological Studies Depression Scale, Perceived Stress Scale, CHAMPS questionnaire, a	
	Education: AC 63% some college or higher, ALED 61% some college or higher	three-item measure from the Behavioural Risk Factors Surveillance system	
)	Response and/or attrition rate: 8.6%/12.2%	
	Ethniaity:	withdrew from programme or programme and evaluation. 72% questionnaire return rate year 1	
	 AC white 41.8%, black or African American 36.4% 	and 65% year 3	
	 ALED 62.8% white, 30.4% African American 	Data analysis: separate analyses for the programmes owing to differing length and mode of delivery. ANCOVA, the programme ran over 4 years; years 1 and 3 reported	

Study details	Population and setting	Methods	Findings
	Other inclusion/exclusion criteria: underactive adults (physical activity < 2 days a week), free of serious medical conditions or disabilities, Physical Activity Readiness Questionnaire administered to all		
	Service setting: not clear		
Wilcox <i>et al.</i> (2009) ⁹⁰	Number of participants: unclear $n = 169$?	Intervention aims and content if applicable:	Main results relevant to research question (author analysis):
Country: USA	Age: mean 72 years by time of this data		ישמווסן מומוזיסין.
Study design: follow-up survey as part of	collection phase	Control condition if applicable: two intervention	AC: time effects significant for physical activity $(n < 0.0001/n < 0.05)$ Improvements nost test
above study	Retirement: NR		were maintained at 6-month follow-up
		Data collection methods: questionnaire	
Length of follow-up: 6 months after completing the programme	Sex: 72% women	Outcome measures: Behavioural Risk Factors	ALED: year-3 time effects significant $(p < 0.0001/p < 0.001)$. A significant decline
)	Education: 64% college or greater	Surveillance System, satisfaction with body	from post test to follow-up for physical
Aim: to examine maintenance of gains	Ethnicity: 26% non-Hispanic white	functioning	activity, although values remained higher than at baseline
Recruitment: participants who had		Response and/or attrition rate: AC 46%	
enrolled in years 1, 3 and 4 of the programme	Other inclusion/exclusion criteria: as above	completed follow-up survey, 50% for ALED, those who returned more likely to have higher	
Funding: as above	Service setting: as above	education levels and less likely to have withdrawn from the programme	

Data analysis: ANCOVA

HRQoL, health-related quality of life; HRT, hormone replacement therapy; GLM, General linear model; MANCOVA, multivariate analysis of covariance; NA, not applicable; NR, not reported; PCP, primary care provider; R-ANOVA, repeated measures analysis of variance; SE, standard error; SF-12, Short Form questionnaire-12 items; SWEAT, sedentary women exercise adherence trial; TPC, Tailored Print Communication; YMCA, Young Men's Christian Association. AAMP, Active Adult Mentoring Program; AC, Active Choices; ALED, Active Living Every Day; ANCOVA, analysis of covariance; ANOVA, analysis of variance; CBA, controlled before Community Healthy Activities Model Program for Seniors; CHD, coronary heart disease; GALM, Groningen active living model; HCP, health-care professional; and after; CHAMPS,

Appendix 7 Extraction tables qualitative studies

Study details	Population and setting	Methods	Findings	Notes
Arkenford (2006) ¹³⁰ Country: IJK	Number of participants: between 126 and 168	Intervention aims and content if applicable: NA	Main results relevant to research question (author analysis):	Strengths/limitations identified by author: NR
Study design: qualitative	Age:	Control condition if applicable: NA	Life stage	Strengths/limitations identified by the reviewer: comprehensive
Length of follow-up: NA	groups) 65–70 years (eight non-ethnic	Data collection methods: focus groups (21); 6–8 attendees at	from those of fully retired. The fully retired acknowledge radical change in their lives.	to participation in sport in the target population
Aim: to significantly improve the understanding of	groups)	each group	Traditional Asians appeared least likely to view retirement as positive, citing fears over	Data analysis: NR
determinants of participation in sport and physical activity	Retirement: mainly recently retired (6 months–2 years)	Outcome measures: personal orientation and attitude to sport	health, finance and social status. Key positives of retirement: freedom, reduced stress. A key negative is missing the camaraderie	Evidence gaps/recommendations for future research: NR
Recruitment: screening questionnaire	No more than three per group still in part-time employment (up	The place of physical activity in	Distinction between less busy and needing	UK applicability: UK-based study
Funding: Sport England	to 3 days in a different job held at retirement)	and life priorities	committees, etc. Most feel young at heart, while some older inactive respondents feel	
Quality: data analysis not reported in detail, although theoretical framework well	Sex: female: 10 groups; male: 11 groups	Response and/or attrition rate: NA	their self-esteem has declined since retiring Attitudes to exercise and sport	
described	Education: NR	Data analysis: NR – application of Oxford model	'Inactives', think that they regularly take	
	Ethnicity:	Theoretical framework: Oxford	exercise. 'Actives' believe exercise has to be strenuous. Those with a medical condition	
	Not specified: 17 groups	model of sporting behaviour change	more likely to be able to specify or quote guidelines. Strong correlation between a	
	Indian: two groups Pakistani: two groups		healthy body and healthy mind. Only certain forms of exercise are suitable for this age group	

Study details	Population and setting Other inclusion/exclusion criteria:	Methods	Findings	Notes
) Q 56 in	Active = eight groups (activities such as walking, cycling or sport at least once a week). New		'Inactives' less likely to be aware of local exercise opportunities. Range of internal motivators including physical and social	
±. ஹ	active – active at least three times per week		increases increasing projects and social benefits, maintaining independence. External motivators included media messages, GP advice protects from the control of family.	
	Inactive = 13 groups – none or less than once a week		advice, partifer, mend of farming encouragement, participating with a companion, local opportunities	
0	Urban/suburban = 12 non-ethnic groups		Barriers	
~	Rural = five non-ethnic groups		Cost, priyster infilteriors, language and mixed-sex facilities for traditional Asian women and a husy schedule	
0 a	Opportunity rich/opportunity poor areas		Interventions	
Σ	Setting: community		Taster sessions, moderately priced local activities organised for this age group. A social component, staff who are in touch with the physical needs and restrictions of this age group. Fun and enjoyment. Health benefits are already known and not currently increasing participation. Reassurance in relation to safety	
			Key differences between:	
			Actives and inactivesMales and femalesAge groups	
			Sell the environment, provide tailored interventions presented in an appealing way for this age group	

Study details	Population and setting	Methods	Findings	Notes
Barnes <i>et al.</i> (2002) ¹³⁴	Number of participants: 48 $(n = 12 \text{ from each of four})$	Intervention aims and content if applicable: NA	Main results relevant to research question (author analysis):	Strengths/limitations identified by author: NR
Study design: qualitative	Age: 50–65 years	Control condition if applicable: NA	Participation in labour and non-labour market activities influenced by resources, personal	Strengths/imitations identified by the reviewer: much of the
Length of follow-up: NA	Retirement:	Data collection methods:	Interests, circuitstaires and social fietworks, skills, and neighbourhood. Changes over time according to priorities accorded. Women	indiffigs reface to activities in general rather than physical activity. Only the sections that
Aim: to explore the hopes and ambitions of older people,	Retired $n = 23$	Vignettes during interviews	often experienced periods when family care commitments became more pronounced	relate to physical activity have been extracted
and how these relate to their experiences and expectations. To look at the kinds of	Part-time work: $n = 11$ Disabled/long-term sick $n = 14$	Focus group in each of the four settings $(n = 4-6)$	Staying physically and mentally fit	Evidence gaps/recommendations for future research: none reported
satisfaction and fulfilment older people draw from non-labour market activities, and the	Seven had not worked for at least 10 years	Outcome measures: NA	Need for continued stimulation in retirement to maintain good physical and mental health. Existing health problems – more acutely	UK applicability: UK study; covers diverse range of areas across the
frustrations caused by constraints on participation	Sex: 27 females, 21 males	Response and/or attrition rate: None	a popular way to combine fitness with	NU N
Recruitment: survey and snowballing	Education: NR	Data analysis: 'Qualitative techniques'	necing new people Rest and recuperation	
Funding: The Joseph Rowntree	20 working class, 28 middle class	Theoretical framework: NR	Sometimes forced on people who wanted to become more active but who were unable to	
Quality: data analysis methods NR	Ethnicity: all white in areas 1, 3 and 4. Area 2: white=8, black Caribban=2 Asian=2		act on their desires. Activities as a sort of solace amid hectic lives	
<u> </u>	Other inclusion/exclusion criteria:		Some wanted opportunities to meet other people in the same age group. Organised leisure often geared to younger or older, and women were reluctant to go out alone after dark. Desire	
	Service setting: Four areas: Glasgow, London, Onllwyn,		for more daytime activities in the area	
	(Wales) and Warminster		Admiration of good quality low cost facilities available to retired people in USA and Australia. They were open all day and at weekends, providing a space where people could meet others. Policy suggestions:	
			 more information on local facilities; more things to do locally; more daytime activities; reduction in class fees for several classes 	

Study details	Population and setting	Methods	Findings	Notes
Barnett <i>et al.</i> (2013) ¹³² Country: UK	Number of participants: 14 (seven couples)	Intervention aims and content if applicable: NA	Main results relevant to research question (author analysis):	Strengths/limitations identified by author: recruitment strategy might have introduced selection bias as participant's already
Study design: qualitative; semistructured interviews	Retirement: recent (within	NA	activity	taking part in the EPIC-Norfolk cohort study might have been
Length of follow-up: NA	2–6 years) and not attributable to ill health (EPIC cohort only, not spouses)	Data collection methods: semistructured interviews	Important to remain active in retirement. Daily chores as sufficient activity. Most walked; vigorous activities less frequently reported. For	more interested in health topics and be more physically active than general population of
Aim: to explore a range of influences a partner can have on physical activity formation	Sex: seven female, seven male (six female and three male EPIC	Response and/or attrition rate: 100%	some, participation well-established habit and source of pleasure integrated in their lifestyles	retirees. However, spouses were not necessarily participants in the EPIC-Norfolk study, and
Recruitment: GP surgeries (EPIC Cohort)	participants) Education: NR	Data analysis: content analysis Theoretical framework: not	Differing attitudes towards physical activity among couples	physical activity behaviour varied greatly between couples, so as a whole the sample was
Funding: The British Heart Foundation, Economic and	Ethnicity: NR	Specified Focus on sex and partner	Agreed on Importance of active inestyle but one partner often less interested or uninterested. Active men often associated	highly active participants
Social Research Council, Medical Research Council, National Institute for Health Research and the Wellcome	Other inclusion/exclusion criteria: excluded –medical condition that would affect physical activity (EPIC cohort only, not spouses)	influences	physical activity with competitiveness or a challenge. Engaging in any physical activity without achieving a goal was perceived as a waste of time. Wives did not share this	Relatively small sample size might limit the conclusions that can be drawn. Nevertheless, the couples who participated
Trust under the auspices of the UK Clinical Research Collaboration Ouality: lower risk	Setting: community		competitive attitude and participated in physical activity only for recreational purposes Spouses' physical activity behaviour	described a variety of experiences with retirement and physical activity and provided a deeper insight into how spouses influence each
			Separate physical activity Sporises engaged in different (if any) forms of	other with regard to physical activity
			regular physical activity. Women tended to be more engaged in regular physical activity. Women tended to be more engaged in regular physical activity. A few felt encouraged by spouse's behaviour to become more active. All those who were motivated had long-standing interest in and previous history of regular exercise, stopping after transition to retirement or owing to	Couples seemed comfortable in the interview and openly discussed and criticised each other's physical activity behaviour. However, separate interviews might have drawn out some additional
			work commitments	Intormation

Study details	Population and setting	Methods	Findings	Notes
			Others described how they had never enjoyed physical activity and only exercised when it was required of them. No instances of spouses attempting to restrict each other's physical activity. In a few couples both spouses engaged in regular but different forms of physical activity, providing personal 'space' and time away from the spouse after retirement, and enabling social life within the same gender group Joint physical activity Shared physical activity rare owing to diverse interests; some couples walked together because they had more time flexibility and it offered opportunities to spend quality time together	Limited in terms of ethnic diversity, highlighting a need for further research with larger and more diverse samples Strengths/limitations identified by the reviewer: provides insights into the dynamics of retired individuals in couples in terms of engagement in physical activity Evidence gaps/recommendations for future research: ill-health in one partner might affect both partners' abilities to be physically active; this could be an avenue for further research
			1,000	71 : 1 ::7 : 7:1 = 0
			Toddps bspods	study. Mainly rural area so
			Verbal encouragement	findings may differ where
			Several active women verbally encouraged and in some cases 'nagged' partners to be more active	deprived area
			Understanding	
			Providing support by understanding their spouses' interest in exercise was commonly described by both active and less active partners	
			Practical support	
			Men frequently provided practical social support such as transport or help with household chores to allow their partners the necessary time to do exercise	

Study details	Population and setting	Methods	Findings	Notes
Beck <i>et al.</i> (2010) ¹³³	Number of participants: 11	Intervention aims and content if applicable: NA	Main results relevant to research question (author analysis):	Strengths/limitations identified by author: likely bias of the
Country: UK	Age: 57–65 years	Coptrol condition if applicable:	Social factors	participant group which was all white British adults and the
Study design: Qualitative	Retirement: within past 5 years	NA Applicable.		majority from the same,
Length of follow-up: NA	Retired/semiretired	Data collection methods:	Identifying with a group and feeling supported and valued, especially for females. Not fitting into a group was identified by	relatively high socioeconomic group. Different findings may have been found with other
Aim: to examine the impact of	(Range 6 months–5 years	Semistructured interviews	instruction of the participants as a barrier to physical articles to physical participants are a barrier to physical participants as a barrier to physical participants are propertied with the participants and the participants are propertied with the participants are propertied to the participant	groups, particularly those
patterns	8 months ± 20.03 months)	Outcome measures: NA	to be part of a social group, but achieved this outside physical activity.	physically active) jobs. It is likely that those adults interested in
Recruitment: purposeful strategy	Sex: seven female; four male	Response and/or attrition rate: none	levels may be more associated with motivation	taking part in a research study differ in the aspects discussed in this paper than those who are
Church	Education: Nix All occupied before retirement:	Data analysis: thematic analysis	Social support	this paper than those wild are not (i.e. are more outward looking and generally active)
Newspaper adverts	$\zeta = u$ bevolume-fles	Theoretical framework: self-determination theory	Being part of a structured group was less important to men even though men might	This investigation was designed
Funding: NR	• teacher/trainer, $n=3$ • legal executive, $n=1$	(e.g. Deci <i>et al.</i>) ¹⁹⁸	exercise regularly. Having an exercise partner in the initial stages may beneficial	to generate an insight into individual experiences rather
Quality: lower risk	• civil servant, $n=2$ • nurse, $n=1$ • management, $n=2$		Lifelong tendencies Continuation of physical activity habits	than generalising to the general population and therefore, every participant provides a valid unique insight into their
	Ethnicity: all white British		Reported variations in active and inactive participants regarding past physical activity. Some continued physical activity through life,	perception of the way retirement has impacted on their lifestyles and routines
			some revisited physical activity following retirement, others gave up as a result of injury. Transition to retirement often accompanied other life changes therefore required adjustment period	steriguis/imitations laeritilied by the reviewer: As above

study details	Population and setting	Methods	Findings	Notes
	Other inclusion/exclusion criteria:		Visions of ageing and retirement	Evidence gaps/recommendations for future
	Two groups:		Visions of how participants wanted to be and	research could investigate
	Inactive (< 2 sessions physical activity per week) and active		parents aged was a common motivator for otherical activity. Appreciation of benefits of	whether of not the same conceptual and theoretical components would apply within
	(≥ 2 sessions physical activity per week)		physical activity not a sufficient motivator. Inactive individuals deterred by barriers such	lower socioeconomic groups
	Setting:		as costs, while active retirees committed regardless of obstacles	UK applicability: based in the UK
	community		Sense of purpose	
			Challenge-seeking	
			Adopting new activities as a means of seeking ongoing personal challenges, often relating to the gains in fitness achieved by physical activity. physical activity a way of learning new skills. Seeking challenges not a necessary condition for taking regular physical activity, but appeared to be a valued function of physical activity for those who did	
			Daily purpose	
			Regular physical activity provided active participants with a sense of daily purpose. Planning a physical activity schedule was necessary to keep regularly physically active	

Study details	Population and setting	Methods	Findings	Notes
Berg <i>et al.</i> (2002) ¹⁵⁶	Number of participants: 16	Intervention aims and content if applicable: NA	Main results relevant to research question (author analysis):	Strengths/limitations identified by author: NR
Country: USA	Age: 35+ years:	. oldenilae ji aoitipaon lataon	A Clark	Ctronathe limitations ideatified
Study design: qualitative	• Group 1 age range	NA		by the reviewer: reporting is
Lenath of follow-up: NA	35–62 years Group 2 age range	Data collection methods: focus	Helping yourselt in the long run	briet; not much detail about each participant (we do not
-	> 50 years	groups	'Body feels better'; 'Increased flexibility';	know the upper age range in
Aim: to identify attitudes and beliefs about physical activity	Group 3 age range50 years	Anglo-American = 1 $(n=6)$	'Better sleep'	two groups for example)
among Mexican American	`		'More energy'; 'A natural high'; 'Stimulates	One strength is that cultural
and Anglo-American midlife women; to identify	Retirement: NR	Mexican American = 2 $(n = 4 \text{ and } n = 6)$	you'; 'Invigorates you'; 'Healthy tired'; 'Brings out competitive spirit'	differences in beliefs relating to physical activity are drawn out,
culture-specific interventions	Sex: all female	-		highlighting the importance of
that promote long-term physical activity continuation	Education: NR	Outcome measures: benefits and barriers to physical activity and continuation	Mutidimensional benefits: physical as well as psychological and spiritual. Appearance – losing weight, getting into an outfit	assessing these when advising on lifestyle change
Recruitment: from social groups	Ethnicity: Mexican American	Response and/or attrition rate:	Out in the fresh air communication with	Evidence gaps/recommendations
advisors in Tucson, Arizona,	(n = 10)	NR	people and body feels better, muscles move	reported except that
USA	Anglo-American $(n=6)$	Data analysis: individual and	better (golf)	interventions need to incorporate culturally based
Funding: Beta Mu Chapter, Sigma Theta Tau International	Other inclusion/exclusion criteria:	group levels analysed separately using interview	Factors preventing physical activity	world views
Quality: lower risk	Not currently participating in an organised physical activity programme	categories as a guide	Physical problems – injury or illness, no physical talent, inability to keep up with the group, no time, too many other activities	UK applicability: Mexican population not large in UK but can learn from the culture-specific aspects of these
	Setting: community social groups and churches		physical activity not appropriate for women. Negative aspects learned when younger – not being allowed. Discomfort with physical activity in the context of gender and age appropriate behaviour	findings
			Social discomfort with the group – women individually can be wonderful but in a group sometimes pretty awful	

Notes												
Findings	Factors promoting involvement	Formal group needed for motivation; routine makes it easier to continue. Financial cost was not cited as a hindrance, but a motivator, once money had been paid	Factors discouraging continuation	Needs to be enjoyable	Praise might be useful as long as it is sincere; pressure was a de-motivator: 'I don't want to be pushed'	Mexican American women	Why do it at all	Improved health through physical activity tied to prescriptive therapy for a specific illness or condition rather than prevention	Individual motivators	To sleep better, more force (strength or power) and energy and to feel better physically. Clears head of worry	Forces influencing decision to participate	Too old to engage in physical activity, or no physical improvement is possible. Environmental factors influenced decision – transportation was a hindrance as was cost (only participated if there was no cost involved)
Methods												
Population and setting												
Study details												

Study details	Population and setting	Methods	Findings	Notes
			Other time commitments	
			Duties to others – family comes before self (grandchildren, cooking, etc.)	
			Church – important activity	
			Watching soaps (novellas) on television	
			Role of family and others in beginning and continuing physical activity	
			To join family and peers; in order to live longer; to maintain ability to do for family; do it for others. Approval needed from family	
Berry <i>et al.</i> (2009) ¹⁷⁹ Country: Canada Study desian: Oualitative	Number of participants: 1600 for survey, 29 for focus groups Age: 55–70 years	Intervention aims and content if applicable: Mass marketing campaign (Healthy U advertisements)	Main results relevant to research question (author analysis): Only results relating to physical activity reported here Focus aroups	Strengths/limitations identified by author: this was a naturalistic study that independently evaluated a campaign that was developed and implemented
Length of follow-up: NA	18–54 years, n = 87955+ years, n = 721	Control condition if applicable: NA	Comments regarding the 'grim reaper'	over the course of a few months. Therefore, it was impossible to gather baseline
Aim: to evaluate television advertisements targeted at 55- to 70-year-olds that promoted physical activity	Retirement: NR Sex:	Data collection methods: telephone survey and focus groups	Positive comments relating to how advertisements attracted attention and made one think. Some positive and negative comments about humour. Several felt ads	data However, to partially overcome this limitation we were able to
and fruit and vegetable consumption	Survey:	Outcome measures: unprompted and prompted	were not aimed at those over 55 years. Grim reaper character not popular either as a	compare our findings to the yearly evaluations conducted by
Recruitment: random digit dialling	• Male, <i>n</i> = 799 • Female, <i>n</i> = 801	recall. physical activity and dietary behaviour	character or as a symbol. The character also took away from the message. Many people cannot read and there was no spoken aspect	Healthy U which showed the 'grim reaper' was not as well recalled as other Healthy U
Funding: operating grant from the Canadian Institutes of Health Research		Response and/or attrition rate: Survey response rate: 46.3%	of the advertisement	campaigns

Quality: lower risk

Study details	Population and setting	Methods	Findings	Notes
	Focus groups:	Data analysis:	Advertisements viewed as a waste of money. The government was not considered a	The strengths of triangulating the quantitative survey data
	• Males, $n=8$	Survey: descriptive statistics and	credible source; some cynicism regarding the	with the qualitative focus-group
	• Females, $n=21$	two logistic regressions	government's motives in promoting health,	data illustrates that although
	Education: NR	Focus groups: cross-case	although considered to be more credible than commercial companies. Doctors and their	there may be increased awareness of a campaign the
		analyses and coding.	governing bodies were the most trusted	reasons for the attention paid to
	Ethnicity: NR		source for health promotion information. The	the advertisement should be
		Theoretical framework:	use of celebrity highlighted the importance of	evaluated
	Other inclusion/exclusion criteria:	none reported	being able to relate to the celebrity. Several	
	2 Z		mentioned that ordinary people such as	Strengths/limitations identified
			housewives and farmers would be more	by the reviewer: as above
	Service setting: community		realistic characters in such advertisements	
	· · · · · · · · · · · · · · · · · · ·			Evidence gaps/recommendations
			Websites	for future research: how the
				government is perceived should
			Some participants reported being comfortable	be considered in future research
			with technology but others reported not using	
			the internet at all. Accessibility issues given	UK applicability: Could be
			that not everyone owns a computer. Access	applicable to a similar mass
			to computers can be more difficult for rural	media campaign in the UK
			residents	

Study details	Population and setting	Methods	Findings	Notes
Brown <i>et al.</i> (1999) ¹⁷⁰	Number of participants: 81	Intervention aims and content if applicable: NA. although	Main results relevant to research question (author analysis):	Strengths/limitations identified by author: identification of
Country: Australia	Age: 60 years	some discussion about a mass media campaign (The Active	General health and well-being	several psychological, social and environmental factors important
Study design: qualitative	• $60s, n = 45 (56\%)$	Australia Campaign)		in promoting physical activity to
Length of follow-up: NA	10s, n = 34 (42%)80s, n = 2	Control condition if applicable:	Importance of community involvement (mainly women) and mental health (mainly men).	older people
Aim: to explore older people's attitudes to practices and	Retirement: NR	NA Data collection methods: focus	physical activity strongly endorsed; for women it was also an avenue for social contact. Men suggested importance of good health comes	Strengths/limitations identified by the reviewer: as above
perceptions of physical activity	Sex:	groups (11)	late for them	Evidence gaps/recommendations for future research: none
Recruitment: Invitations to randomly selected members of	• Female, $n = 46$ • Male $n = 35$	Outcome measures: NA	Current physical activity	suggested
the older cohort of the Australian Longitudinal Study	- L	Response and/or attrition rate: NR	Wide range of activities. Many forms of walking – transportation, organised walking	UK applicability: based in Australia where environmental
on women's Health (ALSWH)	Education:	-	groups for health rehabilitation. House and	factors may differ from those in
Funding: NSW Health Sun	 'Middle class', n = 48 (59%) 'Working class', n = 25 (40%) 	Uata analysis:	yard work usually traditionally divided (women doing the housework). Other activities included interaction with grand-hildren	the UK (geographically distant locations for example).
Exposure and Frigsical Activity Policy Unit (SEphysical activity)	• No response, $n=8$	menoganon ioi unames.	ווירוממבט ווינבומרנוטון אזנרו פומרוווטובון	are potentially transferable
Onality: lower risk	Ethnicity:	Theoretical framework: NR	Motivations	
Status Const India	. (Health and well-being: social support: a sense	
	• Non-English-speaking background, $n = 12 \ (15\%)$		of doing something useful; the environment and avoiding negative ageing stereotypes. The	
	Abongmal, $n = 1$		role of physical activity in preventing illness important for those who had experienced a	
	Other inclusion/exclusion criteria: NR		serious health problem. Pleasure doing something for the self. Social support an	
	Service setting: six community		important motivator, particularly among women. Having a purpose – walking to buy a	
	locations		newspaper, banding sometimes, etc. especially for men. Availability of resources and good weather. Concerned not to become like other old neonle who caused home not involved in	
			anything. There were instances of several motivations combining to encourage physical activity	

Study details	Population and setting	Methods	Findings	Notes
			Motivators	
			The self, partners, other family members and dog ownership. Self-motivation important. GPs important sources of information, particularly following illness or injury, although	
			variation in experience. Other sources included pharmacists, physiotherapists, chiropractors, naturopaths, priests and ministers. Fitness	
			leaders were regarded as an excellent motivator	
			Barriers	
			No-one to exercise with; poor health; environment; lack of interest. Many used to	
			do various activities but had to stop because of injury. Need for older people to be shown how to do exercise safely to avoid injury. Story	
			of someone who took up running and died	
			Family responsibilities a barrier but also created activity (looking after grandchildren).	
			Changes in a partner's ability to exercise (and widowhood) could influence participation	
			The physical environment – weather, facilities	
			such as footpaths and lighting, no appropriate places to go. Even when facilities were	
			available the lack of an appropriate leader could be an issue. Structured classes were	
			seen as preferable to exercising alone	
			Issues of access – transportation, cost and accessibility particularly for those no longer	
			able to drive. Local areas were often regarded as unsafe for walking. especially at night	
			Not all felt physical activity was interesting or appropriate and some were cynical about the	
			idea	

Study details	Population and setting	Methods	Findings	Notes
Cooper and Thomas (2002) ¹⁴¹ Country: UK	Number of participants: 31 interviews	Intervention aims and content if applicable: The sites represented the general mix of	Main results relevant to research question (author analysis):	Strengths/limitations identified by author: NR
Study design: qualitative	Age: ≥ 60 years	dance sites in that one was an 'official' modern sequence club	Continuity and change	Strengths/limitations identified by the reviewer: provides insight
Lenath of follow-up:	Retirement: NR	which took place in the local village hall in Essex, one was a	Participants lived through period of change in the way that people live and the way that	into the dancing community which appears to be important
12 months	Sex: mixed	mixed social dance event in	they dance. Social ballroom and modern	for keeping this population
Aim: to examine the meaning	Education: NR	place at a leisure centre, one	terms of identity, values, beliefs, skills and	and a shared love of music and
of social dancing for older people	Ethnicity: NR	was a purpose built ballroom which hosted a mix of ballroom	preferences (internal) and in the physical and social environments, role relationships and	dance
		and modern sequence dancing,	activities (external). This cohort raised with this	Evidence gaps/recommendations
Recruitment: from a range of dance venues in the three areas	Other inclusion/exclusion criteria: none reported	also in south-east London, and the three others were dance	type or dancing; key social activity in adolescence. Music, dress, etiquette and	TOT TUTURE RESEARCH: NK
		classes which took place at	sexual codes, all important to adolescents,	UK applicability: based in UK
Funding: UK Arts and	Service setting: community	local community centres in all	were incorporated in social dancing and	
Humanities Research Board	dance events in Essex and	three boroughs	continued to play an important role for older	
-	London (three areas)		people. Some had carried on dancing	
Quality: lower risk		Control condition if applicable:	throughout, taking dancing seriously and	
		NA	entering competitions, whereas others returned after bringing up a family. Many	
		Data collection methods:	moved to sequence dencing (gentler	
		athography (intensions	friendlier) when hallroom dance halls closed	
		etiiiogiapiiy (iiiteiviews, participant observation	down or they felt inable to compete	
		videotape)	Different use of space; ballroom can be	
			dangerous for those with mobility problems.	
		Outcome measures: NA	Modern sequence is orderly and viewed as a	
			natural progression in later life without losing	
		Response and/or attrition rate: NA	skills and knowledge	
			Loss of a partner may mean the activity is also	
		Data analysis: NR	lost, although many return, often through	
			encouragement from friends or family. Need	
		continuity theory	to engage with the lannial draws their back. As women tend to live longer and men are	
			less likely to attend alone, some women will attend alone or with another female friend	

ly details	Population and setting	Methods	Findings	Notes	
			helenash oda has seach oda to answerster	المرامية المرامية	

Enjoyment of the dance and the 'recycled teenager'

Enjoyment of dancing; could raise the mood if one was feeling low. Comparison between dancers and those who do not dance. Element of fun was evident in the sociability, dressing up and sense of humour within dance communities. Dancers often used the phrase 'recycled teenager' to express this

Sociability and communitas

Much pleasure gained from sociability of modern sequence dancing. Dancers support each other through low periods such as illness. Shared meanings and knowledge evoke a community; one is 'in' and 'with' the group through dancing. There is a consciousness that the group must stay together so that individuals can be supported

Looking good on the dance floor

Looking good was important and a necessary part of the experience, relating to posture and movement as well as appearance. Shoes are a particular aspect of looking good – they need to be 'dance shoes'. Dressing up and glamour are especially important at Saturday social dances

Dance as cultural capital

Older dancers draw on cultural capital to express a superior status over younger generations. Learnt skills and embodied knowledge counters age-related disadvantage. The subcultural capital is formed through type of music, dress (fashion trends are ignored), bound codes of conduct in a similar way to subversive youth culture. For many of the dancers the younger generation's dancing is inferior to their own

Notes			Strengths/limitations identified by author: none reported	C+rowathe/limitations ideatified	by the reviewer: the findings	nigniignt resistances to ageist discourse in this population	Evidence gaps/recommendations	for future research: further	how older athletes manage	when they are no longer	فالمناطبة مقاد بو حمالمديد	UK applicability:	Specific to participants in Masters games Australia The	concepts of resistance could,	however, be transferred to similar populations in the LIK		
Findings	The fit dancing body and mind	It was generally believed that dancing warded off ailments (stiff body; decline of the mind) with examples given of stiffness disappearing through dancing, although they may have hobbled home	Main results relevant to research question (author analysis):	The seconds and anticome of a later at later	The words and actions of older atmetes: "I'm out here and I can do this!"	Acknowledgement that their behaviour	this differentiation. Considered themselves	'lucky' and unique when compared with other	primarily a period of disability, disengagement,	and dependency. Competing in sport allowed expression of a powerful vital and active	image of older people. Feeling exceptional	appeared to help manage an ageing identity and had the potential for personal	empowerment	Demonstrating capability of vigorous physical	activity in later life confirmed identity as an athlete and challenged ageist discourses	'Use it or lose it'	Consistent with positive ageing and health promotion approaches. Resistance to the ageing body associated with feelings of personal empowerment. All were health-conscious and believed that regular physical activity associated with competitive sport prolonged physical fitness as well as social and psychological health
Methods			Intervention aims and content if applicable: NA	المامية من المامية المعد المامية	Control condition in applicable. NA	Data collection methods:		Outcome measures: NA	Response and/or attrition rate:	Z Z	Data analysis: coding, ¹⁹⁹	constant comparative analysis, 200 the generation of	common themes, ²⁰¹ and the		Theoretical framework:		
Population and setting			Number of participants: 28	Age: 60–89 years	• $60-69$ years, $n=14$	0.0-7.9 years, n=9 80–89 years, $n=5$	Retirement: NR	·	Sex:		Niale, $n = 1.3$	Education: NR	Ethnicity: NR		Other inclusion/exclusion criteria:	Participants in the Eighth Australian Masters Games	Setting: Eighth Australian Masters Games held in Newcastle, New South Wales, Australia
Study details			Dionigi (2006) ¹⁷¹	Country: Australia	Study design: qualitative	Length of follow-up: NA	Aim: to explore the motives	and experiences of older	athletes	Recruitment: NR		Funding: Charles Stuart University Writing Up Award	Ouality: lower risk	(daily: 1000)			

Study details	Population and setting	Methods	Findings	Notes
			Belief that they had to use their bodies as much as possible to delay the onset of disability or age-related disease. Loss in physical ability also meant loss of independence, health, a sense of control over their lives, and a sense of self	
			Benefits gained gave a perceived sense of control over their lives and bodies, as well as confirmation that they were adapting to the challenges of later life and were not dependent on others, diseased, or disabled	
Drummond (2003) ¹⁷³	Number of participants:	Intervention aims and content if applicable: walking	Main results relevant to research question (author analysis):	Strengths/limitations identified by author: none reported
Country: Australia	Age: 58–85 years	programme (40–60 participants at each session) set in a	The functional body	Strenaths/limitations identified
Study design: qualitative	Retirement: all retired	shopping mall	Importance of the functionality of the male	by the reviewer: uses theories of masculinity to situate the men's
Length of follow-up: NA	Sex: all male	Control condition if applicable: NA	body; concern about what their bodies could 'do' rather than appearance to others. 'Doing'	views
Aim: to assess ways in which older, retired men perceive	Education: NR	Data collection methods:	rather than 'being'. Not out to impress with an archetypal masculine physique; happy to be also and functioning.	Not much detail about the sample demographic
not this bears on their		וויסקט נון ווויסן אופאאס	activity sessions played important role in	Evidence gaps/recommendations
masculine identity and QoL	Other inclusion/exclusion criteria: all participants in a regular	Focus group (only data from FGs reported) with access to	maintaining physical and mental health. Provided knowledge that their bodies were	for future research: none reported
Recruitment: participants from a larger study	physical activity or walking programme (at least two	tollow-up via telephone	still a useful 'tool'. To be able to use the body without restrictions or pain was important	Could compare with older
. NS Suipuid	sessions per week)	Outcome measures: NA	(many peers were dead or in poor health)	women's experiences
Quality: lower risk	Setting: community	Response and/or attrition rate: no attrition reported		UK applicability: no reason to believe that men in the UK
		Data analysis: inductive analysis		walking intervention or that the
		Theoretical framework: masculinities		transferable

Notes	
Findings	
Methods	
Population and setting	
udy details	

The failing body

For men in their seventies, the failing body signifies that the body can let men down and increasingly so with age. Compartmentalisation of bodies in terms of non-function. Difficulty coming to terms with a body that used to have the capacity to 'do' with relative ease and minimal conscious effort. This changed and more consciousness is required. Muscular flexibility, agility, dexterity and endurance were cited in terms of reduced physicality. Strength was a signifier of masculinity as it clearly defines men and the roles of men and women in life

Feelings of inadequacy

Each identified that not being able to perform in the same manner had implications for their masculine identity. Feelings of ineptitude, anger, frustration and of not being a 'complete' man. Feelings associated with the body and work – work is crucial to many men's sense of masculine identity. Their sense of self was affected when work was taken away from them. Recognition that feelings of inadequacy would only last a short time. In order to be comfortable with themselves, a need to come to terms with these changes or become dispirited and troubled

Physical activity for health and movement

Perception that movement is a positive element, synonymous with health and 'being alive'; body as a sign of vigour. Bodies can 'do' physical activity, a sense of pride in their physicality. Competition an important motivating factor during exercise sessions, making the programme more enjoyable. Competition was not formalised, rather an unspoken lore

Study details	Population and setting	Methods	Findings	Notes
Duncan (1994) ¹⁵¹	Number of participants:	Intervention aims and content if applicable:	Main results relevant to research question (author analysis):	Strengths/limitations identified by author: The findings have
Country: USA	Observed: $n = 35-52$ on any			implications for the ways in
Study design: qualitative	given day	Mall-walking practice initiated by the author Starts at 07 30	Context of the mall-walking phenomenon	which health activities for older
	Interviews: $n = 14$	and runs 6 times a week	Mall situated in Appalachian mountains.	
Length of follow-up: 4 months		-	Approx. 22% 60 years and over in the county	Four months doers not allow
	Age: Interviewees: 61–81 years	One complete lap of the		assessment of meaning and
Aim: to give community- dwelling older adults who	Retirement: all retired	mall = approximately two-thirds of a mile	Mall walking – seats available. Unwritten 'rules' for walking such as following a path in	motivation over time (e.g. impact of holidays, illness and
currently engage in mall walking an opportunity to	.xdS	Control condition if applicable:	a counter-clockwise direction	seasons)
describe their experiences		₹Z	Causal conditions	Strengths/limitations identified
	• Female, $n=5$			by the reviewer: this paper
Recruitment: NR	• Male, <i>n</i> = 9	Data collection methods:	1. Expert directed (e.g. directed by physician)	provides similar information to
Funding: NR	Folication: NR	sessions between 07.30 and	2. Self-directed (e.g. personal health-related	
		10.00), conversations and in	goals)	Gives insights into motivations
Quality: lower risk	Ethnicity: all Caucasian	depth interviews		of this population
			3. Other directed (e.g. invitations from friends/	
	Other inclusion/exclusion criteria:	Outcome measures:	family)	Evidence gaps/recommendations for future research: Include
	iliali-walkilig activity, at least	Factors that influenced	Those advised by physicians to walk clear	individuals from geographically
	30 minutes three times per week for 3 months	initiation of mall walking	about the relationship between walking and the management of medical conditions	and SES diverse backgrounds
	Service setting: one anclosed	Factors that influenced choices	Some felt overt pressure, such as repeatedly	Comparisons are needed
	mall (built into the side of a	to continue mall walking	asking about their walking. Small group of	between expert-directed,
	mountain) in West Virginia, USA		self-directed walkers primarily looking after	self-directed and other-directed
		Impact of family and friends on	their health and independence. Belief in the	mall walking in respect of
		mall-walking behaviours or routines	necessity with age of acting purposefully. Less likely than the expert directed group to	attrition and adherence, etc.
			walk for social reasons	UK applicability: mall walking
		How mall walking fits into		appears to be mainly a US
		context of personal lives	Spouses the most influential group followed	activity – more malls, fewer
			by ramily and triends	outdoor racilities, especially in
		response and/or attrition rate: NR		remote areas. However, the activity could be initiated in the
				ر ا

Notes			
Findings	Findings Intervening conditions and resulting behavioural strategies Four intervening conditions prevailed: 1. Work issues 2. Fear and perception of vulnerability 3. Social contacts 4. Community membership and a sense of belonging Work issues One influence was a strong work ethic; most had a history that included paid employment outside the home. None had wanted to retire and expressed regret at the loss of a paid work role and reduction in social contacts. Depression and loneliness were not	uncommon. Mall walkers were not only making social contacts but also roles and routines for themselves that had been lost on retirement. Walkers arrived early in the morning (typically Monday–Friday) and maintained an unvaried schedule which involved saying hello and going off in groups	Perceived tear and vulnerability The mall perceived as safer and more sheltered than in the park (or the Smokey Mountains)
Methods	Methods Data analysis: grounded theory Theoretical framework: not specified in the methods but social cognitive theory and social breakdown syndrome and social reconstruction theory are discussed later in the paper		
Population and setting	Population and setting		
Study details	Study details		

Notes									
Findings	Social contacts	Men and women found companionship at the mall, although effort was needed. Acquaintances made while walking alone,	Walkers speak as they pass, and then eventually begin a conversation. Same sex groups were most common. Pace partnerships	initiated. A few walked alone because they had a disability that resulted in a slow pace. They found partners more likely as their pace increased.	increased, individually pace partries were considered reliable and valuable companions with whom intimate information was shared and advice sought	Community membership and a sense of belonging	The community shared an important part of their week together as well as customs, roles, rituals and beliefs. Otherwise they were a diverse group and the mall brought them together. Groups met for coffee or in food areas. The main method of communication was the grapevine. Some regarded this aspect as gossipy and 'nosey'. Positive communications were joyful occasions and upcoming mall	everius Outcomes	 Perceived increase in health status (psychological and physical) Positive sense of social well-being
Methods									
Population and setting									
tudy details									

Study details	Population and setting	Methods	Findings	Notes
Duncan <i>et al.</i> (1995) ¹⁵²	Number of participants:	Intervention aims and content if applicable: mall walking	Main results relevant to research question (author analysis):	Strengths/limitations identified by author: none reported
Saine study as Duncail (1994) Country: USA	Observed: $n = 5.5-52$ on any given day Interviews: $n = 14$	Control condition if applicable: NA	Understanding the mall-walking experience	Strengths/limitations identified by the reviewer: one strength of the paper is the link to theory.
Study design: qualitative	Age: > 60 years	Data collection methods: participant observation (1-hour	Reasons for initiating mall walking:	Highlights the importance of social contact when organising
Length of follow-up: NA	Range 61–81 years	sessions between 07.30 and 10.00), conversations and	 Expert directed (e.g. directed by physician) Self-directed (e.g. personal health-related 	physical activity for older people
Aim: to explore the meanings and motivations for mall walking among older adults (> 60 years)	Retirement: not explicitly reported	interviews Outcome measures: NA	goals) • Other directed (e.g. invitations from friends/family)	Limitation: could have interviewed people who have tried mall walking and stopped (barriers)
Recruitment: during weekly health monitoring session conducted at the mall	Sex: interviewees – five female, nine male	Response and/or attrition rate: NR	Four conditions impacted on maintenance once initiated:	Evidence gaps/recommendations for fithire research: to
E. adia a. ND	Education: NR	Data analysis: grounded theory	1. Mall-walking as meaningful	determine whether or not
randing. Int	Ethnicity: all Caucasian	Theoretical framework:		walking will change the
Gaally, lower 15A	Other inclusion/exclusion criteria: mall-walking activity: at least	 Symbolic interactionism Social cognitive theory 	 Sense of belonging to a community Safety of the mall environment 	Further refinement of the model
	30 minutes three times per week for 3 months	3. Social breakdown and competence	Mall walking as work	UK applicability: set in USA
	Setting: one enclosed mall in West Virginia, USA		Most had a history of paid work outside the home. Mall walking provided daily routine, social contacts, and prescribed roles that reflected work practices. Social activities included lunch and picnics	where outdoor environment may be less amenable to walking and where malls are accessible. Not sure if mall-walking groups exist in the UK but there is no reason to
			The need for socialisation	believe that it could not serve a similar function for older UK
			Collective consciousness that ageing might lead to fewer contacts unless effort was made. Some walked with spouses, although most couples did not walk together, preferring same-sex dyads or groups. Partnerships took a while to develop and were based on having a similar walking pace. Most partners did not know each other when they began mall walking	adults

Notes									
Findings	A sense of belonging	A community was created with an overriding connection – mall walking. Shared customs, roles and rituals. Socialising after walking, e.g. having a coffee was important. Older walkers took action to exert control over the conduct of others, mainly related to walking direction and allocation of space	The mall as a safe environment	Although walkers would enjoy walking outside, they felt the safe, sheltered environment of the mall outweighed benefits of being outdoors. No evidence of high crime rates in the localities, but a strong sense of fear and vulnerability	Theoretical overview	Presence of:	Symbolic interactionistSocial cognitive theorySelf-efficacy based on:	o Personal mastery o Role models o Verbal encouragement o Self-monitoring	 Theory of social breakdown
Methods									
Population and setting									
Study details									

Evans and Sleap (2012) ¹³⁵ Country: UK Study design: qualitative Study design: qualitative Length of follow-up: NA Aim: to investigate the relationship between participants' perceptions of the ageing body and participation in aquatic activity Recruitment: through aquatic sessions and a walking group Funding: Amateur Swimming Association on behalf of the	cipants: 22			
		Intervention aims and content if applicable: Swim for Health	Main results relevant to research question (author analysis):	Strengths/limitations identified by author:
		project	Downwall per of fitness houlth and periodic	in a colonial control of colonial colon
	$\eta = 16$	Control condition if applicable:	physical activity	investigation into the social
	<i>1</i> =6	NA	Limitation of capabilities with ageing,	production of active ageing bodies. Participants were white
		Data collection methods:	reinforced by medical measurements	British; no participants were
		semistructured interviews (3 paired and 16 individual)	Benefits associated with alterations in body	present in the aquatic activity sessions from other ethnic
		Outcome measures: NA	psychological benefits 'looking and feeling	
		Response and/or attrition rate:	poofi	Analysis using only one theoretical perspective
		NR .	Feeling that they ought to participate owing	C+rond-to-incontaction
	<u>.</u>	Data analysis: thematic	although aware of physical risks and of	by the reviewer: as above
	וה סווואו	approach	outsider status as older people engaging in	
	Other inclusion/exclusion criteria:	Theoretical framework	aquatic activity	Evidence gaps/recommendations for future research:
		tigurational perspective	Exclusivity of sessions fostered shared identity	
Quality: lower risk Regular and occasional	asional		as well as empowerment. New networks	Further insights into the
participation in aquatic activity	iquatic activity		created that encouraged social support	gendered nature of aquatic
Sanica satting: CD referral	3D referral			activity may be required. Also
service setting. Or aquatic sessions	ח ופופון פו		'People laugh don't they': objectifying the ageing body in aquatic activity	other groups' experiences (other than white British)
				and perceived barriers to
Age Concern aquatic sessions	uatic sessions		Dress code for swimming accentuated	participation in aquatic activity
Walking group			feelings of embarrassment and awareness of bodily flaws, particularly for larger figures.	Research that uses alternative
			Perceived gaze of others in the pool,	sociological standpoints to
			particularly established swimmers; also ability for daza from dallary, café, recention areas	figurational sociology could add
			Women particularly aware of gaze from men.	overlooked in this framework
			Men were often outnumbered and the aqua aerobics regarded as 'feminine' so also felt	UK applicability: UK-based study
			exposed	

Study dotaile	Population and restrict	Mothode		Notes
Stary details				
			'What's in the water?' Rationalising risk to the body in aquatic physical activity	
			Awareness of the hazards associated with water; slipping, falling, negotiating steps, bacterial infection, drowning (especially in those having had negative experiences in the past). Reduced ability to control fluids entering and leaving the body in the pool	
Finch (1997) ¹³¹	Number of participants:	Intervention aims and content if applicable: NA	Main results relevant to research question (author analysis):	Strengths/limitations identified by author: none reported
	rocus groups 97	Control condition if applicable:	Physical activity and health: key beliefs	Strengths/limitations identified
Study design: qualitative	Age:	AN	Belief that physical activity beneficial even by	by the reviewer: details of participants and data analysis
Length of follow-up: NA	Focus groups:	Data collection methods: focus groups (8)	people who did little or no physical activity. Specific benefits included keeping supple	not reported
Aim: to explore among men	• 50–54 years, $n=16$		avoid stiffness, maintaining mobility.	Evidence gaps/recommendations
and women > 50 years what is	• 55–59 years, $n=18$	In depth interviews (data not	Beneficial effects on the heart, circulatory	for future research: none
known about physical activity,	• 60–64 years, <i>n</i> = 9	included as age 75+ years)	system, digestive system, liver and kidneys	reported
attitudes to and participation in	65-69 years, n = 12	. (were also mentioned. Key benefit was weight	
physical activity and barriers	• $/0-/4$ years, $n=18$	Outcome measures: NA	control – physical activity as preventative for	UK applicability: US-based
and tacilitators regarding	15+ years, $n=24$	Doctor of tritical to 100000000000000000000000000000000000	women in their fiftles, in relation to beer bollios' for middle and and alder man	Study. However, concepts
pnysical activity	NOT KNOWN, $n=1$	response and/or attrition rate: NR	beliles 10r middle aged and older men. Around retirement age related to keeping	relating to responsibilities to social group in reinforcing
Recruitment: brief interviews or	Retirement:		weight down and muscles firm after giving up	activities and maintaining
identification of residential		Data analysis: content analysis	a physically active job. Exercise also reduced	self-worth as well as the role of
facilities in the selected	 Pre-retirement age 	Theoretical framework: NB	stress and perceived as helping to ward off	exercise as part of identity can
	50-59 years • Retired $n=67$		illness such as arthritis, diabetes, heart	מכ וומוזמורת וס סוא זכוווופזי
Funding: Health Education			conditions or cancer. Illness had often	
Authority			led to taking up priysical activity to light it (e.g. swimming for arthritis). For vounger	
Quality: recruitment details			participants, physical activity as insurance for	
briet. No discussion of			the future 'buying time' and prolonging life or	
relationship between recearcher and narticipant			making up tor excesses in the past	
Ethical issues not discussed				

Notes													
Findings	Increased consciousness of health-related benefits of physical activity	Leading up to retirement, physical activity	coun assume greater importance so that retirement could be enjoyed, physical activity a way of countering the effects of against	Women more likely to keep active through housework than men	Younger respondents more aware of the	physical benefits of physical activity. Hearsay, media stories and personal experience of people known to them fed these views. Fashion element, exemplified by the growth of gyms and health clubs more concerned with image rather than health	Moderation is needed	Necessary to be more watchful of overdoing things – perhaps lessening intensity. Certain types of activity more suitable at 'our age' such as walking, swimming, yoga and golf. Aerobics and jogging perceived as too strenuous	The extent of physical activity safely beneficial to health varied for different people	Beliefs regarding type, frequency and intensity of physical activity	Perception that amount of physical activity reflected a need to 'slow down' and tailor physical activity to the individual	Frequency	Regular exercise stressed as important by some even if not practised. Need for briskness and vigour contrasted with fears that exertion was dangerous or unnecessary
Methods													
Population and setting	Sex:	47 male50 female	Education: NR	Ethnicity: NR	Other inclusion/exclusion criteria:	Service setting: community and residential							
Study details													

Notes											
Findings	Sources of beliefs	The media (especially in the younger group), television, magazines, press, exercise videos and radio. For women perceived pressures regarding appearance; for men dangers of physical activity for older people as reported in the news	Medical/health professionals	Advice given in relation to a specific health problem was particularly influential, as was getting a serious disease, on behaviours relating to physical activity. Posters were also seen in medical establishments	The workplace	Talks attended at work were a source of information as well as promotion of exercise for sedentary workers	Benefits	Health, enjoyment, 'feeling better' and social. physical activity mentally stimulating and as having a positive effect on life, reducing stress. Pleasure in being outside, as a way of getting out of the house	Perceived barriers to physical activity	Inertia effort required/easier not to do it/ laziness/slowing down/wanting to rest	No time (work/retirement activities 'the day just goes/changed perception of time, e.g. getting up later in the day/carer or grandparent responsibilities)
Methods											
Population and setting											
Study details											

Notes								
Findings	Lack of interest (not that type of person/don't like physical activity/conception of what is physical activity/found it tiring	Embarrassment, shyness, lack of confidence about revealing the body (overweight, being older among younger people), doing something new, lacking skills, having no-one to go with	Possible dangers to health fear of overdoing it, existing health problem, fear of having a heart attack. There was a belief that one has to be fit before beginning physical activity. There was a stated fear of 'addiction' to physical activity, although this was not taken very seriously	External dangers/difficulties traffic, climate, pollution, fears of attack, dark evenings, younger people being much faster	Facilities Lack of facilities owing to funding cuts/inappropriate/crowded/cost/transport	Barriers at different times of life	Pre-retirement: lack of time owing to job – aversion to labels such as 'over 50s' clubs	For men: fear of overdoing it and having a heart attack. For women: safety concerns, time taken with carer responsibilities, menopausal symptoms such as tiredness, feeling less capable
	7 := d	a o o o o o t	4555F Q>	E P	7 0	m	<u>a</u> e	T C 13 C C
Methods								
Population and setting								
Study details								

Study details	Population and setting	Methods	English of the state of the sta	Notes
			S. Carrier and C. Car	
Fournier and Fine (1990) ¹⁵⁴	Number of participants: six	Intervention aims and content if applicable: Exercise class for	Main results relevant to research question (author analysis):	Strengths/limitations identified by author: none reported
Country: USA	Age: 69–85 years	elderly persons, 30 minutes	Poficial Color	C+rona+hc/limitations identified
Study design: qualitative	Retirement: NR	young female instructor	י בי	by the reviewer: details of
Length of follow-up: 4 months	Sex: mostly female	employed by the community centre. Informal and playful;	Differentiation between feeling old and chronological age. Definitions involved health status but mobility laisure and lifestyle are	participants and data analysis not reported
Aim: to examine exercise and active leisure function as signals	Education: middle class	low-impact aerobics	more critical. The primary factor is physical activity and the ability to enjoy oneself	Evidence gaps/recommendations for future research: none
of when to transform identity in respect of being 'old'	Ethnicity: white	Control condition if applicable:	Women are old when they can no longer participate in an exercise class or more	reported
Recruitment: NR	Other inclusion/exclusion criteria:	Data collection methods:	generally experience a change in ability innortant to their identity. This active identity	UK applicability: US-based
	Service setting: community	participant observation	contrasted with passive individuals whom the	relating to responsibilities to
Funding: NR	centre exercise class	Interviews	exercisers consider 'old'. As long as the women exercised they knew they were not	social group in reinforcing activities and maintaining
Quality: recruitment, data			plo	self-worth as well as the role of
analysis methods and ethical issues NR. Findings clear but		Outcome measures: NA	Non-exercisers as 'old'	exercise as part of identify can be translated to UK settings
discussion brief		Response and/or attrition rate: NR	Exercisers questioned why some people that	ı
		Data analysis: NR	would benefit from the class alan't come, perhaps saying they are too old for it	
		Theoretical perspective: none specified	Definition of self as day-to-day adjustment to aches and pains. Exercisers may experience identical physical ailment as a non-exerciser but the latter interpret this as a significant obstacle, whereas the exerciser can incorporate the ailment into identity without much change	

Study details	Population and setting	Methods	Findings	Notes
Freene <i>et al.</i> (2014) ¹⁶⁸	Number of participants:	Intervention aims and content if applicable:	Main results relevant to research question	Strengths/limitations identified by author: the small mimber of
Country: Australia	 Home-based intervention, 		(ממנוסן מומוץ זיי).	males participating in the focus
	n=14	Physiotherapist-led home-based	Programme enablers:	groups is a limitation, providing
otudy design. mixed methods	Non-attendees, $n=9$	priyacal activity programme utilising motivational	Having a health concern	a potentially poor representation of their views. The sample of
Length of follow-up: 6 months		interviewing		participants may not necessarily
Aim: to identify middle-aded	Age (mean):	Control condition if applicable:	Belief that physical activity would be beneficial	represent the perceptions of all middle-aged adults as it was
adults' physical activity	Home-based intervention		Personal invitation through the post	drawn from those participating
preferences	n = 58.5 vears	Group exercise programme and	-	in the PAAH study, previously
Recruitment: random selection	Group intervention,	this was run by fitness	Opportunity to participate in research	self-reported sedentary
from intervention/comparator	n = 63.1 years Non-attendees		No cost	willing to increase their physical
intervention participants and	n = 58.5 vears	YMCA, once a week, for		activity levels. The sample
those not wishing to take part		60 minutes, for 6 months.	Perceived improvements in physical and	size is small, increasing the
	Retirement: NR	The group exercise programme	mental health	chance of sampling error for +اور جبتان ماناجها
רמוומוווט. ואת		was conducted duffing business bours to replicate similar	Flexible physical activity delivery (home based	the quantitative data and therefore should be interpreted
Quality: lower risk	Sex (female):	programmes in this community	programme)	cautiously. Investigator bias is
•		setting, 'usual practice'		also possible as the analysis was
	 Home-based Intervention, 11 		Flexible in terms of physical activity type,	primarily conducted by the
		All participants, both group	location, time	principal researcher who
	olody litter verition,	and home-based, were		provided the home-based
	Non-attendees n – 7	encouraged to increase their	Not requiring radical lifestyle change	intervention. The ethnic
	Non-attendees, 77—7	physical activity levels during		makeup of this sample limits
	Education (to textion):	the interventions, aiming to	Enjoyable (group programme)	generalisability, with the
		acrileve trie priystcal activity auidelines (30 minutes of	Tailored programme (group programme)	majorny or participants being Caucasian, with Australian or
	 Home-based intervention, 	moderate-intensity physical		English ancestry
	n = 12	activity on most days)	Social support (group programme)	
	• Group intervention, $n=8$			A mixed-method approach
	• Non-attendees, $n=7$	Data collection methods: focus	Work support (group programme)	allowed a more in depth
		groups (x6) for qualitative	: : :	understanding of the complex
	Ethnicity: mainly Caucasian	element, carried out 6 weeks	Physio/fitness instructor–client interaction	nature of the factors influencing
		post intervention		choice of physical activity in
		Outcome measures: NA	rijsiotrierapist expert arid kriowiedgeable (home-based)	this group, rathorn sampling used to select focus-group
			(Long of cont.)	participants limited selection
			Support from priysio (frome-based)	bias for the quantitative data.

Study details	Population and setting	Methods	Findings	Notes
	Other inclusion/exclusion criteria:	Response and/or attrition rate:	Self-efficacy, confidence	Random sampling is, however,
	PAAH participants categorised into three sub-groups: (1) YMCA	urree norne-based participants were lost to follow-up during	Commitment (group-based)	not an Ideal strategy for qualitative methods such as
	group exercise programme	the intervention period. All	-	focus groups and this is also a
	attendees (GA), (2) YMCA group	other home-based participants	Programme barriers	limitation of this study. Member
	exercise programme non- attendees (group non-attendees):	received regular motivational interviewing over the telephone	Fnyironmental	checking also took place within the focus groups by the
	and (3) the physiotherapy-led	during the 6-month		facilitator and during the exit
	home-based physical activity	intervention period	Holidays	questions via telephone by the
	programme attendees	;;;;;;;;;;;;;;;;;;;;;;;;;;;;;;;;;;;;;;	1 1 1 1 1 1 1 1 1 1 1 1 1 1 1 1 1 1 1	principal researcher, increasing
	(IOII)	Data arialysis. Courig arid thematic analysis	VVOIN COLLINICIPEITS	validity and illining researcher bias
	Group exercise programme		Caring for others (children, grandchildren)	
	non-attendees defined as attending < 50% of the group		Health problems	Strengths/limitations identified by the reviewer: as above
	exercise sessions. A sub-group			
	for the physiotherapist-led		Feeling embarrassed or	Evidence gaps/recommendations
	nome-based prijsical activity programme non-attendees was		seir-coffscious (floff-atterfaers)	ior Tuture research. INK
	not formed as there were no		Not fun	UK applicability: no reason to
	participants in this category		Poor supervision	believe tilat tile collcepts foulid
	Service setting: community			a similar intervention based in
	exercise intervention		Insufficient explanation	the UK
			Too infrequent sessions to be of benefit	
			Walking not strenuous enough to be of benefit	
			Regular advice via telephone helped home-based participants to continue following a period of absence	
			Physical activity preferences	
			No single preference clearly identified	
			Some preference for home-based activity for flexibility	
			Mix of activities	

Study details	Population and setting	Methods	Findings	Notes
Gallagher e <i>t al.</i> (2010) ¹⁶⁵	Number of participants: 21	Intervention aims and content if applicable:	Main results relevant to research question (author analysis):	Strengths/limitations identified by author:
Country: USA	Age: > 60 years	control condition if analicable.	Descents of neonlo	Limitations: the cample was call
Study design: qualitative	Range 61–85 years	כסוונוסו כסוומונוסון זו מסטווכמטופ.	rieselice of people	and limited to older African
Length of follow-up: NA	Retirement: NR	Data collection methods:	Presence of people was a facilitator to walking:	Americans living in the city of Detroit; therefore the results may
Aim: to identify the salient	Sex: 90% female	 Focus groups (x4), n = 2-11 at each session photovoics (vides) 	Seeing familiar faces and neighbours	not be generalisable to other regions or those living in
environment that encourage or	Education: 81% had attended		People walking, biking, or jogging	knowledge of neighbourhood
discourage walking in older, urban African Americans	college or vocational facility	Outcome measures: NA	Smiling, friendly people	characteristics gained in this study can be used, however, in planning
Recruitment: purposive sample through senior centre with	Ethnicity: 100% African American	Response and/or attrition rate: NA	Presence of families with children	walking interventions and developing policy in this region
outreach programme	Other inclusion/exclusion criteria:	Data analysis: content analysis;	Visitors and downtown employees enjoying the local parks	Selection bias may have been present because of recruitment
Funding: NR	Able to walk either with or	thernauc analysis		from one senior centre in the city
	without an assistive device, and		The presence of people was also was	44 day =
Quality: recruitment details brief. No discussion of	able to speak and fead English		mentioned as an infilibitor of walking, although less frequently	Authoright the senior centre draws participants from throughout the
relationship between	Setting: community		-	city, those who attend may differ
researcher and participant.			Large crowds	from other city residents in
Ethical issues not discussed				socioeconomic or educational
			People Trom outside the neignbournood denerating criminal activity	status, level of disability, or characteristics that may be
				relevant to neighbourhood
			Individuals asking for or demanding money	influences on walking. In
				addition, those at the centre who
			roung people ngnung	criose to participate may have differed from those who did not.
			Neighbourhood surroundings	However, during recruitment it
				was emphasised that the
			Most commonly reported enablers of neighbourhood walking:	researchers were interested in recruiting those who did and did
				not walk regularly. The sample
			Quiet, peaceful surroundings	was fairly evenly divided between
			Buildings or statues with personal or historical	although most of the participants
			meaning	enrolled were women and had
				some college education

Study details	Population and setting	Methods	Findings	Notes
			Beauty or scenery; parks and gardens, trees, and shade	The use of photo-voice, although intended to capture the
			Other factors that encouraged neighbourhood walking included:	perspective of the participants rather than that of the researcher, may be limited by
			Presence of water and attractive buildings	what participants choose to photograph, or not to
			Places to rest, eat, or use the toilet	protection, and write. This was probably minimised by the use of four groups to discuss the
			Variety of sights and activities	photographs taken by the participants in this study
			Vacant houses, overgrown lots, and trash were identified most frequently as inhibiting	Typically, 30–50 photographs were discussed in a focus-aroun
			neighbourhood walking, followed by	session, thereby creating a
			inadequate lighting and fallen trees or	diverse discussion of the
			Drancnes	characteristics that promoted of inhibited neighbourhood
			Safety from crime	walking. Finally, a seasonal effect
			Factors that encouraged neighbourhood walking:	may have resource morn data collection during the summer months only
			People biking, walking, or jogging	Strengths/limitations identified by
			A safe walking area	about the impact of environment
			Presence of a senior patrol, police, or security	and what lactors might encourage/inhibit walking
			Walking early in the morning	Mainly superficial qual. and
			Impediments to neighbourhood walking:	coliterit dilaysis
			A personal history of criminal victimisation, either recent or in the past	

Study details	Population and setting	Methods	Findings	Notes
			Current neighbourhood criminal activity	Evidence gaps/recommendations for future research: future
			A sense of an unsafe walking area	research on older adult
			Slow or inappropriate police response to	incorporate environmental factors into existing theoretical
				frameworks and examine
			Pavements and traffic	the interaction between environmental and psychosocial
			The presence and condition of	factors, as well as the factors
			neighbourhood pavements influenced	related to reasons for walking
			waikiiig loi iilaij paliicipalits	recreation of transportations. Further instrument development
			Six participants identified shovelled pavements	is needed for quantitative
			as facilitating walking, whereas broken	assessment of neighbourhood
			pavements, pavements overgrown with	influences on walking. Finally,
			weeds, icy pavements and the abrupt ending	examining the influence of
			of pavements forcing individuals to walk in the street with traffic were identified as	tunctional capacity and mobility limitations on neighbourhood
			barriers to walking	walking will help inform future
				Interventions for older adults
			Presence of animals	IIV somica pilitir como comos
			Encouraged walking:	on applicability. Some confined environmental barriers to
			The presence of birds and squirrels in the area	there may be less pavements and
			Discouraged walking:	ווסום אפגפום גאפטוופן
			Fear of loose dogs	
			Public walking tracks and trails	
			The presence of public tracks and trails	
			participants. Seeing others walking, biking or	
			jogging, attractive scenery and a sense of safety encouraged walking along the tracks	
			and trails	

Notes					
Findings	Few participants identified tracks or trails as deterrents to walking, but those who did stated that isolated trails poor visibility in wooded areas and trails that were dangerous because of crime inhibited walking	Weather	A desire to walk in the fresh air promoted walking, and cold or rainy weather and fear of falling on ice inhibited walking	Sex/gender differences	Only 2 of the 21 participants were male. They reported neighbourhood environmental factors that were similar to those of the female respondents. However, the men did not discuss any factors related to safety from crime or pavements and traffic that discouraged neighbourhood walking. The presence of animals or public walking tracks and trails did not influence their neighbourhood walking either positively or negatively. They were regular walkers and lived in the downtown area, whereas most of the female participants lived in neighbourhoods with single-family homes or duplexes
Methods					
Population and setting					
Study details					

Study details	Population and setting	Methods	Findings	Notes
Garmendia <i>et al.</i> (2013) ¹⁸⁴ Country: Chile	Number of participants: 36 CENEX participants; four physical activity instructors	Intervention aims and content if applicable:	Main results relevant to research question (author analysis):	Strengths/limitations identified by author: our research provides high-quality evidence-based
Study design: qualitative evaluation interviews	Age: 65–67 years (CENEX)	Progressive resistance exercise protocol with one-hour classes twice a week (total classes	Barriers to adherence with physical activity	information on the barriers and facilitators that older people from a post-transitional country
Length of follow-up: > 12 months	Retirement: NR Sex: NR	offered = 228) over 2 years, supervised by a physical activity instructor (CENEX RCT)	Health problems, caring for family members, and working. Chronic illnesses, mental health problems, osteoarthritis, and pain. Depression,	face in adhering to interventions promoting physical activity. In order to enhance effectiveness
Aim: to identify factors associated to adherence to a physical activity intervention	Education: NR Ethnicity: NR	With or without nutritional package	on route to the physical activity centre created a fall risk for those with O-A, and distance to the centre was a factor. Many non-adherent	interventions, evidence-based strategies to improve participation should be targeted
in older adults from a post-transitional middle-income country	Other inclusion/exclusion criteria: Inclusion: adherent vs.	Control condition if applicable. no intervention Data collection methods:	women cared for family members. The instructors perceived these domestic commitments as barriers to adherence. For was employment	to older adults from deprived areas and those with psychological and medical conditions
Recruitment: convenience sample from CENEX RCT Funding: The Wellcome Trust Quality: lower risk	non-adherent Exclusions: Inability to walk Planning to move house	Semistructured interviews Response and/or attrition rate: Data analysis: content analysis	was employment Facilitators to adherence with physical activity Two main facilitating factors for adherence to	Strengths/limitations identified by the reviewer: cannot tease out the characteristics of those interviewed as only those of total RCT sample given
	Setting: low-SES community	Constant comparison Theoretical framework: not specified	to the intervention and the social interaction to the intervention and the social interaction the participants enjoyed with the instructor and other class members. Older adults who adhered to the intervention highlighted	Evidence gaps/recommendations for future research: none specified
			these aspects. In terms of physical health, participants perceived improved mobility, agility, autonomy, and independence. Benefits of socialising; classes offered opportunity to meet and interact with others and feel part of a page regals.	UK applicability: chile is quite different from UK in terms of health care and culture. However, there is no reason to believe that some of the factors
			and entertained by the activity was a main motivation to attend. Warm feelings towards instructors, interaction and exchanges with other participants were fundamental to success. Barriers and were also identified by instructors providing some external validity to these qualitative findings	transferable

Study details	Population and setting	Methods	Findings	Notes
Genoe and Singleton (2006) ¹⁷⁸	Number of participants: eight	Intervention aims and content if applicable: NA	Main results relevant to research question (author analysis):	Strengths/limitations identified by author: places the current
Country: Canada Study design: qualitative	Age: 72–86 years Retirement: all retired	Control condition if applicable: NA	Play	practices of older men in the context of lifespan. It also adds to theories of masculinity as it
Length of follow-up: NA	Sex: all male	Data collection methods:	Grown up during the Depression when money was scarce. Sports and social activities organised in small communities. Games such	draws out the expectations of men during their lifetime
Aim: to gain an understanding of older men's leisure	Education: varied	interviews 45–90 minutes	as tag and hide were played as children. Those in rural areas had few friends to play	Strengths/limitations identified by the reviewer: as above. Only
experiences across their lifespan	Ethnicity: all Caucasian Other inclusion/exclusion criteria:	Outcome measures: NA	with of time to play as they helped with chores at home after school. Those from cities had more opportunities for play	small number of data for physical activity but interesting historical perspective
Recruitment: by letter through senior centres and groups	Service setting: senior centres/ groups in Eastern Canada	Response and/or attrition rate: Data analysis: thematic analysis	Work	Evidence gaps/recommendations for future research: how the
Funding: NR		Theoretical perspective:	could start work between 13 and 15 years of age to support families, giving little time for leisure and too tired in the evenings. Those	definition of masculinity changes with increasing age
Kaariy.			who had time were very active in sports, loving the competition and exercise. Social activities such as dancing were important	Standpoint theory to understand men's emotions individually as well as in a group
			The war years Lives changed during WWV2: leisure was limited	Continuity theory and SOC as frameworks for future research
			because of the war effort (some served in the armed forces) and work. Some married at this time. There were no recreation clubs so participating in sport was no longer an option	UK applicability: concepts of masculinity identity change with age could be transferable to similar settings in the 11K
			Noses to the grindstone	
			After the war, work was main source of accomplishment and pride. Little time for leisure, apart from social gatherings	
			Retirement and beyond	
			Change again as work stopped and time had to be filled in other ways. Belief in keeping mind and body active so activities were taken up. A mixture of physical activity (dancing) and non-physical activity	

Study details	Population and setting	Methods	Findings	Notes
Gibson <i>et al.</i> (2002) ¹⁴⁷	Number of participants: 24	Intervention aims and content if annicable. NA	Main results relevant to research question	Strengths/limitations identified
Country: USA	Age: 56–83 years	i applicable: INA	(autilor analysis).	the concerns of what women do
Study design: qualitative	(Illeall 70.5 yeals)	Control condition it applicable. NA	Neurement as Treedom	In reurement, sample homogenous in terms of SES
NA : MA	Retirement: all but three retired	Data collection methods:	Ability to choose to participate in meaningful	and ethnicity. Also Florida has
בבוקנון סן וסוסאי-מף. ואל	סו אפווווייייייייי	face-to-face interviews	behind the constraints of work. Enjoyment of	good weather and good leisure opportunities
Aim: to investigate the	Sex: all female	. (retired status for the freedom it gave	
meanings of retirement and		Outcome measures: NA	7	Strengths/limitations identified
ieisure tor older women living in Florida	Education: NK but all categorised as upper working class to middle	Response and/or attrition rate:	Ketirement as the end of paid employment Varied leisure pursuits ranging from passive	by the reviewer: opens up the retirement issue from just
Recruitment: participants in a		סס ווווומווא כסוומרופת	(tennis, swimming and dancing). Leisure	physical activity – the sense that physical activity is only part of
previous survey were invited for interview	Ethnicity: all white	20 no longer at address	defined as freedom	what women want to do when they retire. However, this paper
	Other inclusion/exclusion criteria:	12 no longer interested or	Resistance to retirement	does not focus on physical
Funding: NR	none reported	incapacitated as a result of ill		activity or what stops women
		health	Some would never retire as indication of	participating
Quality: lower risk	setting: community; participants	-	getting old and less independent, or	
	in a mail survey	Data analysis: Constant	disengaging from society. Some felt they	Evidence gaps/recommendations
		comparison	couldn't retire because of family	Tor Tuture research: Similar
		to since of interest of the second to the se	responsibilities. This maintained their sense of	studies with more diverse
		Theoretical Hamework: Jerninist	utility and shows wornen as active agents in	sarripies
		perspective, postsulactural and control of location	בסופרות ביווק נופון וועפפ	+14 /51+3 01+ /4:11:4-2:128- 711
		relations'	Need to be useful in retirement	concepts such as leisure ethic
			Another mericinal of of selve police for the	and leisure centred-ness may be
			back to society, for example volunteering.	retirement in the UK
			These women had strong opinions about public service. They all defined leisure in terms	
			of being active	
			Retirement as husband's retirement	
			Retirement could be defined as husband's	
			and either positive (exercising together) or negative (husband interrupted participant's	
			ובוסמוב נוווב/	

Study details	Population and setting	Methods	Findings	Notes
Gibson <i>et al.</i> (2003) ¹⁴⁸	Number of participants: 24	Intervention aims and content if applicable: NA	Main results relevant to research question (author analysis):	Strengths/limitations identified by author: NR
Country: USA	Age: 56–83 years (mean 70.3 years)	Control condition if applicable:	Shared leisure	Strengths/limitations identified
Study design: qualitative		NA AN		by the reviewer: presents a
I enath of follow-up: NA	Reulement: All but unee reured or semiretired 20 women felt	Data collection methods:	A friajor aspect to leisure was sharifig experiences with their husbands. Leisure	broader picture – leisure III general rather than physical
	they had been 'forced' to retire.	face-to-face interviews	described as relaxing yet being involved.	activity alone. It focuses on
Aim: to investigate how older	Of the four women who did not		Meeting up with other people important.	retirement so 'leisure' could be
women living in Florida define	consider themselves retired, two	Outcome measures: NA	physical activity embedded as only one part of	extended to physical activity
ובנוופוויפור מווח ופוזחות	worked full time, one worked part time, and one considered	Response and/or attrition rate:	reisure, for example an important aspect was meeting up and having conversation with	(priysical activity as a subset of leisure)
Recruitment: participants in a	herself a full-time homemaker	56 initially contacted	other women	
previous survey were invited for				Evidence gaps/recommendations
interview.	The remainder were volunteers	20 no longer at address	Leisure defined as an individual	for future research: engage in
	or had left the paid work world		experience	theoretical elaboration and
Funding: NR	completely behind. Two women	12 no longer interested or		contextualize studies in a
	provided part-time care for their	incapacitated as a result of ill	For some leisure described as 'my time'. Being	life-course analysis as well as
Quality: lower risk	grandchildren	health	able to choose activities and 'do as I please'	feminist perspectives and the
			was important. Retirement brought	social-cultural nexus of leisure
	Sex: all female	Data analysis: constant	opportunity to start new activities that	relations
		comparison ²⁰²	perhaps women had wanted to try for a long	
	Education: NR but all categorised		time. Retirement also was a time to catch up	UK applicability: US study but
	as upper working class to middle	Theoretical framework: feminist	on time for the self not available when	concepts such as leisure ethic
	Class	perspective	bringing up children of working. Distinction made between work and leisure time	and leisure centred-ness may be useful in assessing women's
	Ethnicity: all white			retirement in the UK
			The influence of life stage onleisure	
	Other inclusion/exclusion criteria:			
	none reported		Changes across the life course such as child and spousal care had influence: in the past. leisure had to	0
	Setting: community; participants in a mail survey		be planned whereas during retirement time for unplanned activities. Although more abundant in	
			retirement, leisure viewed as precious, as health could deteriorate and limit the options available	pl

Notes	s on current leisure	npanionship	usbands or other	walking in the pool as	, although for others a part of leisure	stopping participating in activities that used to ads not interested in ermined to continue aght other companions	n current leisure	me and companionship
Findings	The influence of constraints on current leisure	Finances, care-giving, and companionship	Illness of and care-giving for husbands or other family members	Own health (e.g. switching to walking in the pool as this is easier on legs)	Care-giving for grandchildren, although for others caring for grandchildren was a part of leisure	Lack of a leisure companion – stopping participating in or decreasing participation in activities that used to be important, because husbands not interested in the activity. Some women determined to continue their preferred activity and sought other companions who shared the interest	The influence of enablers on current leisure	Abundant health, finances, time and companionship
Methods								
Population and setting								
Study details								

Study details	Population and setting	Methods	Findings	Notes
Gonzales and Keller (2004) ¹⁶⁶	Number of participants: 10	Intervention aims and content if applicable: NA	Main results relevant to research question (author analysis):	Strengths/limitations identified by author: NR
Country: USA Study design: qualitative	Age: 46–65 years (mean 54 years) Retirement: NR	Control condition if applicable: NA	Perceived barriers to physical activity Personal or environmental:	Strengths/limitations identified by the reviewer: some details of methods missing
Length of follow-up: NA Aim: to identify facilitators and barriers to physical activity in lifestyle in a sample of Mexican	Sex: all female Education: high school education+	Data collection methods: Tocus groups (3)	Lack of time owing to caregiving responsibilities. Family as motivating as they want women to remain healthy. Friends also motivating as people to exercise with, or they	Evidence gaps/recommendations for future research: to determine if in fact older Mexican American women do
American women Recruitment: from local community centre	Low-to-middle SES Ethnicity: all Mexican American	Outcome measures: NA Response and/or attrition rate: NR	could dissuade women from exercising, instead persuading them to go out and eat. Script known as <i>simpatia</i> , which calls for positive interpersonal relationships usually accompanied by the provision of hotanas or	perceive a conflict when faced with decisions about behaviour, specifically physical activity and sedentary behaviour. Are older Maxican American women
Funding: NIH/Office of Women's Health	Other inclusion/exclusion criteria:	Data analysis: coding	snacks	cognitively aware of the choice they make when faced with the
Nonest 3 regain R55NRO4888–01A2 and the South Texas Veteran's Administration General Clinical Research Center	Service setting: community	Theoretical framework: cultural sensitivity	Pereza. Described as a barrier were feelings of pereza (laziness, fatigue). These, along with and body aches and pains, were listed as reasons for not exercising	lifestyle through becoming more lifestyle through becoming more physically active yet are unable to owing to the desire to be a
Quality: lower risk			Perceived enablers	good mother and caregiver and or the desire to maintain an internersonal relationship
			Doctor 'told me to'	although that relationship is detrimental to initiating and
			Desire to abide by this or to do it because their doctor said to	maintaining a physically active lifestyle?
			Body image	UK applicability: Mexican culture
			A desire to change body image	However, some of the aspects
			Desire to feel better and to look better for themselves and their spouses. Embedded more in the family context rather for individual need	transferable
			Sense of well-being	
			Feeling that exercise and increased physical activity levels made them feel better and increased self-esteem	

ys	Main results relevant to research question Strengths/limitations identified (author analysis):	Mixed messages about ageing and Strengths: by focusing on the beliefs of older people, this study illustrates how the role	aing ense	-	Work commitments, family responsibilities than be concerned with the health-related problems and social factors	influenced interest in and opportunity for references, the narrative data involvement. Acknowledgement that	ars are		pnysically active than is necessary. Mystifled as to why 'being older' should be considered an By giving credence to the voice		Irom those to which we are	Note considered themselves only, although most felt they were still classified this way. physical activity, emerge. The	competence and body function, causing about their experiences, and the			ageing body. They also illustrate	how ageing is constantly being Positive statements about benefits negotiated at an individual and	for	maintaining good health and well-being. Successful ageing occurs in More inclusive and softer approach possible in different ways.		to join in, such as offering special rates and ensuring that the images better reflected the	
Methods Findings	Intervention aims and content Main re if applicable: NA (author	Control condition if applicable: Mixed NA physic	iews	(at least twice with each of satis participant)	Work c Outcome measures: NA health-	influen Response and/or attrition rate: involve			Inductive analysis and constant physica comparison			specified but appears to take a morre c lifespan perspective most fe	Compel	an imp	of ailm	with	Positive	experie	mainta More ir	the me	to Join ensurin	
Population and setting	: 15	71–79 years) Retirement: NR	Sex:	• Female, $n=8$	 Male, n=7 	Education: varied backgrounds	Ethnicity: NR	Other inclusion/exclusion criteria:	recently participated in the South	of athletics, swimming, etc.)		Service setting: community										
Study details	Grant (2001) ¹⁷⁶ Country: New Zealand	Study design: qualitative	Length of follow-up: NR	Aim: to examine the beliefs of a group of men and women	over 70 years about the role and meaning of physical	activity, including playing sport, in later life	Recruitment: screet to	participants via the Games	organising committee	Funding: NR	\\\\\\\\\\\\\\\\\\\\\\\\\\\\\\\\\\\\\\	Quality. IOWEL 115K										

Study details	Population and setting	Methods	Findings	Notes
			Getting into sport	Strengths/limitations identified by the reviewer: slightly older
			All played sport when younger but most	population than core for review.
			stopped soon after leaving school. Began to	However, most had not played
			play sport again in 50s-60s; not easy to take	their sport competitively until
			up after spending several decades of being a	> 60 years and the data include
			spectator and or helper. Embarrassment during	reflections about engagement
			initial experiences. Although team sports	with sport through life
			important during youth, there was now	
			involvement in individual activities. Reasons	Evidence gaps/recommendations
			included: need to have control over personal	for future research: NR
			time; freedom to practice and play as much or	
			as little as possible; the level of competitiveness	UK applicability: focus on a
			can be determined by the individual; and no	specific sports event that is
			need to rely on others for either training or	centred on the Pacific Coast.
			having a game. Playing sport not just a physical	Not typical of UK events but no
			experience, a chance to socialise, meet new	reason to believe that this
			people and do something that provided a	population in the UK could not
			great deal of personal satisfaction	engage in similar activities given
				the appropriate encouragement
			Serious play	and incentives. Some of the
				issues raised are relevant to
			An appropriate level of competition and	older people who do engage in
			fairness was deemed important. All made	sport (golf, swimming, running,
			adjustments to the way they performed. This	bowls, etc.)
			involved changing physical functioning but not	
			the attitude or desire to perform. Most spent a	
			considerable amount of time away from home,	
			making it necessary to negotiate with family	
			members regarding their responsibilities	

Study details	Population and setting	Methods	Findings	Notes
Hall et al. (2007) ¹⁷⁵	Number of participants: 29	Intervention aims and content if applicable: NA	Main results relevant to research question (author analysis):	Strengths/limitations identified by author: no representation by
Country: Australia	Each focus group $n = 5-14$	Control condition if applicable:	The importance of physical activity	gay/bisexual men
Study design: qualitative	Age: > 65 years criteria,	₹ 2		Strengths/limitations identified
Length of follow-up: NA	although one attendee was found to be 58 years	Data collection methods: focus	Being active a defence against loneliness as stimulating and brings contact with others. A	by the reviewer: much of the findings relate to social activities
		groups (five in total)	barrier to participation was men not knowing	rather than physical activity.
Aim: to find out more about	Range 58–88 years		about interesting activities. Word of mouth	Only the sections that relate to
older men's experiences and preferences in creating and	(mean 73.6 years)	Outcome measures: NA	was the preferred way of accessing information. Another barrier was physical	physical activity have been extracted
maintaining social connections.	At one group all attendees were	Response and/or attrition rate:	health problems, although it was suggested	
To identify barriers and	> 75 years of age	NR .	that adjustments can be made	No details of ethnicity of the
enablers to participation in	CIV :+ C		+ 1 0 0 0 0 0 0 0 0 0 0 0 0 0 0 0 0 0 0	sample. No details about data
social activities	ketirement: NK	Data analysis: INK	Inere were comments about sex/gender differences, with older women making	analysis metnods
Recruitment: advertising flyers	Sex: all male	Theoretical framework: NR	connections with each other more easily than	Evidence gaps/recommendations
newspaper adverts, through	Education: Ranged from low in	Focus on ageing and		conclude that tapping into what
existing networks and groups	one group to higher in another	sex/gender	Physical activity was not only social but gave	makes activities meaningful and
Funding: Centre for Adaptation	(no details given)		the feeling of a health benefit	purposetul tor men would be useful
in Health and Illness, Australia	Ethnicity: NR			
41				UK applicability: based in
Quality: lower risk	Other Inclusion/exclusion criteria: NR			Australia so services could aimer from UK. Sex/gender differences in satisfication maticipation
	Setting: communities within the Central Sydney Health service			in participation motivation might be transferable
	alca			

Study details	Population and setting	Methods	Findings	Notes
Hardcastle and Taylor (2001) ¹³⁶	Number of participants: 15	Intervention aims and content if applicable:	Main results relevant to research question (author analysis):	Strengths/limitations identified by author: captured the voices
Country: UK	Age: 50–80 years	Exercise referral programme	Informal networks and processes of	of participants
Study design: qualitative	Retirement: NR	Interactions between health	referral	Strengths/limitations identified by the reviewer: relates to
Length of follow-up: through	Sex: all female	professionals and patient to	GPs provide opportunity to promote physical activity, although self-initiation also evident	feminist and ageing theories
(10 weeks)	Education: NR	older women	Informal network of friends, family, etc. Recommendations could be following a	Insufficient detail of sample characteristics
Aim: to explore older women's accounts of past and present	Ethnicity: NR	Control condition if applicable: NA	positive effect on health such as lowering BP. Self-initiators also sought information and	Evidence gaps/recommendations
experiences of participating in	Other inclusion/exclusion criteria:		advice from GPs	for future research: NR
an exercise referral programme	newly referred to exercise referral programme	Data collection methods: unstructured interviews	Perceptions of control and accountability	UK applicability: study based in
Recruitment: opportunistic				UK :
from programme	Service setting: primary care/ community	Life story	Understanding role of the GP in referral process could dictate how a programme is	
Funding: University of Brighton	6	Outcome measures: NA	interpreted. Accountability can provide a	
(doctoral study)		3	motivator for physical activity, manifested in	
Quality: lower risk		Response and/or attrition rate: NR	'showing up'. Accountability not only linked to attending and completing the programme	
		Data analysis:	but also to looking arter one s own nealtn. Social support is important	
		NU*DIST software version 4 (QSR International Pty Ltd,	Sources of beliefs regarding exercise	
		VIC, Australia)	Health professionals an important source of heliafs. Sometimes a lack of commitment	
		Interpretivist	confidence and encouragement from GPs in promoting physical activity.	
		Theoretical framework: poststructural/postmodern	איניים איניים שנייניין	

Notes							
Findings	Life stages and support networks	Decline in exercise after getting married and motherhood. Culturally appropriate behaviour at different life stages. Time for self a low priority for some and caring in old age constrained physical activity. Leaving school was a transition that meant cycling, dancing, swimming might be given up	Resocialisation – entering new phases (e.g. retirement often experienced as negative, could ofter opportunity to belong and be useful through physical activity). Referral gave some a sense of social inclusion – meeting others, something to do. Perceived 'gap; when children leave home. physical activity also offers a chance to exercise the mind and achieve	Social support in the gym environment	Exercise instructor role important for supervision and interpersonal skills are also a factor. Women valued individually tailored programme and the personal attention that accompanied it. Instruction and guidance is particularly important at the beginning of the programme	Ageism and social norms	Perceived stigma to appearing to want to break away from the norms of the age group. Socially constructed image of exercise for older people in which it is a threat and harmful. Feelings of vulnerability based on an inability to match all the characteristics of an 'exerciser'. Fear associated with medical conditions such as angina, and wanting someone to be around in case something happened
Methods							
Population and setting							
Study details							

Study details	Population and setting	Methods	Findings	Notes
Hardcastle and Taylor (2005) ¹³⁷ Country: UK Study design: qualitative	Number of participants: 15 (paper focuses on eight of these) Age: 43–77 years	Intervention aims and content if applicable: 10-week exercise programme (two sessions per week); referral from GP	Main results relevant to research question (author analysis): The meaning of an exercise identity	Strengths/limitations identified by author: the qualitative approach of the study, which has sought to embrace the expression of the participant's
Length of follow-up: varied; longest follow-up 62 weeks from baseline (1 participant) Aim: to understand how a physical activity intervention for inactive older individuals influences physical self-cognitions over time	Retirement: NR Sex: all female Education: NR Ethnicity: NR Other inclusion/exclusion criteria: newly referred women	Control condition if applicable: NA Data collection methods: repeated semistructured interviews (at least 2 and up to 4 with each participant) at baseline, 5 weeks and 10 weeks Data analysis:	Prioritising exercise and promoting exercise to others (as an 'exercise evangelist') could represent the adoption of an exercise identity because of the expression of related beliefs and values Habitual scheduling involved planning and prioritising exercise Influences on developing an exercise identity	voice, has provided new findings on how middle aged and older women build an exercise identity and resolve conflicting roles and identities. The use of such prospective and longitudinal research is important because such research may lead to a better understanding of the mechanisms involved in
Recruitment: through GP referral programme	Service setting: primary care	NUD*IST software	Feelings of achievement	self-perception and psychological changes
Funding: postgraduate studentship Quality: lower risk		Cross-case analysis Theoretical framework: Identity Self-concept	Physical activity offered feelings of achievement and success. Commitment towards exercise gave structure and meaning to life, which was associated with feelings of autonomy and personal control. Motivated by extrinsic reasons at the beginning of programmes, such as doing it for someone else or for enhancing body image by weight loss. Despite not losing weight, continuing exercise involvement as view themselves as exercisers. Autonomy and feelings of control Influence on developing exercise cognitions and building an exercise identity includes feelings of autonomy and a sense of control over one's body and life more generally	Strengths/limitations identified by the reviewer: highlights some specific issues faced by older women in terms of physical activity Evidence gaps/recommendations for future research: more research is needed to explore the extent to which people increase their lifestyle physical activity (following an exercise referral) and whether or not these changes are sustained over time. The relationship between exercise cognitions and identity derived from a facility-based exercise programme and lifestyle physical activity cognitions and identity requires
				ומו הוכן וויגרסייאמייסיי

Study details	Population and setting	Methods	Findings	Notes
			Social interaction and a sense of belonging	UK applicability: UK setting so
			Social benefits a motivation for continued involvement, enjoyment and commitment. Going to the gym and exercising a way of countering social isolation. Need for support and helping relationships. Exercise programme exerted influence in terms of enhancing physical self-perceptions, energy levels and motivation, which in turn had a wider impact on participants' usual activities and lifestyle	potentially applicable to other GP ERSs in the NHS. All female sample, so less applicable to men
			Several articulated a sense of guilt about taking time to exercise	
Henderson (2000) ¹⁵⁹	Number of participants: 56	Intervention aims and content if applicable: NA	Main results relevant to research question (author analysis):	Strengths/limitations identified by author: none reported
Country: USA	Age: 40+ years:			
Study design: qualitative	African American	Control condition if applicable: NA	The contexts of walking	Strengths/limitations identified by the reviewer: Makes some
-			Work-related walking	interesting relationships
Length of follow-up:	• 40–49 years (30%) • 50–59 years (27%)	Data collection methods: interviews carried out by	Work can involve walking and walking can be	between concepts relating to physical activity
AIM: to examine what constrain	60–69 years (27%)70–79 years (17%)	Indigenous researcners wno received 2-dav training	a normal part ot everyday lire	Evidence gaps/recommendations
walking to occur in older	• 80+ years (0%)		Necessity walking	for future research: None
American African and Native		Outcome measures: NA	(aci+c+consec+ 20) / con + + -d aci+co 0	reported
American women	Native American	Response and/or attrition rate:	No option but to wark (e.g. transportation). Having a dog or walking with children, to	UK applicability: concepts of
Recruitment: through	• 40–49 years (33%)	NA	clear the mind and take the children out. Can be related to pleasure – walking in preference	cultural sensitivity and the
contacts, senior citizen centres and health providers. Recruitment strategy aimed for	 50–59 years (33%) 60–69 years (20%) 70–79 years (3%) 80+ years (10%) 	Data analysis: secondary analysis of original data using new research question	to accepting a lift	about walking can be transferred to UK ethnic groups
diversity in terms of age SES and family situations	(0/01) (0/01)	Interpretative; constant comparative method		

Notes																					
Findings	Health walking	Reason to try and walk regularly, sometimes	challenging oneself (AA woman) yet feeling abod. Intrinsic factor such as enjoyment	needed to motivate these women to walk	Pleasure walking	Different meanings; a combination of	pleasure, health, necessity and work	Walking enablers	Adaptability and availability	Walking can be done anywhere, requires no particular equipment other than sturdy shoes	can be done at own pace/fitness level. Low	cost. Can have a purpose, for sight-seeing or	shopping. Convenient and accessible way of being physically active	Social/solitary dimensions	Preference of being alone or with someone else: may walk further with a companion	Allows meeting others and relieves stress.	Walking alone linked to convenience as did	not have to be co-ordinated with anyone, narticularly where one has a fast nace. Can	particularly writere of the rias a rask pace. Carl pray while walking. Solitude for some while	for others not having anyone to walk with	was a constraint
Methods	Use of NUD*IST to manage data	Theoretical framework: cultural	sensitivity																		
Population and setting	Retirement: most worked at least		Sex: all women	Education: relatively high		Ethnicity:	• African American, $n = 30$	• Native American, $n = 26$	Other inclusion/exclusion criteria:	 American African or Native American identity 	All participants in CAPS	study	Setting: part of larger study (CAPS) in New Mexico								
Study details	Monetary incentive (US\$25) for participating in both parts of	the study	Funding: CAPS project	Quality: lower risk																	

Study dotaile	Danitation but noiteling	Mothode		Notes
			Identification with cultural traditions	
			For AI, walking part of culture. Indian culture	
			teaches walking during morning before prayers. May have had to walk everywhere as	
			a child; this could be a de-motivator. Walking not too rigorous (treadmill is boring).	
			Walking more adaptable and can be carried	
			out at different levels	
			Constraints to walking	
			Excuses for not walking were not really	
			constraints. For example, getting lazy and	
			getting back into routines that have stopped, or feeling too tired. Not having time was a	
			frequent comment. However, this is often an	
			easy response	
			Seasons and weather were also mentioned as	
			constraining	
			Safety	
			AA women lived in more urban areas. Some	
			women felt unsafe near the highway	
			Not having walking partners could be a	
			constraint for some	
			Being physically or emotionally tired	
			Some women described being too tired to	
			walk after they got in from work. Slowing down over time and not walking as much	

Study details	Population and setting	Methods	Findings	Notes
Henwood <i>et al.</i> (2011) ¹⁶⁷	Number of participants: 18	Intervention aims and content if applicable: NA	Main results relevant to research question (author analysis):	Strengths/limitations identified by author: to the best of our
Country: Australia	Age: 65+ years	Control condition if annicable:	G1 and G2 - greater knowledge of the broad	knowledge it is the first study to
Study design: qualitative	Range 65–81 years	NA	range of benefits	perspectives how older adults perceive resistance training and
Length of follow-up: NA	Retirement: NR	Data collection methods: focus groups	General health benefits	remain motivated
Aim: to investigate the	Sex:		Important benefits of weight training for	Data may not translate to all
knowledge older adults have in relation to the spectrum of	 G1: four males; two females 	Outcome measures: NA	nealth, mainly in relation to injury and injury rehabilitation rather than disease prevention	older individuals owing to the cohort from whom it was
benefits available through	G2: three males;	Response and/or attrition rate:		drawn. Those interviewed for
resistance training and whether	three females	NR	Raised energy levels, disability prevention and improved sleen	this study were or had been involved in or were interested
knowledge reflects current	three females	Data analysis: inductive process	<u>)</u>	in becoming involved in
evidence		-	Functional health	resistance training
To identify techniques utilised	Education: NR	Theoretical background: NR	Awareness that resistance training could	We did not collect level of
by individuals who have	Ethnicity: NR		improve functional ability (become stronger,	education data, which is
undertaken continued training			more flexible). Awareness of the rapidity of	suggested to be a significant
Document for the force	Other inclusion/exclusion criteria:		deterioration with age. Showing resistance to	motivator to participants and to
contact for those still involved:	به منامنات به منامنات ما		trie poteritial for riegative functional charige	rever of understanding in relation to benefits. These data
letters sent to G2 and G3	וון ופומנוטון נט ופאאומוורפ נומווווון.		Motivation to remain strong often for the	did not provide for any
participants	 G1 presently involved 		family	follow-up interviews. It is hard
!	 G2 previously involved 			to determine, therefore,
Funding: NR	 G3 contemplating 		Improved balance	whether or not a change in
- - -	involvement			attitude could have been
Quality: lower risk			G3 were less likely to mention the benefits of	sampled from this population
	Service setting: community		experience of training	Strengths/limitations identified
				by the reviewer: as above
			Ageing well and ageing better	
			Range of motion, body composition,	Evidence gaps/recommendations for future research: NR
			improvement in muscle mass	: : :
			I proportion that animal official of the	UK applicability: no reason to
			Understanding that ageing effects could be reversed	described here could not
				translate to similar
			Comparison between self (resisting ageing) and others (allowing ageing effects to take hold)	circumstances in the UK
			/m	

the state of the s	Mediods	Wental nealth	Understanding of the positive effects on mental health ('mind and body' rather than specific cognitive changes). Psychological henefit of increased self-confidence associated	with improved function received rare acknowledgement across groups	Body image	Improved body shape (e.g. 'spot reduction'), although not much discussion of body image	Social interactions	Interaction with individuals of a similar age more important than social well-being achieved (increased sense of security)	Motivational factors	Physical benefits	Mental benefits	Personal benefits	Programme structure	Donation of time to research	
	ropulation and setting														
11.000	study details														

Study details	Population and setting	Methods	Findings	Notes
Heuser (2007) ¹⁷²	Number of participants: 18 interviews	Intervention aims and content if applicable: NA	Main results relevant to research question (author analysis):	Strengths/limitations identified by author: female-only sample
Country: Australia Study design: qualitative;	Age: 64–88 years	Control condition if applicable:	Being introduced to bowls	Strengths/limitations identified by the reviewer: Only partially
ethnographic	Retirement: NR	NA	First exposure in multiple ways usually involving other people and/or life	relevant to our review question as the career perspective
Length of follow-up: 3.5 months	Sex: all female	Data collection methods:	circumstances. Besides husbands, other family members figured prominently in encouraging	accounts for involvement in other aspects of the sport such
Aim: to identify the objective	Education: NR	In depth interviews	bowls. Retirement provided free time to engage in this pursuit. The death of a loved	as coaching and making tea. This highlights that often,
career of women lawn bowlers and the subjective	Ethnicity: NR	Participant observation	one represented a personal loss that could be partially compensated through bowls. Physical	physical activity is not carried out within a vacuum but is
interpretations the women assign to this sport	Other inclusion/exclusion criteria: Active and retired bowls players	Outcome measures: NA	injuries and chronic medical conditions prompted some to opt for bowls. For most,	often accompanied by supporting, less physically active
Recruitment: NR	(involvement in playing bowls 2–40 years)	Response and/or attrition rate: NR	bowls extended an existing history of participation in sport. Began their career in	roles
			bowls through entanglements or relationships	Evidence gaps/recommendations
Funding: NR	Service setting: bowls club	Data analysis: analytic-induction	that engage an individual more deeply in a	for future research: future
Quality: lower risk	nocated in a working-dass neighbourhood of Perth,	ונילמע	וטופ מכנועונץ	closely examine the nature of
	Australia	Theoretical framework: career model (e.g. see Stebbins ²⁰⁴)	Getting hooked on bowls	women's and men's relationships on the green and
			Once introduced, hooked on bowls.	in the clubhouse, the similarities
			The sport itself, the physical activity associated	and differences in women's and
			with it, and/or the social life that resulted	men's career in bowls, the
			provided initial attraction. The sport itself interested some captivated by the challenge	extent to which men value the social ties created through this
			the strategy, wanting to improve and/or	sport, and the ways that men
			the competition and winning. Competing	manage their physical
			against own ability, women in the club, and	retirement from bowls
			hook, as bowls afforded an opportunity to be	UK applicability: based in
			outdoors and active. Attracted to the	Australia, but as bowls is played
			openness, warmth, and sisterly feelings	in the UK there is no reason to
			expressed by club members towards one another	suggest that the findings are not transferable to a UK setting

Notes					
Findings	Playing bowls	Deeper level of commitment as women chose to be involved in weekly club events, championships and/or pennants. Playing bowls could wax and wane depending on other situational contingencies	Great value placed on the social connections created. An apparent distinction existed between social bowlers and serious bowlers. Social play or temporary retirement only viable option given their chronic medical problems or the need to care for ailing family members or grandchildren	Retiring from bowls	Retirement from bowls represented a slow and gradual process as adjusting to physical impediments. Search for alternative ways to maintain ties to the sport
Methods					
Population and setting					
Study details					

Study details	Population and setting	Methods	Findings	Notes
Horne <i>et al.</i> (2010) ¹⁴³	Number of participants:	Intervention aims and content if applicable: NA	Main results relevant to research question (author analysis):	Strengths/limitations identified by author: the study utilised a
Country: UK Strucky design: ethnographic	 Focus groups, n=87 Interviews, n=40 	Control condition if applicable:	Advice and support	number of steps to ensure rigour in its design
Length of follow-up: NA	Age: 60–70 years	Data collection methods:	Physician advice and support	The cleaning of transcripts for accuracy, involving supervisors
Aim: to explore the influence	Mean:	interviews (40) and focus groups (15)	Physician advice and support a motivator for initiating exercise and physical activity (white	in the coding and analysis, and refining the interview guide to
of primary HCPs in increasing exercise and physical activity	 Focus groups, n = 66.1 years Interviews, n = 65 years 	Outcome measures: NA	and South Asian). Advice given in relation to weight reduction, cardiac conditions and mobility issues and not to improve or increase	capture emerging themes facilitated the saturation of
white and South Asian community dwellers	Retirement: NR	Response and/or attrition rate: NR	activity levels per se. Recommendation for exercise came as treatment, after illness again,	it needs to be acknowledged that the data were collected as
Recruitment: NR	Sex:	Data analysis: framework	rather than as a preventative measure	part of a PriD study exploring the attitudes and beliefs of 60-
Funding: University of	Focus Groups:	approach	Support from others	to 70-year-old white and South Asian adults to initiate and
Manchester School of Nursing, Midwifery and Social Work	• Male, $n = 30$ • Female $n = 57$	Theoretical framework: NR	Support from primary care often not in itself sufficient to motivate. Personal attributes and	adhere to exercise and physical activity. Therefore, this restricted
through their fellowship scheme			support from instructors and/or facilitators of exercise and others was a motivator to	the opportunity for further samplina limitina the potential
	Interviews:		continue. Lack of instructor support to teach	to explore in detail the
Quality: lower risk	• Male, $n = 16$		and lead through routines safely resulted in people terminating the activity	relationship between primary HCPs and voung older adults in
	• Female, $n=24$			this area as well as longer term
			Intensive and structured support needed to	follow-up
	Education:		ensure they were doing exercise activities correctly. Not necessarily trained instructors	Strenaths/limitations identified
			just someone to encourage and support	by the reviewer: provides
			3	insights into the perceived roles
			Preventative health promotion	ot health protessionals in encouraging physical activity
			No encouragement	from the point of view of a
				diverse group of service users
			Young older adults – no positive encouragement in primary care to help	Evidence gaps/recommendations
			maintain health and well-being. Practitioners	for future research: NR
			health problems were identified	

Study details	Population and setting Ethnicity: Focus groups: White, n = 58 South Asian, n = 29 Interviews: White, n = 23 South Asian, n = 17 Other inclusion/exclusion criteria:	Methods	Being 'listened to' and avoidance of ageist attitudes An important precursor to accept motivational advice was adequate medication control and a sense of being 'listened to'. Advice from the GP might be acted on if it came as a recommendation to prevent deterioration of health. Primary care practitioners might reinforce the notion that exercise was not appropriate in older age	Notes UK applicability: UK-based study. Attempts made to include a diverse population so applicability to these particular UK populations is high
	three subsets – active, less active, sedentary – as defined by government guidelines Service setting: community		Active, young older adults self-initiated a referral. Short-term nature of the prescription proved to be a barrier to continuing long-term. Thought required in planning for long-term motivation for adherence to exercise and physical activity once such schemes have come to an end Information needs How much exercise and physical activity? Lack of awareness of recommended activity levels Is it safe? Lack of clarity about how much exercise capable of doing with existing health conditions. This impeded progress of performing and or increasing exercise and physical activity. Forgetting to ask whether activity levels should or should not be increased	

Study details	Population and setting	Methods	Findings	Notes
Horne <i>et al.</i> (2012) ¹⁴⁴	Number of participants:	Intervention aims and content if applicable: NA	Main results relevant to research question (author analysis):	Strengths/limitations identified by author: this study recruited
Country: UK	• Focus groups, $n = 29$			older South Asians from an area
Study design: qualitative	• Interviews, $n=17$	Control condition if applicable: NA	Factors promoting initiation	where much health promotion work had been undertaken,
Lenath of follow-up: NA	Age: 60–70 years	Data collection methods: focus	Anticipated health benefits	which may have influenced their beliefs and health behaviour as
Aim: to identify the attitudes	Mean 65.6 years	groups	Potential for future well-being, anticipation of feeling better, and link with fitness.	a process of acculturalisation. Many had been in contact with
and beliefs associated with the	Retirement:	Interviews	Prevention of weakness and/or improving	a South Asian support worker
physical activity among	Sex:	Outcome measures: NA	strength in innover to improve modified. Enfect links made between benefits of physical activity, and maintaining independence.	of the benefits of activity and
Asians aged 60–70 years	Focus groups:	Response and/or attrition rate: NA	Social support	opportaintes to be active in their area. There may be different views, barriers and
Recruitment: NR	• Female. $n = 13$			motivators in older South Asians
Funding: The University of	• Male, $n = 16$	Data analysis: framework approach	General social support and encouragement key factors in motivating to initiate physical	who have not had such previous contact
Manchester School of Nursing, Midwifery and Social Work	Interviews:	Theoretical framework: NR	activity. From family, friends and peers, statutory and voluntary workers. For South	It is also important to
fellowship scheme	01-20-01-01-01-01-01-01-01-01-01-01-01-01-01		Asian women, confidence to initiate physical	acknowledge that there is
Onality: the reader is referred	• Male, $n=1$		activity actively facilitated by a South Asian Ageing Well worker also assisting those	heterogeneity within South Asian non Ilations However as
to associated publications for			experiencing language barriers. For Muslim	there is a lack of evidence in this
more detail	Education:		women, religious practices requiring sex/	area, the authors felt that it was
	Ethnicity:		gender segregation could influence initiation of physical activity. Sex/gender segregation	important to compare and contrast beliefs across groups.
			was possible in most areas, although facilities	rather than focusing on a single,
	All South Asian		offered varied	highly defined population. Thereby the study addressed an
	Focus groups:		Factors promoting adherence	area of public health that is
				largely unexplored
	 Indian, n = 7 Pakistan, n = 22 		Social Support	Strengths/limitations identified
			support appeared the strongest motivator to	by the reviewer, as above
			maintain physical activity. Not letting the group down was important. Being part	Evidence gaps/recommendations for future research: NR
			of a group was an enabler for getting through challenging elements of exercise in a	UK applicability: based in UK
			1	

Study details	Population and setting	Methods	Findings	Notes
Jancey <i>et al.</i> (2009) ¹⁷⁴	Number of participants: 16	Intervention aims and content if applicable: NA	Main results relevant to research question (author analysis):	Strengths/limitations identified by author: the findings of this
Country: Australia	Age: 65–74 years (no mean age given)	Control condition if applicable:	Beliefs about physical activity	study should be viewed in light of its limitations. The sample of
Study design: qualitative	Oly Handwari to d	NA.	4	adults aged 65–74 years was
Length of follow-up: NA	reurement. Nr Sex: 11 females; five males	Data collection methods: semistructured interviews	priysical activity should be carried out throughout life. Benefits of physical activity acknowledged, e.g. physical (keeping muscles	not large and their views may not represent the wider community. However, the
Aim: to identify issues and perceptions concerning physical activity in older adults	Education:	Outcome measures: NA	toned, cardio fitness, circulation, weight control) and well-being	perspectives expressed by this sample will certainly contribute to our knowledge of older
Recruitment: through the Positive Ageing Association	 Low SES, n=6 Mid SES, n=8 High SES, n=2 	Response and/or attrition rate: NR	Positive beliefs were built upon reflections of physical activity during early years	adults' understanding of physical activity
Funding: research grant from	Ethnicity: NR	Data analysis: qualitative content analysis	Barriers to physical activity	Strengths/limitations identified by the reviewer: as above
Foundation of Western Australia	Other inclusion/exclusion criteria: 'insufficiently active', defined as	Categorised data were organised around two major headings: (a) beliefs and	Lost flexibility, lack of balance and confidence, shortness of breath and poor body image	Some details not provided in reporting
Quality: brief details of recruitment strategy. No discussion of researcher	not achieving so minutes of moderate physical activity on at least five days per week,	perceptions of physical activity; and (b) life-course ageing and physical activity.	Inclement weather	Evidence gaps/recommendations for future research: NR
position or ethical issues	according to the National Physical Activity Guidelines	Theoretical framework: NR	Societal support for physical activity	UK applicability: no reason to believe that the concepts
	Service setting: community		Mixed views; some felt supported and encouraged, others unsupported, that society had 'written them off'. Reports of negative comments directed at participants attempting to exercise	described could not be transferred to a similar UK population
			Life-course ageing and physical activity	
			Positive recollections characterised by a gap in physical activity during working years, with re-emergence of physical activity later in life	

Study details	Population and setting	Methods	Findings	Notes
			Past experiences with physical activity	
			Mainly from years at school and the period that preceded commitments to partners and children. Broad range of activity types involved in including netball, tennis, squash, dancing, badminton, cricket, swimming, football and basketball. Desire to return to these activities; however, current situation and functional ability meant that perceived options were greatly reduced	
			Better opportunity for incidental physical activity when younger, such as cycling to work or to recreational facilities. Less complicated lifestyle and simpler infrastructure supported these activities	
			Ageing and physical activity	
			physical activity has changed over time along with reasons for physical activity. Injuries and diminishing functional ability. Desire to be more physically active limited by discomfort attributable to pain and recognition of reduced capacity in psychomotor skills, such as balance	
			Some acceptance of change, although limited function was frustrating	
			Desire to pursue new activities	
			Expressed desire to pursue new activities but each activity was accompanied by a limitation	
			Some identified activities were 'one off', such as white water rafting and horse riding. Others, such as ice-skating and dancing, were activities older adults would like to have initiated and maintained	

Study details	Population and setting	Methods	Findings	Notes
Juarbe <i>et al.</i> (2002) ¹⁶⁰	Number of participants: 143	Intervention aims and content if applicable: NA	Main results relevant to research question (author analysis):	Strengths/limitations identified by author: the results of this
Country: USA	Age: 40–79 years			study are limited by a sample
Study design: gualitative	(median age 55 years)	Control condition if applicable:	Perceived barriers	that includes a wide range of
مرمرح مرديون طمعتاه والمراجع	Retirement: NR		Time constraints and women's roles	discussed in the context of
Length of follow-up: NA		Data collection methods:		perceptions and differences
	Sex: all female	semistructured interviews	Continual and complex demands on time as a	between age groups. The
Aim: to describe the social and			result of roles as women such as informal	tendency noted for older
culture-specific perceived	Education: most were low	Outcome measures: NA	caregiving, occupational, spousal, and	women to describe more
activity among 143 Latina	س 	Response and/or attrition rate:	maternal roles. Informal caregiving responsibilities – caring for voung or older	personal hearth-heated barriers could be explained in the
women, aged 40–79 years	Ethnicity: all Latina		children, grandchildren, or an ill or disabled	context of ageing and declining
		Data analysis: content analysis	partner, or caring for other family members	health. Ageing women develop
Recruitment: through contacts	Other inclusion/exclusion criteria:			chronic illnesses and experience
in local community-based	ZZ	Theoretical framework: NR	Work both inside and outside the home.	physical and psychosocial
organisations, in senior			Multiple responsibilities resulted in fatigue,	implications that may be
residential housing and activity	Service setting: community		tiredness, and lack of motivation	perceived as barriers to physical
programmes, and through				activity. Many older women in
announcements in local			Commitment to community, civic, and	this sample had chronic
newspapers and senior			religious organisations	illnesses, and they were more
newsletters				likely to describe personal health
:			Personal health	barriers rather than time and
Funding: grant from the				role constraints or internal or
Resource Centres for Minority			Variety of chronic disabling such as arthritis,	external factors
coorsored by the National			בו במומנין איסטובוויז, כו ממכא ווין מופיז	Ganaralisability from this study
sponsored by the National Institute on Aging the National			Lack of understanding of the role of physical	may be limited and interpreted
Institute on Mursing Research			activity and medical conditions. Belief that	in the context of socioeconomic
and the Office of Research on			they should not for are not allowed to	ethnic and acculturation
Minority Health, grant P30			engage in regular physical activity owing to	characteristics
AG15272			their medical diagnosis. Turning points in	
			which their disability became their barrier to	Strengths/limitations identified
Quality: lower risk			staying physically active	by the reviewer:
				Evidence gaps/recommendations for future research: NR

olicatole short	2019			N of the last
study details	ropulation and setting	Mediods	rindings	Notes
			Internal factors	UK applicability: Latina
			Lack of determination and motivation	so generalisability of experiences
			flojera (sluggishness)	specifically related to Lauria culture is limited
			haraganeria (idleness)	
			pereza (laziness)	
			desidia (neglect)	
			Poor health, lack of energy, fatigue, lack of family and spousal support, and tiredness all factors that led to lack of motivation	
			External factors	
			Lack of transportation, cost, geographical distance to appropriate public or private fitness facilities, lack of community safety and weather	
			Perceived benefits	
			Mostly focused on how activity improves roles of Latina women in the context of the family. Majority (73%) physically inactive	
			Health promotion	
			Regular pattern of physical activity led to personal health promotion benefits. Sense of improved overall physical health. Management of disease and in illnesses prevention. Promoted mental health. Overall feelings of well-being and better quality of life, including improved patterns and quality of sleep.	

Notes	<u>ک</u> ۔ د	_					
Findings	Regular physical activity important for healthy ageing process, to look younger and strategies in managing arthritis, hypertension, and cholesterol. Pain was mentioned as a symptom that could be improved and managed with physical activity	Mental alertness, stress reduction, enhanced mental motivation, mood improvement, and mental disposition to engage in daily living or role related responsibilities	Improved roles	Staying physically active helped maintain or improve roles as mothers, spouses, or family members. Able to pass this health behaviour and 'legacy' to children. Occupational roles performed with much more agility and stamina. Improved quality of work and enhanced physical potential	Physical fitness	Improved physical fitness	Improved physical agility and weight management. Less mentioned benefits were physical agility, body strength, endurance, mobility, muscle toning, and stamina
Methods							
Population and setting							
Study details							

daiy-iviaipiiy alia iviaipiiy	Population and Secting Number of participants: NR	Methods Intervention aims and content	Findings Main results relevant to research question	Notes Strengths/limitations identified
(1992) ¹⁵³	Age: > 60 years	if applicable:	(author analysis):	by author: NR
Country: USA	Retirement: NR	Weight training: stretching exercises, hand weight	Negative beliefs about weight training	Strengths/limitations identified by the reviewer: insufficient
Study design: qualitative	Sex: all female	exercises and dumbbells. All 15–20 repetitions	Weight lifting is physically dangerous	detail on methods of how the data were collected. The owner
Length of follow-up: NA	Education: NR	Control condition if applicable:	Weight lifting will masculinise the female body	of the fitness centre carried out the study –perhaps the topic
Aim: to describe the implementation of a weight	Ethnicity: NR	NA	Weight lifting is a lower class activity	was a personal and professional concern rather than a broader
training programme for older women	Other inclusion/exclusion criteria:	Data collection methods: NR	Weight training characterised as 'unladylike'	research aim
Recruitment: NR	NR	Outcome measures: NA	Lifting weights makes you sweat excessively	Evidence gaps/recommendations for future research: NR
Funding: NR	Service setting: private fitness clinic (Wellness Centre)	Response and/or attrition rate: NR	Factors that helped overcome cultural obstacles	UK applicability: could apply to similar initiatives for older UK
Quality: no details of how data were collected or analysed		Data analysis: NR Theoretical framework: NR	Facilitators serendipitous such as the classes being temporarily held in a non-threatening environment (e.g. someone's home) Introduction to using weights by gradually incorporating very light weights into one segment of an aerobics class. Reassurances that no-one develops substantial musculature accidentally and many who try fail. Also that oil rather than sweat is seen on bodies on the television. Benefits of weight training repeatedly stressed backed up with research. Feeling physically better and believing that efforts might result in longer social independence. Fear of needing to go into a nursing home; lifting weights might postpone that prospect	Women

Study details	Population and setting	Methods	Findings	Notes
Kleiber (2009) ¹⁴⁶	Number of participants: 20	Intervention aims and content if applicable [®] NA	Main results relevant to research question (author analysis):	Strengths/limitations identified by author: the sample were well
Country: USA	Age: 57–78 years (mean 64.5 years)	Control condition if applicable:	Constraints	educated and advantaged compared with the general
Study design: qualitative	often	NA AN	coioceta soilo: a oci + ci oci caioceta	population. However, they still
Length of follow-up: NA	retirement, all retired, 6 months to 12 years (mean 3.9 years)	Data collection methods: in	i. Priysical liftilitations (including staffillia, disability/injuny/surgery, illness and pain, excess weight and bearing impairment).	laced a number of constraints Stranaths/limitations identified
Aim: to consider adaptive	Sex: 10 males; 10 females	Outcome measures: to tell	2. Caraging responsibilities (for parents, concises and grand-hidran):	by the reviewer: as above
constraints that limit leisure in	Education: all had at least a	'story of retirement'		Evidence gaps/recommendations
late life	bachelor degree (11 were retired from a university setting)	Response and/or attrition rate:	 Financial Intrapersonal (confusion/indecision anxiety 	for future research: probe meanings of constraints
Recruitment: through a notice in the LIR monthly news letter	Ethnicity: all Caucasian	none reported		themselves more deeply
Funding: NR	Other inclusion/exclusion criteria:	Data analysis: Grounded Theory		UK applicability: US-based study. However, some of the
Ouality: low/er risk	none reported	Theoretical framework: the		concepts discussed here could
	Service setting: members of a LIR chapter in a mid-sized south-eastern US city		rnysical ilmitations, particularly those related to disability, injury and pain, accounted for the greatest number of constraints	
			Behavioural responses to constraint	
			 Reducing and eliminating Persistence with commitment Commitment Commitment Commitment Commitment Commitment Commitment Commitment Commitment Commitment 	
			5. Exploration and self-discovery	
			Further emotional reactions	
			Frustration	
			Gratitude – 'Lucky to be alive'	

Study details	Population and setting	Methods	Findings	Notes
Kluge (2002) ¹⁶¹	Number of participants: 15	Intervention aims and content if applicable: NA	Main results relevant to research question (author analysis):	Strengths/limitations identified by author: homogenous sample
Country: USA	Age: >65 years	Control condition if annicable:	External influences on a physically active	Stranaths/limitations identified
Study design: Qualitative	Range 68–87 years:	NA NA	lifestyle	by the reviewer: as above
Length of follow-up:	68–71 years, n = 776–79 years, n = 4	Data collection methods: semistructured interviews	Surroundings; financial resources, family, sex/gender, other's judgements, role models	Evidence gaps/recommendations for future research: different SES
Aim: to examine women's	• 80+ years, $n=4$	AIA	as the second and a second sec	and ethnic populations of
priyster activity patterns, explanations of those patterns, and the ebb and flow of	All born before 1933	Outcome measures. IVA Response and/or attrition rate:	Early experiences had a particular impaction lifetime physical activity. Skills acquired, support received and attitude formed serve as	Wolliell How do histori-social events
physical activity over the life course	Retirement: NR, but probably all retired (age range)	none reported	a foundation	impact on women's physical activity?
	ירנו כמ (מפֿר ימוֹפֿר/	Data analysis: transcendental-	Assuming multiple roles during the life	
Recruitment: advert in newspaper; response to	Sex: all female	phenomenological reduction ²⁰⁰	course	How is physical activity influenced by innate ability?
referrals from family and friends; 'snowballing' from	Education: diverse range	Theoretical framework: continuity theory; feminist	Social prescriptions of roles of wife and mother at ages 19–23 years. Other's interests	Balancing point for women
existing participants	(IIO Otilei detalis)	theory	prioritised. Physically active through families;	between care and self-care
Funding: NR	Ethnicity: Caucasian		however, missed 'real physical activity'. Caring for ailing spouses and other family members	physical activity for women who
Onality: lower risk	Other inclusion/exclusion criteria:		and friends later in life. Being physically active	do not marry or have children
	all physically active all their lives		central to livelihood and well-being, and part	Rural vs. urban environments
	Service setting: community		of independence	Role of optimism
			Physical challenges to a physically active lifestyle	Playfulness and efficacy
			A number of chronic conditions resulted in 'holding on' to some senerte of life and	Role of competition
			'letting go' of others (roles, people, activities, occupations, objects). Likely not able to maintain current activities at the same rate or	UK applicability: US-based study – no reason to suggest that the concepts described here cannot
			duration. Resilient, compensating for injuries or finding alternatives as physical activity was part of the essence of life	be transferred to UK women who have been physically active all their lives

and stamina) and intangible rewards (confidence in themselves and their bodies; sense of 'joy' and 'fun' in movement, a sense of wholeness)

Tangible (e.g. weight control; physical appearance; avoiding health problems; improved function which leads to strength

Notes					
Findings	Values and beliefs about a physically active lifestyle	Strong orientation to activity is a value shared by the participants. Seen to improve productivity – being able to do things for self and others	Being planful about being physically active	Physically active self as integral to identity. Planning carried out to stay committed to physical activity. Early experiences often undirected and spontaneous. As adolescents more selective about activities and companions. As young adults go with social norms, compromising and adapting to role expectations. Organised to integrate physical activity into working and caring lives. Post child care and paid employment gave more discretionary time. Planful included considering what activities, when to carry them out, with whom and for how long. Realisation of ageing and mortality — a sense of urgency. Planfulness about physical activity was health related and had a sense of purpose. Focus less on social identity and more on self-meanings and perceptions of needs	Rewards of a physically active litestyle
Methods					
Population and setting					
ils					
udy details					

Methods Findings Notes	Composite textural description	Deep sense of purpose fuels participation as well as realisation of its relationship with functional independence. Mental and psychological benefits, increased energy, a clear head and ability to cope. Continued significance of physical activity for rest of life	Composite structural description	physical activity lifestyles negotiated by accessing opportunities and overcoming constraints. Supported involvement in physical activity as children. Child-rearing years – squeeze physical activity into the day and organised family activities. Late adulthood – more freedom but good health necessary to maintain physical activity	The essence of a physically active lifestyle	Women > 65 years of age who have always been active -getting and keeping moving. Physical activity valued now as much or more than before as a result of realisation of relationship with QoL in later years. Being physically active improves physically ability, mentally alertness and emotional health. Foundation of lives as physically active rests on their early positive experiences and persistence through life course. Experience of joy of movement early on, developed physical abilities and desensitized to risk. Gender socialisation and ageist attitudes provide challenges to continuation. Concept of some form of physical activity into lives until lifestyle choice and part of nature, life breathing. Being physically active as an attitude. Intrinsic motivation, process goals and the ability to resist criticism and negotiate obstacles help
Study details Population and setting						

			:: 1	
Study details	Population and setting	Methods	Findings	Notes
Langley and Knight (1999) ¹⁵⁵	Number of participants: 1 (Art) and interviews with Art's tennis	Intervention aims and content if applicable: NA	Main results relevant to research question (author analysis):	Strengths/limitations identified by author: continuity theory and
Country: USA	partner to triangulate data	Control condition if applicable:	Growing up in Findlay	narrative inquiry have assisted in interpreting events for this
Study design: qualitative	Age: 68 years	NA		participant
\\\\\\\\\\\\\\\\\\\\\\\\\\\\\\\\\\\\\\		1 + C C C C C C C C C C C C C C C C C C	Art described himself as being competitive	(i):+ 0 0 0: 1 0 0: 1 0 0 0 0 0 0 0 0 0 0 0 0
Length of Tollow-up. NA	Ketirement: retired university professor	Data collection methods. narrative Inquiry	from the beginning, tearning early on that he could do better than most at football and	strengths/infinations identified by the reviewer: as above
Aim: to contextualise the			baseball. After school and at weekends Art	
meaning and evolution of	Sex: male	Timeline and interviews (x4)	was invited to play at the other ('better') side	Evidence gaps/recommendations
among the aged	Education: higher than average	Participant observation while	bad material things but could not beat him	consider broader changing
		playing tennis with the		social and cultural influences
Recruitment: key informant	Ethnicity: white?	participant	Baseball and softball became central	
Funding: NR	Other inclusion/exclusion criteria:	Outcome measures: NA	preoccupations for Art over three decades. His two closest and longest friendships began	UK applicability: US-based study but concepts of sport
1	none reported		on the playing fields. Being a member of a	involvement through the
Quality: no discussion of		Response and/or attrition rate:	successful team was a pre-occupation.	lifespan are transferable to
researcher position or ethical	Setting: community	NA	Art attributed his participation to the	similar UK settings
issues		2 3 10 0 0 11 + 1 20 0 C+ 1 1 1 1 1 1 1 1 C C	encouragement of his mother, who wanted	
		Data alialysis, trieffiatic coulling	Art to build fillisell up following fils early	
		Theoretical perspective:	IIII IESS	
		continuity theory of	Sport involvement as a central	
		ageing ^{207,208}	preoccupation	
			Art plaved in the Navy ship's baseball team	
			when on leave. He went to college and swam	
			in the team there playing semiprofessional	
			baseball in the summer. Friends with company	
			leaders who were sponsoring the games. He	
			soon found himself player and manager with	
			important softball team. Saw links between	
			hard work, competence and being admired	
			and respected. He valued being a manager	
			Which developed his Organisational and leadership skills	

Notes						
Findings	Taking stock	Art graduated with a teaching degree and was briefly employed as a science teacher. A chance meeting at a game provided an opportunity to join a swimming team as coach	Balancing academics and sport involvement	Sport took precedence when carrying out a master's degree. He ran a swimming programme for public schools and became coach for a swim association age-group team. He met his future wife in a teacher's bowling league and began to play more bowling. He became a 9-year member of the most successful soft-ball team in the area. He accounted his success on 'being around good people'.	Moving up	Art accepted an assistant principalship then became principal of a junior high school. He was successful, but a teacher's strike in Florida created stress. He felt deflated that the school was deteriorating and resigned. By this time he had 2 children and took a chance on this move. His athleticism was waning as he entered his
Methods						
Population and setting						
Study details						

Study details	Population and setting	Methods	Findings	Notes
			Successful employment	
			Art's dissertation was ground-breaking and he accepted a position at Coastal State University. He started to become involved in tennis and was competing in the finals	
			Sport involvement after retirement	
			Art attributed involvement with success – to continue with sport one had to be reasonably successful and work at it. Sport involvement requires continual adaptation to changes induced by the ageing process. Art accepts that he can no longer play at 'the level I'd like to play' and has instead chosen a game where he can continue to be successful. Art recognises the importance of taking care of his body now more than when he was younger	
			His present involvement is based on:	
			his capability to be successfulthe friendships he has developed	
			When asked how he would react if a tennis injury forced him to stop playing he replied:	
			I would probably walk with Barbara every day, I'd ride my bike. Weight lift I'm competitive!	

Study details	Population and setting	Methods	Findings	Notes
Lavisso Mourey et al. (2001) ¹⁶²	Number of participants: 38	Intervention aims and content if applicable: NA	Main results relevant to research question (author analysis):	Strengths/limitations identified by author: Discussions were
Country: USA	Age: ≥65 years	Control condition if anniverse	What do voil concider as everyise?	useful in identifying differences
Study design: qualitative	Retirement: NR	NA	Wildt up you tollsluer as exercise?	aniong participants according to physical capabilities
I enath of follow-up: NA	Sex: NB	Data collection methods: focus	Less capable group	The total sample size was
		groups (x5)	Maintaining basic abilities	relatively limited. Although
Aim: to identify culturally determined attitudes that could	Education: NR	Outcome measures: NA	Movement	participants were recruited from a variety of settings within the
be useful in designing an	Ethnicity: all African American	Response and/or attrition rate:	Household chores	community, the participants
	Other inclusion/exclusion criteria:	NR NR		elderly urban residents
Recruitment: from a range of sites including a senior centre.	Service setting: West Philadelphia	Data analysis: thematic analysis	Activity producing fatigue	generally. In addition, the results cannot be generalised to
nursing home, social group, day programme, and a church	urban community	Theoretical backaround: NR	Going upstairs	non-urban settings
Funding: National Institutes of			More physically capable group	Strengths/limitations identified by the reviewer: as above
Health Grant R01-AG-			Calisthenics, biking, using the treadmill,	
16333-02			dancing, and running	Evidence gaps/recommendations for future research: evaluate
Quality: no discussion of			Activities of daily living not considered as	whether or not the findings in
researcher position. Ethical			exercise	this report are replicated. The
issues and data analysis nartially addressed			Exercise should:	validity of the results of this study can be assessed ultimately
				by the effectiveness of
			Push the limits	interventions designed to
			leon e avel	incorporate these findings
				Studies are needed in older
			Be strenuous	African Americans to determine
				factors that affect the frequency
			Rarely exercised, although reported having good intentions	of exercise participation as well
				exercise over a long period of
				time. This is particularly true for elderly persons who often
				experience setbacks, such as
				acute illness, hospitalisation,
				בוומואפט ווו פסכומו אואסטור, פור.

Study details	Population and setting	Methods	Findings	Notes
			What makes exercise difficult for you?	UK applicability: no reason to
			Internal factors	concepts described here could
			Pain	not be transferred to similar populations in the UK,
			Having to use wheelchairs and walkers limited their ability to participate in most forms of exercise	differences in geography and perhaps environmental differences between this setting
			Concerns:	and those typical of the UK
			Overexertion	
			Falls	
			All participants favoured group exercise	
			Sweating was not considered embarrassing, but was viewed as an obvious consequence	
			External factors	
			Time was not significant for older participants	
			Conflicts in scheduling of exercise sessions	
			Environmental obstacles/safety – one participant had a son who was robbed and killed	
			Drive by shootings, squatters	
			Groups of younger people were often regarded as intimidating	
			Children on bicycles	
			Broken steps/paving	

Study details	Population and setting	Methods	Findings	Notes
			How can exercise be helpful to you?	
			Independence	
			Those who were less physically capable and who no longer could perform light household tasks without fatigue sensed a loss of personal autonomy	
			Balance – bending over often caused a loss of balance, and failing to lift feet high enough when walking caused tripping	
			Many participants expressed interest in exercise if it would help to overcome problems with balance	
			General well-being	
			Connection between the effects of exercise and general well-being	
			Enjoyment	
			Weight Loss and Cardiovascular Strength. Easier to notice or appreciate increased leg strength than increased cardiac fitness	

Study details	Population and setting	Methods	Findings	Notes
			What kinds of exercise would you like to do?	
			Group exercise (increased motivation and social contact)	
			Music and dancing (music makes activities easier; dancing is enjoyable)	
			Tai chi and yoga: several persons said they might like to try tai chi	
			Walking – popular but concerns for safety	
			Weights – little enthusiasm. Many had preconceived notions of heavy gym weights	
			Climbing steps was frequently among those more physically capable	
			For less physically capable groups, improved stair climbing was not viewed as exercise so much as a goal	

Study details	Population and setting	Methods	Findings	Notes
Leichty and Yarnal (2010) ¹⁵⁷	Number of participants: 13	Intervention aims and content if applicable: NA	Main results relevant to research question (author analysis):	Strengths/limitations identified by author: provide a unique
Country: USA	Age: 60–70 years	Control condition if applicable:	Physical activity-related leisure activities	perspective of leisure constraints for older 'everyday' women
Study design: qualitative	Actual range 60–69 years	NA AN	(n=10):	Strengths/limitations identified
Length of follow-up:	Mean age 62.4 years	Data collection methods: interviews	Walking, canoeing	by the reviewer: highlights the reasons behind shifts in physical
Aim: to explore the role of	Retirement:	ور ارمو و ارمو الم ويدر	Gardening, hiking, tai chi	activity participation with age in
body image in older womens leisure	• Retired, $n=8$	(n = 4 at each) or follow-up	Ice/roller skating	Worneri
Recruitment: through third	 Part-time employed, n = 1 Full-time employed, n = 4 	telephone interview ($n = 5$)	Basketball, kayaking, biking, gardening	Evidence gaps/recommendations for future research: to
parties known to the		Outcome measures: NA		determine the extent of
researchers, fliers at the senior centre and snowball sampling	Sex: all female	Response and/or attrition rate:	Exercise	generational differences compared with age-related
	Education.	five participants were unable to	Yoga, shopping	differences in body image. Also
Funding: Women's Health		attend FGs owing to work-		to assess cognitive adjustments
Initiative of the National	• High school, $n=5$	related time constraints, care-	Golf, bowling	and their relationship with
ווזוותופא סו שפשונו	 Undergraduate degree, n = 4 Masters degree n = 1 	givirig responsibilities, or being 'too shy'	Swimming	COLISITATILIS
Quality: lower risk	PhD n = 3		n	To address life factors that
		Data analysis: constant	Dog walking	influence relationship between
	Ethnicity: all Caucasian	comparison	ر. دن در	body image and leisure, for
	`	, con	rap dancing	example social position
	Two women were born outside	Open coding to provide framework for follow-up data	Wide range of body image experiences,	Continuation of study of
	the 03A (Mildule Edst alld Europe)		ranging from positive to declining owing to	constraints in everyday life for
		Axial codirig	age-related priysical crianges, body image could improve with age, despite moving	men as well as women
	Other inclusion/exclusion criteria:	Theoretical framework: body	further from the 'ideal'. More accepting of	How these findings can be
		image and ageing	the body and less concerned with	applied in younger populations
	Setting: Mid-Atlantic US city	Body image as a leisure	appearance, more with nealth and physical ability	to design interventions
		constraint		UK applicability: US study but
		Older women's leisure	Body image and reduced/modified leisure participation	no reason to believe that the concepts of adjustment with
			21 0 0 0 0 0 0 0 0 0 0 0 0 0 0 0 0 0 0 0	age cannot be applied to
			body inage resuming in sen-consciousness while participating in some forms of physical	wornen or similar age and background in the UK
			activity a potential constraint for future	
			participation, as was lociturying the sell as 'larger'	
			0	

opulation and setting Methods Findings Notes	
pulation and s	
tudy details	

Appearance-based

Women's concern over appearance ranged from no concern to always having had a poor perception. This could affect choice of leisure activities. Appearance of older skin could dissuade from wearing a swimsuit. Reduced participation in this context could be based on 'people present in that setting'

Ability-based

Reduced participation for some based on concerns about physical ability or the level of competitiveness associated with the activity that invoked fear and embarrassment or lack of confidence in abilities. Competition could also be enjoyable, although only where the level of ability was similar. Appearance less important with age and body image was associated more with health and ability. physical activity that posed a risk to health and function were reduced

Body image and increased participation

Belief that a positive or improving body image was attributable to increased participation in certain activities

Ability-related

Health was more likely to be a concern with age than when younger, when appearance was prioritised. Feeling good and easing aches and pains was another stated reason for participation. The relationship between physical activity and body image was described as circular, so that identifying as a 'physically active person' who is 'in shape and active' in turn facilitated participation through feeling comfortable with the body and confident about ability

Study details	Population and setting	Methods	Findings	Notes
			Appearance related	
			Acceptance of body image with age which facilitated participation. Improving body image with age allowed new activities to be tried	
Liechty <i>et al.</i> (2012) ¹⁴⁵ Country: USA	Number of participants: 13 Age: 60–70 years (range	Intervention aims and content if applicable: NA	Main results relevant to research question (author analysis):	Strengths/limitations identified by author: although the findings do not provide generalisable
Study design: qualitative	00–09 yeals, mean 02.4 yeals)	Collico collation il applicable. NA	Nature of newly anopted leisure activities	data regarding the prevalence of innovation, for many in this
Length of follow-up: NA	Retirement: Retired (range 3 months	Data collection methods:	Several different areas including physical activity, creative arts, volunteer work, intellectual laicure and excial activities. Nawly	sample, innovation was not only happenstance or experienced by brave few, but a decire or coal
Aim: to explore innovation theory among retirement-age	to 15 years), $n = 8$ • Part-time work, $n = 1$	Phase 1: individual interviews	adopted leisure activity allowed affirmation of self-identity and exploration of new and	that was actively sought out
women	• Full-time work, $n=4$	Phase 2: follow-up focus groups (or follow-up telephone	exciting opportunities. Areas of interest continued for some, but activities were	Participants in the current study were all Caucasian and most
Recruitment: through third parties known to the	Sex: all female	interview if not available)	added. Innovation meaningful as distinct from previous activities. Could relate to activities	had relatively high income levels
researchers $(n = 6)$, fliers at the local senior centre $(n = 1)$,	Education:	Outcome measures: NA	that were not as available to females during younger years. Fewer innovation activities	Similarly, the current sample was all women
snowball sampling ($n = 6$) Funding: NR	 HSD or HSD+, n=5 BS, n=4 MS, n=1 	Response and/or attrition rate: NA	owing to time obligations. Health conditions, work or family responsibilities could influence opportunities for innovation	Strengths/limitations identified by the reviewer:
Ouality: lower risk	• PhD, <i>n</i> =3	Data analysis: constant comparison method; open	Triggers or facilitators of newly adopted	Aims of the study not focused
	Ethnicity: all Caucasian	coding from first phase provided framework for coding	leisure activities	on physical activity. However, participants offered views
		second phase	External (e.g. increased time or income, additional opportunities for women), or	relevant to our study
		Theoretical framework: innovation theory (see, for example, Nimrod ²¹¹)	internal factors (e.g. attitudinal changes). Catalysts for innovation positively influenced by ageing (e.g. not previously available owing to time or financial constraints). Sense of	Evidence gaps/recommendations for future research: This study corroborates the need for 'a new research agenda' which
			freedom from societal or domestic pressures. This also allowed enjoyment in a more relaxed or impulsive way. Addition of an activity could	acknowledges older adults who see ageing as a positive experience filled with
			be triggered by a purposive life change or intentional pursuit of self-identity, a modification in health status or consciousness about health	opportunity and which explores the value of leisure innovation

Study details	Population and setting	Methods	Findings	Notes
	Other inclusion/exclusion criteria: Inclusion – recently retired Setting: community, in or near mid-Atlantic city, USA		Outcomes of adopting new leisure activities Almost exclusive positive outcomes related to participation in newly adopted leisure activities. Increased feelings of joy, self-confidence, empowerment and independence Feeling more independent and more self-confident, or increased social connection with both family and friends. Innovation seemed to foster more innovation by reinforcing the participant's ability and desire to do so	Future research should explore the meaning, triggers and outcomes of innovation for diverse populations. Because research has suggested that starting new activities is more common among women than among men, further research should explore the sex/gender differences in experiences of and motivation towards leisure innovation. Furthermore, future research among a variety of populations would shed light on the sociological factors that influence innovation
				The findings suggest that existing theories of ageing should not be viewed in isolation. Each of the existing theories has strengths and provides insight into some aspects of the ageing process. To construct a more complete picture of leisure and ageing, however, researchers must consider all possible experiences. Future researchers should consider a more integrated approach to the study of leisure and ageing that takes into account the explanatory power of each theory. UK applicability: based in USA. However, there is no reason to believe that innovation theory would not be transferable to retirement age women in the UK

Notes	Strengths/limitations identified by author: strengths – support several theories of ageing (continuity, selective optimisation, etc.) Strengths/limitations identified by the reviewer: as above Evidence gaps/recommendations for future research: this study highlighted the need for leisure researchers to continue contributing to the development of theories of ageing UK applicability: although based in Canada, many of the concepts raised here are transferable to similar UK settings
Findings	Main results relevant to research question (author analysis): The work/leisure interplay: 'to me, leisure is anything outside of your work' Definition and experience of leisure heavily connected to attitudes towards work. Leisure was anything that was not work Importance of choice in defining work and leisure. Perceptions of leisure during retirement increased feelings of flexibility and freedom. Same activities done while working were leisure when done outside paid work. Connection between leisure and work for retirement. A period of adjustment, but also an opportunity. Returning to activities done in their youth. Heavily involved in leisure activities was common and desirable. Retirement as a new life stage rather than as a time to rest Giving something back: I think we've got something to pass on' Leisure as an opportunity to use skills and knowledge gained during working years in order to benefit family members or the community at large. Unique skills and experience allowed them to 'give back' as a result of age and work prior to retirement Making leisure choices for the benefit of family members or to maintain familial relationships
Methods	Intervention aims and content if applicable: NA Control condition if applicable: NA Data collection methods: interviews and follow-up focus groups (3) Outcome measures: NA Response and/or attrition rate: NR Data analysis: constant comparison method Theoretical framework: ageing theories
Population and setting	Number of participants: 15 Age: 60–70 years (mean age 65 years) Retirement: range of retirement stages from working (n = 6), through part-time transition (n = 3), to retired (n = 6) Sex: all male Education: from grade 10 to doctoral degrees Ethnicity: all Caucasian Other inclusion/exclusion criteria: none reported Service setting: community, Southern Saskatchewan
Study details	Liechty and Genoe (2013) ¹⁵⁰ Country: Canada Study design: qualitative Length of follow-up: NA Aim: to understand Canadian men's perceptions and experiences of leisure and ageing Recruitment: fliers posted in recreation and senior centres, third parties known to the participant and the researcher, and through snowball sampling Funding: NR Quality: lower risk

Notes																	
No	ne, leisure has to oody expandingʻ	ed outcome related s. Intentionally that would improve	n mental ore aware of the of their leisure	iple benefits	nmunity and life	ovided balance in	r aspects ot work. nallenge they	men who were	r work challenging.	by the individual	nt simply be to relax	activities had value	t they sometimes	nysical activities) out	vities they 'should'	the ones they felt	
Findings	Leisure's purpose: 'For me, leisure has to be mind expanding or body expanding'	Leisure activities as intended outcome related to improving personal lives. Intentionally choosing leisure activities that would improve	physical health or maintain mental functioning. With age, more aware of the purpose or intentionality of their leisure choices	Purpose as providing multiple benefits	including status in the community and life	balance. Purpose often provided balance in	terms of compensation for aspects of work. Activities chosen for the challenge they	presented; particularly for men who were	retired or did not find their work challenging.	Purpose of leisure defined by the individual	and that the purpose might simply be to relax	and enjoy oneself. Certain activities had value	judgments associated, that they sometimes	chose activities (such as physical activities) out	of 'guilt' and that the acti	be doing were not always the ones they felt	met their needs
Methods																	
Population and setting																	
Study details																	

Notes													
Findings	Constraints as a reflection of priorities: 'If I want to do something, I'll do it'	Structural constraints such as time, cost, and weather. Physical limitations forced some to modify participation in physically demanding activities. Rejection of finite barriers, described	as 'excuses' for not participating in activities that they felt pressure to do (generally physical or social activities), but were not motivated to do	Age not viewed as a barrier to trying new	activities. Confidence in learning to use new technology such as online communication and	education. Many instances of constraint penotiation through modifying the activity or	changing perspectives to the desired activities.	strategies to negotiate infalicial barriers such as travelling at certain times of the year.	Overall few constraints which could not be	negotiated in relation to desired activities.	Perceived lack of constraints related to attitudes about leisure: if a constraint was	related to a less-prioritised activity, it was of	little concern
Methods													
Population and setting													
Study details													

Study details	Population and setting	Methods	Findings	Notes
Moore <i>et al.</i> (2011) ¹³⁹	Number of participants: 38 exercise professionals	Intervention aims and content if applicable:	Main results relevant to research question (author analysis):	Strengths/limitations identified by author: although strengths of the present study include a high
Study design: qualitative	Age: NA	NERS trial	Individual differences in needs and responses to NERS	response rate, with views of professionals in all areas
- = =	Retirement: NA	Professionals' roles included	-	delivering the scheme during
Length of follow-up: 6–12 months	Sex: NA	delivering the service to patients, including one-to-one	Distinction between participants who had been advised to take part by their HP and	the trial represented, the position of both the researcher and
		consultations and exercise	those who sought help from their HP. Self-	participants need to be
Aim: to explore exercise professionals' experiences of	Education: NA	collection of data for	determination regarded as stronger link with adherence. HP advice mav be taken more	considered. As typical of evaluative research, the
engaging diverse clinical	Ethnicity: NA	monitoring and evaluation	seriously and motivate clients to attend	interaction between an
populations in an ERS, and emergence of local practices to	Other inclusion/exclusion criteria:	purposes	Dropout – high levels associated with failure	evaluator, illiked to a trial of a scheme whose future hinged
support uptake and adherence	NR	Control condition if applicable:	to identify motivated patients. May be better	on positive findings, and
	Service setting: 12 local health		being considered. Need to ensure patients	depend on its continuation, may
Recruitment: through	board areas in Wales, UK	Data collection methods:	understand the scheme	have produced an understanding
participation in the NERS trial		telephone interviews		which portrayed the scheme in
Funding: NR		Outcome measures: NA	Demographic patterning in responses to NERS	an excessively positive light
)				Strengths/limitations identified by
Quality: lower risk		Response and/or attrition rate:	Engaging mental health patients in the	the reviewer: the study is one of
		Two professionals did not take	scheme often challenging. Younger patients	a small number that explores the
		up the invitation to participate	assimilated less well into patient-only classes –	views of people delivering
			less benefit from social aspect	physical activity sessions for older
		Data analysis: thematic		people
		approacn	Perceived socioeconomic variations – patients is more dentifical arrangements	
		Theoretical framework: NR	for the service	for future research: the
				consistency of the trends
			Engaging clients more difficult in deprived	perceived by professionals with
			areas (attributed to perceived lower tendency	findings from quantitative
			for poorer patients to place value on	analysis of adherence and the
			maintaining health, or a lack of buy in among	extent to which psychosocial
			GPs in more deprived areas)	change processes were triggered
			NERS charged £1, although patients were	perspectives of patients on the
			often not aware of discounts	issues described
			Long-term maintenance of attendance after expiry of the discount proved challenging	UK applicability: based in the UK

Study details	Population and setting	Methods	Findings	
			Facilitating uptake, adherence and long-term behavioural change	
			NERS provoked anxiety; having confidence undermined by presence of fitter exercisers	
			Fears about assimilating into unfamiliar social environment. Fears of being expected to do exercises they weren't able to do	
			Development of strategies to overcome anxieties was seen as central to facilitating scheme uptake and adherence	
			Initial consultations were opportunity to reassure patients that professionals would be point of contact, etc.	
			Supporting confidence and motivation through education and interpersonal support	
			Patients lacking knowledge of how to exercise safely, given their medical conditions. Education crucial becoming independent exercisers. Need for education inseparable from need to provide interpersonal support	
			Instructional aspects became secondary to interpersonal support roles, given the vulnerabilities of the client group. Mental Herica this calculated as facing particular difficultions of the construction of	
			difficultes, nowever, some described particular successes engaging mental health patients. Additional barriers had been addressed through provision of additional	
			interpersonal support or actively fostering interactions with other patients. Perceived for further training in beloing people	
			with mental health peoples with mental health peoples with mental health problems. Discomfort with	
			the notion of becoming counsellors to patients (minority)	

Study details	Population and setting	Methods	Findings	Notes
			Widespread tendencies for allowing some patients to continue attending classes after they had been officially exited	
			Modifying the exercise environment to minimise anxieties throughout the programme	
			Need to structure classes in a manner which made patients feel at ease (e.g. arranging sessions during quiet times to reduce the number of mainstream exercisers in the gym)	
			Fully exclusive model (separate gyms for referred patients, or the main gym closed to the public during NERS sessions) regarded as highly beneficial in promoting programme adherence. However, this could result in patients feeling intimidated by mainstream environments after the programme had completed	
			Fostering social networks supportive of long-term change	
			Role of patients in supporting each other:	
			Empathy between patients and realistic role models. This could be allowed to evolve or positively encouraged by the trainer	
			Patients often continued to exercise with friends they had made after completing the scheme. However, loss of social aspect was a factor in non-maintenance following the scheme. Efforts to foster emergence of social networks which lasted beyond the programme ware seen by some as crucial	
			איכור של היינור אינור של היינור של ה	

Study details	Population and setting	Methods	Findings	Notes
Nadasen (2007) ¹⁸²	Number of participants: 30	Intervention aims and content if applicable: line dancing	Main results relevant to research question	Strengths/limitations identified by author: none reported
Country: South Africa	Age: > 60 years (range	classes (2.5 hours in duration).	Internal retion to and source for line	Ctronathe/limitations ideatified
Study design: qualitative	80–82 years, mean 09.0 years, Retirement: two women were	others in the evenings	dancing	strengths in the study's strength is the focus on how
Length of follow-up: 12 months	employed part time, the rest	Some male partners also	Some previously belonged to social or church	line dancing affects women in terms of physical and
			Two involved in ballroom dancing. Some	psychological benefits
Aim: to investigate the perceived benefits of line	Sex: all women interviewees	Control condition if applicable:	introduced through newspaper ads, others invited by friends. A large number saw a	Evidence gans/recommendations
dancing for a group of women	Education: NR	Data collection methods:	demonstration at the local shopping centre/	for future research: NR
	Ethnicity:			UK applicability: although this
Recruitment: through contact with instructor and attendance	• White, $n = 15$	Participant observation	The attraction of line dancing	study is based in South Africa, line dancing classes take place
at three classes	• Black, $n = 10$ • Indian $n = 5$	25 individual interviews	Variety of reasons:	in the UK. Therefore, some of
Funding: NR	• African, $n=0$	One focus group, $n = 5$	The music was lively and modern	women of this age, such as the
Quality: lower risk	Other inclusion/exclusion criteria:	Outcome measures:	No partners required (main reason)	benefits are transferable
	Line dancing for at least 2 years:	Attraction to line dancing	Freedom dancing without a partner (e.g. if husband cannot dance)	
	• 4–6 years, $n=19$	Other activities		
	• 7–8 years, $n=8$ • 10 years $n=3$	Impact of activities	Health status	
	(Mean 6 years)	Response and/or attrition rate:	Some could not distinguish clearly between present health and that before taking up line	
	Service setting: three locations in	Data analysis: Grounded Theory	dancing, nowever, one perceived that she with and slowing down as she expected to	
	Cape Town, South Africa	Theoretical framework: NR	will age Perceived benefits	
			Initially did not join for 'exercise' – fun and enjoyment attached was the main motivator. Some with chronic health problems	
			acknowledged that line dancing neiped them cope	

Notes								
Findings	Physical benefits	One advised by medical personnel at osteoporosis clinic to dance. Two felt dancing helped control their diabetes. Another had back problems and is encouraged to dance	Dancing described as hectic, intense and a good workout and 'better than going to the gym' which is an individual activity. Line	talking, laughing and teasing. Perception that weight is kept in check by dancing. Important to remain attractive, wearing make-up and	fashionable clothing. Line dancing as physically and mentally challenging and a way of keeping Alzheimer's and bone problems at	bay. Positive impact on co-ordination. Regarded as a safe way of keeping chronic conditions at bay	Cognitive functioning	Memory, concentration and forgetfulness improved compared with other women who didn't exercise. Need to think quickly and concentrate. Sometimes it takes a while to relax on returning home following a class
Methods								
Population and setting								
Study details								

Notes								
Findings	Psychological benefits	Past traumatic experiences were coped with (e.g. loss of a partner/parent). Classes forced women to go out and concentrate on something else	Self-perception	Improved self-esteem and confidence. Women of 80 years reported feeling 20, like young people enjoying themselves	Images and myths of ageing	Wanted to challenge negative images and myths of ageing, such as being 'over the hill' or 'sickly' or 'demented'	Family support and encouragement	Families could be sceptical at first, one husband did not like his wife 'leaving the house'. Following her stroke and depression, her husband noticed an improvement when she began dancing again and encouraged her to continue. When families were invited to dancing socials or competitions they were surprised at the women's creativity and ability and some also joined the classes
Methods								
Population and setting								
Study details								

Study details	Population and setting	Methods	Findings	Notes
Nadasen (2008) ¹⁸³	Number of participants: 30	Intervention aims and content if applicable: line dancing	Main results relevant to research question (author analysis):	Strengths/limitations identified by author: limitations –
Country: South Africa	Age: > 60 years (range 60–82 years)	classes	The attraction of line dancing	exploratory study- did not include experiences of African
Study design: qualitative	Potionost, ND	Control condition if applicable:	de la constant de la	women despite 80% of South
Length of follow-up:	Aetileilleille NA		variety of reasons, saw a demonstration and it looked fun	Africa being populated by African men and women
12 months	Sex: all women	Data collection methods:	The music was lively and modern	The findings are not
Aim: to investigate how line	Education: NR	Participant observation	No nartners required (main reason)	generalisable to all older women
the age of 60 years	Ethnicity:	25 individual interviews		could be a starting point for
Recruitment: through contact	• White, $n = 15$	One focus group, $n=5$	Freedom dancing without a partner (e.g. if husband cannot dance)	further research
with instructor and attendance at classes	• Black, $n = 10$ • Indian, $n = 5$	Outcome measures:	Liking country and western music	Line dancing is only one possible activity in a wide range
Funding: NR	• African, $n = 0$	Attraction to line dancing	Wanting a cowboy sweetheart	Strengths/limitations identified
Quality: lower risk	Other inclusion/exclusion criteria:	Other activities	Fun way to exercise	by the reviewer: the study's strength is the focus on how
	Line dancing for at least 2 years:	Impact of activities	Line dancing therefore addressed two needs –	line dancing affects women in terms of their feeling of pride
	• 4–6 years, <i>n</i> = 19 • 7–8 years, <i>n</i> = 8	Response and/or attrition rate:	enjoyment and independence	and usefulness as well as the aspects of line dancing classes
	• 10 years, $n = 3$	NR	Socialisation	that are appealing. This has implications for designing
	(Mean 6 years)	Data analysis: Grounded Theory	This type of dancing differs from other exercised ance classes where there were no	physical activity interventions for
	Service setting: three locations in Cape Town, South Africa	Theoretical framework: not specified	social activities. Made friends with others from different ethnic backgrounds. This had	Evidence gaps/recommendations
			apartheid rule. Invites to each other's homes to play games or talk and to events such as	of various exercise activities to ascertain which ones might
			birthdays. Attending movies, restaurants and theatre together. Comparisons made between	expand the social repertoire. This could include exploration of
			the group and older women who are not active for whom there was nity because they	activities that older African
			are bored or lonely. Line dancing therefore allowed the women to break out of political, social and personal moulds	little research in this area
			-	

Notes		iad begun ballroom, frican ng is		the class oped to boot true the class obtain and ing there of the book of the
Findings	Social consciousness Through the group the women have engaged in community organisational activities such as knitting for destitute mothers, street collections and other charity fundraising events. Two taught line dancing to women in a retirement centre. Participation in these activities has helped them develop a greater sense of social consciousness which radiate to others	Some formed smaller groups and had begun learning other dance forms such as ballroom, tap, belly-dancing and traditional African dancing. Others feel that line dancing is sufficient	The impact of activities	If the women only met weekly for the class the friendships may not have developed to the level of intimacy they had. Support particularly important for those having lost a particularly important for those having lost a particularly important for those having lost a particularly important so year concert the women test their abilities by designing and making costumes. Some participate in competitions. They feel safe as part of the group in doing things they would not have done when they were younger. One woman reported having felt like a slave to her husband and children and was now free. Activities were also reported to keep their minds active and that they learned a lot from each other. They did not feel themselves to be a burden on their families, although one women's daughter had asked her to slow down. The women were acknowledging their personal, social and psychological needs
Methods				
Population and setting				
Study details				

Study details	Population and setting	Methods	Findings	Notes
O'Brien Cousins (2001) ¹⁸¹	Number of participants: 41 (32 with physical activity data	Intervention aims and content if annlicable: NA	Main results relevant to research question	Strengths/limitations identified
Country: Canada	included in the article)		sample extracted):	sample – well educated, middle
Study design: qualitative	Age: 57–92 years	Control condition if applicable: NA	Younger active women	cidss, wrile
Length of follow-up: NA	(mean 70.2 years) Retirement: NR	Data collection methods:	The youngest active woman was 55 and had	Strengths/limitations identified by the reviewer: identifies
Aim: to analyse older women's motivating triggers for physical	Sex: all female	Outcome measures: NA	women had moved away from physical activity while they had children. They were	and inactivity
activity.			triggered into activity or reinforced to	All female sample – could
Recruitment: from university	Education: relatively high (taking university course)	Response and/or attrition rate: none reported	maintain physical activity by:	compare with male sample
course			Recognising age and declining fitness level	Data analysis methods: NR
Fundina: NR	Ethnicity: mainly white	Data analysis: NR	Suboptimal bone strength identified in tests	Evidence gaps/recommendations
	Other inclusion/exclusion criteria:	Theoretical framework:		for future research:
Quality: lower risk	20 women considered themselves as regularly physically	social cognitive theory	Widowhood – little to do	To hetter understand the denth
	active (30 minutes of exercise most days of the week):		Habitual activity was the essence of their life	of thinking that goes into making decisions about being
	8 women were inactive and 4 were 'semiactive' – sporadic,		Health care was becoming less reliable and self-care more important	active or not
	unplanned activity		-	To identify how personal changes
			Community offering fitness classes specifically	in health are interpreted by older
	Service setting: spring session for Seniors academic course		designed for seniors	adults and how good/poor health complicate the decision making
	(university)		Discovering that aches, pains and joint problems were relieved with regular physical	process
			activity	

Study details	Population and setting	Methods	Findings	Notes
			Semiactive women	To identify the cues that active
			Health problems triggered thinking about being more active, although this did not	people use to stay active. For example how they evolve over weeks, months and years
			voman's trigger was the diagnosis of type 2 diabetes, but after 20 years her interest in physical activity for health has waned	UK applicability: based in Canada. No reason to believe triggers identified here
			Inactive women	could not impact a similar population in the UK
			Preparing to become more active by getting a dog. Some regarded their daily activities such as housework or painting as enough	
			Conclusions	
			Triggers could be from positive or negative experiences. Prompts to become more active:	
			 Nursing background/health knowledge Learning exercises in months of physio following an accident 	
			 Experiencing benefits such as reduced pain Need to balance free time 	
			6. Wanting to control body size and weight	

Study details	Population and setting	Methods	Findings	Notes
Paulson (2005) ¹⁴⁰	Number of participants:	Intervention aims and content if applicable: 'Fitness exercise'	Main results relevant to research question (author analysis):	Strengths/limitations identified by author: NR
Country: UK	 'Fitness exercise' group, n = 10 	group and 'dance exercise'	The subjective experiences of engine and	Strandths/limitations identified
Study design: qualitative	• 'Dance exercise' group, $n=8$		exercise in the 'fitness exercise' group	by the reviewer: insights into
:		Both types of class comprised		two different communities that
Length of follow-up:	Age: 50+ years	older people with diverse abilities and health problems.	Individualistic terms dominated by cultural discourses of health and physiology	combine physical activity with a social aspect
Aim: to explore whether arowing older is a process of	• Range 50–92 years in fitness	The 'fitness exercise' group, advertised 'For the Fifties Plus'	Warm-up exercises performed with attention	Details of the individuals
decline or of keeping active	eldss Range 60–89 years in dance	attracted around 25 men and	to the constraints of own bodies	interviewed and data analysis
Recruitment: NR	class	women aged between 50 and 92 years. Most from middle-	Pain or difficulty balancing might mean doing	are not reported
Funding: NR	Retirement: NR	class professional backgrounds; not all attended classes	stretching exercises with less vigour and utilising a wall or a chair for support	Evidence gaps/recommendations for future research: NR
Site in the state of the state	Sex: mixed	regularly. Some had been	drong of standing transfer to body or standing to	All odt si bosed "Allider Hand
Quality, lower fish	Education: mostly middle class	priyacany active an triell lives, so attendance routine	ruless fish uctor pushed participants to work harder, encouraging the belief that fitness	On applicability, based in the On
			levels can be improved	
	Ethnicity: NR	The instructor was younger than the class members (40s).	The daily impact of 'fitness exercise' on	
	Other inclusion/exclusion criteria:	He encouraged individuals to work harder and modified	the experience of growing older	
	¥2	equipment to allow abilities to	Attempts to incorporate fitness exercises into	
		be optimised. He gave	daily lives. Elastic bands and weights	
	fitness exercise and dance	individualised support throughout the lesson	purchased to practise exercises at home	
	exercise classes for over fiffies)	Exercise changed lives and raised awareness	
		The 'dance exercise' group,	of health and bodies. Previous belief that	
		which was also advertised	activities such as gardening provided enough	
		'For the Fifties Plus', attracted	exercise, but now appreciation of the benefit	
		15 wornerl aged ou-69 years and one man (in his sixties).	ol all-over exercises	
		All attended regularly and		
		were from middle-class and		
		working-class backgrounds, such as teaching or shop-work		
		-		

	Notes																						
::	Findings	The subjective experiences of ageing and exercise in the 'dance exercise' group	Members of the 'dance exercise' group	psychological content of the content	together in the corridor and by comparing	No shyness about displaying wrinkled flesh or	feet webbed with varicose veins	Psychological 'togetherness' of rehearsing the 'dance exercise'	Discipline in obeying instructor's every	command and the way each group member	had their particular space in tront of the mirrors facilitated feeling of 'togetherness'		Members communicated using a group- specific technical language	Commitment to exercise shown in serious	facial expressions: relieved by laughter when the sequences became complex	Importance of bumour: instructor's use of	humour especially important	Members exercised despite back pains, feeling the cold, or difficulty remembering steps	The daily impact of 'dance exercise' on the	experience of growing older	Physical benefits from the 'dance exercise'	group expressed in psychosocial terms. Benefits of movement, using phrases that expressed importance of ageing grazefully	and keeping the mind active
-	Methods	The instructor was 65 years old and retired. She demonstrated	of the class and used technical	for parts of the body. The	in fitness, concerned to	warm up, resting if in pain,	loose attire)	Control condition if applicable: NA	Data collection methods:	-	Ethnography:	Participant observation	Interviews	Outcome measures: NA	Response and/or attrition rate:	~ ~	Data analysis: phenomenology	Theoretical framework: social constructionist; Foucauldian	theory				
:	Population and setting																						
:	Study details																						

Notes										
Findings	Social events organised by instructor (coffee meetings, theatre trips, public performances)	Membership could offer 'time-out' from difficult lives. Sense of pride – ability compared with rival groups	The training curricula as social constructions of the experiences of ageing and fitness	Physical reality of the ageing body becomes socially constructed according to different training styles (use of language)	Discourses of health and physiology in the fitness exercise' curriculum	Predominant cultural discourses in the 'fitness exercise' curriculum were health and physiology	Discourses of popular activities in the fitness exercise' curriculum	Popular activities which can be performed individually, such as walking, were optimised	Discourses of graceful movement in the 'dance exercise' curriculum	Emphasis upon the range of movements of the graceful body in relation to other. Only mention of physiology was a diagram of the spin. Body awareness; spatial awareness; dynamic awareness and awareness of others
Methods										
Population and setting										
Study details										

Study details	Population and setting	Methods	Findings	Notes
Pekmezi <i>et al.</i> (2013) ¹⁶³	Number of participants: 56	Intervention aims and content if applicable: Single-arm,	Main results relevant to research question (author analysis):	Strengths/limitations identified by author:
Country: USA	Age: 35–70 years (mean 55.8 vears)	pre-post test demonstration trial $(n = 10)$ was conducted to	Barriers	Examining an important public
Study design: mixed methods	Dational NID	vet the resulting theory-based	manifer an amount of the following the second for the second seco	health concern (health
Length of follow-up: 1 month	Ketirement: NK	individually tallored physical activity intervention with the	Lack of time attributable to competing priorities at home and work. Balancing	aisparities and sedentary lifestyles) in an at-risk sample
Aim: to addrace high rates of	Sex: all female	target population	multiple roles (e.g. caretaker and employee)	(African American women in the deep south) with an
inactivity and related chronic	Education: NR	Control condition if applicable:	מוס באסנובן מוואסנע מוס זווניזי	in the deep south with an intervention grounded in strong
diseases among African		ZZ	Negative outcome expectations; avoiding	behavioural theory and
American women	Ethnicity: all African American	D.+. Colloction mothods:	exercise because it might increase tiredness	informed by extensive formative
Recruitment: from communities	Other inclusion/exclusion criteria:	focus groups (11)	and sweamers. Concerns regarding the impact of perspiration upon hair. A good deal	research which the actual target population
	NR		of time and money spent to maintain certain	
Funding: American Cancer		Outcome measures: NR	hairstyles, which can become undone by	Strengths/limitations identified
Society (ACS IRG-60-001-047),	Service setting: three urban and		sweating, thus hesitant towards participation	by the reviewer: as above
University of Alabama at	three rural communities	Response and/or attrition rate:	in activities that involve exertion	
Birmingham Health Disparities		NR		Evidence gaps/recommendations
Research Training Program			'There are no health clubs out in the country'	for future research: NR
(U54CA153719) and University		Data analysis: coding and		
of Alabama at Birmingham		comparisons	Access to safe and affordable means to be	UK applicability:
Nutrition Obesity Research			active can be an issue. Costs a barrier to	
Center (DK056336)		Theoretical framework: NR	physical activity (high rates of poverty in this	US deep south context. Shows
			region). Study carried out in the midst of an	how cultural issues need to be
Quality: no discussion of			economic recession	taken into account when
recruitment strategy, researcher				developing interventions.
position or ethical issues			'Physical activity is torture'	This assumption is transferable to other ethnic populations
			Moans and groans; not enjoying exercise and	
			using terms such as torture to characterise	
			don't see people in my neighbourhood out	
			walking' ' ' ' walking' ' ' ' ' ' ' ' ' ' ' ' ' ' ' ' ' ' '	

Notes					
Findings	General lack of social support for physical activity. Broader social norms or experiences in which family and friends were not supportive of efforts to become more physically active (e.g. husbands who did not wish to supervise children, or others expressing disapproval by asking questions such as 'What are you walking for?' and 'What are you trying to lose?') 'Curvy figures' quite desirable in the community. Exercise resulting in the loss of these curves may play a role in the lack of social support	'[Exercise] could do more harm than good'	Already get enough activity in daily life (e.g. by driving to meetings) or that being busy (e.g. attending church) is the same as being active. Scared of doing harm by exercising. Fear of injury (e.g. sprained ankle or pain in knees) was often described as a barrier to physical activity	Participant feedback	Busy, inflexible schedules that make attending programmes difficult; home-based approaches more appropriate for this target population. Home-based, print format well-received, although suggestions to increase appeal and relevance of the intervention content for African American women in the deep south
Methods					
Population and setting					
Study details					

Notes									
Findings	'We're in the Bible belt'	Emphasis on high level of religiosity in this region, specifically among the target population. Intervention messages should be consistent with these beliefs and incorporate religiosity into the intervention	'It ain't all about losing weight. It's about health'	Focus on improved physical and mental health as benefits of exercise	Chronic disease prevention a powerful motivator for physical activity. Information on health disparities and how physical activity can help prevent 'diseases. Weight loss messages might not resonate as well with this target population	'Golf is not one of our number one sports'	Some activities (e.g. golf, swimming and tennis) might be of less interest/relevance to this population. Walking, aerobics and dancing would be more acceptable. Free and low-cost activities were suggested	'Where are all the black people?'	No pictures of African Americans included in materials; adding pictures might make the point that information applies to people like them. More diversity in the body sizes portrayed in the pictures to emphasise that physical activity helpful for women of all sizes. Increasing the font size, bullet pointing the text (i.e. 'get to the point') and adding more colourful graphics
Methods									
Ī									
Population and setting									
Study details									

Notes										
Findings	Similarities and differences between community health advisors and community members	Community members echoed themes. Differences included concern that exercising at a fitness centre could feel awkward because there might not be many people like	them (e.g. other African American women) at such facilities. Intervention messages on outcome expectancies that emphasise	potential positive outcomes (e.g. feeling energised after physical activity) and help problem solve potential negative outcomes	(e.g. bringing a friend for social support) might be particularly beneficial for this group	Similarities and differences between urban and rural groups	Urban women a bit more concerned about issue of sweating. Both reported barriers related to safety, although urban issues	related to crime and dogs and rural factors	walking it he country and being run over	owing to lack of pavements
Methods										
Population and setting										
Study details										

Study details	Population and setting	Methods	Findings	Notes
Poole (2001) ¹⁶⁹	Number of participants: 17	Intervention aims and content if applicable: Exercise classes at	Main results relevant to research question (author analysis):	Strengths/limitations identified by author: NR
Country: Australia	Age: > 50 years	a private fitness club		
Study design: qualitative	Range 52–73 years	Control condition if applicable:	Discourses on the body: body management	strengths/ilmitations identified by the reviewer: highlights views
ethnography	:	NA		of class instructors and through
length of following: NA	Retirement: NR	Data collection methods:	Some dissatistaction with body shape Feverathing drops:1 Growing older often	them, of attendees of classes
בבו למין כן וכווסאים מלי.	Sex: all female		revery timing drops J. Growning order often meant weight gain, loss of muscle tone and	אספרווירמווא וכו סומפו איסווופון
Aim: to explore reasons that older female exercise class	Education: all middle class	Participant observation	developing undesirable bulges and flabbiness. To some this mattered; others accepted that	Evidence gaps/recommendations for future research: NR
participants are motivated to		Semistructured interviews	body shape was less important with age.	
exercise	Ethnicity: most were	Outcome omention	Exercise keeps you youthful and fit and this	UK applicability: could apply the
Recruitment: information and	Aligio-Celiic	Catcollie Illeasales. IAA	class participants that they will change their	discourses roding riefe to similar situations and settings in the UK
discussion of the study given at	Other inclusion/exclusion criteria:	Response and/or attrition rate:	body shape and that is what they want, to	
a meeting for instructors	exercise minimum of 2–3 hours/	ΝΑ	look better in their clothes. Importance of	
	week over previous 2 years		having an instructor of a similar age.	
Funding: NK	-	Data analysis: NK	Recognition that despite promises of exercise	
Oriality: lower risk	Service setting: members of an association of instructors who	Theoretical framework:	programmes, ageing might be irreversible; even voling women were hecoming	
	had undertaken Vicfit training	interpretative interactionism	overweight with the consequences for the	
			future of poor health and costs. Looking	
			good, having a trim body and being able to	
			wear clothes not regarded as 'old' was important, Darticipating in the class belond	
			iniportain. Faithcipainig in the class helped overcome other problems such as	
			agoraphobia	
			The body-subject	
			Weight had become a problem with age and	
			body shape had changed. Exercise was to try	
			to redistribute weight even if they could not	
			discourses of female bodies as taut, slim and	
			youthful looking. Rejuvenatory discourses	

tes											
Notes	Discourses on health: the feel-good factor	Health, strength, mobility and endurance were important reasons for commitment. Exercising perceived as assisting recovery from surgery. Begun on doctor's suggestion and grown in strength, confidence and mobility as a result. Often went on to other forms of	exercise such as golf or tennis. Feelings of empowerment accompanied feeling and looking better, self-esteem flows from the energy and confidence to 'do anything'	All instructors had participated in exercise and sport for many years, doing less when bringing up a family or being employed. A	core of older women attend for a long period of time, older women more committed than younger ones who drop in and out of classes over time	Social interactions	Benefits of social networking and the support of others were major factors in commitment	concern for each other. The leader plays a	part in encouraging this kind of concern; not apparent in a commercial gym. Many older	single women attend classes to socialise and find friends and married women to find space	of their own away from retired husbands
Methods Findings	Disco	Healt were Exerc Exerc Surge grow grow	exerc empo lookii energ	All in sport sport bring	core of or or or or time, oor time, oover time	Socia	Benef of oth		part I appar	single find f	of the
Population and setting											
Study details											

Study details	Population and setting	Methods	Findings	Notes
Scanlon-Mogel and Roberto (2004) ¹⁴⁹	Number of participants: 15	Intervention aims and content if applicable: NA	Main results relevant to research question (author analysis):	Strengths/limitations identified by author:
	Age: 65 + years			
Country: USA		Control condition if applicable:	Some had conditions that currently limited	Contributes to the physical
Study design: qualitative	Range 65–75 years (mean 71 vears SD 3.6 vears)	NA	their physical activity. Formalised physical activity was not recognised historically in the	activity and ageing literature as
		Data collection methods:	way that it is now. When older adults were in	older adults. However, the
Length of follow-up: NA	Retirement: 12 retired and	interviews	their early to middle adulthood, health clubs	sample was small, convenient
	four partially retired		and facilities were rare	and all white, with relatively
Aim: to identify perceived		Outcome measures: NA		high incomes compared with
events, transitions and	Sex:		Life-course influences	the average in the area.
trajectories in older adults'		Response and/or attrition rate:		Therefore, ethnic and SES
lives that contributed to and	• Female, $n=6$		Physical activity involvement in younger years	influences could not be assessed
inhibited continuous	 Male, n=9 	15 out of a possible 24	fluctuated depending on roles and transitions.	
participation in physical		members agreed to participate	Women defined being involved in a structured	The study relied on retrospective
activities and exercise at three	Education: 13 educated to at		activity and sport or taking care of children	data and a snapshot of physical
stages of their lives	least high school	Reasons for not participating	and doing housework. Men defined exercise	activity over time.
		were conflicting schedules or	as organised activity or structured physical	
Recruitment: from a list of 139	Ethnicity: all white, two reported	lack of interest in the study	activity in the military. Participation levels	Strengths/limitations identified
members of exercise centre,	Native American heritage		differed between men and women. Many	by the reviewer:
24 met inclusion criteria		Data analysis: constant	roles that had affected participation in young	
Funding: NR	Other inclusion/exclusion criteria:	comparison and open coding, 200 primary coding	adulthood carried on into middle adulthood	As above
	Members of exercise for at least		Men's participation in exercise	Evidence gaps/recommendations
Quality: limited generalisability	6 months, attending at least	Theoretical framework:		for future research:
outside sample	three times per week for at	life-course perspective ^{212,213}	After high school most enlisted in the military.	
	least 20 minutes	continuity theory	Many still played basketball or softball that	Longitudinal research is
			they had learned in the military. Other	necessary to document
	Service setting: public exercise		activities included bowling and the gym.	continuity and change in the
	centre in south-west Virginia,		Intense conditioning in the military had	type and trequency of physical
	USA		בוומפורכת למונירוסמים!	scrivity and explain now me
				roles and transitions affect physical activity patterns
				בייום מבנינים במנינים

Study details	Population and setting	Methods	Findings	Notes
			Women's participation inexercise	UK applicability: US study;
			None involved in military training but participated in several types of exercise, mainly informally before they had children.	nowever, the concepts of the course and ageing impacts on physical activity in older populations appear to be
			Many did not own cars in post-war period. Walking the main means of transportation.	transferable in white, middle- class communities
			Dancing and bowling also popular activities. Involvement in physical activity not always	
			intentional (e.g. having to walk or ride a bike to get to places and, later in life,	
			housekeeping and parental roles). There was little time for organised activities/exercise	
			Middle adulthood	
			More opportunity for organised exercise	
			(e.g. aerobics, bowling, basketball and baseball)	
			Informal outdoor activities including walking,	
			cycling, gardening, housework and child care	
			Family and carer responsibilities	
			For men with families, survival issues (e.g. food	
			and keeping a roof over heads) were a priority. After work they played with children or took	
			them to activities. Most women devoted years	
			to caring for children, husbands or parents,	
			deaning, cooking, etc. Most working outside	
			school. A few became involved in formalised	
			exercise programmes. Most believed that their	
			responsibilities had a positive influence as they	
			kept them active all the time	
			For men, participation included manual labour,	
			yard work, housework and for some, golf, ball	
			games. They shared parenting activities and	
			some men reit tnis was all tne exercise they peeded. Some men participated regularly while	
			working full time, walking before work, after	
			work or at lunch time. Others lifted weights	
			(at home) or jogged	

Notes				
Findings	Late adulthood	Transition to 'formal exercise', including joining a wellness centre motivated continuation or reactivation of exercise. Some joined for health reasons and were supported by centre staff. All were still involved in housework and yard-work and for men often an increase in sharing of this work at this time. Several felt that gardening provided the strengthening and cardio exercise they needed	Late transitions	Launching of children, retirement, onset of chronic illness affected participation. No longer circumscribed by child care or work day, time increased. Continuity of life patterns from younger age. Retirement allowed more time for physical activity participation, exercise was more 'planned and specific'. More opportunities with fitness centres now available. Relationship between being active in earlymid legens and late life and present. Caregiving roles at this time. For some, this did not interfere with participation in physical activity; they integrated it into the day Exercise and well-being in later life Older adults engaged in some physical activity to feel good physically and to feel better about themselves psychologically, aware that it would probably prolong life and delay disease. physical activity reinforced feelings of self-worth, accomplishment and independence
Methods				
Population and setting				
Study details				

Study details	Population and setting	Methods	Findings	Notes
Stathi <i>et al.</i> (2004) ¹³⁸	Number of participants: 13	Intervention aims and content if applicable:	Main results relevant to research question (author analysis):	Strengths/limitations identified by author: none specified
Country: UK Study design: qualitative	Age: b3–79 years Retirement: all retired	Participants were referred to the ERS programmes for	Improvements when comparing before and after several weeks ERS of involvement.	Strengths/limitations identified by the reviewer: older group but
evaluation	Sex: eight males; five females	various health problems, including a heart condition,	(unsuccesstul then vs. successtul now)	views include aspects of intervention as well as benefits
Length of follow-up: NA	Edilication: NR	stroke, arthritis, knee injury, insomnia soinal injury, diabetes	Improvements often gradual and unexpected. Personally significant outcomes often realised	for the participants. However,
Aim: to offer insights into how		and poor balance	before completion of referral period.	health conditions so some views
physical activity is situated in notions of successful ageing of	Ethnicity: NR	Control condition if applicable:	Improvement in a range of bodily, medical and functional features involved stabilising	may relate specifically to experiencing these conditions
people participating in ERSs and to inform GPs and health	Other inclusion/exclusion criteria: at different stages of the ERS	V V	and improving	Evidence gaps/recommendations
professionals about specific		Data collection methods: group	Exercising helped to cope with medical	for future research: further
issues emerging trom participation	Service setting: three EKSS based in leisure centres	and Individual Interviews	conditions, improve ritness and maintain mobility and function. 'Silent' body benefits	studies will explore the preferences of older adults and
		Response and/or attrition rate:	(e.g. BP, cholesterol, diabetes or arthritis), as	the characteristics of activities
Recruitment: from the exercise		not specified	well as improved sleep or mood	that they find attractive and
reterral programmes		Data analysis: thematic	lmprovements in poor his judical	easy to adopt in their everyday life, as recommended by the
Funding: supported by a		framework, use of NVivo	common expressions of a general 'feel good'	NOAF. This will require the
postgraduate research		version 2 software (QSR	effect. More optimistic self-perceptions,	direction of resources, such as
scholarship from the Greek		International Pty Ltd, VIC,	heightened cognitive function and stress	staff time, towards developing
State Scholarship Foundation		Australia)	reduction. Successful social experiences less	long-term maintenance
Ouality: lower risk		Theoretical framework: NR	consistent than these physical and mental improvements. Some found the programme a	programmes
				There is need for more
			their social network	well-designed studies to explore
				the programme outcomes.
			For many this opportunity was not available;	Further, there is a need to
			the structure of the classes infinibiled	identily the reasons and
			expansion of social network. An times programmes designed to meet physical health	requilements for forig-terminadherence
			needs, yet not equally meeting social needs.	
			Many noted a number of unexpected, but	UK applicability: UK-based study
			valued, benefits such as being able to move	
			opportunition for portonal devolutions	
			something to look forward to and self-	
			improvement. Discovering that goals could be set and achieved generated feelings of	
			accomplishment and success	

Study details	Population and setting	Methods	Findings	Notes
			Specific issues emerging from participation	
			The role of the GP	
			GP recommendations about importance of referral programme necessary to decide to start and more importantly to continue. Initial concerns about exercising were tempered by faith in GP knowledge and own experience of exercise, leading to a positive shift and wide-ranging advantages	
			The exercise mode	
			Many enjoyed the secure environment where specialists took good care of them, although some did not enjoy structured exercise. Continue to be motivated by health benefits, although prefer more interesting activities that were meaningful. Opportunities for both structured (facility-based) and lifestyle (free living, home-based) physical activity would be preferred	
			The role of the exercise specialist	
			Participation was a new experience for many. Prior to this, most were unfamiliar with structure of a fitness centre and how to use the equipment. Overcoming own barriers (embarrassment, fear of injury, young profile of leisure centres) was critical in initial weeks. Professional help and psychological support of the exercise specialist was facilitating factor for smooth adjustment to this environment	

Study details	Population and setting	Methods	Findings	Notes
Stead (1997) ¹⁴²	Number of participants: NR, although 15 groups of 6–8	Intervention aims and content if applicable: NA	Main results relevant to research question (author analysis):	Strengths/limitations identified by author: none reported
Country: UK (Scotland) Study design: qualitative	participants suggests a total of between 90 and 120	Control condition if applicable: NA	Ageing	Strengths/limitations identified by the reviewer:
Length of follow-up: NA	Age: 18–49 years and > 55 years	Data collection methods: focus groups (x 15; nine with older	55+ years of age group – ageing not experienced as passing time but as a series of life events. Changes prompted assessment of	Lack of detail about individual demographics
Aim: to assess whether or not and how attitudes to exercise change with age and to use	Retirement: NR Sex: eight groups women;	people, six with younger) $n = 6-8$ in each group	position in society and how viewed by others. Seeing friends from the past and reduced functional ability could be a reminder of	Evidence gaps/recommendations for future research:
this understanding to suggest how exercise can be promoted to different age groups	seven groups men Education: NR	Outcome measures, unretences between perceptions of exercise of younger and older	passing time. Neutement organization brought reduced mobility and increased isolation. Range of allments contributed to a feeling of	Recommendations:
Recruitment: random route method Funding: NR	Ethnicity: NR Other inclusion/exclusion criteria:	Response and/or attrition rate: NA	General acceptance physical deterioration as inevitable and to consider preventative measures. Keeping one's, 'mental faculties'	constitute 'special need' group (apart from > 75 years) when designing exercise prescription, age is a factor when it comes to
Quality: recruitment strategy, researcher position, ethical issues and data analysis details NR		Theoretical framework: NR but appears to take a lifespan perspective	physical health. For all age groups 'older' was a shifting concept. Older people were ambivalent, valuing contact with people with a similar outlook and experience but wanting to distance from 'old age'. Lack of positive labels and role models for older age group. Critique of attitude of HPs who only see a number on health records Exercise Defined as deliberately planned physical activity involving commitment, routine and exertion. Walking to shops if it was a deliberate choice over other transport or to justify little other physical activity. Definition of exercise as separate may contribute to notion as personally remote and requires	provision and information/ support. There are different barriers to participation as age progresses Two main groups were identified; those that participate already and those who do not. Aims could be to reinforce and maintain exercise behaviours already present for the former. This group will be easier to reach but may be regarded as lower priority
			A WOOD	

Study details	Population and setting	Methods	Findings	Notes
			Participation decreased with age. Older participants reported less frequent and more moderate exercise. Exceptions participated in sport such as canoeing. Many took little or no exercise; for the frail and ill exercise had no relevance. Priorities were keeping the mind active and getting through the day (chores, etc.). Energy had to be used sparingly	For second group exercise incorporation into daily life would be an aim. Messages about health benefits might have limited impact particularly for frail individuals who see exercise as potentially dangerous. This group might
			Participation Lifestyle	aso reel allenated The social and recreational aspects of exercise would
			For those exercising regularly it had been an enduring part of life, integrated into lifestyle. Regular activity fed into self-image and image	probably be more attractive to older people when marketing (filling up the day, structuring the week mention new similar
			of self as active and fit which motivated participation. Lifestyle and routine could also deter; getting out of the habit – hard to get	aged people, keeping the mind active)
			back into it, mentally and physically Critical life events cited where exercise lapsed; starting or leaving work, getting a partner, becoming a parent. Often major life events and deteriorating health that curtailed	Need to challenge the hotlon that health deterioration is inevitable and that doing regular exercise can keep older people physical active and independent Need to use
			participation and basic mobility Health and health beliefs	different labels as older people distance themselves from 'elderly', etc. Self-image may be more aligned with a younger
			in physical harm were barriers. Reinforced by perceived deterioration of health with age. Desire to improve health for its own sake rarely a motivation. Physio regimes might force a re-evaluation, although only short-term	extreme) UK applicability: UK-based study, potentially generalisable to design of interventions throughout the UK
			rerceived rewards Main motivation to gain emotional and psychological rewards. Competition and desire to achieve important for younger men; less salient in older people, although a sense of achievement may still motivate	

Notes					
Findings	For older people self-esteem and self-image (feeling good) were important compared with appearance. Most important perceived rewards were social; this was often incidental but was felt to combat social isolation and mental stagnation. Participating with people of a similar age was usually preferable. Lack of social element or someone to participate with could be a barrier to participation; reluctance to use a facility alone	Situational factors	Availability of and access to facilities could act as motivators or barriers. Local leisure centres seen to provide mainly for younger people. One-off events could stimulate interest but regular events allowed social interaction. Critique of short-term dasses and a tendency to stop in the summer. Access pertinent in older age group – public transport lacking in rural areas. Cost was a factor with private facilities seen as expensive	Awareness of opportunities	Mainly through word of mouth. Less likely to reach isolated individuals. Older people more likely to read newspapers or leaflets. Discussion groups. HPs not regarded as useful source, with advice on exercise being short and/or vague. GPs not seen as qualified to give exercise prescriptions. For some, particularly working class men, failure of HPs to advocate exercise was one reason for non-participation
Methods					
Population and setting					
Study details					

Study details	Population and setting	Methods	Findings	Notes
Walcott-McQuigg and Prohaska (2001) ¹⁶⁴	Number of participants: 103	Intervention aims and content if applicable: NA	Main results relevant to research question (author analysis):	Strengths/limitations identified by author: strengths – It is one of the first attempts to use a
Country: USA	Age: all / JJ years Retirement: NR	Control condition if applicable: NA	Meaning of health and health activities	theoretical model of individual behaviour change to examine
Study design: qualitative	Sex:	Data collection methods: focus	Areas of meaning relating to physical activity:	factors influencing exercise behaviour in older African
Length of follow-up: NA	• Males, $n = 46$	groups $(n = 5-12 \text{ per group})$	 Improved functional health Improved mental health 	Americans
Aim: to examine factors influencing exercise helpayiour	 Females, n = 57 	Motivational Readiness for	3. Managing dietary intake	In addition to providing the
of older African American adults	Education: diverse range from high school to college	carties streeting instantion divided the participants into twelve groups relating to three stands of Readiness.	-	research team with morniauch on their various stages of readiness to exercise, the participants contributed
Recruitment: a non-probability purposive sampling method	Ethnicity: all African American	1. Pre-contemplation	Those already participating more likely to	information necessary to develop a strategic recruitment
Funding: National Institute on	Other inclusion/exclusion criteria:	2. Contemplation3. Action/maintenance	and self-care activities and more likely to include the need for physical activity.	and retention plan for community-based exercise
Ageing and the Office of Research of Minority Health of the National Institutes of Health	Service setting: community; urban	Outcome measures:	income for the proposal activity. Contemplators identified weight loss as an important health activity. Pre-contemplators yound hoalth the proposal includes the footier.	programmes targeted to older African Americans
Quality: lower risk		Discussions on exercise, health and lifestyle issues	on diet in their health practices	Weaknesses: pre-contemplators and contemplators/preparers
		Response and/or attrition rate:	Meaning of exercise	the stages as described in the
		18 participants dropped out from original sample of 121	Physical exertion programmes and physical activity defined exercise. Pre-contemplators more likely to view exercise as physical	literature. Pre-contemplators can 'wish to change'. This wish, however, may not translate into
		Data analysis: qualitative content analysis	exertion such as push ups. For females, home exercises, walking and strenuous exercise	intention to change
		Theoretical framework: transtheoretical model	ikely associated with a broad definition including housework and general movement	

Study details	Population and setting	Methods	Findings	Notes
			Benefits to exercise	Several features of this study
			Physical and mental health benefits	ilmit its generalisability. Ine sample size was drawn from a
				convenience sampling method.
			Energising, keeping alert, relieving stress.	Thus, the participants were not
			Keeps in shape and prevents stiffness	representative of all older
				African Americans in urban,
			Pre-contemplators and contemplators less	rural, or homebound settings
			articulate about benefits and more likely to	
			associate exercise with work. Need to	Strengths/limitations identified
			cultivate more positive thoughts about	by the reviewer:
			exercise	
				Evidence gaps/recommendations
			Barriers to exercise	for future research: discussions
				need to be conducted with
			Health problems, perceptions of need for	African Americans who are
			exercise, lack of motivation, time constraints	homebound, reside in various
			major barriers to participation. Health	urban and rural settings, and do
			concerns such as arthritis, knee problems and	not participate in senior centre
			heart conditions were barriers. Active/	activities. Longitudinal studies
			maintenance males suggested that barriers	are needed to evaluate efforts
			could be overcome by 'forcing yourself to get	to recruit and retain African
			up and move'. Females missed classes when	American elders into exercise
			they couldn't attend. Mental benefits could	programmes
			outweigh physical health concerns.	
			Contemplators expressed intentions to	UK applicability: US based and
			participate that were influenced by barriers.	focusing on one specific ethnic
			Pre-contemplator females suggested no need	group there. Some barriers for
			to exercise as they got sufficient exercise from	participating in physical activity
			housework. Pre/cont females more likely to	in this age group could transfer
			cite tiredness as a barrier. Females cited more	to UK settings
			constraints, including family commitments	

Study details	Population and setting	Methods	Findings	Notes
			Self-efficacy and social support	
			Pre-cont groups less self-efficacious. Social support from family and friends	
			Important factor in stating a programme. Pre-contemplators thought such support	
			could be aggravating; tamilies could also interfere with exercise plans. Also less likely to	
			exercise owing to lack of social support.	
			corremplators riad support, artifough initiation of exercise was only at the	
			preparatory phase. Strategies to Recruit	
			African American Elders in Exercise Programmes	
			1. Conduct a needs survey on likes and	
			2. After the survey follow-up with a visit or	
			telephonie call	
			surrounding the facility in which the	
			exercise will be held	
			4. Have mail and telephone recruitment	
			strategies. If you know the name of the	
			potential participants personalise	
			The Message	
			facility and other facilities	
			6. Ask people who decide to join the	
			programme to tell other people such	
			7. Train older adults to be recruitment	
			captains to assist with the	
			8. Provide group transportation	
			opportunities, such as buses and car pools	

Notes																			
Findings	Strategies to retain older African Americans in exercise programmes	 Provide a safe place to exercise with people their own age (e.g. senior citizens building) Start the programme on time and end 	appropriate for seniors 4. Offer a variety of exercises 5. Use stimulating and appropriate music for	senior citizens 6. Organise walking groups for social support and safety in a nearby mall or senior	centre	They should be co-ed (some men requested men-only groups)	1. Provide equipment such as treadmills,	bicycles and swimming pools 2. Provide people with health, diet,	nutrition, blood pressure and weight information as well as record	their progress	Make activities competitive and award prizes	6. Have a clearly identified group leader	 Assign partners/buddies to encourage, remind and check on attendance lanses 	8. The leader and group members should	get to know each other for better	confinancement 9. Treat participants with dignity, kindness	and respect	io. Provide group transportation opportunities	
Methods																			
Population and setting																			
udy details																			

Study details	Population and setting	Methods	Findings	Notes
Weeks <i>et al.</i> (2008) ¹⁸⁰	Number of participants: 24	Intervention aims and content if applicable:	Main results relevant to research question (author analysis):	Strengths/limitations identified by author: a life-course
Country: Canada	Age: All 64+ years	Control condition if anniirable	Differing levels of physical activity between	perspective allows us to hroaden our view of what
Study design: qualitative; face-to-face interviews	 64–74 years, n=10 (41.7%) 75–84 years, n=7 (29.2%) 	NA	community dwellers (vigorous exercise x4 a week) and nursing home residents (no	influences physical activity among seniors and thus has a
Length of follow-up: NA	• \ge 85 years, $n=3$ (12.5%) • No response, $n=4$ (16.7%)	Data collection methods: interviews	vigorous exercise). Nursing home residents more likely to participate in sedentary	greater impact on the health of seniors
Aim: to identify influences on participation in physical activity	Retirement: NR	Outcome measures: NA	Ditergenerational influences	Strengths/limitations identified by the reviewer: analysis
among seniors living in a nursing home and in	Sex:	Response and/or attrition rate: 6/30 recruited participants did	Seniors influenced either positively or	appears a bit thin and the way that some of the findings are
community dwellings	• Males, $n = 5 (20.8\%)$	not complete the study	negatively by their parent's physical activity patterns	described is at times unclear (for example were the seniors
Recruitment: Community dwelling:	Fernales, <i>t1</i> = 19 (79.2.70) Education:	Data analysis: OSR International N6 package	Establishment of early physical activity patterns	talking about the past or present when they spoke of paid work)
1. Non-profit health-care agency	• Less than high school, $n = 5$ (20.8%)	Thematic analysis	Established activity patterns sometimes	Evidence gaps/recommendations
2. Board of seniors	• High school diploma, $n = 5$ (20.8%)	Theoretical framework:	continued (e.g. dancing, skiing and swimming). Some activities avoided owing to	tor tuture research: more research with larger samples is
Nursing Home: administrator- identified participants	 College diploma or above, n = 13 (54.3%) No response, n = 1 (4.2%) 	ille-coulse perspective	Family transitions over the life course	needed to generatise infunitys on differences in activity levels between seniors in nursing homes and in the community
Funding: The Canadian Nurses Foundation and the	Ethnicity: NR		Seniors had been active in paid work as well as looking after large families so had little	UK applicability: relatively
Commonly regul research Unit at the University of Ottawa	Other inclusion/exclusion criteria: NA		some, this was a time that they could rest. Demands of providing care perceived by some	applicable to the On Since the UK has seniors living in communities and in nursing
Quality: lower risk	Service setting: community dwelling (two sites) $(n = 17)$; nursing home $(n = 7)$		bhysical activity. This was particularly so when dependents could not be left alone	fransferable

Notes					
Findings	Changing health status over the life course	For some, changes in health status eliminated certain kinds of physical activity such as lifting heavy articles or yoga. Some modified their physical activity to types that were more suitable	For seniors in a nursing home, health changes were an important reason for limited participation in physical activity. In many instances, health declined to the point where they needed assistance of a staff member to participate. Some nursing home residents indicated that they would participate more if personal assistance or encouragement were provided	Future health concerns	A key motivator involved preventing further or anticipated health decline. Some knew others whom they believed experienced negative health outcomes because they did not participate. Some participated to stay mobile and prevent falls and injury
Methods					
Population and setting					
Study details					

Study details	Population and setting	Methods	Findings	Notes
Wilcox <i>et al.</i> (2005) ¹⁵⁸	Number of participants: 39	Intervention aims and content if applicable: NA	Main results relevant to research question (author analysis):	Strengths/limitations identified by author: non-representative
Country: USA	Age: ≥ 50 years (mean 67.5 vears)	Control condition if applicable:	Physical activity viewed as broader than	sampling – the sample was a convenience sample who
Study design: qualitative		NA AN	exercise	happened to have a reasonably
V I V	Retirement: African American		3	good education. There were
Length of Tollow-up: IVA	women more likely to be employed (63% vs. 18%)	Data collection methods: Tocus groups	some consensus regarding the definition of exercise and physical activity, mainly	differences between the white and African American women in
Aim: to examine perceptions,	- :	-	consistent with those used in sports science.	terms of age and occupational
barriers and motivators to exercise in rurally based older	Sex: all female	Outcome measures: NA	For one African American woman exercise was something done at the gym whereas	status
women	Education:	Response and/or attrition rate:	physical activity also included chores. Physical activity was activity that increased the heart	There were no regular exercisers
Recruitment: through a rural	Level 12.5		rate and was tiring. Singing was regarded by	
health-care centre	49% had income < 115\$15 000	Data analysis: hierarchical	one African American woman as exercise	Strengths/limitations identified by the reviewer evidence gans/
Funding: fellowship fund for			The amount of exercise older women need	recommendations for future
epidemiological Research on	Ethnicity:	Theoretical framework: social	'depends on the person'	research: none reported apart
physical activity (physical		ecological model		from to carry out research with
activityF); American College of sports Medicine	 White, n = 23 African American, n = 16 		Frequency, intensity and duration regarded as individual dependent and related to age and	a broader population
			physical health	UK applicability: this population
Quality: recruitment strategy, researcher position, some	Other inclusion/exclusion criteria:		Perceptions of current physical activity	is specific to South Carolina so
ethical issues NR	seden tary/underactive		recommendations	limited. For example, 'rural' here
	Service setting: rural health-care			may be much more remote than
	centre		Presented with CDC-ASCM recommendations	anywhere in the UK and the
			tor physical activity and health (e.g. Pate	environment may differ in terms
			et al.) Discussed injouenate as a personal idea. Common examples of moderate included	OI pavernents and available facilities. However there are
			housework and walking. Most thought all	concepts reported here that can
			days of the week was 7, some 3–4 and some	be transferred to a similar UK
			all but Sundays. The term 'accumulate'	population, such as competing
			was confusing for some. Consensus that	responsibilities at this age and
			recommendations were good and realistic for	SES considerations. Also cultural –
			women their age, although some white	would Afro-Caribbean women or
			women did not think it was realistic to carry	those from other minority ethnic
			Out exercise 7 days a ween	groups in the ON be included to ion a class designed by the white
				population?

Study details	Population and setting	Methods	Findings	Notes
			Perceived benefits of aerobic exercises	The idea that physical activity has
			Physical health	d personal aspect that is dependent on health and physical
			Strengthens the heart, benefits to arthritis, decreasing joint stiffness. Specific conditions included diabetes, high BP and cholesterol	ability is also transletable
			Mental benefits	
			Cited more by white women and related to stress reduction, improved thinking/alertness, feeling better and feeling good, improved energy levels and enjoyment of the activity. Better mental health also mentioned. Among African American women, stress reduction, improved sleep, improved energy and feeling good were mentioned	
			Perceived risk	
			Overdoing it was a theme across all groups (e.g. trying to keep up with an exercise class). African American women cited age as a limiting factor	
			Injuries	
			Risk of breaking bones, falling, muscle strains. Draining one's energy. Among African American women having a heart attack was mentioned	

Study details	Population and setting	Methods	Findings	Notes
			Perceived barriers of aerobic exercise	
			Personal	
			White women cited health problems, feeling tired, being too old to exercise and lacking confidence. Often under whether women felt	
			Confidence: Often undeal whether wolfield left limited by their health or other reasons. Evergise as horing or not enjoyable 1 ack of	
			Lacture as boung on the hydraule. Lack of	
			lacking commitment : African American women cited more barriers than white	
			women. Perception that too much hard exercise does more harm than good. Specific	
			health problems, including being overweight	
			Social	
			Exercise not seen as a priority given competing	
			responsibilities (family and work). Often discussed in conjunction with feeling tired	
			lacking energy and not having enough time.	
			Looking after everybody else and naving no time to take care of self. African American	
			women referred to as having large families	
			which takes time. Each of social support, particularly from husband and family was	
			another barrier	
			Cultural	
			Informed of statistics suggesting older women,	
			especially African American women, who live in rural areas in the South, are less active.	
			Recalled the past when they were more active	
			even though they did not exercise. Not having	
			role models who exercised or talked about	
			exercising when they were young.	
			ericouraging priysical activity III triis group would have to come from the black	
			community or Church	

encouragement to attend

10									
Notes									
Findings	Environmental	Lack of transportation, no pavements, lack of safety, stray dogs and lack of facilities. Living in a rural area provided limited public transportation, and women were reluctant to drive as they aged, particularly at night. Venues 20–30 miles from home – too far to travel for half an hour of exercise. Lack of age appropriate classes and costs also major factors. Having access to a place where exercise was supervised, such as a senior centre, was suggested	Motivations or enablers	Personal	Many were the opposite to barriers. Potential to improve health and lose weight, feel better Exercise in the mind and if you want to do it, you can. Enjoyment also important and dancing provided this	Social	Importance of friends, neighbours and HCPs in promoting physical activity. Having others to exercise with for motivation Having a partner inspiring and motivating. Need to communicate and support more within neighbourhoods. Doctors recommending exercise very motivational as perceived credibility. More information was also suggested as well as demonstration of how to safely carry out exercises	Environmental	Need for better transportation and low cost or free facilities/programmes convenient to get to and aimed at older adults. The church was a potential location and the community as
Methods									
Population and setting									
Study details									

Study details	Population and setting	Methods	Findings	Notes
Winston and Barnes (2007) ¹⁷⁷	Number of participants: 32 (21 in USA; 11 in NZ)	Intervention aims and content if applicable: NA	Main results relevant to research question (author analysis):	Strengths/limitations identified by author: findings may not be
Country: USA/New Zealand Study design: gualitative	Age: 40–59 years (born 1946–1964)	Control condition if applicable: NA	Data relating to physical activity/retirement only:	representative of all baby boomers anticipating retirement
Length of follow-up: NA	1940s, n = 14 1950s, n = 18	Data collection methods:	Meaning of retirement	Strengths/limitations identified by the reviewer: limited to female views hefore retirement
Aim: to investigate the vision		Face-to-face interviews	Interviewees had not been thinking much	Not a lot of data on physical
'baby boomers'	Retirement: all employed in full-time academia	Outcome measures: NA	about retilenent. For some it meant not being in paid employment, whereas for others it meant loss – having low funds and contacts	activity Evidence gaps/recommendations
Recruitment: convenience and snowball techniques; by	Sex: all female	Response and/or attrition rate: none reported	Anticipated post-retirement activities	for future research: could compare with male views as
telephone call Funding: University of Tampa	Education: high – in academia; range from professor to instructor	Data analysis: reading and rereading transcripts in relation	Included academic work/teaching/writing, arts, crafts, community work and travelling.	well as perceptions of newly retired women
Faculty Development Grant, a University of Tampa Alumni	Ethnicity:	to:	In relation to physical activity, 41% planned	UK applicability: US-/NZ-based study – different social care
Association Faculty Development Grant and a University of Waikato Academic Research Visitor Grant	• White, $n = 31$ • Tongan, $n = 1$	 Meaning of retirement Age of anticipated retirement Post-retirement plans 	to do gardening. 28% of participants (five in their 40s, three in their fifties) planned to do physical activity, ranging from spending more time at the gym to back-packing	systems. However, the concerns could be similar, particular regarding physical health in the future
Quality: lower risk	Other inclusion/exclusion criteria:	 Concerns about retirement 	Concerns about retirement	
	 Married, n=16 Divorced, n=6 Single, n=11 	Theoretical framework: role theory (role of retiree); feminist paradigm	Personal health was a concern for 53% in their 40s but only one participant in her fifties. Three actively promoting their own	
	Setting: employees in universities		good health – one mentioned exercising regularly	

BP, blood pressure; CAPS, Cultural Activity Participation Study; CENEX, Cost-effectiveness Evaluation of a Nutritional supplement and Exercise program for older people; EPIC, European Prospective Investigation of Cancer; HCP, health-care professional; LIR, Learning in Retirement; NA, not applicable; NERS, National Exercise Referral Scheme; NR, not reported; NZ, New Zealand; PAAH, Physical Activity at Home; PhD, Doctor of Philosophy; QoL, quality of life; SOC, Selective Optimisation and Compensation; YMCA, Young Men's Christian Association.

Appendix 8 Applicability sessions feedback form

WE ARE WANTING TO KNOW WHAT HELPS PEOPLE TO BE PHYSICALLY ACTIVE IN THEIR RETIREMENT.

- We have found lots of research on adults aged 50 or older but very little on people specifically around retirement age.
- We are wanting to know whether people may want or need different things around the time they retire, to people who are older.
- Physical activity can include sport, exercise sessions, walking, swimming, gardening, strenuous housework, voluntary work.
- Please think about what you may have wanted or needed around the time you retired.

1. Are there any types of programmes for older people which would be NOT appropriate for people who are about to retire or who have recently retired?

Please put a cross in the box for any of the interventions below that you think would NOT be relevant to people about to retire or who have recently retired.

1. Training doctors to make sure that exercise is	
mentioned in doctor-patient consultations	
2. Community advertising campaigns/free bus passes	
3. Programmes in the home (someone telephoning to	
give advice, advice by email/internet, or advice and information by post)	
4. Giving out pedometers as part of a home programme	
5. Advice/counselling sessions by a GP or an exercise professional	
6. Individual training sessions at community centre or a	
gym	
7. Group classes/workshops/walks/swimming sessions.	

Are there any which you think people around retirement age would prefer?

2. What influences the amount of physical activity that people do just before or just after retirement?

Do you think that these factors (which have been mentioned in research) would influence whether someone around retirement age would take part in physical activity?

Please put a tick against any that you think would be important.

Please put a cross against any that you don't think would be important.

	√ or X
Increased time or freedom to focus on yourself.	
2. A lack of time.	
3. The need to keep mind and/or body active.	
4. The need to continue a strong "work ethic".	
5. A lack of engagement with activity in general.	
6. A lack of familiarity with or scepticism regarding gyms	
7. A desire for a healthy/well-functioning/ attractive body/healthy mind.	
8. A desire to resist negative ageing stereotypes.	
9. A lack of motivation to leave the house.	
10. The opportunity to take up new "healthy" activities.	
11. A need or wish to go out and meet people.	
12. Feelings of guilt in taking time for yourself.	
13. A lack of funds	
14. Seeing yourself as an active person	
15. Having a good understanding of the health, psychological, and social benefits.	

16. Prioritising a partner's preferred activities or non-activity rather than your own.	
17. Caring responsibilities (for example grandchildren or a partner) taking priority over activities.	

What are the numbers of the FIVE most important factors do you think?

What are the FIVE least important factors do you think?

3. What do you think would influence whether someone around retirement age would take part in physical activity?

Do you think that these factors (which have been mentioned in research) would influence whether someone around retirement age would take part in a physical activity programme if one was offered?

Please put a tick against any that you think would be important.

Please put a cross against any that you don't think would be important.

	1
	√ or X
1. Poor understanding of or identification with health messages.	
2. Worries about negative consequences of exercise such as	
injury.	
3. Sessions are seen as too structured.	
4. Sessions are free or have a low cost.	
5. Sessions are flexibly scheduled.	
6. A feeling of being outnumbered by or less competent than the	
opposite sex or younger participants.	
7. The intervention is seen as appropriate to ones sex or culture.	
8. Worries about exposing the ageing body or body image	
issues.	
9. Stigma due to age.	
10. Embarrassment due to lack of capability.	
11. The sessions provide enjoyment, fun.	
12. The sessions provide a social element.	
13. "Nagging" from spouse.	
14. The health promotion message has come from a trusted	
source (such as a GP).	
15. A personal invitation to take part has been received.	

16. The sessions provides routine or structure.
17. The sessions provide a challenge/competition.
18. The activity takes place in a non-threatening environment.
19. Gives the opportunity to be outdoors.
20. The intervention is designed and organised for the right age
group.
21. There is a gradual introduction to difficult tasks.
22. You have experienced health/psychological benefits from
physical activity.
23. You have a sense of "communitas", or a sense of ownership.
24. Your GP has discussed the benefits of an exercise
programme.
25. The instructor is a similar age to participants.
26. The instructor identifies with participants and their needs.
27. The instructor provides encouragement, particularly during
initial sessions.
29. There is encouragement from spouse/family/friends to take
part.
30. There is an opportunity to share experiences and concerns
or receive support from others of a similar age group.

What are the numbers of the FIVE most important factors do you think?

What are the FIVE least important factors do you think?

MANY THANKS FOR GIVING US YOUR THOUGHTS

EME HS&DR HTA PGfAR

PHR

Part of the NIHR Journals Library www.journalslibrary.nihr.ac.uk

This report presents independent research funded by the National Institute for Health Research (NIHR). The views expressed are those of the author(s) and not necessarily those of the NHS, the NIHR or the Department of Health