



<u>Title:</u> A tailored, cognitive behavioural approach intervention for mild to moderate anxiety and/or depression in people with chronic obstructive pulmonary disease (COPD): A randomised controlled trial





STUDY COLLABORATORS

Full Title A tailored, cognitive behavioural approach

intervention for mild to moderate anxiety and/or depression in people with chronic obstructive pulmonary disease (COPD): A randomised

controlled trial

Short Title/Acronym TANDEM (Tailored intervention for Anxiety and

Depression Management in COPD) trial

Sponsor Queen Mary, University of London

Contact person of the above sponsor

organisations is: Mays Jawad

R&D Operations Manager Queen Mary Innovation Centre

Joint Research Management Office (JRMO) Lower Ground Floor, 5 Walden Street

London E1 2EF

Tel: 020 7882 7275

Fax: 020 7882 7276 (Internal: 13-7276) Email: research.governance@qmul.ac.uk

Sponsor's reference ReDA 011674

REC Reference 17/LO/0095

Funding Reference 13/146/02

Trial registration ISRCTN59537391

Date of registration 20/03/2017

Chief Investigator Professor Stephanie Taylor

Centre for Primary Care and Public Health

Blizard Institute

Queen Mary University of London (QMUL)

s.j.c.taylor@qmul.ac.uk

020 7882 2495

Co-Chief Investigator Professor Hilary Pinnock

University of Edinburgh

Teviot Place, Edinburgh, EH8 9AG





0131 650 3237

Hilary.Pinnock@ed.ac.uk

TANDEM Project Manager

Dr Ratna Sohanpal,

Centre for Primary Care and Public Health, QMUL, r.sohanpal@qmul.ac.uk 0207 882 2492

Co-investigators

Ms Julia Neal, Director of Education and Training, Education for Health, J.Neal@educationforhealth.org

Dr Karen Heslop-Marshall, Respiratory Nurse Consultant, NIHR Clinical Research Fellow, Newcastle University, Karen.Heslop@nuth.nhs.uk

Dr Melanie Smuk, Senior Statistician, Lecturer in Medical Statistics, Centre for Primary Care and Public Health, QMUL m.smuk@qmul.ac.uk

Dr Moira J Kelly, Qualitative Research Lead, Centre for Primary Care and Public Health, QMUL, m.j.kelly@qmul.ac.uk

Dr Andy Healey, Senior Research Fellow, King's College London, Health economics lead, andy.healey@kcl.ac.uk

Professor Stefan Priebe, Professor of Social Community & Psychiatry, QMUL, s.priebe@gmul.ac.uk

Professor Mike Roberts, Programme Director for Education. General and Respiratory Physician, QMUL, c.m.roberts@qmul.ac.uk

Dr Sarah Saqi-Waseem, Consultant Clinical Psychologist, sarah.saqi-waseem@nhs.net

Dr Ratna Sohanpal, Post-doctoral researcher, Centre for Primary Care and Public Health, QMUL, r.sohanpal@qmul.ac.uk

Dr Liz Steed, Lecturer in Health Psychology, Centre for Primary Care and Public Health, QMUL, e.a.steed@qmul.ac.uk

Professor Sally Singh, Head of Cardiac and Pulmonary Rehabilitation, Consultant Clinical Scientist, University Hospitals of Leicester NHS Trust, sally.singh@uhl-tr.nhs.uk





Mr Chris Warburton, Patient Advisor, chris@working.co.uk

Dr Patrick White, Reader in Primary Care Respiratory Medicine, King's College London, patrick.white@kcl.ac.uk

Professor Martin Underwood, Director, Warwick Clinical Trials Unit, Warwick University, M.Underwood@warwick.ac.uk

Steering committee comprises the co-investigators listed above.

Independent Trial Steering Committee (ITSC)

Data Management and Ethics Committee (DMEC)

Research sites - Pulmonary rehabilitation (PR) services in NHS Trusts

- (1) Community cardio-respiratory service, St Mary's Hospital, Imperial College Healthcare NHS Trust.
- **(2)** Acute COPD Early Response Service (ACERS), Homerton University Hospital NHS Foundation Trust.
- (3) Glenfield General Hospital, University Hospitals of Leicester NHS Trust
- **(4)** Loughborough Hospital, Leicestershire Partnership NHS Trust (in principle)

Research sites - Clinical Commissioning Groups (CCGs)

(1) NHS Brent CCG, NHS Central London CCG, NHS Ealing CCG, NHS Hammersmith & Fulham CCG, NHS Harrow CCG, NHS Hounslow CCG, NHS Hillingdon CCG, NHS West London CCG - Partners with Imperial NHS Trust

The CCGs in northwest London have formed two groupings:

(i) CWHHE collaborative: NHS Central London CCG, NHS Ealing CCG, NHS Hammersmith & Fulham CCG, NHS Hounslow CCG, and NHS West London CCG

Committees

Pilot trial sites





- (ii) BHH federation: NHS Brent CCG, NHS Harrow CCG and NHS Hillingdon CCG
- **(2)** Hackney and City CCG Partner with Homerton Hospital NHS Trust -
- (3) West Leicestershire CCG, Leicester City CCG, East Leicestershire and Rutland CCG Partners with University Hospitals of Leicester NHS Trust

Main trial sites

Research sites - Pulmonary rehabilitation (PR) sites in NHS Trusts

- (1) Guy's and St Thomas' NHS Foundation Trust (GSTT)
- (2) King's College Hospital NHS Foundation Trust (KCH)
- (3) Atrium Health Ltd, Centre for Exercise and Health, University Hospitals Coventry and Warwickshire NHS trust (UHCW)
- (4) South Warwickshire Rehab service, South Warwickshire NHS Foundation Trust (SWFT)
- (5) Community cardio-respiratory service, St Mary's and St Charles Hospital, Imperial College Healthcare NHS Trust (ICHNT)
- (6) Glenfield General Hospital, University Hospitals of Leicester NHS Trust (UHL), Loughborough University (National Centre for Sport & Exercise Medicine (NCSEM)
- (7) Acute COPD Early Response Service (ACERS), Homerton University Hospital NHS Foundation Trust (HUHFT).
- (8) Sandwell and West Birmingham Hospitals NHS Trust (SWBH)
- **(9)** Loughborough hospital, Leicestershire Partnership Trust (LPT)
- (10) Berkshire Healthcare NHS Foundation Trust (BH)
- (11) Southern Health NHS Foundation Trust (SHFT)
- (12) North Bristol NHS Trust (NBT)





Research sites- Clinical Commissioning Groups (CCGs).

- (1) NHS Southwark CCG, NHS Lambeth CCG, NHS Wandsworth CCG Partners with Guys and St Thomas NHS Trust and King's College Hospital NHS Foundation Trust
- **(2)** Coventry and Rugby CCG Partners with University Hospitals Coventry and Warwickshire NHS Trust
- (3) South Warwickshire CCG Partners with South Warwickshire NHS Foundation Trust
- **(4)** NHS Brent CCG, NHS Central London CCG, NHS Ealing CCG, NHS Hammersmith & Fulham CCG, NHS Harrow CCG, NHS Hounslow CCG, NHS Hillingdon CCG, NHS West London CCG Partners with Imperial NHS Trust

The CCGs in northwest London have formed two groupings:

- (i) CWHHE collaborative: NHS Central London CCG, NHS Ealing CCG, NHS Hammersmith & Fulham CCG, NHS Hounslow CCG, and NHS West London CCG
- (ii) BHH federation: NHS Brent CCG, NHS Harrow CCG and NHS Hillingdon CCG
- **(5)** West Leicestershire CCG, Leicester City CCG, East Leicestershire Partners with University Hospitals of Leicester NHS Trust
- **(6)** Hackney and City CCG Partner with Homerton Hospital NHS Foundation Trust –
- (7) Sandwell and West Birmingham CCG Partner with Sandwell and West Birmingham Hospitals NHS Trust
- (8) NHS Bracknell and Ascot CCG; NHS Newbury & District CCG; NHS North and West Reading CCG; NHS Slough CCG; Windsor, Ascot and Maidenhead CCG; Wokingham CCG Partners with Berkshire Healthcare NHS Foundation Trust
- (9) NHS West Hampshire CCG Partner with SHFT
- (10) NHS Bristol, North Somerset and South Gloucester CCG Partner with NBT





Clinical Research Networks

- (1) CRN North Thames covers Homerton University Hospital NHS Foundation Trust.

 Noclor Partners supports research in mental and community Trusts, Primary Care and CCGs. Partners are CRN North Thames,
- **(2)** CRN North West London covers Imperial College Healthcare NHS Trust
- **(3)** CRN East Midlands covers University Hospitals of Leicester NHS Trust
- (4) CRN South London covers Guy's and St Thomas' NHS Foundation Trust and King's College Hospital NHS Foundation Trust
- (5) CRN West Midlands covers University Hospitals Coventry and Warwickshire NHS trust and South Warwickshire NHS Foundation Trust, Sandwell and West Birmingham Hospitals NHS Trust
- **(6)** CRN Thames Valley and South Midlands covers Berkshire Healthcare NHS Foundation Trust
- (7) CRN Wessex covers SHFT
- (8) CRN West of England covers NBT





Contents Page

STUDY COLLABORATORS	2
Contents Page	
1. GLOSSARY of Terms and Abbreviations	10
2. SIGNATURE PAGE	13
3. SUMMARY/SYNOPSIS	15
4. INTRODUCTION	
5. STUDY AIM AND OBJECTIVES	23
6. STUDY DESIGN	24
7. METHODS: Participants, intervention outcomes	24
7.1 Study setting	
7.2 Eligibility criteria	24
7.2.1 Inclusion Criteria - Patients	
7.2.2 Exclusion Criteria - Patients	25
7.2.3 Inclusion Criteria – Carers	26
7.2.4 Exclusion Criteria - Carers	26
7.3 Interventions	26
7.3.1 TANDEM intervention	26
7.3.2 Usual care/practice	29
7.4 Study outcomes	30
7.4.1 Trial outcomes	30
7.4.2 Process outcomes	32
7.4.3 Health economic outcomes	33
7.5 Potential Participant and Participant timeline/Study Visits	35
7.5.1 Patient & Carer Potential Participant and Participant Timelin	e/Study visits
7.5.2 CBA Facilitator & other stakeholder Timeline Interviews/ Fig.	•
Assessment	
7.5.3 Criteria for discontinuation	37
7.5.4 End of Study Definition	
7.6 Sample size	
7.6.1 Trial sample size calculation	
7.6.2 Sample size for fidelity assessment	37
7.6.3 Sampling and sample size for qualitative interviews	38
7.7 Recruitment	
7.8 Retention/ withdrawal from the Study	
8. METHODS: Assignment of interventions in trial	
8.1 Allocation	51
8.2 Blinding	
9. METHODS: Data collection, management and analysis	
9.1 Data collection methods	52
9.2 Data management	54
9.3 Statistical methods	
9.4 Process evaluation methods and analysis	57





9.5 Health economic methods and analysis	61
10. METHODS: Monitoring	61
10.1 Data monitoring committee and Independent Trial committees	
10.3 Auditing	63
10.4 Safety consideration/Risk protocols	63
10.5 Harms/Safety reporting	64
11. ETHICS	66
12. FINANCE AND FUNDING	67
13. INDEMNITY	68
14. DISSEMINATION POLICY	68
15. REFERENCES	70
16. APPENDICIES	75
16.1 Gantt Chart	75





1. GLOSSARY of Terms and Abbreviations

AE Adverse Event

AOB Any other business
AR Adverse Reaction

ARNS Association of Respiratory Nurse Specialists

ASR Annual Safety Report

BAI Becks Anxiety Inventory

BELLA Better living with long term airways disease study

BDI-II Becks Depression Inventory

B-IPQ Brief Illness Perception Questionnaire

CA Competent Authority

CAT COPD Assessment Test

CBA Cognitive Behavioural Approach
CBT Cognitive Behavioural Therapy
CCQ Clinical COPD questionnaire

Cl Chief Investigator

CLAHRC Collaboration for Leadership in Applied Health Research Care

COPD Chronic Obstructive Pulmonary Disease

COPERS Coping with persistent pain, effectiveness research into self-

management study

CPCPH Centre for Primary Care and Public Health

CRF Case Report Form

CRO Contract Research Organisation

CRN Clinical Research Network

CRQ-SAS Self-administered Chronic Respiratory Questionnaire-

CRQ-SR Chronic Respiratory Questionnaire-Self Reported

DAFS Data abstraction forms

DM Data Management

DMEC Data Monitoring and Ethics Committee

EC European Commission

EQ-5D-5L is a standardised instrument for use as a measure of health

outcome

Page 10 of 76 IRAS: 216048





GAfREC Governance Arrangements for NHS Research Ethics

Committees

GCP Good Clinical Practice

GP General Practice

HADS Hospital Anxiety and Depression Scale

HCP Health Care Professional

HE Health economics

HES Hospital Episode Statistics

heiQ Health Education Impact Questionnaire

HSCIC Health and Social Care Information Centre

HRA Health Research Authority

HTA Health Technology Assessment funding body

ICF Informed Consent Form
IG Information Governance

IPQ-R Illness Perception Questionnaire Revised
IRAS Integrated Research Application System

JRMO Joint Research Management Office mMRC Modified Medical Research Council

MRC Medical Research Council

NHS REC National Health Service Research Ethics Committee

NHS R&D National Health Service Research & Development

ONS Office of National Statistics

Participant An individual who takes part in a clinical trial

PA Personal Assistant

PCTU Pragmatic Clinical Trials Unit

PFSDQ-M Pulmonary function related activity questionnaire

PI Principal Investigator

PIS Participant Information Sheet
PHQ Patient Health Questionnaire
PPI Patient and Public Involvement

PR Pulmonary rehabilitation

QA Quality Assurance
QC Quality Control

QMUL Queen Mary University of London

RCT Randomised Controlled Trial
REC Research Ethics Committee





RNS Respiratory Nurse Specialist

RSD Requirements Specification Document

SAE Serious Adverse Event

SDV Source Document Verification

SGRQ St George's Respiratory Questionnaire

SOP Standard Operating Procedure

SPIRIT Standard Protocol Items: Recommendations for Interventional

Trials checklist

SSA Site Specific Assessment

STAI State-Trait Anxiety Inventory

TIDieR Template for Intervention Description and Replication checklist

TMG Trial Management Group

TSC Trial Steering Committee

TSU Time Use Survey

UCL University College London

VAS Visual Analogue Scale

VOLUME Volunteering in Mental Health Care for People with Psychosis

WEMWBS Warwick-Edinburgh mental Wellbeing Scale

YCB Yvonne Carter Building
ZBI Zarit Burden Interview





2. SIGNATURE PAGE

Chief Investigator Agreement

The clinical study as detailed within this research protocol (Version 7.0, dated 4 March 2019), or any subsequent amendments will be conducted in accordance with the Research Governance Framework for Health & Social Care (2005), the World Medical Association Declaration of Helsinki (1996) and the current applicable regulatory requirements and any subsequent amendments of the appropriate regulations.

Chief Investigator Name: Professor Stephanie Taylor

Chief Investigator Site: Queen Mary University of London

Stephanie laybr

Signature and Date: 29 May 2019

Co - Chief Investigator Agreement

The clinical study as detailed within this research protocol (Version 7.0, dated 4 March 2019) or any subsequent amendments will be conducted in accordance with the Research Governance Framework for Health & Social Care (2005), the World Medical Association Declaration of Helsinki (1996) and the current applicable regulatory requirements and any subsequent amendments of the appropriate regulations.

Chief Investigator Name: Professor Hilary Pinnock

Chief Investigator Site: Queen Mary University of London / University of

Edinburgh

Signature and Date: 29 May 2019

Iplany Humod





<u>Statistician sign-off</u>
The clinical study as detailed within this research protocol (Version 7.0, dated 4 March 2019, or any subsequent amendments will be conducted in accordance with the Research Governance Framework for Health & Social Care (2005), the World Medical Association Declaration of Helsinki (1996) and the current applicable regulatory requirements and any subsequent amendments of the appropriate regulations.

Statistician Name: Dr Melanie Smuk

Statistician Site: Queen Mary University of London

Signature and Date: 26 Feb 2019





3. SUMMARY/SYNOPSIS

Short Title	TANDEM (Tailored intervention for ANxiety and DEpression Management in COPD)
Public title	Working together against COPD
Health condition(s) or problem(s) studied	Mild to moderate anxiety and /or depression in people with moderate, severe or very severe chronic obstructive pulmonary disease (COPD)
Primary registry and trial identifying number	ISRCTN registry. Registration number - 59537391
Countries of recruitment	England
Research Sites	PHASE II - INTERNAL PILOT & FEASIBILITY STUDY
	Pulmonary rehabilitation sites within NHS Trusts
	(1) Community cardio-respiratory service, St Mary's Hospital, Imperial College Healthcare NHS Trust.
	(2) Acute COPD Early Response Service (ACERS), Homerton University Hospital NHS Foundation Trust.
	(3) Glenfield General Hospital, University Hospitals of Leicester NHS Trust
	(4) Loughborough Hospital, Leicestershire Partnership NHS Trust (in principle)
	Clinical Commissioning Groups (CCGs)
	(1) NHS Brent CCG, NHS Central London CCG, NHS Ealing CCG, NHS Hammersmith & Fulham CCG, NHS Harrow CCG, NHS Hounslow CCG, NHS Hillingdon CCG, NHS West London CCG - Partners with Imperial NHS Trust
	The CCGs in northwest London have formed two groupings: (i) CWHHE collaborative: NHS Central London CCG, NHS Ealing CCG, NHS Hammersmith & Fulham CCG, NHS Hounslow CCG, and NHS West London CCG
	(ii) BHH federation: NHS Brent CCG, NHS Harrow CCG and NHS Hillingdon CCG
	(2) Hackney and City CCG - Partner with Homerton Hospital NHS Trust -
	(3) West Leicestershire CCG, Leicester City CCG, East





Leicestershire and Rutland CCG - Partners with University Hospitals of Leicester NHS Trust

PHASE III - MAIN TRIAL

Pulmonary rehabilitation (PR) sites in NHS Trusts

- (1) Guy's and St Thomas' NHS Foundation Trust (GSTT)
- (2) King's College Hospital NHS Foundation Trust (KCH)
- (3) Atrium Health Ltd, Centre for Exercise and Health, University Hospitals Coventry and Warwickshire NHS trust (UHCW)
- **(4)** South Warwickshire Rehab service, South Warwickshire NHS Foundation Trust (SWFT)
- **(5)** Community cardio-respiratory service, St Mary's and St Charles Hospital, Imperial College Healthcare NHS Trust (ICHNT)
- **(6)** Glenfield General Hospital, University Hospitals of Leicester NHS Trust (UHL), Loughborough University (National Centre for Sport & Exercise Medicine (NCSEM)
- **(7)** Acute COPD Early Response Service (ACERS), Homerton University Hospital NHS Foundation Trust (HUHFT).
- (8) Sandwell and West Birmingham Hospitals NHS Trust (SWBH)
- **(9)** Loughborough hospital, Leicestershire Partnership Trust (LPT)
- (10) Berkshire Healthcare NHS Foundation Trust (BH)
- (11) Southern Health NHS Foundation Trust (SHFT)
- (12) North Bristol NHS Trust (NBT)

Clinical Commissioning Groups (CCGs)

- (1) NHS Southwark CCG, NHS Lambeth CCG, NHS Wandsworth CCG Partners with Guys and St Thomas NHS Trust and King's College Hospital NHS Foundation Trust
- (2) Coventry and Rugby CCG Partners with University Hospitals Coventry and Warwickshire NHS Trust
- (3) South Warwickshire CCG Partners with South Warwickshire NHS Foundation Trust





	(4) NHS Brent CCG, NHS Central London CCG, NHS Ealing CCG, NHS Hammersmith & Fulham CCG, NHS Harrow CCG, NHS Hounslow CCG, NHS Hillingdon CCG, NHS West London CCG - Partners with Imperial NHS Trust The CCGs in northwest London have formed two groupings: (i) CWHHE collaborative: NHS Central London CCG, NHS Ealing CCG, NHS Hammersmith & Fulham
	CCG, NHS Hounslow CCG, and NHS West London CCG (ii) BHH federation: NHS Brent CCG, NHS Harrow CCG and NHS Hillingdon CCG
	(5) West Leicestershire CCG, Leicester City CCG, East Leicestershire - Partners with University Hospitals of Leicester NHS Trust
	(6) Hackney and City CCG - Partner with Homerton Hospital NHS Foundation Trust –
	(7) Sandwell and West Birmingham CCG – Partner with Sandwell and West Birmingham Hospitals NHS Trust
	(8) NHS Bracknell and Ascot CCG; NHS Newbury & District CCG; NHS North and West Reading CCG; NHS Slough CCG; Windsor, Ascot and Maidenhead CCG; Wokingham CCG – Partners with Berkshire Healthcare NHS Foundation Trust
	(9) NHS West Hampshire CCG – Partner with SHFT
	(10) NHS Bristol, North Somerset and South Gloucester CCG – Partner with NBT
Objectives/Aims	To refine, pilot and evaluate a tailored, psychological cognitive behavioural approach (CBA) intervention, which links into, and optimises the benefits of routine pulmonary rehabilitation (PR), with the aim of reducing mild/moderate anxiety and/or depression in people with moderate to very severe COPD.
Interventions	The TANDEM intervention to optimise the potential synergy between the psychological one-to-one CBA intervention and PR. The CBA intervention will precede PR and target individuals' cognitions and behaviours associated with anxiety and depression to decrease psychological morbidity and increase self-efficacy (confidence) and motivation among patients with moderate to very severe COPD to attend and complete PR
Main Inclusion and exclusion criteria	 Inclusion Criteria - Patients Adults with a confirmed diagnosis of COPD, post
	bronchodilator FEV1/FVC ratio <70%

Page 17 of 76 IRAS: 216048





- Moderate, severe or very severe COPD severity on spirometry, FEV1 <30-80% predicted.
- Patients with probable mild or moderate anxiety as determined by the Hospital Anxiety and Depression Scale (ref85,86) Anxiety Subscale (HADS-A) scores ≥8 to ≤15; and/or probable mild or moderate depression as determined by Hospital Anxiety and Depression Scale Depression Subscale (HADS-D) scores ≥8 to ≤15
- Eligible to attend assessment appointment at their local pulmonary rehabilitation service at the time of randomisation i.e.: 12 months have elapsed since last undertook PR or participant has another indication for PR referral (e.g. recent deterioration; recent hospitalisation with an acute exacerbation of COPD)
- Patients who have been offered PR previously but declined the offer or did not complete PR will be included

Exclusion Criteria - Patients

- Patients with both HADS-A score and a HADS-D score <8 (within normal range)
- Unable to give valid consent
- HADS depression or anxiety subscale score greater than 15 (suggestive of possible severe anxiety/depression)
- If a referral to PR has been made, the patient is ineligible if they have agreed to attend PR sessions and are to commence < 4/52 at screening visit, (as confirmed in a PR appointment letter or by the PR team). The rationale for this exclusion is that the participant will not have time to receive a sufficient dose of the intervention prior to starting PR.
- Severe uncontrolled psychological or psychiatric disorder that would make them unsuitable for the intervention
- Ineligible for pulmonary rehabilitation at their local PR service at the time of randomisation (typically if they had undertaken a course of PR in the last 12 months and there were no new clinical indications for PR ref41) NB. A comorbidity so severe it would prevent the patient from engaging fully in the intervention/ control
- Patients with moderate/severe cognitive impairment
- In receipt of a psychological intervention primarily directed at helping to manage anxiety or depression in the last 6 months (NB those on antidepressants/ anxiolytics not excluded) or in receipt of a referral for a psychological treatment (e.g. CBT therapy) for management of anxiety or depression (NB receipt of counselling for bereavement, smoking cessation not excluded)
- Patients currently involved in another clinical trial related to COPD (to reduce study participation burden on participants).
- Not sufficiently fluent in English to be able to complete the questionnaires (NB the questionnaires are supervised self-complete, but can be read to participants if





	necessary, so poor literacy would not exclude individuals who are otherwise sufficiently fluent in English).
	 Inclusion Criteria – Carers Identified by a participant with COPD in the study as a 'particular family caregiver or friend who helps them' whom they would be happy for us to invite to join the study
	 Exclusion Criteria - Carers Unable to give valid consent Not sufficiently fluent in English to be able to complete the questionnaires.
Methodology/Study type	Phase II (internal pilot and feasibility study) A pilot RCT with process evaluation. The intention is that this will be an internal pilot, unless significant changes to the intervention are necessitated making this inappropriate.
	Phase III (main trial) A randomised controlled trial. The study will also assess the cost-effectiveness of the intervention and we will conduct a parallel process evaluation
Date of first enrolment	Potentially 1 st March 2017 (for Phase II - internal pilot and feasibility study)
Number of Participants/Patients/	Phase II – Internal pilot and feasibility study Target- 45 patients
Target sample size	Phase III – Main trial Target – 430 patients
Primary outcome(s)	
	Target – 430 patients

Page 19 of 76 IRAS: 216048





Process evaluation data collection and analysis (Intervention fidelity and qualitative methodology, data collection and analysis) Health economics	for continuous outcomes, odds ratios for binary outcomes) with a 95% confidence interval and a two-sided p-value. Outcomes at 6 and 12 months will be analysed using a mixed-effects regression model that will account for correlation within CBA facilitators, and correlation between outcomes at 6 and 12 months. This approach will provide unbiased estimates even if some participants only provide data at one of the two time points. Analyses will adjust for the outcome measured at baseline whenever possible. The aim of the process evaluation is to examine the processes by which the intervention and trial is conducted and implemented and consider the effect of these on the outcomes of the study. Thus informing implementation if the trial is successful or assisting interpretation of findings if not. A process evaluation will be conducted within both the pilot and main trials. For further details see Section 7 and 9.
data collection and analysis	main trial, with unit costs and instrumentation (i.e. the adapted Client Service Receipt Inventory) required for the measurement of resource use developed during the Phase II. The economic analysis will assess whether the addition of a tailored psychological intervention, combined with the availability of standard PR, is likely to be a cost-effective use of resources. For further details see Section 9.5.
Proposed Start Date	Internal pilot and feasibility study - 1st March 2017 Main trial (if internal pilot is successful) – 1st May 2018
Proposed End Date	Internal pilot and feasibility study - 30 th November 2017 Main trial (if internal pilot is successful) – 30th June 2020
Study Duration	Internal pilot and feasibility study – 9 months Main trial (if internal pilot is successful) – 37 months





4. INTRODUCTION

Background and rationale

Chronic obstructive pulmonary disease (COPD) is characterised by progressive, irreversible obstruction of the airways which, in the UK, is predominantly due to cigarette smoking.[1] It affects up to one in four adults by the age of 80 years,[2] and is a leading cause of death and disability in high-, middle- and low-income countries.[3, 4] COPD is a national priority clinical area,[5] with a call for action to improve quality of life and outcomes of patients with COPD. It is a common cause of emergency admissions and one of the most costly inpatient conditions to be treated by the NHS.[5] Death rates from COPD in the UK are almost double the EU average.[5]

The physical and psychological burden of COPD

Many people with COPD are affected by anxiety and/or depression.[5-7] The prevalence of depression increases with severity of COPD:[8] patients with severe COPD have 2.5 times the risk of developing depression compared to those with mild disease. Anxiety is reported across all ranges of COPD severity, with cited prevalence ranging from 10 to 50%.[9] It is associated with lower levels of self-efficacy, persistent smoking, impaired health status and worse physical functioning.[10, 11] Both anxiety and depression are associated with an increased likelihood of exacerbations, more frequent and longer hospital admissions, and reduced survival.[10, 12-15] Although depression is common in COPD it is widely reported as being under recognised and undertreated.[16, 17]

Pulmonary rehabilitation: an effective intervention (for those who attend)

A core function of pulmonary rehabilitation (PR) is to alleviate the disability associated with the disease, primarily through a package of exercise training and disease specific education, which attempts to break the cycle of physical disability with the associated anxiety, despondency, inactivity and isolation.[18, 19] PR results in a 'moderately large and clinically significant' relief of dyspnoea and fatigue, increase in exercise tolerance, improvement in emotional function, enhancement of the patients' sense of control over their condition,[19, 20] and a reduction in depression and anxiety.[21] However, there are reports of poor participation[22-25] and completion[22, 26, 27] from studies of PR - particularly amongst anxious and depressed people.[22, 28]

Psychological interventions in COPD

Management of psychological problems such as anxiety and depression in COPD remains poor. Key issues include health care professionals (HCPs) feeling ill equipped to deal with emotional difficulties resulting from physical illness, stigma relating to the use of psychiatric or psychological services, and interpretation by patients that referral for psychological help undermines the validity their symptoms. Guidelines for the management of anxiety and depression in those with physical health conditions recommend psychological treatment, pharmacological treatment or both in combination.[29, 30] Cognitive behavioural therapy (CBT) is an evidence based treatment which explores the links between situations thoughts, feelings, physical symptoms and behaviour. By developing new skills, unhelpful thoughts and behaviours can be challenged and changed. Once skills are acquired patients are empowered to use the techniques they have learnt in similar situations. CBT is





recommended for the treatment of many mental health problems including both anxiety and depression,[30] and it improves anxiety and depression in a number of physical conditions[31, 32] including COPD.[33-35]

Combining psychological interventions and pulmonary rehabilitation

A recent systematic review found evidence of possible benefit from interventions which combine exercise with psychological and lifestyle interventions in COPD,[36] and a small randomised trial (n=41) suggested that a course of CBT after PR reduced anxiety and panic.[37] NICE guidance for co-morbid mild/moderate depression in people with a chronic physical health problem recommends combined physical activity, individualised CBT and/or group psychoeducation.[29]

We aim to evaluate a cognitive behavioural approach (CBA) intervention that draws on self-regulation theory[38] and necessity-concerns framework.[39] It builds on the research team's experience of developing several evidence-based interventions:

- the cognitive behavioural intervention developed by Heslop-Marshall for anxiety in COPD,[40]
- our positive trial of training physiotherapists to deliver CBT-based interventions in low back pain,[31]
- our successful experience developing psychological support within a PR service,[41] and
- practical self-management advice drawn from the content of our successful SPACE manual;[42]

We will train respiratory HCPs with experience of managing individuals with COPD, to deliver the CBA intervention to address mild/moderate anxiety and/or depression in people with moderate to very severe COPD who are eligible for a course of routine pulmonary rehabilitation (PR) at their local service. The TANDEM CBA intervention will thus precede and "bolt on to" the opportunity for the participant to attend routine pulmonary rehabilitation.

Preliminary work

The TANDEM study is funded by the National Institute of Health Research Health Technology Assessment Programme (NIHR HTA) and comprises three phases.

In Phase I (completed and NOT the subject of this protocol) we developed the TANDEM CBA intervention manual; refined the intervention as a result of focus groups/individual interviews with patients, carers, and health care professionals (HCPs); and conducted a pre-pilot study in which the intervention was delivered to six patients with mild to moderate depression and/or anxiety and their carers followed by a qualitative evaluation among those who received the intervention and those who delivered the intervention.

Phase I also comprised liaising and confirming recruitment of PR sites, CCGs, GP practices and intermediate and secondary care for the main trial.

The findings of Phase I have informed the refined TANDEM CBA intervention (described in section 7.3.1) which will now undergo evaluation in the internal pilot and feasibility study (Phase II) and main randomised controlled trial (RCT) (Phase III). Phases II and III are the focus of this protocol.

The SPIRIT (Standard Protocol Items: Recommendations for Intervention Trials) 2013 Statement (http://www.spirit-statement.org/spirit-statement/) provides

<<Version 8.0>> << 29 May 2019 >> <<TANDEM trial >>

Page 22 of 76 IRAS: 216048





recommendations for a minimum set of scientific, ethical, and administrative elements that should be addressed in a clinical trial protocol. This protocol has been written to comply with the SPIRIT checklist.

5. STUDY AIM AND OBJECTIVES

Study aim

To refine, pilot and evaluate a tailored, psychological cognitive behavioural approach intervention, which links into, and optimises the benefits of routine pulmonary rehabilitation, with the aim of reducing mild/moderate anxiety and/or depression in people with moderate, severe or very severe COPD.

<u>Phase I – Pre-pilot study –</u> completed as detailed in section 4.

Phase II (Internal pilot and feasibility study) - Aim & objectives

To undertake a feasibility study (consisting of an internal pilot RCT and a process evaluation) to inform: the feasibility of delivering the intervention, the trial processes, and progression to the main trial (Phase III), specifically studying the following:

- a. Recruiting, training, standardising and assessing HCPs to deliver the psychological, one-to-one intervention
- b. Identifying and recruiting eligible patients and their carers (where present)
- c. Recruitment of GP practices and intermediate and secondary care
- d. Intervention acceptability from patient, HCP and organisational perspectives
- e. Patient intervention uptake, attendance, throughput and completion rates
- f. Acceptability of standard pulmonary rehabilitation (PR) as the control intervention
- g. Maintenance of intervention fidelity
- h. Retention of HCPs delivering intervention
- i. Acceptability of data collection from PROM (Patient Reported Outcome Measures)
- j. Testing data collection for the cost-effectiveness analyses
- k. Checking our sample size calculation assumptions
- 1. Informing whether intervention and/or trial adaptations are necessary and consequently whether the pilot should continue as an internal or external design
- m. Refining the process evaluation for the main trial

Phase III (Main Trial) - Aim & objectives

To undertake a randomised controlled trial (and a process evaluation) to:

- Examine the clinical effectiveness of the CBA intervention on clinical outcomes compared to usual care (the offer of pulmonary rehabilitation, PR, alone)
- 2) Examine the process outcomes
- 3) Examine the effect of the CBA intervention on carers (where appropriate)

<<Version 8.0>> << 29 May 2019 >> <<TANDEM trial >>

Page 23 of 76 IRAS: 216048





- 4) Determine the cost effectiveness of the CBA intervention from an NHS and personal social services perspective
- 5) Conduct a process evaluation to inform the implementation of the CBA intervention if the trial is positive, or assist interpretation of findings if it is negative.

Research hypothesis

The TANDEM intervention will optimise the potential synergy between the psychological one to one CBA intervention and PR. The CBA intervention will precede PR and target individuals' cognitions and behaviours associated with anxiety and depression to decrease psychological morbidity and increase self-efficacy (confidence) and motivation among patients with moderate to very severe COPD to attend and complete PR which in itself has a positive effect on anxiety and depression in addition to benefits on quality of life and exercise tolerance. The psychological and physical benefits of the TANDEM intervention and PR are synergistic but even participants who do not engage with PR following the TANDEM intervention will benefit from the CBA intervention.

6. STUDY DESIGN

Phase II

A pilot RCT with process evaluation. The intention is that this will be an internal pilot, unless significant changes to the intervention are necessitated making this inappropriate (further details given in Section 7.5.3).

<u>Phase III</u>

A randomised controlled trial. Patients will be randomised to the TANDEM intervention or usual care. The allocation ratio will be 1.25:1 ratio in favour of the intervention. Randomisation will be performed by stratification by NHS Trust, and using minimisation within each stratum with a random element: this will be done in order to minimise potential imbalances at baseline for anxiety (HADS-A), depression (HADS-D), dyspnoea (mMRC), and smoking.

7. METHODS: Participants, intervention outcomes

7.1 Study setting

Participants will be recruited from primary and secondary care, and from PR services. The intervention will be delivered in participant's own homes, or at a convenient local (usually NHS) facility, and over the phone.

7.2 Eligibility criteria

7.2.1 Inclusion Criteria - Patients

- Adults with a confirmed diagnosis of COPD, post bronchodilator FEV₁/FVC ratio <70%,[1]
- Moderate, severe or very severe COPD severity on spirometry, FEV₁ <80% predicted.[1]
- Patients with probable mild or moderate anxiety as determined by the Hospital Anxiety and Depression Scale [43, 44] Anxiety Subscale (HADS-A) scores ≥8

<<Version 8.0>> << 29 May 2019 >> <<TANDEM trial >>

Page 24 of 76 IRAS: 216048





- to \leq 15; and/or probable mild or moderate depression as determined by Hospital Anxiety and Depression Scale Depression Subscale (HADS-D) scores \geq 8 to \leq 15
- Eligible to attend assessment appointment at their local pulmonary rehabilitation service at the time of randomisation i.e. 12 months have elapsed since last undertook PR or participant has another indication for PR referral (e.g. recent deterioration; recent hospitalisation with an acute exacerbation of COPD)[19]
- Patients who have been offered PR previously but declined the offer or did not complete PR will be included

7.2.2 Exclusion Criteria - Patients

- Patients with both HADS-A score and a HADS-D score <8 (within normal range)
- Unable to give valid consent
- HADS depression or anxiety subscale score greater than 15 (suggestive of possible severe anxiety/depression)
- If a referral to PR has been made, the patient is ineligible if they have agreed to attend PR sessions and are to commence < 4/52 at screening visit, (as confirmed in a PR appointment letter or by the PR team). The rationale for this exclusion is that the participant will not have time to receive a sufficient dose of the intervention prior to starting PR.
- Severe uncontrolled psychological or psychiatric disorder e.g. schizophrenia, bipolar disorder, struggling to cope as a result of their personality disorder, uncontrolled substance abuse (alcoholism, illegal drugs) that would make them unsuitable for the intervention
- Ineligible for pulmonary rehabilitation at their local PR service at the time of randomisation (typically if they had undertaken a course of PR in the last 12 months and there were no new clinical indications for PR[19]
- A co-morbidity so severe it would prevent the patient from engaging fully in the intervention/ control e.g. rheumatoid arthritis or osteoarthritis, multiple sclerosis, chronic widespread pain syndrome, previous cerebral vascular event that patient would not be eligible for pulmonary rehabilitation
- Patients with moderate/severe cognitive impairment
- In receipt of a psychological intervention primarily directed at helping to manage anxiety or depression in the last 6 months (NB those on antidepressants/ anxiolytics not excluded) or in receipt of a referral for a psychological treatment (e.g. CBT therapy) for management of anxiety or depression (NB receipt of counselling for bereavement, smoking cessation not excluded)
- Patients currently involved in another clinical trial related to COPD (to reduce study participation burden on participants).
- Not sufficiently fluent in English to be able to complete the intervention, questionnaires (NB the questionnaires are supervised self-complete, but can be read to participants if necessary, so poor literacy would not exclude individuals who are otherwise sufficiently fluent in English).





7.2.3 Inclusion Criteria - Carers

• Identified by a participant with COPD in the study as a 'particular family caregiver or friend who helps them' whom they would be happy for us to invite to join the study

7.2.4 Exclusion Criteria - Carers

- Unable to give valid consent
- Not sufficiently fluent in English to be able to complete the questionnaires.

7.3 Interventions

7.3.1 TANDEM intervention

The intervention is described below using the Template for Intervention Description and Replication (TIDieR) checklist.[45]

Item 1. Brief name: Provide the name or a phrase that describes the intervention	Tailored ANxiety and DEpression Management in COPD (TANDEM)				
Item 2. Why: Describe any rationale, theory, or goal of the elements essential to the intervention	See pages 19-20. Briefly: CBT is an evidence based treatment often used for managing anxiety and/ or depression. The current cognitive behavioural approach (CBA) intervention draws on the principles of CBT as well as practical self-management skills drawn from the SPACE COPD manual which then links into PR with additional telephone support. The intervention is delivered by respiratory health care professionals experienced in working with people with COPD who will be trained and supervised in delivery of the cognitive behavioural skills needed for the intervention.				
Item 3. What (materials): Describe any physical or informational materials used in the intervention, including those provided to participants or used in intervention delivery or in training of intervention providers. Provide information on where the materials can be accessed	Materials for CBA facilitators - TANDEM manual, - Intervention work sheets – hot cross bun, breathlessness spider diagram, - Videos of CBA skills Materials for Patient participants: British Lung Foundation (BLF) DVD and Booklets http://shop.blf.org.uk/collections/copd - Living well with COPD - First steps to living with COPD booklet (code BK31) - Pulmonary rehabilitation and exercise booklet (code BK27) - TANDEM hand-outs on mood & COPD, anxiety & depression and COPD. SPACE hand-out on managing breathlessness Patients may also be given the following according to their needs - Sex and breathlessness (code FL22) - Going on Holiday with a lung condition (code BK6) - Get self-help leaflets for psychosocial difficulties Carers of participants may be given:				

Page 26 of 76 IRAS: 216048





	 The BLF leaflet: Looking after someone with a lung condition booklet (code BK21) TANDEM hand-outs
	- TANDEM Halid-Outs
Item 4. What (procedures): Describe each of the procedures, activities, and/or processes used in the intervention, including any enabling	HCPs will receive a 3-day training course with between session practice. During delivery of the intervention HCPs will receive fortnightly supervision. Participants in the intervention arm receive between 5 and 8, 30-60 minute long, one to one visits by the TANDEM trained health care professional.
or support activities	The content of the intervention, and skills to deliver it are described in detail in the TANDEM manual.
Item 5. Who provides: For each category of intervention provider (for example, psychologist, nursing assistant), describe	The CBA facilitator training will be delivered by a team of a consultant respiratory nurse and health psychologist with extensive experience of delivering psychological interventions to COPD patients and a clinical psychologist with expertise in CBT. CBA facilitators (trained health care professionals who are
their expertise, background and any specific training given	experienced in dealing with people with COPD e.g. respiratory nurses, physiotherapists, occupational therapists or health psychologists).
	They will all have attended the three-day TANDEM intervention training, practiced the skills and demonstrated competence. They will receive ongoing supervision from a senior clinical psychologist.
Item 6. How: Describe	Facilitator training will be face-to-face group based, with on-going
the modes of delivery	telephone supervision and supported by a written manual.
(such as face to face or	
by some other	The patient intervention will be individual, face to face sessions
mechanism, such as	followed by phone support and reinforced by written materials.
internet or telephone)	
of the intervention and	
whether it was	
provided individually	
or in a group	
Item 7. Where:	The facilitator training will take place in a university or suitable
Describe the type(s) of	training location.
location(s) where the	
intervention occurs,	The patient CBA sessions will take place in study participants'
including any	own homes or in a local health care setting (e.g. community
necessary	respiratory clinic, primary care clinic), according to patient
infrastructure or	preference.
relevant features	
Item 8. When and how	Participants in the intervention arm receive between 5 and 8
much: Describe the	(depending on individual patient need) 30-60 minutes long,
number of times the intervention was delivered and over	weekly, one to one visits by a TANDEM trained health care professional. Following this, participants are given a date to commence routine pulmonary rehabilitation (PR) at their local
	1

Page 27 of 76 IRAS: 216048





what period of time including the number of sessions, their schedule, and their duration, intensity or dose	service. In the gap between the intervention being finished and pulmonary rehabilitation commencing participants receive one to one phone calls by the TANDEM trained health care professional on a weekly basis (duration of each call 10-15 minutes). Weekly phone calls continue whilst the participant is attending PR and for 2 weeks after the completion of PR.
Item 9. Tailoring: If the intervention was planned to be personalised, titrated or adapted, then describe what, why, when, and how	The intervention is tailored to the participants' problems, i.e. depression or anxiety or both, and degree e.g. mild or moderate. Intrinsic to cognitive behavioural approaches is working with individuals' specific problem presentations, thoughts and behaviours. See TANDEM manual for full details.
Item 10. Modifications: If the intervention was modified during the course of the study, describe the changes (what, why, when, and how)	Not applicable
Item 11. How well (planned): If intervention adherence or fidelity was assessed, describe how and by whom, and if any strategies were used to maintain or improve fidelity, describe them	Intervention fidelity will be maintained by assessment and selection of facilitators who demonstrate competence at the end of training as well as providing ongoing clinical supervision by a clinical psychologist. Using a manual with structured intervention sessions and standardised self-completion leaflets will also help to promote fidelity.
Item 12: How well (actual): If intervention adherence or fidelity was assessed, describe the extent to which the intervention was delivered as planned	Intervention fidelity will be addressed in the process evaluation see Section 9.4. Adherence to content will be assessed through CRFs and competence through the adapted CBT Techniques for Palliative Care Practitioners Rating Scale (Mannix)

Prior to start of delivery of the intervention, with participant consent the facilitators will be provided a brief history of the patient comprising participant's demographic information and list of current medications collected at baseline assessment and GP details collected at screening. Participants who are not contactable by phone to arrange the intervention appointments will be sent a reminder letter to contact the facilitator directly. Following completion of intervention delivery (and during delivery of intervention if deemed appropriate by the facilitator)), a CBA case summary letter will be sent (with patient permission) to participant's GP, secondary care and PR team.





<u>Criteria for discontinuing or modifying allocated interventions for a given trial participant (which may be reported as an adverse event)</u>

The CBA intervention and pulmonary rehabilitation are tried and tested evidence-based interventions, though they have not previously been evaluated in combination. We will be alert to the possibility that, due to the progressive nature of COPD, there is potential for patient participants to become increasingly distressed by their situation and their physical condition. We do not envisage this happening but there is a small risk that some participants may become much more anxious or depressed, or (very unlikely but more seriously) may express suicidal intent such that they were at risk of harm to themselves or to others. Throughout the study the CBA facilitators will all receive ongoing supervision from a senior clinical psychologist/Nurse Consultant (trained in CBT) to help them identify and respond appropriately to this possibility. In addition, they are all health care professionals experienced in the management of people with moderate to very severe COPD and will already have been trained to recognise and respond appropriately to the signs and symptoms of severe anxiety or depression.

The development of much worse depressive or anxious symptoms, or suicidal ideation, would be criteria for discontinuing the allocated (CBA) intervention. These will be reported as adverse events which will be recorded and reported in line with ethics committee's and sponsor's requirements. Risk protocols will be followed by CBA facilitators and researchers involved in data collection (see Section 10.3). Only as a last resort where the participant and/or others were in danger would confidentiality be compromised.

<u>Strategies to improve adherence to intervention protocols, and any procedures for monitoring adherence</u>

Adherence to intervention protocols among the CBA facilitators will be conducted through fidelity assessment (explained in Section 9.5). The patient attendance and completion rates for the CBA intervention, and for the subsequent routine PR are study outcomes (see Section 7.4).

Relevant concomitant care and interventions that are allowed

The clinical care provided to study participants outside of the study for the management of their condition/s will continue as normal e.g. attending scheduled health care appointments, taking prescribed medications, including any anxiolytics or antidepressants.

7.3.2 Usual care/practice

Usual care will follow local arrangements for provision of PR to people with COPD referred to the service, and patients will attend the usual multidisciplinary PR course (including any psychological treatment provided routinely in that service). In agreement with the local service (who may prefer to use their own materials), we will provide the British Lung Foundation (BLF) DVD on living with COPD, and booklets on COPD (code BK31) and pulmonary rehabilitation (code BK27) http://shop.blf.org.uk/collections/copd Participants will also be eligible e.g. referral for Improving Access to Psychological Therapies (IAPT) services at the discretion of

<<Version 8.0>> << 29 May 2019 >> <<TANDEM trial >>

Page 29 of 76 IRAS: 216048





their usual healthcare providers. Referral to these services in both arms of the study will be collected with the heath care resource use data.

7.4 Study outcomes

7.4.1 Trial outcomes

The trial outcomes given in the table below will be used in the internal pilot and feasibility study and the main trial. It is possible that the internal pilot may suggest a change in our choice of primary outcome from within this selection of outcomes, in particular indicating use of the BDI II and BAI rather than the HADS-D and HADS-A. The literature on the optimal measure of anxiety and depression in COPD in studies such as this is inconclusive although HADS-A and HADS-D appear to be most frequently used.

Primary outcome	Measure	Source of data (patient/carer/health care records)	Time point collected	Participant- level analysis metric	Method of aggregation
Depression and Anxiety (Co-primary outcomes as specified by	HADS-A, HADS-D	Patient	At screening to assess eligibility; 6 and 12 months after randomisation	change from baseline at 6 months	Difference in means
funder in brief)					
Secondary outcomes	Measure	Source of data (patient/carer/health care records)	Time point collected	Participant- level analysis metric	Method of aggregation
Smoking status	Smoking status questionnaire	Patient	Baseline, 6 and 12 months	Changes from baseline	Difference in means
Depression	BDI-II	Patient	Baseline, 6 and 12 months	Change from baseline	Difference in means
Anxiety	BAI	Patient	Baseline, 6 and 12 months	Change from baseline	Difference in means
Respiratory Health-related quality of life	SGRQ	Patient	Baseline, 6 and 12 months	Change from baseline	Difference in means
Quality of life	EQ-5D-5L	Patient	Baseline, 6 and 12 months	Change from baseline	Difference in means
Illness perceptions about COPD	B-IPQ	Patient	Baseline, 6 and 12 months	Change from baseline	Difference in means
Social engagement	heiQ	Patient	Baseline, 6 and 12 months	Change from baseline	Difference in means
Functional/Social activity	Time Use Survey	Patient	Baseline, 6 and 12 months	Change from baseline	Difference in means





Health care use		Patients and primary care, NHS.data	Baseline (only patient self-report?), 6 and 12 months		
Patient specific cost related variables	Client service receipt inventory	Patient	Baseline, 6 and 12 months		
Carer Burden Interview	ZBI 22 item	Carer	Baseline, 6 and 12 months	Change from baseline	Difference in means
Carer Mental Well-being	WEMWBS 14 item	Carer	Baseline, 6 and 12 months	Change from baseline	Difference in means

Primary outcomes

The rationale for using the HADS-D and HADS-A as the co-primary outcome measures is the validity and reliability of these self-report measures to identify both anxiety and depression in hospital, primary care and community settlings. The measure is preferred by both PR clinicians and patients to the longer BDI/BAI (which is more often used in psychiatric studies). HADS provides clear cut-off scores to indicate the severity of anxiety/depression. It can be used as a screening measure, and is commonly used as such in the PR services involved in this study, and as an index of clinical change, an outcome measure and for research purposes.[43] However, it is possible that the internal pilot and feasibility study may suggest a change in our choice of primary outcome from within this selection of outcomes, in particular indicating use of the BDI II and BAI rather than the HADS-D and HADS-A. The literature on the optimal measure of anxiety and depression in COPD in studies such as this is inconclusive although HADS-A and HADS-D appear to be most frequently used.

Secondary outcomes

The secondary outcomes for patients address the key features of COPD and depression/ anxiety that may be expected to change as a result of CBA/PR:

Depression
 BDI (Beck's Depression Inventory)-II
 Anxiety
 BAI (Beck's Anxiety Inventory)

• Quality of Life EQ-5D-5L

• Respiratory health-related quality of life SGRQ (St George's Respiratory Questionnaire)

Illness perceptions
 Social engagement
 B-IPQ (Brief-Illness Perception Questionnaire)
 heiQ (The Health Education Impact Questionnaire)

Social functioning Time Use Survey

Smoking status

• Client service receipt inventory

• Health care resource use

The secondary outcomes for carers address aspects of their well-being that may be expected to change by involving them in the CBA sessions and in PR (with patient permission):





• Caring burden ZBI (Zarit Burden Interview)

• Mental well-bring WEMWBS (Warwick-Edinburgh Mental Well-being Scale)

7.4.2 Process outcomes

	7.4.2 Process outcomes					
Outcome	Measure/ Case report form (CRF)/ topic guide	Source of data (patient/care r/health care records)	Time point collected	Participant-level analysis metric	Method of aggregation	
Patient, Carer, study recruitment and retention rates. Reasons for non-participation and dropout	CRF	Patient, Carer	At time of recruitment and over study period	Recruitment: – numbers recruited in study over numbers eligible in study Retention: - numbers completed study over number recruited in study	Proportions	
CBA facilitator study recruitment and retention rates. Reasons for non- participation and dropout	CRF	Study team (part of study st-up)	At time of recruitment and over study period	Recruitment: - numbers recruited over numbers considered eligible to join study Retention: - numbers who completed study over numbers who joined study	Proportions	
CBA facilitator intervention training attendance and completion rates. Reasons for non- attendance and dropout	CRF	Study team/CBA trainers (part of study set- up)	At time of training delivery	Attendance: - numbers who attended training over numbers eligible for training Completion: - numbers completed training over numbers attended training	Proportions	
CBA intervention attendance and completion rates by patient and carer (2 session minimum dose for completer)	CRF	Study team/CBA facilitators	CBA intervention period	Attendance: numbers attended/received CBA sessions over numbers allocated to intervention Completion: numbers completed felt appropriate by facilitators over numbers who attended/received CBA sessions	Proportions	
PR attendance and	CRF	Health care records/PR	End of study	Attendance: numbers attended PR over numbers	Proportions	





completion rates among patients		services		referred and deemed suitable to attend PR Completion: numbers completed PR over numbers who attended PR	
Fidelity assessment among CBA facilitators	Recording of CBA sessions and CBT Techniques for Palliative Care Practitioner s Rating Scale	CBA facilitators	Following completion of CBA intervention delivery	See process evaluation section 9.4	Quantitative and Qualitative assessment of audio recordings
Interviews with patients	Topic guide	Patients	After intervention delivery plus at 12 months in main trial	See process evaluation section 9.4	Qualitative
Interviews with Carers	Topic guide	Carers	After intervention delivery	See process evaluation section 9.4	Qualitative
Interviews with CBA facilitators	Topic guide	CBA facilitators	After intervention delivery	See process evaluation section 9.4	Qualitative
Interviews with other stakeholders	Topic guide	Other stakeholders	After intervention delivery	See process evaluation section 9.4	Qualitative

7.4.3 Health economic outcomes

Outcome	Measure/ CRF for study-specific data	Source of data (patient/carer/health care records)	Time point collected	Participant- level analysis metric	Method of aggregation
Quality of life	EQ-5D-5L	Patient	Baseline, 6 and 12	Change from baseline	Difference
				baseine	in means
			months		and area
					under the
					curve
Planning and	CRF	CBA facilitators	Baseline		Simple
delivery of one			and across		descriptive
to one CBA			the		data
sessions			intervention		
			(5-8 weeks)		
Role and grade	CRF	Study team	At		Simple
of CBA			recruitment		descriptive
facilitators					data
Cost of delivery		Study team	Throughout		Simple
of training and			the project		descriptive
costs associated					data

Page 33 of 76 IRAS: 216048





			•	
with delivery of				
training such as				
cost of clinical				
time spent in				
attendance, cost				
of trainer time				
travel expenses,				
refreshments,				
room hire, use				
of printed				
materials, use of				
assistive				
technology;				
provision of				
financial				
incentive; cost				
of clinical time				
attending				
feedback				
meeting with				
trainer/clinical				
psychologist				
Health care use	CRF/health	Patient, Primary care,	(End of	Quantitative
and societal	care records	Secondary	study)	
costs		care/NHS.Data		
			Baseline, 6	
		Client service	and 12	
		Inventory (for self-	month	
		report service use,	follow up	
		equipment and	_	
		formal/informal care		
		input		





7.5 Potential Participant and Participant timeline/Study Visits

7.5.1 Patient & Carer Potential Participant and Participant Timeline/Study visits

					-2	-1	0	T1 (1-8 weekly sessions)	T2		F1	F2	
Activity/ Assessment	CRF/topic guide/checklist/Infor med consent form	Staff	Time to compl ete	Pre- study Introd uction of study	Prestudy Expla nation of study	Prestudy Screenin g and Consent	Pre- study Baseline /random isation	Study Visit (CBA intervention sessions1-8 as per patient needs)	Weekly phone call during PR sessions of 6-12 weeks and 2 weeks after last PR session	Interv iew after CBA interv ention	F/up 6 mos	F/up 12 mos	Inte rvie w
Activity	Pre-screening (Identification log): verbal agreement and study introduction CRF for staff member	Clinical staff	10 min	X	·								
Activity	Researcher explain study and posts study documents CRF to potential patient participant	Researcher	10 min		X								
Assessment and Activity	Screening log, ICF & Enrolment log	Researcher	20 min			X							
Activity	Consent (Carer)	Researcher	10min s			X							
Assessment	Baseline (Patient & Carer)	Researcher	40min s				X						
Intervention activity CBA sessions	CBA case summary research data access part and audio recording of sessions	CBA facilitator	40-60 mins per sessio n					X X X X X X X X X					
Intervention activity phone calls	CBA case summary research data access part	CBA facilitator	10 -15 mins										
Activity Interview	Topic guide (Patient & Carer)	Researcher	40-60 mins							X			X
Assessment	Follow up (Patient & Carer)	Researcher	40- 60min								X		
Assessment	Follow up (Patient & Carer)	Researcher	40- 60min									X	





7.5.2 CBA Facilitator & other stakeholder Timeline Interviews/ Fidelity Assessment

				-3	-2	-1	0	T1 (1-8 weekly sessions)	T2		F1	F2	
Activity/ Assessment	CRF (Y/N)	Staff	Time to compl ete	Prestudy Introd uction of study	Prestudy Expla nation of study	Prestudy Screenin g and Consent	Pre- study Baseline /random isation	Study Visit (CBA intervention sessions1-8 as per patient needs)	Weekly phone call during PR sessions of 6-12 weeks and 2 weeks after last PR session	After CBA interv ention	F/up 6 mos	F/up 12 mos	Inte rvie w
Consent	Informed consent CBA facilitator / other stakeholders	Researcher	5 min			X							
Interview / focus group other CBA facilitator	Topic guide	Researcher	40 to 90 min							X			
Interview stakeholder	Topic guide	Researcher	25-30 to 60 min							X(Once during this period		od)	
Fidelity assessment of a selection of audio recorded sessions	Validated checklist	Researcher	40 min/ sessio n							X			





7.5.3 Criteria for discontinuation

7.5.3.1 Decision making criteria for change of pilot from internal to external pilot

Where the pilot process evaluation data indicates that there should be substantial changes to the intervention before the main trial goes ahead the pilot will become an external pilot. There will be an ITSC meeting towards the end of the pilot study where the process data will be considered and a decision on whether the pilot should be classed as an internal pilot or an external pilot will be made.

7.5.3.2 Decision making criteria for discontinuation of study

SAEs associated with the intervention would be discussed by the DMEC and could lead to study discontinuation (see Sections 10.4 & 10.5). Failure to recruit CBA facilitators to deliver the intervention or to recruit sufficient patients may cause the funders to discontinue the study.

7.5.4 End of Study Definition

The end of the study will be marked by completion of the data analysis shown in the Gantt chart (Appendix 16.1).

7.6 Sample size

7.6.1 Trial sample size calculation

Sample size calculations are based on two primary outcomes (HADS-A, anxiety, subscale at 6 months, and HADS-D, depression, subscale at 6 months). Based on a significance level of 2.5% and 90% power, recruiting 153 participants would allow us to detect a difference of 1.7 points on the HADS anxiety subscale, and 1.5 points on the HADS depression subscale (based on an SD of 4.2 for anxiety and 3.6 for depression:[46] these are equivalent to a standardised mean difference of about 0.4, and are similar to the minimum clinically important difference of 1.5 for HADS in COPD.[47] Due to the clustering effect by therapist in the intervention arm, we increased the sample size. Assuming an intra-class correlation coefficient between therapists of 0.01 and 24 patients per therapist leads to a design effect of 1.23, which required increasing the number of participants in the intervention arm to 189 (342) overall) using Moerbeek's method.[48] Assuming a study dropout rate of 20%, we would require 428 participants overall. This has been rounded up to 430. Using an allocation ratio of 1.25 vs. 1, this would lead to approximately 240 participants in the intervention arm and 190 in the control arm. We have chosen this unbalanced allocation ratio as it will maximise power compared to a 1:1 ratio due to the presence of clustering by therapist in the intervention arm only.[48] Whilst we have performed our sample size calculation on the basis of 20% loss to follow up we will be striving for at least 90% follow up rate for our primary outcome; this is consistent with our recent experience of achieving 90% follow up rates for primary outcomes.[49]

7.6.2 Sample size for fidelity assessment

Audio-recordings of all intervention sessions will be made in both internal pilot and feasibility study and main trial evaluations. In the Phase II evaluation a random 25% sample of recorded sessions across all 25 CBA interventions, and a smaller sample of

<<Version 8.0>> << 29 May 2019 >> <<TANDEM trial >>

Page 37 of 76 IRAS: 216048





10% CBA interventions where the entire intervention is considered, will be coded with respect to:

- i) HCP adherence to manual (cross-referenced to summary points for each module as presented in the training manual)
- ii) HCP competence in trained skills (coded using the CBT Techniques for Palliative Care Practitioners Rating Scale[50] which is an adaptation of Blackburn's Revised Cognitive therapy scale.http://ebbp.org/resources/CTS-R.pdf In addition, for assessment sessions, primarily topic 4 (Mood and COPD), coding may be supplemented with use of the low-intensity well-being practitioner assessment session coding scheme, which also follows but expands the Blackburn Revised Cognitive therapy scale.

In the internal pilot and feasibility study process evaluation, and in the main trial, HCP intervention logs will be completed at the end of each CBA session. This documentation will record length of session, techniques used, home practice given and CBA facilitator self-efficacy (confidence) in intervention delivery.

Fidelity assessment in the main trial will be refined in the light of the experience of the internal pilot work, but we envisage that a random sample of the HCP intervention logs will be examined and a random sample of up to 5% of the intervention patients, stratified to select examples across the HCPs providing the intervention, will be selected for detailed examination of the recorded intervention sessions (with patient permission).

7.6.3 Sampling and sample size for qualitative interviews

Patient & Career Interviews

Semi-structured interviews (phone or face to face) will be conducted with up to 15 (internal pilot and feasibility study) and 24 (main trial) intervention participants and up to 6 (internal pilot and feasibility study) and 10 (main trial) control participants or until data-saturation is reached.

Interviews will be conducted after intervention delivery, i.e. following receipt of CBA and PR sessions to gain perspectives on the intervention (acceptability, reasons for dropout/non-completion etc) and research process as outlined in the above objectives, for both internal pilot and feasibility study and main trial process evaluations particularly at 12 months for the main trial evaluation.

All participants will be asked at recruitment into the study if they consent to later invitation to interview. For both the internal pilot and feasibility study and main trial process evaluation a purposive sampling strategy will then be adopted to ensure a full range of views, typical of the wider population.[51] Maximum variation samples[52] will be attempted based (as far as possible on) on: patients who have completed, dropped out of the intervention, with different ages, gender, severity of condition (including anxiety and/or depression and who received the intervention from different CBA facilitators.





CBA Facilitator interviews

All facilitators in the internal pilot and feasibility study will be invited for interview. In the main trial process evaluation, up to 12-15 interviews will be conducted or till data saturation is achieved. The interviews will take place at the end of intervention delivery period. The interviews will explore training experience, experience/issues with intervention delivery with particular focus on acceptability and feasibility. This will also be explored in the main trial process evaluation but further consideration of how it will translate and be implemented in practice will be explored.

Other Stakeholder Interviews

In the internal pilot and feasibility study all PR teams and PR managers (some might be site PIs) will be interviewed (face to face interviews or focus group depending on pragmatics of setting up focus groups at the PR sites) about how intervention fitted/worked at the end of intervention delivery (including weekly telephone follow up of patients by CBA facilitators over the PR duration).

In the main trial, PR teams/PR managers, CCGs, GPs, Consultants' perspectives will be explored on implementation of intervention in practice. The sample will be purposive and maximum variation, to include representation from a range of groups and each area. Up to 10 people will be interviewed.

7.7 Recruitment

The participating PR sites (listed in the study collaborators section) were recruited during the study set-up stage and their process of recruitment is not described here.

This section describes the recruitment process of (A) primary care practices, secondary care/outpatient clinics, community clinics, (B) patient and carer recruitment (from primary care, secondary care, community clinics and the study flow illustrated in Figure 1-4) and (C) CBA facilitator recruitment.

A) Recruitment process of primary care practices, secondary care/outpatient clinics, community clinics to promote/generate PR referrals

The guidelines[53] recommend that all symptomatic COPD patients should be offered and encouraged to attend PR by health care professionals in the primary, secondary and community care sector. However, referrals and uptake are far lower than this.[54] We will therefore use a range of strategies to (1) recruit these different sectors and to (2) promote PR referrals for eligible patients.

1) Strategies for recruitment of the different sectors

- The study will be promoted among the Clinical Commissioning Groups and NHS Trusts e.g. accessing them through study team networks, email correspondence introducing the study, sending study summary, study newsletter and highlighting support on offer (resources and cost) if they choose to participate
- CRN support (type of support might vary between sites) will be sought whereby they will help to identify research active practices/clinics. A CRN coordinator could help with facilitation of the invitation process
- The research team will approach practices, identified by PR services, with large COPD registers but with disproportionately low PR referrals.





- The PR services may also help to generate interest about study among practices that need to refer patients to them

These different sectors will be invited to participate in the study using the study invitation and information sheet. Recruitment will be confirmed by receiving written confirmation either electronically or in paper form.

2) Strategies to promote/generate clinically appropriate PR referrals from the different participating sectors

- Encouraging healthcare professionals involved in the clinical care of people with COPD to identify and assess eligibility of patients for PR and (if appropriate) generate a PR referral. This research activity will be supported through provision of CRN service support costs. Some CRNs will be able to monitor practices regarding the number of referrals being made and will help to encourage practices to make referrals.
- CRN coordinators (where available), following training by the research team, will search the practice electronic health records, identify patients with a MRC dyspnoea score of 3 or above, moderate to severe COPD diagnosis (these are routinely recorded Quality and Outcome Framework data) who do have PR attendance recorded in the last 12 months. The list of these identified patients will be left with the GP or respiratory nurse who will review the list and (if appropriate) review the patient and make a referral to PR. The latter research activity will be supported through provision of CRN service support costs. Note: The staff will make a note if patient refuses PR referral (i.e. part of routine care).
- Following patient referral, GP/practice staff or respiratory nurse/physio (or on their behalf CRN/research staff coordinators, where available) will introduce the study to patients either by phone or face to face, give/post the study leaflet (where deemed appropriate by the staff member involved in approaching patients), and obtain verbal agreement for their contact details to be passed to the study researcher. If a potential patient is unsure but willing to receive some study information and to be followed up, the healthcare professionals will give/post study leaflet and arrange to follow up with a phone call after a few days to discuss whether, after time for reflection the patient agrees for their contact details to be passed to the study researcher. Patient agreement will be noted in the study CRF (posted to researcher in freepost envelope or via secure nhs.net email, as appropriate to the healthcare professional) and healthcare professionals' own records (i.e. healthcare professionals may copy/scan the study CRF and keep in patient notes) so patients are not approached twice. This information will also be passed by professionals to PR service clinicians in case the patient accepts referral to PR beyond the study. This will prevent PR service clinicians approaching these patients again about the study.
- In cases where patients decline the offer of PR, healthcare professionals will introduce the study to them and follow the same process of approach described above.
- Study posters or information for electronic display boards in waiting rooms will be used to inform patients about the study. People with COPD who are interested in the study will be advised to ask their GP or respiratory nurse if they are eligible for, and would benefit from, a referral to PR. The healthcare professional would decide on clinical grounds whether a referral to PR was appropriate.





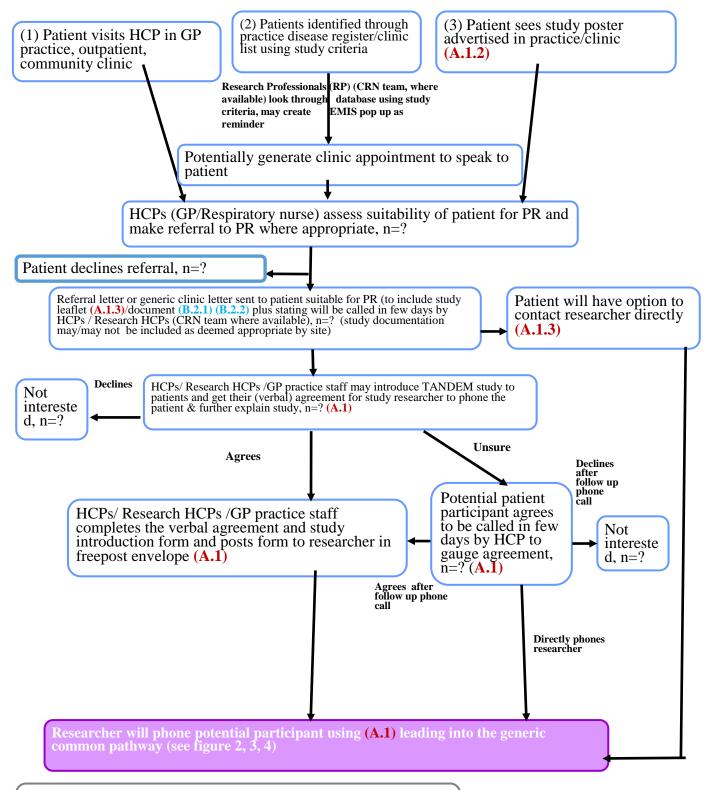
- Potential patient participants who cannot be approached personally by healthcare professionals will be sent an invitation letter to accompany the study leaflet.
- Potential patients, who give verbal agreement to pass their contact details to speak to study researcher to find out more about the study but are not contactable by phone, will be sent a reminder letter to contact the researcher directly. The letter will be sent if there have been up to six unanswered phone calls (with no way to leave phone message) spread over a two week period or after a maximum of two answer phone messages have been left. We will stop phone calls where a team member has been able to speak to the patient (unless, of course, the participant asks us to phone them back again).

The strategy to approach patients for the study from primary/secondary/community sector is illustrated in Figure 1. The illustrated flowchart will be adapted for each site prior to study start as each site might vary in the way patients might be identified and approached for the study among these different sectors.





FIGURE 1. GENERATING PR REFERRALS & PATIENT APPROACH FROM PRIMARY/SECONDARY CARE/COMMUNITY CLINIC



Note: The capital letters and numbers in brackets denote the study CRFs and participant documents, details provided in Box1 (Protocol Section 7.7)





B) Generic final common pathway: introduction of the study to potential patient participants referred to PR, study screening of potential patient participant (and their carer), recruitment of potential patient participant (and their carer)

<u>Potential patient participant identification, introduction of study by PR service clinicians and approach by study researcher</u>

1. Potentially eligible patient participants will be identified by PR service clinicians (or on their behalf by CRN coordinators, where available) from people referred to participating PR services (from primary, community or secondary care). PR service clinicians (or on their behalf CRN coordinators, where available) will introduce the study to patients either by phone or face to face, give/post the study leaflet, and obtain verbal agreement for their contact details to be passed to the study researcher.

If a potential patient is unsure but willing to receive some study information and to be followed up, the PR service clinician will give/post study leaflet and arrange to follow up with a phone call after a few days to discuss whether, after time for reflection the patient agrees for their contact details to be passed to the study researcher.

This step is illustrated in Figure 2 and the flowchart will be adapted for each site as mentioned above.

Strategy to facilitate and optimise this step: This strategy of patient identification and introduction of study has been used previously in another COPD study and was instrumental in helping the study reach its recruitment target (personal communication, Dr Patrick White). We have developed this process informed by our preliminary discussions with PR services. This process will be discussed and approved by the clinicians and managers at each participating PR service site; patient referral from primary, secondary care varies and processing of patient referral among PR services varies exemplified in the table below. The research team will provide all training, tools, and study documentation to PR services and schedule regular meetings for PR service clinicians to help facilitate this process.[55] We wish to ensure that the trial is appropriately represented to patients, and that agreement for contact details to be given to researchers is requested properly.[56]

	PR Site						
	Pilot trial sites						
			I	Main trial sites			
	Homerton	St Mary's	Glenfield	(south	Guys and St	Atrium	
	hospital	hospital	hospital	Warwickshi	Thomas	(Coventr	
	(east	(west	(Leicester	re (SW))	hospital	y (CV))	
	London	London	(LE))		(south		
	(EL))	(WL))			London		
					(SL))		
Sources	GP	Clinical	GPs,	GPs,	primary	GPs,	
of	practices,	team, GP	clinical	clinical	care	clinical	
referral;	secondary	practice;	teams, fax,	teams	outpatient,	teams	
Assessme	care, self-	COPD	paper,		chest clinic		
nt of	refer where	optimisati	electronic		consultation		
suitability	known.	on referral			clinics, rest		
of referral	Receive	(electronic			from a mix		





	12 1	\1.1 1	<u> </u>	T	- c]
Media	medical summary (paper +electronic) which is screened and based on screening referrals are accepted or rejected.) which does not specify that patients are referred for PR. The PR team have to assess if the patients are suitable for PR.			of community nurses, physios in hospital, Integrated Respiratory Team (IRT), oxygen clinic and under a third from admissions.	DI.
Method of processin g referral received	Patients are sent an appointment letter with assessment appointment date and leaflet (what PR is), pre-assessment questionnair es are sent - CAT, HADS, PREM (developed locally).	They are sent letters with appointme nt date. Patients are usually phoned by physio team a week before their assessmen t to address any queries or concerns.	The senior PR staff review the referrals then log them on a system which then generates an appointment.	Triage prior face to face prior to seeing them at assessment	All referrals are uploaded onto EVS and vetted by one of three PR clinicians electronicall y. The clinician decides whether to accept the patient for PR at STH, reject as not appropriate, or re-direct to local PR service. The referrals that are accepted for PR at STH are moved within EVS onto a booking list that is accessible by the Physio Referral Managemen t Centre	Phone patients up

Page 44 of 76 IRAS: 216048





Time from referral to attendanc e at PR assessmen t	8 weeks	4-6 weeks	9 weeks	8 weeks	(RMC). The staff in the RMC then book the appointment on PIMS following the Trust Access Policy.	4-6 weeks
Time from assessmen t to attendanc e at PR sessions	8 weeks	4 weeks	0-3 weeks	To confirm	4 weeks	4 weeks

2. The contact details of potential patients will be noted and passed to the researcher following obtaining of verbal agreement. The researcher will phone the potential patient after a few days and provide them with further information about the study, answer any questions they may have. If the patient is potentially interested in participating, the researcher will post the study invitation letter and information sheet and make an appointment to visit them to carry out screening for study eligibility. They will ask the patient if they have a carer who they would also like to involve in the study. The study documentation is theory-based; use of theory to draft study documentation has previously shown to improve attendance in study of cardiac rehabilitation[57] and advice has been sought from patient advisors on the study documentation to make sure the language is clear and easy to understand.

Potential patient screening to assess study eligibility criteria

3. The researcher will arrange a screening appointment with the patient at a time and place convenient to them, answer any further questions the patient (& carer) may have about the study. If referral has been made to PR and if PR sessions are confirmed to commence ≥4/52 from screening visit (based on researcher confirming from a PR letter or with PR team), screening can go ahead to assess eligibility. Rationale is it will be long enough time to commence the intervention, as adequate dose should be given prior to PR commencement. It is acceptable for PR and the CBA intervention to overlap at the tail end of the intervention. If the patient (& carer) is (are) still interested in participating in the trial, the researcher will formally screen the patient (using the HADS score and spirometry) to see if they meet the study eligibility criteria. At the screening appointment, if patient has completed HADS within a week of appointment, and data are available (for PR pre-assessment or at assessment appointment and the patient does not wish to do HADS again), the HADS scores will





be accepted and not repeated at screening. The HADS assessment will be completed again if it has been >7days since initial completion.

The study screening results will be sent via a letter reporting their spirometry results and the HADS to the GP, secondary care and PR team with the patient's written permission. If the HADS indicates possible severe levels of anxiety or depression (score >15) then this will be highlighted so that the GP/other healthcare professional can arrange further assessment.

Participant (Patient & Carer) recruitment

4. If the patient meets the study criteria and is willing to participate in the study, the researcher will take written informed consent from patient (and carer if they wish to participate) and recruit them into trial. If the patient meets the study criteria, but wants time to consider participation, a further appointment will be made.

Recruitment target

In total 45 patients will be recruited for the Phase II study and 430 patients for phase III (if the internal pilot is a success, then the 45 patients will be counted in the main trial and so we will need 385 patients)

Step 2, 3, 4 is illustrated in Figure 3. Figure 4 illustrates the participant flow in the trial. Box 1 is the key to all flowcharts illustrated (Figure 1-Figure 4).





FIGURE 2. PATIENT APPROACH FROM PR SERVICES following their referral

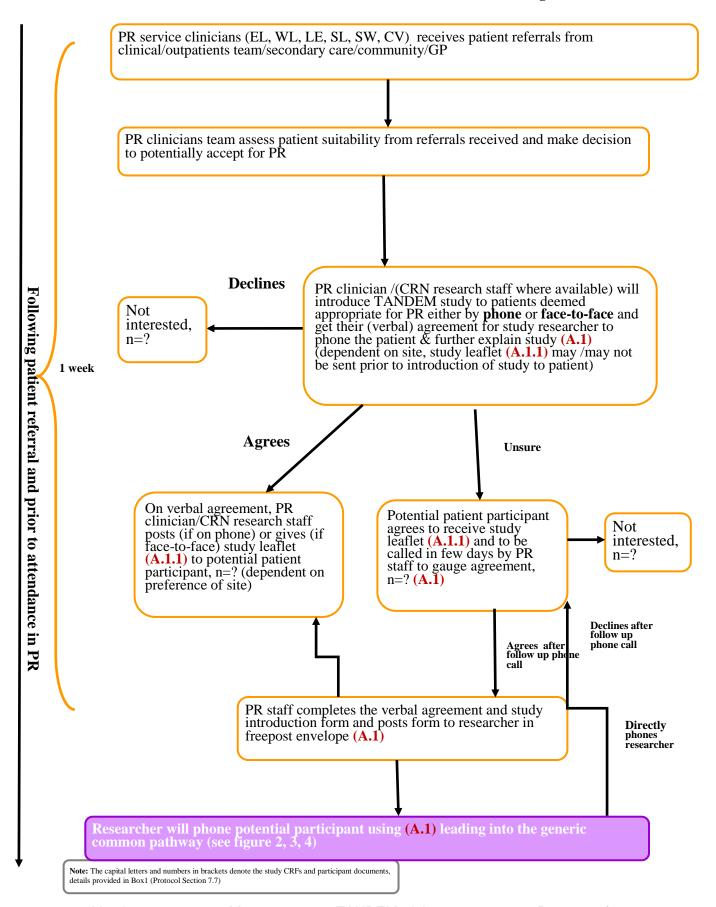






FIGURE 3. PARTICIPANT (Patient & Carer) RECRUITMENT

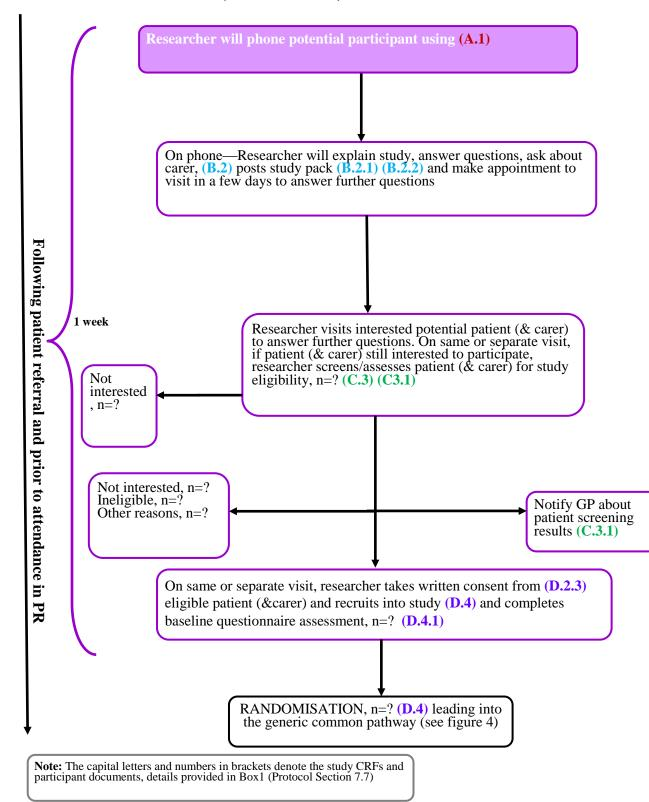
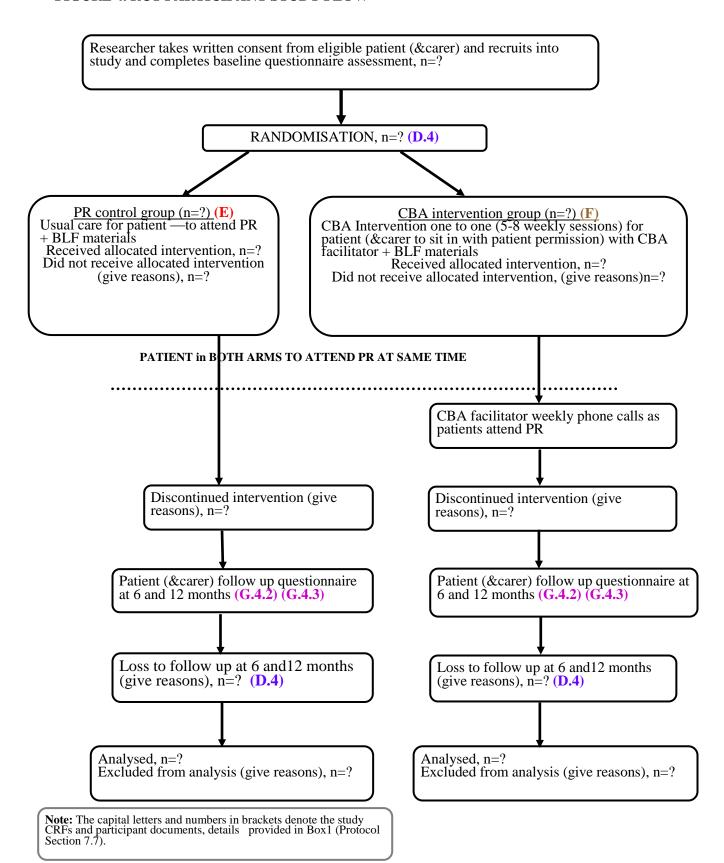






FIGURE 4. RCT PARTICIPANT STUDY FLOW







Box 1. Key of study CRFs and participant (patient & carer) documents illustrated in flowcharts (Figure 1-4) and other participant documents not illustrated in figures but related.

- ◆ Coloured outline denotes ROLE OF PR service clinician/(CRN research staff where available) (before randomisation)
- ◆ Coloured outline denotes ROLE OF **STUDY RESEARCHER** (before randomisation)
- ◆ Coloured outline denotes **ROLE HCPs** GP/Respiratory nurse) or (CRN Research professionals (before randomisation)
- ♦ Coloured outline denotes study participant flow and ROLE OF STUDY **RESEARCHER** (after randomisation)

(A) Potential participant identification and TANDEM introduction pack

- Preamble document for participating site teams to introduce study
- (1) Pre-screening (Identification log): verbal (G) TANDEM Follow up assessment post agreement and study introduction CRF for staff member
- (1.1) Study leaflet for PR site, (1.2) Study poster for other health care sectors, (1.3) Study leaflet for other sectors
- Freepost envelope, Spare freepost label

(B) TANDEM study invitation pack for potential participant

- (2) Researcher explain study and posts to potential patient participants:
- (2.1) (Patient & Carer) Study invite letter
- (2.2) (Patient & Carer) Study information sheet
- Freepost envelope, spare freepost label

(C) TANDEM screening of potential participant for study eligibility

- (3) Screening log for researcher
- Screening equipment for researcher
- (3.1) Notify GP, secondary care/PR team by letter of screening results (done by patient/researcher)

(D) TANDEM participant enrolment/recruitment & baseline assessment post randomisation

- (2.3) Patient (& Carer) informed consent
- (4) Enrolment log, Randomisation log & Withdrawal log for researcher
- (4.1p & c) Patient(p) (& Carer (c)) participant baseline questionnaire with researcher

(E) PR Control group

Control materials- BLF materials

(F) CBA Intervention group

- Intervention materials including BLF materials
- (5.1) Contact List of CBA participants given to CBA facilitator by researcher
- (5.2a & b) CBA sessions Contact log to make appointments to visit patient
- (5.3) PR sessions contact log by CBA facilitator
- (5.4) CBA clinical case notes form with (5.5) summary of notes for GP/PR
- CBA facilitator assessment competency/CFARS scoring grid/Treatment competency measure

randomisation

• (4.2 p & c) 6 & (4.3 p &c) 12 month patient (& carer) follow up questionnaire with researcher

PR Sites	Referral to assessment	Referral to attendance	Assessment to attendance
EL (east London)	8weeks	16weeks	8weeks
WL (west London)	4-6weeks	10weeks	4weeks
LE (Leicester)	9weeks	12weeks	0-3weeks
SL (south London)	8weeks	12weeks	4weeks
CV (Coventry	4-6weeks	8weeks	4weeks
SW (south Warwickshire)	8weeks	10weeks (to confirm)	To confirm

Other participant documents:

(6). GP practice/clinic invite letter (6.1) GP practice/clinic information sheet

(7) CBA facilitator invite letter (7.1) facilitator information sheet (7.2) facilitator consent form

(8) Other stakeholder invite letter (8.1) stakeholder information sheet (8.2) consent





C) Recruitment process of CBA facilitators

The CBA facilitators (respiratory health professionals) will be part of the study team. Each facilitator will be asked to sign a contract acknowledging the role and duties involved in the study. The facilitator will be formally invited, via invite letter and information sheet to participate in the study for collection and analysis of interview and fidelity data. Written consent will be taken to confirm participation in the study.

7.8 Retention/ withdrawal from the Study

Study participants may withdraw from the study at any time and without any reason and this will be made clear in all participant study documentation. In addition, we will also ascertain at the time of withdrawal whether participants want previously collected data and routine health care use data to be retained within the study or removed.

A participating site may choose to withdraw from the study at any time. As per the service contracting agreement (the Statement of Activities form) the site will give the study team a written notice if they wish to withdraw from the study so the study team has enough time to close the site and ensure all data have been collected and all formalities e.g. payment, where relevant, can be completed.

8. METHODS: Assignment of interventions in trial

8.1 Allocation

Patients will be randomised to either the intervention or usual care The allocation ratio will be 1.25:1 ratio in favour of the intervention. Randomisation will be performed by stratification by NHS Trust, and using minimisation within each stratum with a random element, balanced for important patient characteristics to ensure treatment groups are well matched at baseline. Stratifying by NHS Trust ensures balance between groups in the numbers from each NHS Trust, which is important because although PR services should not vary too much within Trusts, they could vary between trusts.

The NHS Trusts are as follows, although more Trusts may be added in the future:

- 1) Imperial College Healthcare NHS Trust
- 2) Homerton University Hospital NHS Foundation Trust
- 3) University Hospitals of Leicester NHS Trust
- 4) Leicestershire Partnership NHS Trust
- 5) Guy's and St Thomas' NHS Foundation Trust
- 6) University Hospitals Coventry and Warwickshire NHS Trust
- 7) South Warwickshire NHS Foundation Trust

The minimisation factors are:

- 1) HADS-Anxiety Scale, with categories: 0-7, 8-10, 11-15
- 2) HADS-Depression Scale, with categories: 0-7, 8-10, 11-15
- 3) Modified MRC Dyspnoea Scale, with categories: 0-2, 3-4
- 4) Smoking status, with categories: smoker, non-smoker





Randomisation will be implemented using a central internet service. Allocation concealment will be maintained through the use of the centralised service.

8.2 Blinding

The facilitators delivering the CBA intervention will not be involved in delivering routine PR to control or intervention patients to avoid any contamination. Healthcare providers will be aware that individuals are in the study and, only with patient permission, will be aware of allocation arm if intervention participants allow a brief summary of their CBA intervention sessions to be sent to their GP, secondary care Consultant and to the PR team at the end of intervention delivery, or if there are particular issues related to PR which have been discussed by the patient during the CBA intervention.

We will develop training and quality control measures to try to minimise the risk of outcome collection bias, this will be assisted by the collection of data straight onto tablet computers. Research staff collecting outcome data directly from patients will not be involved in the delivery of the intervention and we will attempt to maintain blinding. Participants following their randomisation (by the study researcher, not involved in their outcome data collection) will receive a letter confirming their allocation. The statisticians/data analysts will be blinded. Data extraction from primary care records will be done by masked study personnel as will data entry.

9. METHODS: Data collection, management and analysis

9.1 Data collection methods

All- Trial	(including health	economics and process	s) data
Type of data	Time of data	Source and method	Outcome Measure
	collection; and	of data collection	
	personnel		
	involved		
Clinical:	Screening;	Potential patient	HADS measure,
Anxiety/depression, lung	researcher	participants;	Spirometry,
function,		screening log	
<u>Demographics:</u> Date of	Baseline;	Patient participants;	
birth, gender, marital	researcher	supervised self-	
status, postcode,		complete	
employment, age		questionnaire	
completed full-time			
education			
Clinical:			
Home oxygen, age when			
first diagnosed,			
comorbidities, attendance			
at PR			
Breathlessness			mMRC
			Breathlessness scale
Clinical:	Baseline &	Patient participants;	





Smoking status	6 and 12	supervised self-	
Smoking status	months;	complete	
	researcher	questionnaire	
Health care use	Baseline & 6	Patient participants;	
List of current	and 12 months;	supervised self-	Current medications
medications	researcher	complete,	
All health care contacts		questionnaire	
(including hospital		primary care medical	
admissions, A&E		records and	
attendance, primary care		NHS.data	
attendance, home visits			
by GPs etc)			
Health status measures	6 and 12	Patient participants;	HADS-A & HADS-
	months;	supervised self-	D,
	researcher	complete	
	Baseline &	questionnaire	DDI II DAI IDO D
	6 and 12	Patient participants;	BDI II, BAI, IPQ-B, SGRQ, EQ-5D-5L,
	months;	supervised self- complete	heiQ, Time Use
	researcher	questionnaire	Survey (adapted)
Client Service Receipt	Baseline & 6	Patient participants;	Equipment use and
Inventory	and 12 months;	supervised self-	Personal care use
	researcher	complete	
		questionnaire	
PR attendance and	Once following	PR service teams	Attendance and
completion data	completion of		completion data
	intervention		
	delivery		
		rers	T
Demographics:	Baseline;	Carer; self-complete	
Age, gender, relationship	researcher	questionnaire	
to patient	Baseline &	Compre solf commists	ZBI, WEMWBS
Wellbeing measures	6 and 12	Carer; self-complete questionnaires	ZBI, WEMWBS
	months;	questionnaires	
	researcher		
	L	ess data	
Participation (i.e.	Part of study	CRFs	n/a
Attendance, completion,	set-up; study		
withdrawal)	team		
Respiratory HCPs			
recruitment, attendance			
and completion of			
training	0 4 1	CDE	
Study participation	Over the study	CRFs	n/a
Patient and Carers	period;		
Intervention portionation	researcher Following	CRFs	n/a
Intervention participation Patient and Carers	allocation to	CKFS	11/ a
1 aucht and Carcis	intervention,		
	facilitators and		
	Health care use		
CBA sessions log during	During	CRFs	n/a
CELL DESSIONS TO G GGTTING	- 511115		





delivery of sessions	intervention delivery; facilitator		
Fidelity data	During and following intervention delivery; study team/researcher	CRF and sample of CBA sessions audio- recording	CBT Techniques for Palliative Care Practitioners Ratings Scale, low-intensity competency assessment
Interview data	Following intervention delivery and at end of study; researcher	Topic guide	Understanding views and experiences

For participant 6 months and 12 month assessment, every effort will be made to collect data at the 6 month and 12 month scheduled time period (i.e. overlap with or as close to the date of recruitment/randomisation). In some cases, follow up period may need to be extended for logistical/practical reasons such as patient unwell, hospital appointments, holiday, fatigue, not contactable etc. The time period of extension to collect the data will be within 4 weeks before or after the scheduled follow up date (but in rare instances for example following prolonged hospitalisations, data will be collected up to 12 weeks (up to 3 months) after the scheduled date and included in sensitivity analyses. The follow up data will be collected in the following ways: (i) face to face, (ii) the questionnaire may be posted before the follow up appointment for patient to complete what they can or able and then the researcher will help complete the remainder at the follow up appointment, (iii) the questionnaire will be posted for selfcompletion and returned in self-addressed envelope to study team. Efforts will be made for collection of the primary outcome as a minimum. Participants who are not contactable by phone (after several attempts) to arrange their assessment appointments (baseline, 6 months, 12 months), will be sent a reminder letter by the researcher to contact them directly or to self-complete the questionnaire and return in self-addressed envelope. The letter will be sent if there have been up to six unanswered phone calls (with no way to leave phone message) spread over a two week period or after a maximum of two answer phone messages have been left. We will stop phone calls where a team member has been able to speak to the participant (unless, of course, the participant asks us to phone them back again).

We will be asking participant for written consent to contact their GP in five years following completion of the study to assess survival/quality of life so that we can contact them to take part in further COPD research; we may contact the participant if we find out that the participant has moved to changed GP practice.

9.2 Data management

All PCTU SOPs with regard to data management will be adhered to by the study team. A data management plan will be written to cover all aspects of managing the data such as, the CRF design, the data management system for data collected, data entry, data handling processes including data checking, secure integration of pharmacy data, query management and cleaning, data transfer, quality control procedures, processes for interim and final data extractions, the procedures for freezing and locking the databases.





CRF design

The PCTU SOPs including the associated documents on CRF design have been used to design the relevant CRFs for the trial. All the data to be collected on the CRFs has been provided in Section 9.1 The CRF documents contain the Participant ID, Study name, Site number/ID, Visit Details, Date of Visit, Researcher name, CBA facilitator (where appropriate), CRF document name and other relevant information on each page and space to record appropriate signatures. All questionnaires, to be captured in CRFs, will receive all necessary research governance and ethics approval.

Data management system and data storage

All study data will be uploaded onto a dedicated folder on the secure virtualised environment at the Barts Cancer Centre (BCC). This is where all data analysis of the PCTU trial data is carried out. Within the BCC, an identifiable database comprising patient (i.e. study participants) contact details, and HCP (GP, PR team, Respiratory Consultant) details will be kept in a separate folder to the trial database.

Personal contact information of patients noted in the paper CRF will be securely destroyed:

- if they do not want to take part in the study or if they are uncontactable to speak to the researcher following giving their initial verbal agreement to speak to the study researcher;
- if they do not want to take part in the study following giving their verbal agreement to be screened, or being eligible following screening assessment; and
- if patient is ineligible following screening assessment.

The personal contact information of screened patients will be destroyed once the screening results letter has been sent to their HCPs (with patient permission). In case of severe HADS scores, the contact details will be destroyed following acknowledgment of the screening results letter received by patient's GP practice. The BCC environment requires dual factor authentication to access the portal and the folders where the data are stored are only accessible to the appropriate members of the PCTU and the TANDEM study team.

Tablets (with 3G/4G connection) will be used to carry out the data collection (including the data collected using the EQ-5D-5L measure, following testing because according to Mapi, the VAS scale, part of the EQ-5D-5L measure cannot be digitised for online use because the VAS scale needs to be represented exactly as on the paper. If it cannot be digitised, then the EQ-5D-5L data will be captured on the paper CRF first and then entered onto the database via the tablet). The tablet will be synced with the secure online data management system, OpenClinica database. The database in OpenClinica will mirror the CRFs to ensure the data entry is accurately recorded. The online 3G/4G connection will help to capture data securely and prevent data loss. It will reduce any need for data entry to 'interpret' paper forms. The use of tablet to enter data will be tested prior to start of the study and only authorised members of the study team, who are fully trained, involved in the data collection will be granted database user accounts.

The OpenClinica software is provided by OpenClinica and is hosted by QMUL IT services in the UK.

<<Version 8.0>> << 29 May 2019 >> <<TANDEM trial >>

Page 55 of 76 IRAS: 216048





We will be follow the PCTU SOP for qualitative data collection and transfer for analysis. The data recorded on encrypted audio-digital recorders from interviews and fidelity assessment will either be collected by a study researcher and brought back to the host Centre or will be posted to us in encrypted safesticks using the Royal Mail post. The data recordings will be uploaded into the PCTU safe haven (SFTP – secure file transfer protocol) which will then be transferred by the data manager into the TANDEM folder within the BCC Citrix environment.

Prior to transfer of data to the PCTU safe haven, all encrypted recorders, encrypted safesticks containing data will be kept in a locked cabinet in a locked room with key access where access is controlled and only available to delegated study staff. The audio-recordings will be deleted from the recorder once the data is in the BCC Citrix server. Any audio recording or individual interviews will be transcribed by a third party transcription service or a member of the research team contracted to work on the research project. On all occasions we will ensure that any material that may identify who the patient is removed before there is analysis of the transcripts. The transcriber will send a compliance email confirming maintenance of confidentiality of all the transcribed material. The transcripts will be saved in Word document format onto the secure environment and in encrypted safesticks which will be accessed by the study researcher for analysis. Nvivo software within the secure BCC environment may be used for the facilitation and analysis of the qualitative data.

The trial statistician will receive an integrated dataset which is blinded to participant allocation.

The method of data collection and data management has been discussed with the PCTU data management team. The TANDEM study team has developed a data management plan in conjunction with the PCTU data management team. This will ensure that data security, quality and accuracy are maintained to a high standard.

Record Retention and Archiving

The internal pilot and feasibility study and main trial is part of the 51month research programme. The data collected over the study time period will be kept in the secure online data management environment called Citrix. The Citrix server can be used for long term backup and storage. When the research programme is complete, it is a requirement of the Research Governance Framework and Trust Policy that the records are kept for a further 20 years. For trials sponsored by QMUL, the approved repository for long-term storage of local records is the Trust Modern Records Centre which is based at 9 Prescot street, London, a mile from the Royal London Hospital (Barts Health NHS Trust).

9.3 Statistical methods

All analyses will be by intention-to-treat, and will include all participants for whom an outcome is available, and will analyse them according to the treatment group to which they were randomised. All analyses will account for clustering-by-therapist in the intervention arm, and each analysis will present a treatment effect (difference in means for continuous outcomes, odds ratios for binary outcomes) with a 95% confidence interval and a two-sided p-value. Outcomes at 6 and 12 months will be analysed using a mixed-effects regression model that will account for correlation

<<Version 8.0>> << 29 May 2019 >> <<TANDEM trial >>

Page 56 of 76 IRAS: 216048





within CBA facilitators, and correlation between outcomes at 6 and 12 months. This approach will provide unbiased estimates even if some participants only provide data at one of the two time points. Analyses will adjust for the outcome measured at baseline whenever possible.

We expect that participants in both treatment groups will be offered the chance to begin PR within a similar time frame (approximately 3 months from randomisation). If there are systematic differences in the time to begin PR between groups this may lead to better outcomes in the group that begins PR later, as the effects of PR will have had less time to wear off before the 6 month follow-up period. Although every effort will be made to ensure the time from randomisation to offer of PR is the same in both groups, we will perform a sensitivity analysis to assess the impact that this has on results. We will also perform sensitivity analyses to assess the robustness our results to various assumptions regarding missing data, or participants lost-to-follow-up: for this we will assess the feasibility to use a multiple imputation approach (depending on the entity and structure of missingness).

A detailed Statistical Analysis Plan will be prepared by the PCTU Statisticians.

9.4 Process evaluation methods and analysis

The aim of the process evaluation is to examine the processes by which the intervention and trial is conducted and implemented and consider the effect of these on the outcomes of the study. Thus, informing implementation if the trial is successful or assisting interpretation of findings if not. A process evaluation will be conducted within both the pilot and main trials.

The interviews will be conducted using a semi-structured interview guide. Process Evaluation Study Team meets monthly to discuss and review all aspects of the process evaluation.

Phase II – (Internal pilot and feasibility study) PROCESS EVALUATION Aim

To inform the decision on whether the pilot remains as an internal pilot or moves to an external pilot based on the extent of changes needed to either the intervention or research processes, and to refine the design of the process evaluation for the main trial.

Research objectives and method of data collection regarding:

(A) TANDEM intervention

- i) To assess the acceptability of the intervention (CBA, PR & Telephone Session components) to CBA participants including consideration of:
- Content in session, home practice
- Therapeutic alliance
- Practicalities location, timing

Indicated through patient interviews and data logs on uptake, attendance, completion of both CBA sessions and PR sessions

ii) To consider the feasibility of implementing the intervention including consideration of

<<Version 8.0>> << 29 May 2019 >> <<TANDEM trial >>

Page 57 of 76 IRAS: 216048





- intervention drop-out/disruption to delivery of the intervention due to health problems

Indicated through data on delivery of CBA sessions, cancelled/re-scheduled appointments

- **iii**) To assess the acceptability of the intervention to HCPs delivering the intervention (CBA facilitators, Supervisor) with consideration of:
- Patient facing intervention including content, structure, logistics including CBA sessions, telephone support and integration of intervention components
- HCP training content, logistics, supervision, perceived confidence to deliver intervention
- HCP facilitators management with workload
- Supervisors training received to provide supervision, workload

Indicated through interviews, CBA facilitator training attendance and completion rates, CBA process logs at the end of each face to face patient session

NB – interview topic guide will be informed by normalization process theory (NPT) key constructs http://www.normalizationprocess.org/

- Coherence sense- making work that people do individually and collectively when they are faced with the problem of operationalizing some set of practices.
- Cognitive participation relational work that people do to build and sustain a community of practice around a new technology or complex intervention.
- Collective action operational work that people do to enact a set of practices, whether these represent a new technology or complex healthcare intervention.
- Reflexive monitoring appraisal work that people do to assess and understand the ways that a new set of practices affect them and others around them.
- iv) To assess the acceptability of the intervention to PR teams within participating sites
- did PR teams within the intervention sites notice any differences, challenges to PR delivery
- to understand any changes that were made to routine PR to accommodate needs of the TANDEM intervention

Indicated through (short) interviews with PR teams.

 ${f v}$) To assess the acceptability and feasibility of control group including materials i.e. DVD, information leaflet

Indicated through interview with control patients, differential drop out between controls and intervention (from PR health service records).

<<Version 8.0>> << 29 May 2019 >> <<TANDEM trial >>

Page 58 of 76 IRAS: 216048





vi) To monitor delivery of the intervention i.e. fidelity assessment to assess whether the intervention was delivered as intended with respect to adherence/competency

Indicated through intervention delivery process logs and audio-recordings of the CBA sessions, participant (patients and CBA facilitators) interviews to assess perceptions of the intervention, e.g. what aspects were helpful (or not)

Structured data collection during intervention delivery

To understand whether delivering the intervention was feasible, the work load required to deliver the intervention, and how this may have varied from the protocol the following will be collected in Phase II and refined as necessary for Phase III process evaluation. N.B. This is separate from the intervention fidelity.

i) contacts made between CBA facilitator and participant client to arrange/rearrange sessions including contact log where all contacts will be recorded. This will allow monitoring of workload as well as tracking number of cancellations, re-arranged sessions etc.

ii) Data on the intervention pathway

Uptake into the CBA intervention (i.e. defined as numbers of people who participate/attend CBA sessions by numbers of people who were allocated to the intervention), intervention drop-out rates (i.e. defined as number of those not completing a minimum of sessions 1-3 by number of people allocated to intervention) and completion of i) the CBA sessions, ii) the PR sessions, iii) the telephone calls made during PR sessions will be calculated in both Phase II and Phase III evaluations, as will the period over which CBA sessions took place and period between completion of CBA sessions and initiation of PR.

iii) Post CBA session data collection

Data will be collected from the CBA facilitator following each session on whether patients completed homework practice, who was present for sessions and data on time of sessions.

(B) Trial research processes

i) To explore acceptability of recruitment processes from patient perspective e.g. process of recruitment.

Indicated through interviews with both intervention and control participants, data on study enrolment and withdrawal logs

ii) To assess the acceptability of outcome assessment process from patient participant perspective

Indicated through interviews, and completion rates of outcome measures

iii) To explore acceptability of recruitment processes from clinical teams involved in patient approach and logistics of intervention participants attending PR, any evidence of contamination from intervention to control group





Phase III – (Main trial) PROCESS EVALUATION

Aim

To assist in explaining the results of the main trial, particularly where a non-significant effect may have occurred. In addition, providing guidance towards successful implementation of the intervention in to routine clinical practice.

<u>Objectives – Intervention</u>

- i) To describe how the intervention was delivered in practice and implications for implementation if successful
- ii) To understand whether adaptations to the intervention are necessary depending on the clinical context in which it takes place e.g. if intervention is delivered through primary care, secondary care or solely via PR services.

Fidelity assessment of intervention delivery among CBA facilitators – Phase II and III

Clinical training, supervision arrangements and assessing fidelity Promoting fidelity

We are providing extensive training and on-going mentoring for the CBA facilitators. All facilitators will receive clinical supervision from a senior clinical psychologist on a monthly basis, principally by phone, Skype or video conferencing facilities. With consent from participants' audio-recording of intervention sessions will be used to form part of clinical supervision. In addition, facilitators delivering the intervention will be asked to complete a brief process log and checklist after each encounter (without any confidential patient data) which records the elements of the session delivered and homework set. Together with a robust and standardised training package, the clinical supervision, in addition to promoting the safety and quality of the intervention, will promote intervention fidelity.

Assessing fidelity

Fidelity will consider both aspects of facilitator competence in skill delivery and adherence to the prescribed intervention.⁸¹ During the internal pilot and feasibility study the logs kept by the HCPs (described above) will be validated against recordings of the sessions and the documented module in manual. All logs will be scrutinised as part of the assessment of fidelity.

PROCESS EVALUATION ANALYSIS

Qualitative data analysis for the pilot and main process evaluations will use a 'thematic framework' approach[58] aided by use of NVIVO data management software. A multidisciplinary study team work approach will be used to provide validity and reliability in data interpretation.

Data logs and other numerical data will be presented descriptively. A logic model will be developed incorporating hypothesised change mechanisms.[59]

<<Version 8.0>> << 29 May 2019 >> <<TANDEM trial >>

Page 60 of 76 IRAS: 216048





9.5 Health economic methods and analysis

The economic evaluation will be carried out as part of the main trial, with appropriate unit costs and resource use measurement (from NHS records and patient self-report use of services) required for costing the intervention, attendance at pulmonary rehabilitation sessions and wider service and resource use. The economic analysis will assess whether the addition of a tailored psychological intervention, combined with the availability of standard PR, is likely to be a cost-effective use of resources compared to the absence of the intervention. The economic evaluation will take an NHS and Personal Social Services Perspective as currently preferred by the National Institute for Health and Care Excellence (NICE).[60] CBA sessions and subsequent HCP facilitator support will be centrally recorded and the costs of HCP facilitators will be calculated in line with the standard economic methodology used for estimating of unit costs.[61] Published unit costs, including NHS reference costs where appropriate, costs reported in published economic evaluations and the Unit costs of Health and Social Care (PSSRU, University of Kent) be used to generate unit costs of other services measured using NHS records or patient self-report. economic evaluation will assess whether consideration of wider "societal" resource use, including cost of informal care activities, changes conclusions reached regarding intervention cost-effectiveness.

For the primary economic evaluation total health and social care costs over follow-up will be compared between the intervention and control group. To assess whether randomisation has delivered comparable groups we will also use multivariate analysis to evaluate the difference in mean cost over follow-up, standardising for costs and other patient variables measured at baseline. Incremental cost-effectiveness (combining cost with outcome data) will be evaluated based on the primary outcome measures and on quality-adjusted life years gained (QALYs) as measured over the trial period. The latter will be derived from the EQ-5D-5L using area under the curve methods.[62]

Non-parametric bootstrapping will be used to evaluate cost-effectiveness probabilistically using cost-effectiveness planes generated from 1000 bootstrapped resamples of the data. This will be used to evaluate the probability of the intervention being dominant in terms of being of lower cost and more effective according to the trial primary outcome measures and QALYs measured within-trial. Further interpretation of the results will use cost-effectiveness acceptability curves (CEACs) which will provide information on the likelihood that the addition of a tailored psychological intervention will offer a cost-effective addition to patient rehabilitation given current incremental cost per QALY threshold (currently £20k to £30k) used by NICE to determine whether an intervention is a cost-effective use of health care resource. We will explore the sensitivity of cost-effectiveness conclusions based on the within-trial evaluation of cost and outcomes to changes in key assumptions using sensitivity analysis.

10. METHODS: Monitoring

10.1 Data monitoring committee and Independent Trial committees

There is an independent data monitoring and ethics committee (DMEC) comprising three members and an independent trial steering committee (ITSC) comprising seven

<<Version 8.0>> << 29 May 2019 >> <<TANDEM trial >>

Page 61 of 76 IRAS: 216048





members (see boxes below). The DMEC includes one clinician experienced in the clinical area and two statisticians.

The first meeting will be scheduled for March 2017 prior to start of the internal pilot and feasibility study. The meeting will comprise all members of the DMEC and ITSC to cover introductions, scheduling of meetings over duration of the study e.g. every 6, 9 months or 12months and discuss the reporting structure using the Damocles Charter (PCTU_SOP TM_02 Associated document A – part of the Oversight External Trial Oversight Committee).

10.2 TANDEM trial management

The TANDEM Study Steering committee comprises of all the co-investigators. Arrangements are in place to meet every 6 weeks for the duration of the study to discuss all aspects of study progress outlined in the Gantt Chart (Appendix 16.1).

The trial/research management meeting will be set up for the study prior to start of the trial. The trial management group (TMG) will comprise the CI, trial manager, trial statistician researchers in the participating study centres and clinical staff of participating study research sites. Regular meetings will be scheduled with this group to discuss training for staff (researchers, clinical staff), trial recruitment, milestones and any issues affecting these. These individuals will also be invited to attend the steering committee meetings.

People on the Data Management and Ethics Committee (DMEC):

Prof	Toby	Prevost	Head of Statistics, Imperial Clinical Trials Unit, Chair in Medical Statistics and Clinical Trials	School of Public Health, Imperial College London, Stadium House, 68 Wood Lane, London W12 7RH
Dr	William	Man	Consultant Chest Physician	Royal Brompton and Harefield NHS Foundation Trust, Hill End Road, Harefield, Middlesex, UB9 6JH
Dr	Sally	Hopewell	Senior Research Fellow	/ Oxford Clinical Trials Research Unit / Nuffield Department of Orthopaedics, Rheumatology and Musculoskeletal Sciences / University of Oxford / Botnar Research Centre / Windmill Road / Oxford / OX3 7LD / UK

People on the Independent Trial Steering Committee (ITSC):

. oop.o	copie on the macpenacht that oteering committee (1100).					
			Dean of	Swansea University, Singleton		
Prof	Deborah	Fitzsimmons	Postgraduate	Park, Swansea, Wales SA2 8PP		
			Research	Wales, UK		
			Integrated			
			Consultant			
Da Lavias	Restrick	Respiratory	Whittington Hospital, Magdala			
Dr	Louise	Restrick	Physician and	Avenue, London, N19 5NF		
			London respiratory			
			Network Co-Lead			
			Lecturer in Medical	The Institute of Applied Health		
Dr	Shona	Fielding	Statistics	Sciences, University of		
				Aberdeen, Polwarth Building,		





				Aberdeen AB252ZD
Mr	Chris	Warburton	PPI representative (NOT independent member)	106 Hillfield Avenue, Hornsey, London N8 7DN
Prof	Christopher	Butler	Clinical Professor, Institute of Primary Care & Public Health	Institute of Primary Care & Public Health, Cardiff University School of Medicine, Neuadd Meirionnydd, Heath Park, Cardiff, Wales CF14 4YS
Dr	Robert	Stone	Consultant Physician	Somerset Lung Centre, Musgrove Park Hospital, Taunton TA1 5DA

Interim analysis

We do not foresee the need of an interim analysis (also because multiple analysis of an ongoing study can increase the risk of a false positive error) but if the DMEC/ITSC might require it for a suspect of potential harm and/or suspect of superiority/futility of one intervention (versus the other). An independent statistician, blinded to the intervention allocation, will perform the analyses following the main indications of the overall statistical analysis plan and report the findings to an ad-hoc joint meeting where the interim findings will be discussed and eventual decision on particular stopping criteria agreed.

10.3 Auditing

The study has undergone a risk assessment by the PCTU QA team and has identified the study as low risk. Based on this level of risk, on-site monitoring will not be required for this research project. An annual audit will be conducted by the PCTU QA manager to ensure compliance with the study protocol, PCTU and sponsor SOPs and research governance requirements.

Personnel from sponsor and JRMO may monitor or audit the study according to the protocol, sponsor's SOPs, GCP and the application regulatory requirement.

Internal audits may be conducted by a sponsor's or funder's representative.

10.4 Safety consideration/Risk protocols

Safety considerations

We do not foresee any risks or burdens for the research participants (patients with COPD, their carers and CBA facilitators) in this study. However, we will be aware of the risk of psychological distress for patient participants. The minimisation of risks and burden on the patient participants including to carers and to professionals has been explained in section 10.4 of this protocol. The intervention and pulmonary rehabilitation are tried and tested evidence-based interventions though they have not previously been used in combination. All adverse events and serious adverse events will be recorded and reported in line with the ethics committees and sponsors requirements. Risk to CBA facilitators and researchers visiting patients' homes to conduct interviews will be minimised by our adoption of the Queen Mary lone worker policy.

<<Version 8.0>> << 29 May 2019 >> <<TANDEM trial >>

Page 63 of 76 IRAS: 216048





Risk protocols

There will be a risk protocol for CBA facilitators delivering the intervention and researchers collecting data if a participant becomes distressed about their situation and their condition; more seriously expresses suicidal intent or is at risk of harm to themselves or others. The protocol has been developed by Dr Sarah Saqi-Waseem, Consultant Clinical Psychologist (study co-investigator). Only where the participant or others were deemed at risk would confidentiality be compromised, this will be discussed with participants at the outset of the intervention. Any possible risks to researchers and CBA facilitators will be minimised by following the steps laid out in the protocol of safety for researchers that has been developed by QMUL. In addition, we will also incorporate local PR services' emergency contacts for risk management (usually a list of relevant local services).

10.5 Harms/Safety reporting

QMUL will act as sponsors of the study and will have systems in place to monitor the progress of the research study and respond to any development of the research that puts the safety of the study team and research participants at risk.

The CI/co-CI and all members of the research team will comply with all current regulations applicable to the performance of the project, including, but not limited to, the NHS Research Governance Framework for Health and Social Care (April 2005), the World Medical Association Declaration of Helsinki (1996), the Human Tissue Act (2004) and the Data Protection Act (1998). JRMO SOP 26b version 2.0 on Pharmacovigilance and Safety Reporting for Sponsored non-CTIMPs will be followed.

Any possible risks and burden to the research participants will be minimised by:

- provision of the participant information sheet which will describe the study aim and purpose, why they have been approached to participate, what their involvement would mean, any risks and benefits of participation, the voluntary nature of participation and that withdrawal from study can be at any time, details about type of data collection, data storage and security, assurance of anonymity and confidentiality, details of study funder, study sponsor and ethics review committee with reference number, who to contact for further information and details on the complaint procedures.
- discussion of the information sheet and consent form prior to obtaining written informed consent for study participation
- deciding the date, time and location to conduct the screening, recruitment, delivery of intervention, data collection according to the participants' convenience
- ensuring each participant is comfortable and relaxed during receipt of all study-related procedures
- being aware that participating in the CBA intervention might require considerable investment of time on the part of the patient, carer participants which might be seen as a burden (even though we hope the participants enjoy and benefit from it)





- being alert to the possibility that due to the progressive nature of COPD and co-morbidity anxiety and depression, there is a potential for patient participants to become upset about their situation and their condition. More seriously if a participant expresses suicidal intent or is at risk of harm to themselves or others, the study team (CBA facilitators delivering the intervention and researchers collecting data) will follow a risk protocol developed for these situations by Dr Sarah Saqi-Waseem, Consultant Clinical Psychologist (study co-investigator). Only as a last resort where the participant or others were in danger would confidentiality be, compromised. The risk protocol will be submitted to the ethics committee for approval.

Any possible risks to researchers and CBA facilitators will be minimised by following the steps laid out in the protocol of safety for researchers that has been developed by QMUL. The protocol will be submitted to ethics committee for approval.

Reporting of Adverse Events/Serious Adverse Events

The CI and Co-CI have overall safety reporting responsibility and will ensure that safety monitoring and reporting is conducted in accordance with the sponsor's requirements. The Site PIs, or the medically qualified delegated team member for the study site, will assess the AE (adverse event) or AR (adverse reaction) to establish if it should be classified as a SERIOUS AE, they will simultaneously report the AE/AR and their deliberations to the CI and Co-CI. All harms data is considered by the DMEC who meet on a regular basis, in addition the Chair of the study DMEC is also informed of all SAEs and may choose to convene extra DMEC meetings as a result.

If the AE is not defined as SERIOUS, the AE will be recorded in the study case report form, and the participant will be followed up by the research team. The AE will be documented in the participants' medical notes (as per site protocols, where appropriate).

A Serious Adverse Event (SAE) occurring to a research participant will be reported to the Chair of the study DMEC (as part of the routine report produced to DMEC) and to the main REC and in the participants' medical notes (as per site protocols) where in the opinion of the CI/Co-CI the event was:

- Related that is, it resulted from administration of any of the research procedures, and
- Unexpected that is, the type of event is not listed in the protocol as an expected occurrence.

SAEs that are considered to be 'related' and 'unexpected' will be reported to the sponsor within 24 hours of learning of the event and to the Main REC within 15 days in line with the required timeframe. Guidance will be sought from the HRA website (http://www.nres.npsa.nhs.uk/applications/after-ethical-review/safetyreports/safety-reports-for-all-other-research/#safetynonCTIMPSAEs),

 $\label{lem:JRMOSOPs} \begin{tabular}{ll} JRMO & SOPs & ($http://www.bartshealth.nhs.uk/research/strategy-and-policy/standard-operating-procedures/) \end{tabular}$

<<Version 8.0>> << 29 May 2019 >> <<TANDEM trial >>

Page 65 of 76 IRAS: 216048





Safety form will be completed for each event, signed by the PI or appropriate staff before forwarding the scanned copy to sponsor. JRMO uses e-reporting for safety reporting to Sponsor (QMUL) Research.Safety@bartshealth.nhs.uk

Fax: 0207 882 7276

11. ETHICS

The CI/co-CI will ensure that the study will be carried out in accordance with the ethical principles in the Research Governance Framework for Health and Social Care, Second Edition, 2005 and its subsequent amendments as applicable and applicable legal and regulatory requirements.

Research ethics approval

A detailed review of the ethical issues arising in regard to this study will be provided in the research ethics committee application form and the participant study information sheets and consent forms will be submitted to an ethics committee for review. The participant documents will cover the process of obtaining written consent, the access, storage, and use of data collected.

The study start will be following receipt of REC ethics approval, HRA approval and local NHS permissions.

Protocol amendments

Any protocol amendments will be submitted and conducted in accordance with the Research Governance Framework for Health & Social Care, Second Edition, 2005, and the current applicable regulatory requirements.

Consent

Consent materials comprise a Participant Information Sheet and an Informed Consent Form. We made particular effort to use clear, accessible language in these forms and have received advice on them from our study patient advisors. We have produced:

- a GP practice/outpatient clinic/community clinic information sheet. It covers
 the study purpose, why have they been approached, what it would mean if they
 chose to participate, details of the support (resources and cost) offered if they
 chose to participate, how patients from their practice might be involved in the
 study, participation is voluntary and withdrawal from study can be at any time.
- patient and carer information sheet and consent form and CBA facilitator information sheet and consent form. It covers the study purpose, why they have been approached to take part, what would it mean for them if they chose to participate, participation is voluntary and withdrawal from study can be at any time, details about type of data collection, data storage, confidentiality, security, who is the study funded, reviewed and sponsored by, who to contact for further information and details on the complaint procedures.

There is a legal requirement for research data to be archived for a set period (explained in Section 9). Apart from the practice/clinics invited, participants will be given a copy of their signed consent form at the time of their recruitment into the study.





The process of taking consent has been detailed in Section 7.7. All research team members have received appropriate training including good clinical practice training and are experienced in the process of taking consent.

Confidentiality

Information related to participants will be kept confidential and managed in accordance with the Data Protection Act, NHS Caldecott Principles, The Research Governance Framework for Health and Social Care, and the conditions of Research Ethics Committee Approval.

The participant information sheets will set out arrangements relating to confidentiality, security, storage of data and accessibility of data only to the study team. They will also be informed about transfer of any hard copy data about them to the host centre/s for secure and confidential storage. All documentation containing identifiable participant data such as in informed consent forms and contact details logs, will be stored separately from case report forms (CRFs), adverse event logs, in a locked cabinet, in locked room with key code access at the host centre/s. The researcher will add to the informed consent form, the TANDEM study unique ID. All participants will be assigned a unique TANDEM study ID. The CRFs will be pseudo-anonymised with the TANDEM study unique ID. For details of data transfer, data management and data access, see Section 9.

All participants will have the opportunity to contact the study research team if they require more information and the Patient Advice and Liaison Service (PALS) or local Public Health department.

Ancillary or post-trial care

The PR component of the intervention and the PR in the control arm is standard NHS care however for the trial to be viable we need a waiting list for PR of around 3 months, where if it is much longer we propose to purchase additional PR slots so that study participants all have around a three month wait without disadvantaging study non-participants and the participating PR services. We believe this constitutes an excess treatment cost.

Delivery of the CBA intervention by trained professionals, supervised by Dr Sarah Saqi-Waseem, Consultant Clinical Psychologist (study co-investigator) may lead to improvements in the well-being of patient and, indirectly, their carers which is the ultimate aim of the TANDEM trial. The delivery of the psychological components of the intervention during the main trial may become standard care and will be considered an excess treatment cost dependent on the results of the trial. Therefore, the intervention does not pose any specific ethical concerns. All complaints and compensation procedures for any trial-related harms will be outlined in the participant information sheet.

There are no conflicts of interest among the research study team.

12. FINANCE AND FUNDING

The study is funded by the NIHR Health Technology Assessment Programme 13/146/02.

<<Version 8.0>> << 29 May 2019 >> <<TANDEM trial >>

Page 67 of 76 IRAS: 216048





13. INDEMNITY

Queen Mary University of London will be the study sponsor. The sponsorship will be given on the basis of meeting the 'Conditions of sponsorship' which means that the research should be conducted and managed as per the Research Governance Framework for Health and Social Care 2005 and/or the Medicines for Human Use (Clinical Trials) Regulations 2004.

Queen Mary University of London has a no fault indemnity insurance policy for research participants. These compensation arrangements apply where harm is caused to a participant that would not have occurred if they had not taken part in the study. These arrangements do not affect participants' rights to pursue a claim through legal action.

14. DISSEMINATION POLICY

The dissemination of the study results will be by the following means:

- 1) Through the NIHR Collaboration for Leadership in Applied Health Research and Care collaboration (CLAHRC) East Midlands and the NIHR CLAHRC North Thames, and through these CLAHRCs to CLAHRCs nationwide.
- 2) To study participants and advisors (patients and carers) through a dedicated study website and hard copy newsletters produced at the end of Phase II and at the end of the whole study. These will be sent to the lay members by email or post according to their preference. Our lay advisors and the CLAHRC North Thames and CLAHRC East Midlands Patient Public and Involvement experts will advise on dissemination to patients and carers.
- 3) To participating health care professionals through a dedicated study website and an electronic newsletter.
- 4) To people with COPD and their carers via the British Lung Foundation.
- 5) To professional groups (e.g. respiratory clinicians, GPs, psychologists, psychiatrists) via papers in peer review journals and at local, national and international scientific meetings.
- 6) To health service providers and commissioners via the dedicated study website and an electronic newsletter describing our findings to PR services and GP commissioning groups.
- 7) To the wider public through local and national media and via the dedicated study website.

Anticipated research outputs:

1) Peer reviewed publications – advancing scientific understanding of the area. We anticipate at least four peer-reviewed scientific publications from this project (the protocol, feasibility and acceptability of the intervention, the

<<Version 8.0>> << 29 May 2019 >> <<TANDEM trial >>

Page 68 of 76 IRAS: 216048





clinical effectiveness of the main trial, the health economic analyses of the main trial).

- 2) **Development of a training programme to deliver the intervention**. In conjunction with Education for Health we will have developed a proven, documented training module for delivery of the intervention which could be readily disseminated through Education for Health, should the intervention prove effective and cost-effective.
- 3) A treatment package that links into, and enhances, established NHS care.
- 4) Communicating research findings to Trusts and commissioners. By communicating our results directly to Trusts and commissioners we will promote implementation of our findings.
- 5) Communicating research findings to patients and their carers, and to patient support groups. We are committed to feeding back our learning not only to study participants, their carers, and groups which lobby on behalf of patients, such as the British Lung Foundation, but to the wider population with COPD not only in respect of social justice but also because patients and carers can themselves help to promote change and service developments.

Reproducible research/Data sharing

In line with the PCTU Data sharing policy v2.0, the PCTU will facilitate appropriate data sharing to maximize the value of research data, including for patient and public benefit. Anonymised individual patient data can be shared without specific consent, as anonymised data are not covered by the Data Protection Act 1998. To facilitate data sharing, we have included a statement, stated in the policy and recommended by the HRA, in the participant consent form and the participant information leaflet





15. REFERENCES

- 1. National Institute for Health and Care Excellence, *National clinical guideline management of chronic obstructive pulmonary disease in adults primary and secondary care.* Thorax, 2004. **59**: p. S1-232.
- 2. Gershon, A.S., et al., *Lifetime risk of developing chronic obstructive pulmonary disease: a longitudinal population study.* The Lancet. **378**(9795): p. 991-996.
- 3. Lozano, R., et al., *Global and regional mortality from 235 causes of death for 20 age groups in 1990 and 2010: a systematic analysis for the Global Burden of Disease Study 2010.* The Lancet, 2012. **380**(9859): p. 2095-2128.
- 4. Vos, T., et al., *Years lived with disability (YLDs) for 1160 sequelae of 289 diseases and injuries 1990–2010: a systematic analysis for the Global Burden of Disease Study 2010.* The Lancet, 2012. **380**(9859): p. 2163-2196.
- 5. Department of Health/ Medical Directorate/ Respiratory Team, *An Outcomes Strategy for COPD and Asthma: NHS Companion Document.* 2012, Department of Health.
- 6. Wong, C.J., et al., *Fatigue in patients with COPD participating in a pulmonary rehabilitation program.* International Journal of Chronic Obstructive Pulmonary Disease, 2010. **5**: p. 319-326.
- 7. Cassidy, S., et al., *Attendance at pulmonary rehabilitation classes: An exploration of demographic, physiological and psychological factors that predict completion of treatment.* Chronic Respiratory Disease, 2014. **11**(2): p. 95-102.
- 8. Cafarella, P.A., et al., *Treatments for anxiety and depression in patients with chronic obstructive pulmonary disease: A literature review.*Respirology, 2012. **17**(4): p. 627-638.
- 9. Willgoss, T.G. and A.M. Yohannes, *Anxiety Disorders in Patients With COPD: A Systematic Review.* Respiratory Care, 2013. **58**(5): p. 858-866.
- 10. Ng, T.P., et al., *Depressive symptoms and chronic obstructive pulmonary disease: effect on mortality, hospital readmission, symptom burden, functional status, and quality of life.* Arch Intern Med, 2007. **167**.
- 11. Seamark, D., Blake SD, and S. Seamark, *Living with severe chronic obstructive pulmonary disease (COPD): perceptions of patients and their carers.* . Palliative Medicine, 2004. **18**: p. 619-625.
- 12. Eisner, M.D., et al., *Influence of anxiety on health outcomes in COPD.* Thorax, 2010. **65**(3): p. 229-234.
- 13. Yohannes, A., et al., *Depression and anxiety in chronic heart failure and chronic obstructive pulmonary disease: prevalence, relevance, clinical implications and management principles.* Int J Geriatr Psychiatry, 2010. **25**: p. 1209-1221.





- 14. Laurin, C., et al., *Impact of Anxiety and Depression on Chronic Obstructive Pulmonary Disease Exacerbation Risk.* American Journal of Respiratory and Critical Care Medicine, 2012. **185**(9): p. 918-923.
- 15. Dickens, C., et al., *Does depression predict the use of urgent and unscheduled care by people with long term conditions? A systematic review with meta-analysis.* Journal of Psychosomatic Research, 2012. **73**(5): p. 334-342.
- 16. Maurer, J., et al., *Anxiety and Depression in COPD: Current Understanding, Unanswered Questions, and Research Needs.* Chest, 2008. **134**(4 Suppl): p. 43S-56S.
- 17. Fan, V.S., et al., *SEx, depression, and risk of hospitalization and mortality in chronic obstructive pulmonary disease.* Archives of Internal Medicine, 2007. **167**(21): p. 2345-2353.
- 18. Rochester, C.L., et al., *An Official American Thoracic Society/European Respiratory Society Policy Statement: Enhancing Implementation, Use, and Delivery of Pulmonary Rehabilitation.* American Journal of Respiratory and Critical Care Medicine, 2015. **192**(11): p. 1373-1386.
- 19. Bolton, C.E., et al., *British Thoracic Society guideline on pulmonary rehabilitation in adults.* Thorax, 2013. **68**: p. ii1-ii30.
- 20. Lacasse, Y., et al., *Pulmonary rehabilitation for chronic obstructive pulmonary disease.* Cochrane Database of Systematic Reviews, 2006(4).
- 21. Coventry, P.A. and D. Hind, *Comprehensive pulmonary rehabilitation* for anxiety and depression in adults with chronic obstructive pulmonary disease: Systematic review and meta-analysis. Journal of Psychosomatic Research, 2007. **63**(5): p. 551-565.
- 22. Hogg, L., et al., *Effectiveness, Attendance, and Completion of an Integrated, System-Wide Pulmonary Rehabilitation Service for COPD: Prospective Observational Study.* Journal of Chronic Obstructive Pulmonary Disease, 2012. **9**: p. 546-554.
- 23. Spruit, M.A. and F.M. Franssen, *What to do before pulmonary rehabilitation to improve adherence?* Chronic Respiratory Disease, 2010. **7**(3): p. 131-133.
- 24. Harris, D., M. Hayter, and S. Allender, *Improving the uptake of pulmonary rehabilitation in patients with COPD.* British Journal of General Practice, 2008. **58**: p. 703-710.
- 25. Moore, L., L. Hogg, and P. White, *Acceptability and feasibility of pulmonary rehabilitation for COPD: a community qualitative study.* Primary Care Respiratory Journal, 2012. **21**(4): p. 419-424.
- 26. Gottlieb, V., et al., *Pulmonary Rehabilitation for Moderate COPD (GOLD 2) Does it Have an Effect?* COPD: Journal of Chronic Obstructive Pulmonary Disease, 2011. **8**: p. 380-386.
- 27. Keating, A., A. Lee, and A.E. Holland, *What prevents people with chronic obstructive pulmonary disease from attending pulmonary rehabilitation? A systematic review.* Chronic Respiratory Disease, 2011. **8**(2): p. 89-99.





- 28. Ellard, D.R., et al., *Whole home exercise intervention for depression in older care home residents (the OPERA study): a process evaluation.*BMC Medicine, 2014. **12**(1): p. 1-11.
- 29. National Institute for Health and Care Excellence, *National Institute for Health and Care Excellence. Depression in adults with a chronic physical health problem. Treatment and management.* 2009, NICE: London.
- 30. National Institute for Health and Care Excellence, *Common mental health problems: identification and pathways to care*. 2011, NICE: London.
- 31. Lamb, S.E., et al., *Group cognitive behavioural treatment for low-back pain in primary care: a randomised controlled trial and cost-effectiveness analysis.* The Lancet, 2010. **375**(9718): p. 916-923.
- 32. White, P.D., et al., *Comparison of adaptive pacing therapy, cognitive behaviour therapy, graded exercise therapy, and specialist medical care for chronic fatigue syndrome (PACE): a randomised trial.* The Lancet, 2011. **377**(9768): p. 823-836.
- 33. Hynninen, M.J., et al., *A randomized controlled trial of cognitive behavioral therapy for anxiety and depression in COPD.* Respir Med, 2010. **104**.
- 34. Howard, C., et al., *The effectiveness of a group cognitive-behavioural breathlessness intervention on health status, mood and hospital admissions in elderly patients with chronic obstructive pulmonary disease.* Psychol Health Med, 2010. **15**.
- 35. Baraniak, A. and D. Sheffield, *The efficacy of psychologically based interventions to improve anxiety, depression and quality of life in COPD: a systematic review and meta-analysis.* Patient Educ Couns, 2011. **83**.
- 36. Coventry, P.A., et al., *The Effect of Complex Interventions on Depression and Anxiety in Chronic Obstructive Pulmonary Disease: Systematic Review and Meta-Analysis.* PLoS ONE, 2013. **8**(4): p. e60532.
- 37. Livermore, N., L. Sharpe, and D. McKenzie, *'Panic attacks and panic disorder in chronic obstructive pulmonary disease: a cognitive behavioral perspective'*. Respir Med, 2010. **104**.
- 38. Leventhal, H., I. Brissette, and E.A. Leventhal, *The common-sense model of self-regulation of health and illness*, in *The self-regulation of health and illness behaviour*, L.D. Cameron and H. Leventhal, Editors. 2003, Routledge: Oxon. p. 42-65.
- 39. Horne, R., *Treatment perceptions and self-regulation*, in *The self-regulation of health and illness behaviour*, L.D. Cameron and H. Leventhal, Editors. 2003, Routledge: Oxon. p. 138-154.
- 40. Heslop, K., et al., Effectiveness of cognitive behavioural therapy (CBT) interventions for anxiety in patients with chronic obstructive pulmonary disease (COPD) undertaken by respiratory nurses: the COPD CBT CARE study: (ISRCTN55206395). BMC Pulmonary Medicine, 2013. **13**(1): p. 1-6.





- 41. London Respiratory Team, Annual report Increasing the value of the respiratory programme budget and improving the experience of all Londoners with COPD by minimising the impact and cost of the disease. 2012, NHS London: London.
- 42. Apps, L.D., et al., *The development and pilot testing of the Self-management Programme of Activity, Coping and Education for Chronic Obstructive Pulmonary Disease (SPACE for COPD).* International Journal of COPD, 2013. **8**: p. 317-327.
- 43. Zigmond, A.S. and R.P. Snaith, *The Hospital Anxiety and Depression Scale.* Acta Psychiatrica Scandinavica, 1983. **67**(6): p. 361-370.
- 44. Bjelland, I., et al., *The validity of the Hospital Anxiety and Depression Scale.* Journal of Psychosomatic Research, 2002. **52**(2): p. 69-77.
- 45. Hoffmann, T.C., et al., *Better reporting of interventions: template for intervention description and replication (TIDieR) checklist and guide.* BMJ, 2014. **348**.
- 46. Gudmundsson, G., et al., *Risk factors for rehospitalisation in COPD:* role of health status, anxiety and depression. European Respiratory Journal, 2005. **26**(3): p. 414-419.
- 47. Puhan, M.A., et al., *The minimal important difference of the hospital anxiety and depression scale in patients with chronic obstructive pulmonary disease.* Health and Quality of Life Outcomes, 2008. **6**: p. 46-46.
- 48. Moerbeek, M. and W.K. Wong, *Sample size formulae for trials comparing group and individual treatments in a multilevel model.* Statistics in Medicine, 2008. **27**(15): p. 2850-2864.
- 49. Taylor SJC, et al., *Improving the self-management of chronic pain:*COping with persistent Pain, Effectiveness Research in Selfmanagement (COPERS). Programme Grants Appl Res, 2016. **4**(14).
- 50. Mannix, K.A., et al., *Effectiveness of brief training in cognitive behaviour therapy techniques for palliative care practitioners.* Palliative Medicine, 2006. **20**(6): p. 579-584.
- 51. Seale, C.e., *Researching society and culture*. Third ed. 2012, London: Sage.
- 52. Marshall, M.N., *Sampling for qualitative research.* Family Practice, 1996. **13**(6): p. 522-525.
- 53. National Clinical Guideline Centre, *National Clinical Guideline Centre. Chronic obstructive pulmonary disease: management of chronic obstructive pulmonary disease in adults in primary and secondary care.*2010: London.
- 54. Steiner M, et al., *Pulmonary Rehabilitation: Steps to breathe better. National Chronic Obstructive Pulmonary Disease (COPD) Audit Programme: Clinical audit of Pulmonary Rehabilitation services in England and Wales 2015. National clinical audit report.* 2016, Royal College of Physicians: London.
- 55. French, C. and C. Stavropoulou, *Specialist nurses' perceptions of inviting patients to participate in clinical research studies: a qualitative*





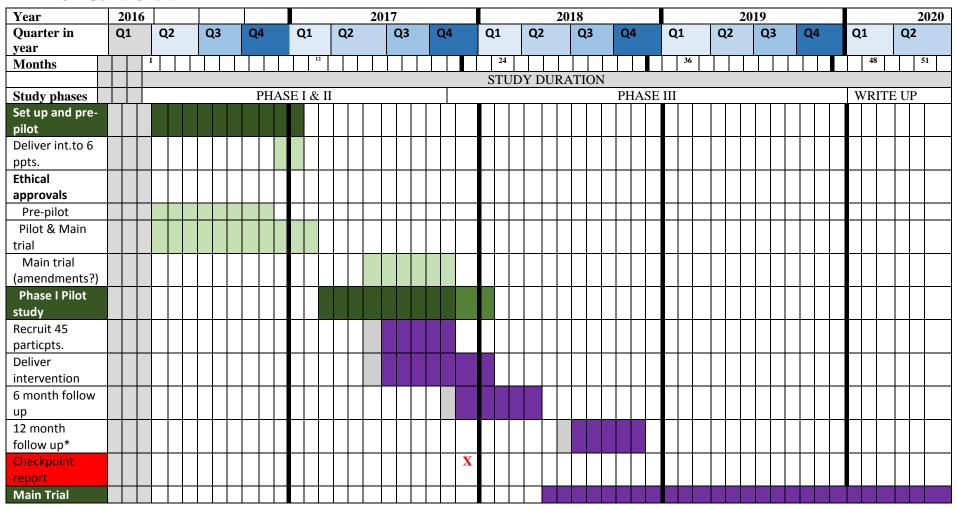
- descriptive study of barriers and facilitators. BMC Medical Research Methodology, 2016. **16**(1): p. 96.
- 56. Donovan, J.L., et al., *Optimising recruitment and informed consent in randomised controlled trials: the development and implementation of the Quintet Recruitment Intervention (QRI).* Trials, 2016. **17**(1): p. 283.
- 57. Mosleh, S.M., et al., *Effectiveness of theory-based invitations to improve attendance at cardiac rehabilitation: A randomized controlled trial.* European Journal of Cardiovascular Nursing, 2014. **13**(3): p. 201-210.
- 58. Pope, C., S. Ziebland, and N. Mays, *Qualitative research in health care:* analysing qualitative data. BMJ, 2000. **320**.
- 59. Moore, G.F., et al., *Process evaluation of complex interventions: Medical Research Council guidance*. Vol. 350. 2015.
- 60. National Institute for Health and Care Excellence, *Guide to the methods of technology appraisal*. 2013, NICE.
- 61. Curtis, L., *Unit costs of Health and Social Care*. 2013, PSSRU: Canterbury.
- 62. Manca, A., N. Hawkins, and M.J. Sculpher, *Estimating mean QALYs in trial-based cost-effectiveness analysis: the importance of controlling for baseline utility.* Health Economics, 2005. **14**(5): p. 487-496.





16. APPENDICIES

16.1 Gantt Chart







Recruit 390*- 430 ppts.				
Deliver int. to 195*- 220 ppts.				
Six month follow up				
12 month follow up				
Collect 1 ⁰ care dat				
SUS dat available				
Analysis and write up	Pre-pilot and pilot		(not shown) trial to 2020→	Main Dec
TSC & DMEC		X		X